

Caltrain Funding 101

Prepared for: SFMTA Board Meeting

Prepared by: Caltrain Staff

Date: February 7, 2012





Caltrain Funding 101 Overview

- Funding contribution is guided by Joint Powers Agreement
 - Funding for Caltrain Operations
- Funding for Caltrain Capital Projects



Funding for Caltrain Operations

- Member Agencies provide operating contributions to the JPB according to the Joint Powers Agreement (JPA)
- After fares and other funding sources, the JPA provides that each member subsidize the operating budget based upon each county's morning peak hour boarding
- In FY2006, the Members agreed to an annual increase of 3%
- Since FY2009, Member contributions have been frozen
- In FY2011, SamTrans reduced its contributions, but did "fund swaps" to keep its contribution near FY2010 levels for FY2011 and FY2012



Summary of FY2012 Budget (in millions)

Total Revenues		%	Total Expenses		%
Fares	\$ 54.0	50%	Rail Op Contract & Maint	\$ 63.0	59%
Parking	3.0	3%	Contract Transition Costs	4.7	4%
Other Income	5.8	5%	Fuel	15.2	14%
AB434 & Grants	10.3	10%	Other Operating Expenses	11.7	11%
Member Agencies	25.3	24%	Administrative	10.6	10%
Other Sources	9.0	<u>8%</u>	Long-term Debt	1.1	<u>1%</u>
Total Revenue	\$107.4	100%	Total Expenses	\$106.3	100%

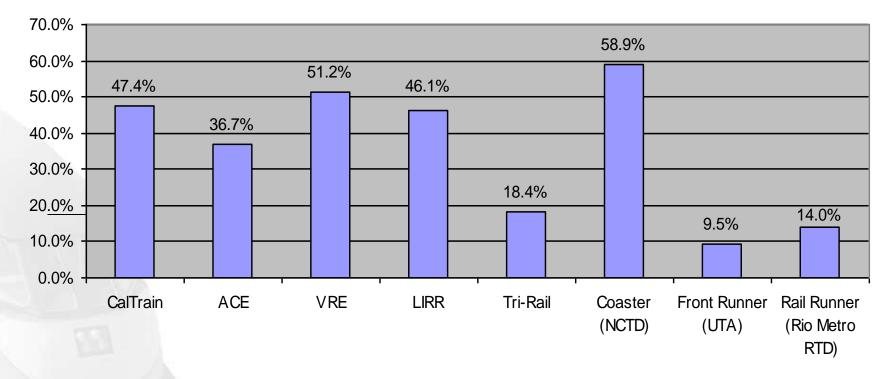
Revenue over Expenses

\$ 1.1



Commuter Railroads FareBox Recovery Ratio Comparison

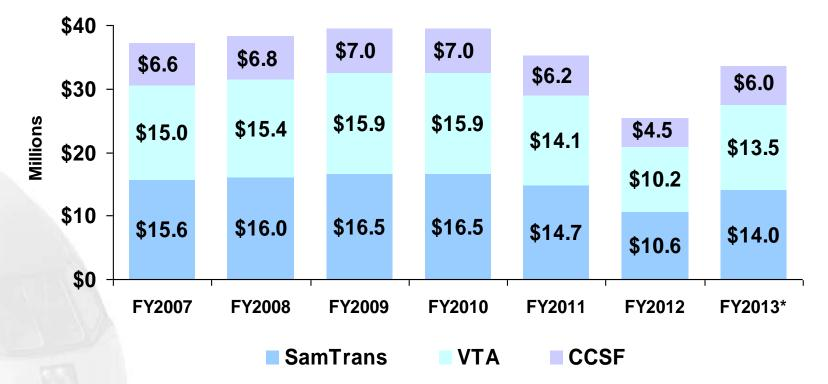
Caltrain's farebox recovery ratio is comparable with other commuter rail systems in the country.



Sources: FY2009 NTD Reports



Historical Member Agency Operating Contributions



Sources: FY2007-2010 Financial Statement, FY2011 and FY2012 Adopted Budgets; FY2013 Preliminary Budget * Projected level of member contribution based on estimated SamTrans' share of \$14.0 million in FY2013.

Calify Joint Power Agreement (JPA) Boarding Formulas

- Per the original JPA (as amended October 3, 1996), each member agency shall subsidize the Caltrain operating budget based upon each county's morning peak hour boarding.
- Since 2006, the <u>current</u> share of Caltrain operating expenses is divided among the member agencies on the following basis:
 - SamTrans 42%
 - VTA 41%
 - SFMTA 17%
- Based upon the Feb 2011 Caltrain passenger counts, the AM peak boardings within each county would be:

_	SamTrans	35.1%
_	VTA	43.8%
		0 4 4 0 4

- SFMTA 21.1%
- Based upon the Feb 2011 Caltrain passenger counts, the total boardings within each county the breakdown would be:

_	SamTrans	32.5%		
		40.00/		

- VTA 40.8%
- SFMTA 26.7%



Average Weekday Boardings in SF

(Data source: annual passenger counts conducted each February)

Yea	<u>4th & Kir</u>	ng <u>22nd St.</u>	<u>Bayshore</u>	SF Station Total	<u>System</u> <u>Total</u>	<u>SF % of</u> <u>Total</u>
2006	6,713	729	150	7,592	29,760	25.5%
2007	7,230	767	155	8,152	31,507	25.9%
2008	3 7,759	817	150	8,726	34,611	25.2%
2009	7,996	863	134	8,993	36,232	24.8%
2010) 8,038	840	125	9,003	34,120	26.4%
2011	8,897	1,036	138	10,071	37,779	26.7%



Discussions for FY2014 and beyond

- Revision to cost sharing formulas is being considered
- VTA to restore payment obligations toward Gilroy service is also being considered



Funding for Caltrain Capital Programs

- Per JPA, outside of grants and other revenues, Member Agencies share equally on capital project costs
- Capital program focuses on state-of-good repair projects; and it fluctuates year-to-year due to:
 - asset life cycles
 - Regulatory/legal requirements
 - Caltrain modernization

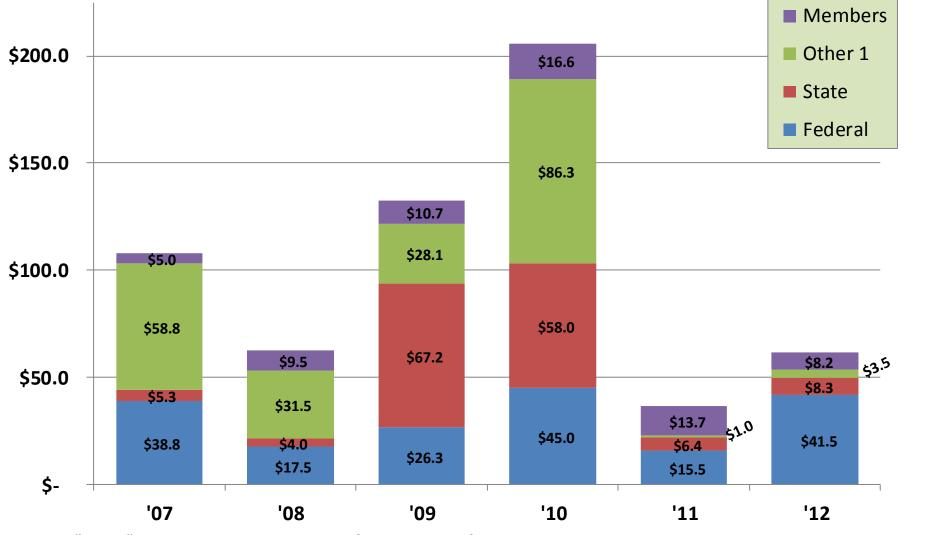
Caltrain Capital Budget by Category



1 This category includes safety and security improvements; FY10 includes San Bruno Grade Separation and FY12 includes Caltrain PTC

2 In 2007, \$23M is for Dumbarton Rail

Caltrain Capital Budget by Funding Source



1 The "Other" sources include county specific local match funds



Caltrain Modernization Program

Prepared for: SFMTA Board Meeting

Prepared by: Caltrain Staff

Date: February 7, 2012





Key Projects

- Advanced Signal System
- Caltrain Electrification
- HSR Coordination



Advanced Signal System

- CBOSS PTC
- Communication based overlay signal system (CBOSS)
 - Caltrain operating needs
 - Increase capacity
- Positive Train Control (PTC)
 - FRA safety requirements
 - Unfunded mandate
- Implement Project by 2015



Caltrain Electrification

Purpose

- Improve performance
- More service
- Improve air quality
- Decrease O/M subsidy
- Project
 - Diesel to electric
 - 5 to 6 trains / peak hour / direction
- Implementation TBD



HSR Coordination

- HSR approved by voters
- Caltrain corridor selected to support HSR
- Both systems need electrified corridor
- Caltrain and HSR partnership
- Combine resources to modernize corridor



Peninsula Vision

Blended System

What?

- Supports integrated Caltrain and HSR service
- Upgrade railroad from SJ to Transbay Terminal
- Maximize use of existing tracks

Why?

- Minimize community impact
- Lower project cost
- Advance project delivery



Corridor Capacity Analysis

Is the "blended system" concept feasible?

Multiple considerations

Operational

- Infrastructure

- Funding Strategy



Computer Simulation Existing Railway

- System
 - Electric
 - Advanced Signal System
- Tracks
 - Existing Mainline Tracks
 - 3 HSR Stations
 - Additional Passing Tracks



Key Findings

Blended system concept has merit

Potential: Up to 10 trains / hour / direction

# of Trains	Without Passing Tracks	With Passing Tracks
Caltrain	6	6
HSR	2	4



Next Steps

- Finalize capacity analysis
- 2 new planning studies
 - Stakeholder requested simulations
 - Grade crossing analysis
- Model expansion to DTX



Overall Planning Process

