RIDERSHIP SURVEY 2016

Conducted for the San Francisco Municipal Transportation Agency

KEY FINDINGS

July to August 2016

Prepared by COREY, CANAPARY & GALANIS RESEARCH San Francisco, California

SURVEY DETAILS

TECHNIQUE Telephone interviewing

FIELD DATES Field work conducted in June through August 2015

INTERVIEWS 543 completed interviews

SAMPLE FRAME Current adult residents of San Francisco who

have used Muni in the past 6 months. A hybrid cell phone/RDD sample was utilized to contact county

residents. Interviews were conducted in English, Spanish, and

Chinese.

MARGIN OF ERROR +/-4.2% for total sample (n=543)

(at 95% confidence level)

NOTES Responses are rounded to the nearest whole percentage. On

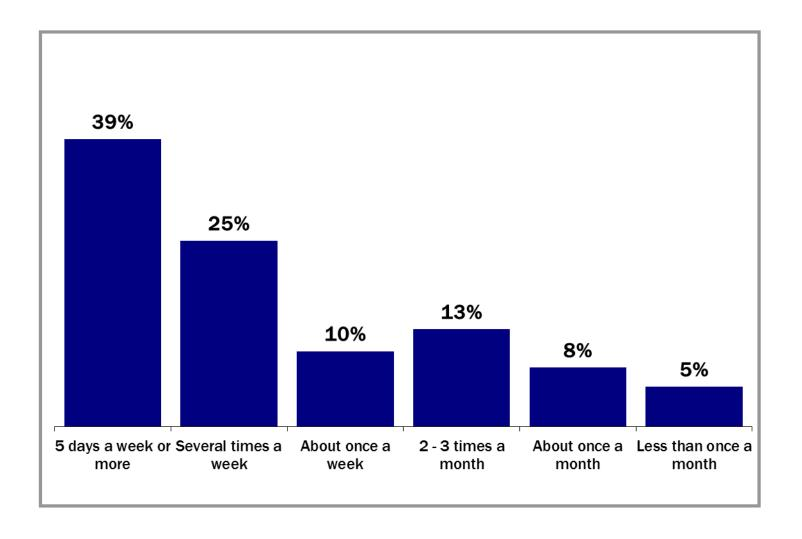
some questions, the percentages may not add up 100%

because of statistical rounding.

USAGE OF MUNI

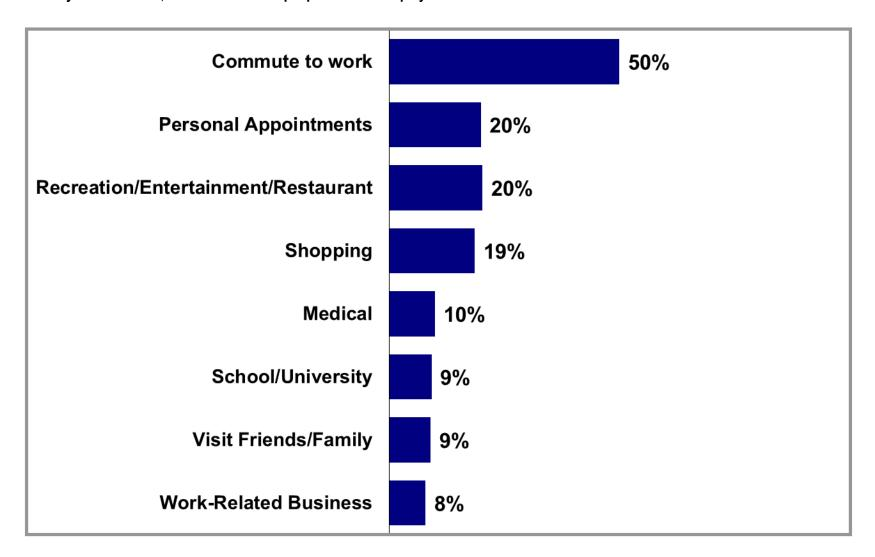
FREQUENCY OF RIDING MUNI

How often do you ride MUNI?



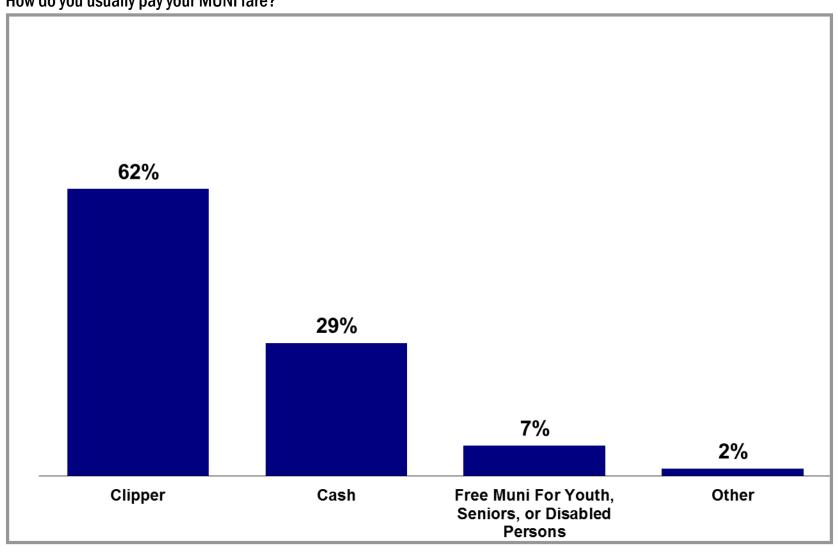
PURPOSE OF RIDING MUNI

When you use MUNI, what is the main purpose of the trips you make?



FARE PAYMENT

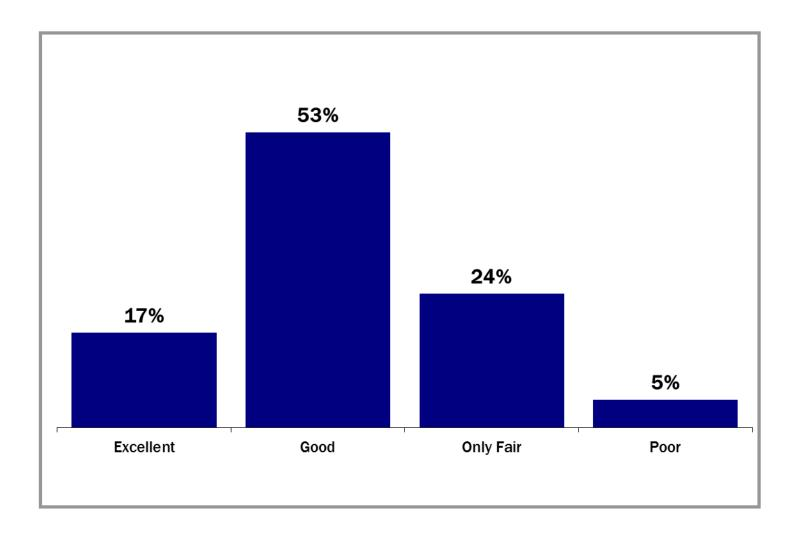
How do you usually pay your MUNI fare?



SATISFACTION RATINGS

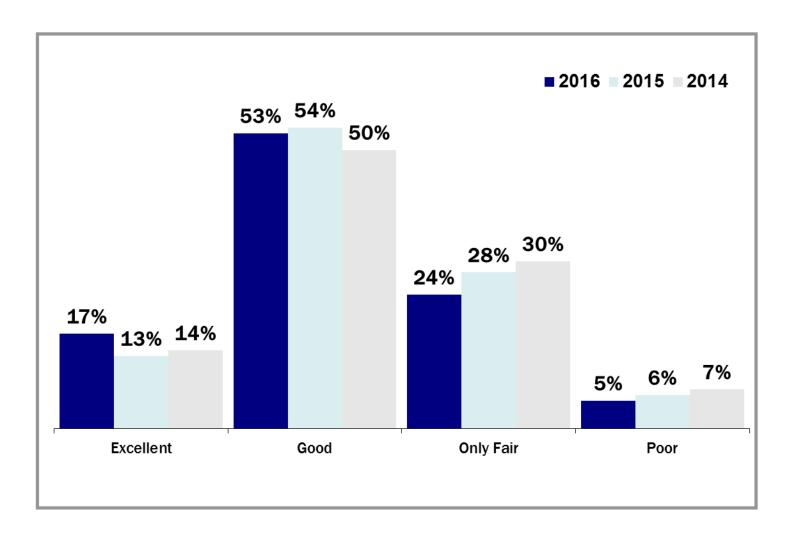
OVERALL RATING OF MUNI SERVICE (2016)

Overall, how would you rate MUNI's service? Would you say...



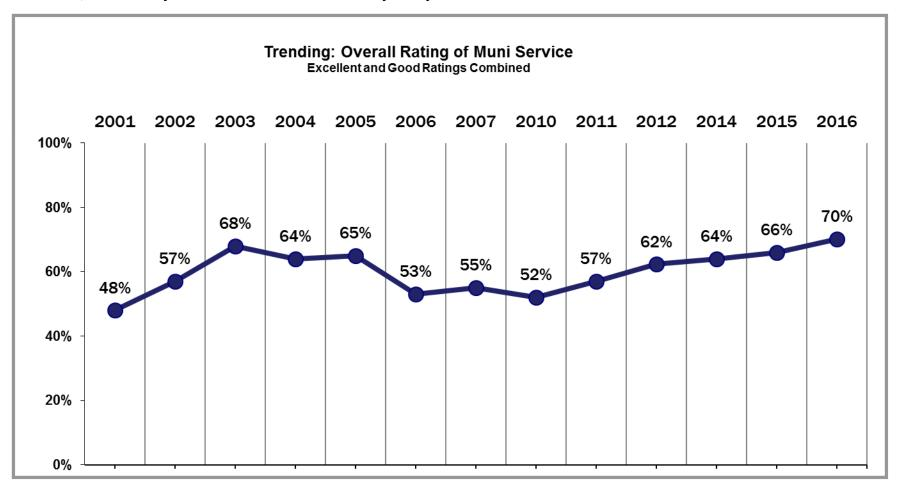
OVERALL RATING OF MUNI SERVICE – THREE YEAR COMPARISON

Overall, how would you rate MUNI's service? Would you say...



OVERALL RATING OF MUNI SERVICE - TRENDING

Overall, how would you rate MUNI's service? Would you say...



Important Note: Between 2001-2004, a 5 point scale was used: excellent, good, fair, poor and very poor. Since 2005, a four point scale has been used: excellent, good, fair, and poor.

OVERALL RATING OF MUNI SERVICE – SUB-GROUP RATINGS

Rapid Bus Lines (n = 152).....

Rapid Rail Lines (n = 214).....

Disability or condition impacting travel (n=68).....

Overall, how would you rate MUNI's service? Would you say...

Satisfaction Rating by	2016			
	Excellent /Good	Fair	Poor	
Total (all respondents) (n = 543)	70%	24%	5%	
Usage of Muni				
5 or more days/week (n = 210)	66%	26%	7%	
Several times a week (n = 133)	73%	23%	5%	
Once a week (n = 55)	67%	31%	2%	
Three times a month or less often (n = 143)	75%	21%	3%	
By Service Line Type				
Regular (n = 282)	71%	25%	4%	

Note: Read % across >

21%

24%

21%

3%

7%

4%

76%

68%

75%

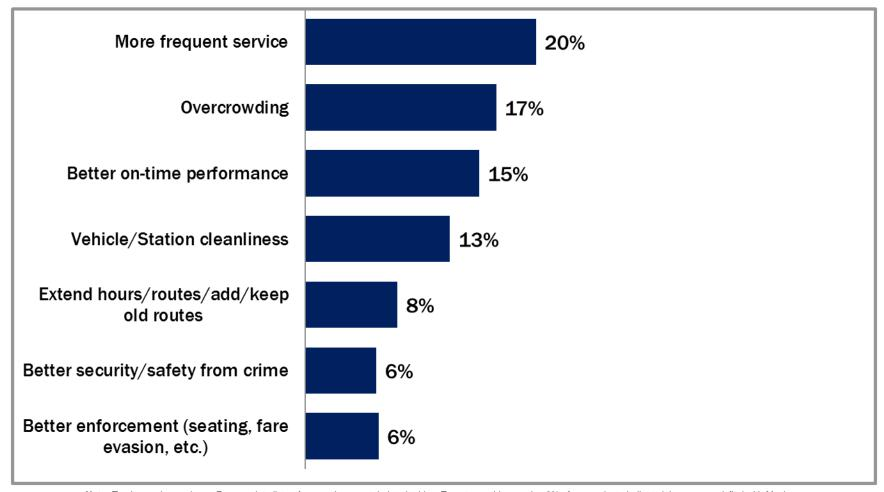
11

Disability

ASPECTS OF MUNI WOULD MOST LIKE TO SEE IMPROVED

What aspects of MUNI would you most like to see improved?

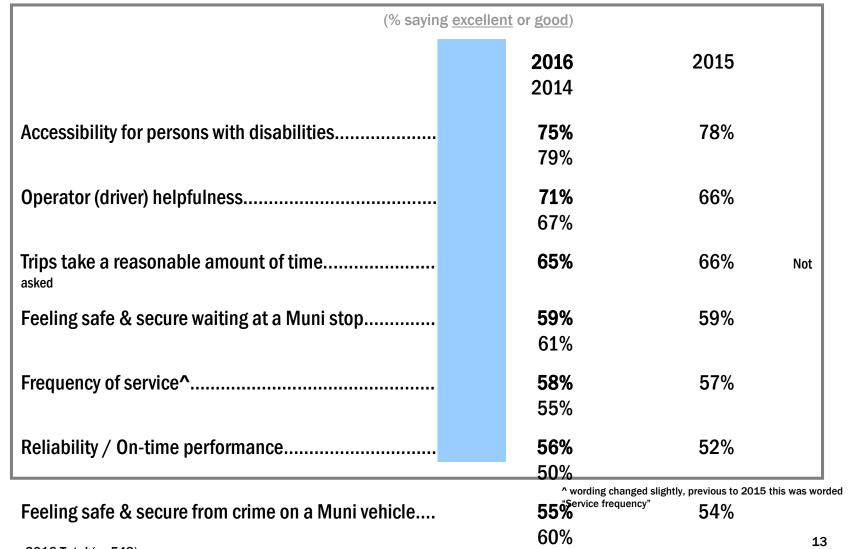
(Open-Ended. Multiple Responses Accepted)



Note: Top items shown above. For complete list, reference the crosstabulated tables. To note: on this question 3% of respondents indicated they were satisfied with Muni service or made a similar positive comment.

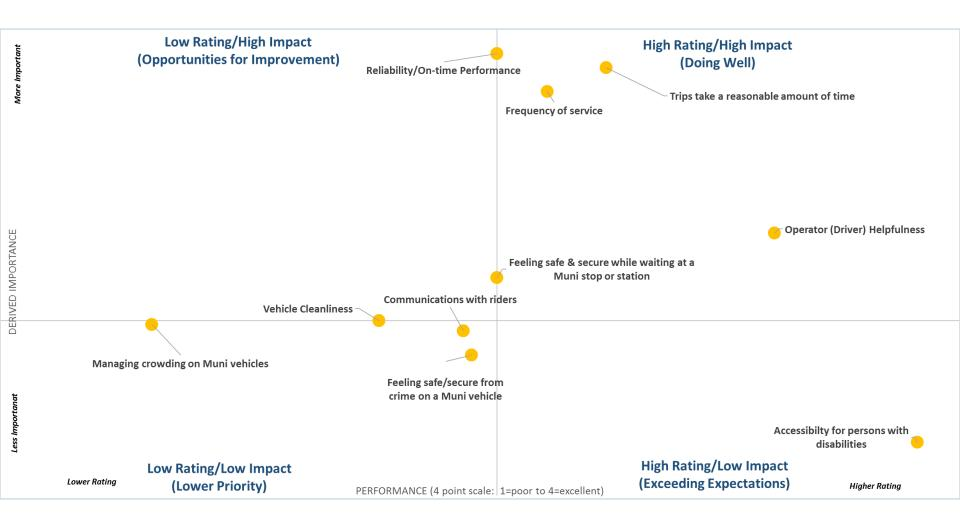
RATING OF SPECIFIC MUNI ATTRIBUTES

Now I would like to ask about the MUNI's performance in different areas. For each area I read, please tell me whether MUNI does an excellent job, a good job, a fair job, or a poor job in this area.



RATING OF SPECIFIC MUNI ATTRIBUTES

OUADRANT CHART

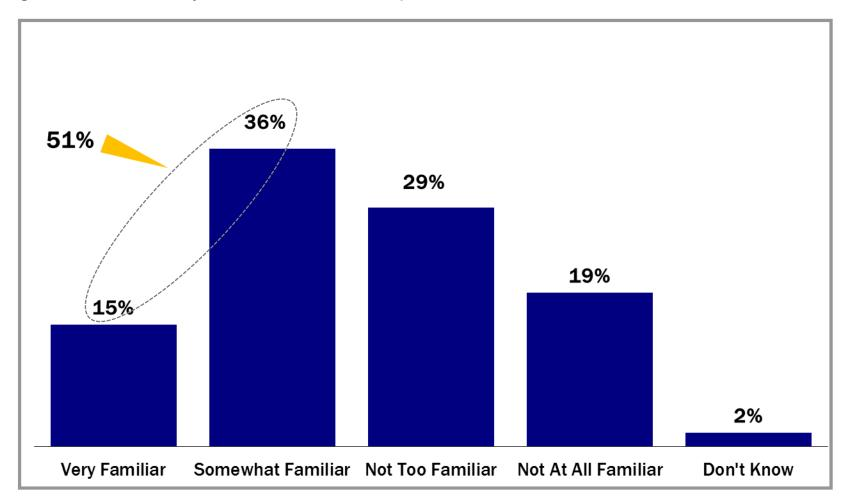


14

SFMTA RESPONSIBILITIES

SFMTA RESPONSIBILITIES

In general, how familiar are you with the SFMTA and its responsibilities?

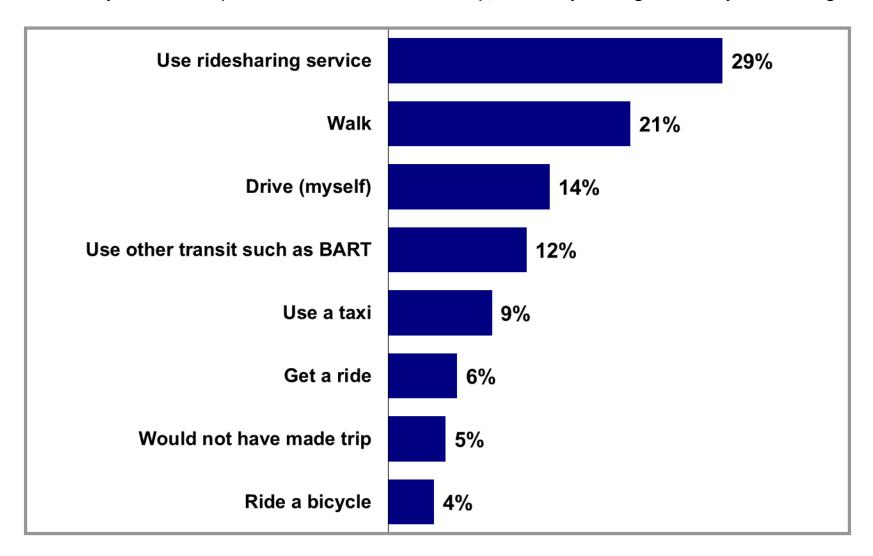


[^] SFMTA responsibilities described as: a City agency which oversees Muni, bike and pedestrian programs, taxis as well as parking and traffic in the City

ALTERNATIVES TO MUNI

ALTERNATIVES IF MUNI NOT AVAILABLE

Think about your last Muni trip. If Muni was not available for that trip, how would you have gotten where you needed to go?



ALTERNATIVES IF MUNI NOT AVAILABLE - 2016 vs. 2015

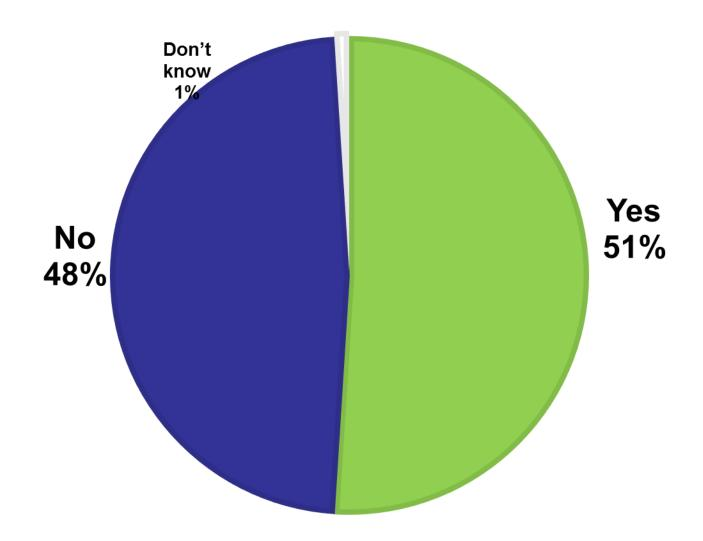
Think about your last Muni trip. If Muni was not available for that trip, how would you have gotten where you needed to go?

Satisfaction Rating by	2016	2015	Change
Modes Increasing			
Use ridesharing services	29%	18%	+11%
Use other transit such as BART	12%	9%	+2%
Walk	21%	20%	+1%
Ride a bicycle	4%	3%	+1%
Modes Decreasing			
Drive (myself)	14%	21%	-7%
Get a ride	6%	9%	-3%
Would not have made trip	5%	8%	-3%
Use a taxi	9%	12%	-2%

APPS / COMMUNICATION WITH MUNI

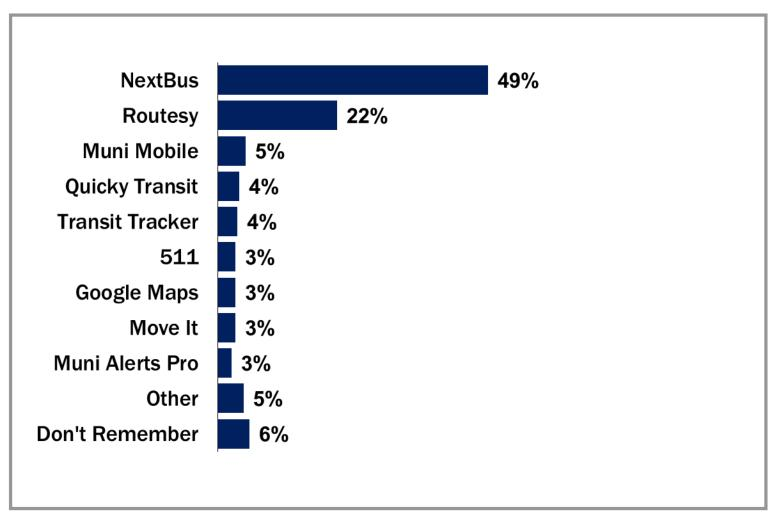
DOWNLOADED APP

Have you ever downloaded a Muni related app?



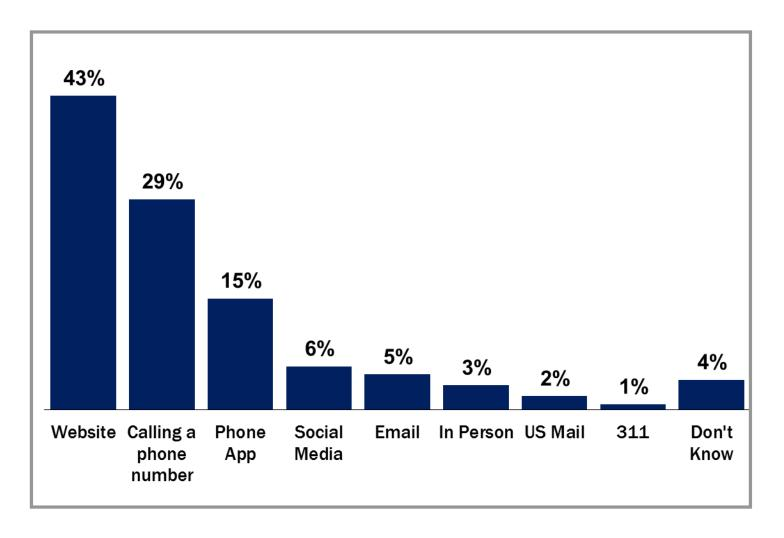
MUNI RELATED APP

Which MUNI related app do you use?



SUBMITTING A COMPLAINT/SUGGESTION

If you were to submit a complaint or suggestion, how would you prefer to submit it?



COMPLAINT/SUGGESTION RESPONSE

How would you prefer to hear back from MUNI about a complaint or suggestion you submitted?

