fy 2014 annual report appendix

Summary of Key Performance Indicators

Page 2

To track the implementation of the current SFMTA Strategic Plan, the Executive Team identified a Key Performance Indicator (KPI) for each of the 16 Strategic Objectives. Cross-divisional teams developed a list of actions and programs to implement the Strategic Plan during the first two-year budget cycle.

Employee Recognition

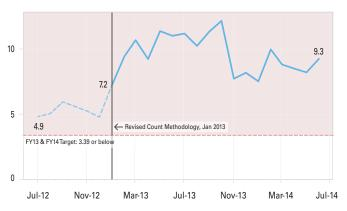
Page 6

Each year, the SFMTA recognizes the outstanding work of hundreds of staff members through awards issued by the Executive Team and though Special Recognition by the SFMTA Board of Directors. This appendix lists the 313 team members who have been recognized during FY 2014 for their outstanding work and contributions to the agency.

key performance indicators

The FY 2013 - FY 2018 SFMTA Strategic Plan includes a series of key performance indicators and targets for each two-year budget cycle to assess the agency's progress in achieving its strategic goals. For FY 2013 - FY 2014, the agency prioritized information gathering to lay a foundation for the next four years. Two key performance indicators identified in the Strategic Plan, capital project delivery and the overall stakeholder rating, are still under development. The SFMTA will start reporting on these indicators in FY 2015.

GOAL 1: Create a safer transportation experience for everyone



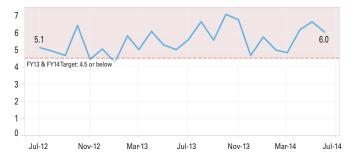
Muni Security Incidents per 100,000 Miles

Decline in incidents in FY 2014. A grant from the Dept. of Homeland Security funded an increased police presence on Muni vehicles beginning in October 2013, improving the security on the system and reducing electronic device thefts in particular. The reported rate of incidents increased in January 2013 due to a methodological reporting change that expanded the definition of Muni-related incidents to include incidents at Muni stops and stations. Controlling for this reporting change, the average the security incident rate declined slightly in FY 2014 from FY 2013.



Workplace Injuries per 200,000 Hours

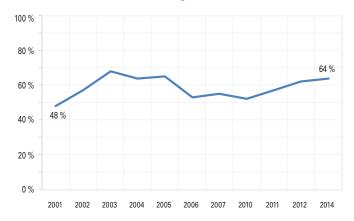
Goal met. Workplace injuries declined steadily and continued to stay beneath the agency's target rate of 14.6. Enhancement of the Ergonomic Program, additional training and accountability for staff, the Employee Health Program's "Road to Fitness" initiative and other efforts to provide a stronger safety and wellness culture at the SFMTA are contributing to a decline in injury rates.



Muni Collisions per 100,000 Miles

No improvement. The monthly rate of Muni collisions has increased during the two-year budget cycle, from an average of 5.2 in FY 2013 to 6.0 in FY 2014. SFMTA staff are working to identify corridors with the highest number of collisions and ways to make streets safer for all users.

GOAL 2: Make transit, walking, bicycling, taxi, ridesharing and carsharing the most attractive and preferred means of travel



Customer Rating on Overall Satisfaction with Transit Services

Improved customer satisfaction. Sixty-four percent of San Francisco residents polled in the 2014 annual Muni ridership survey gave Muni an "excellent" (14 percent) or good (50 percent) rating-the highest customer ranking since 2005. The SFMTA also runs a quarterly online pulse survey to gage customer satisfaction throughout the year.



Percent of Transit Trips with Bunches and Gaps

No improvement. The occurrence of bunches and gaps in transit service remained above the identified targets during the two-year budget cycle. Bunches averaged 5.7 percent in FY 2013 - FY 2014 and gaps averaged 18.2 percent.



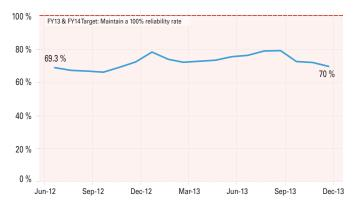
Drove with others 24 %

Drove alone 29 %

Private Auto (2011)

Non-private Auto Mode Share

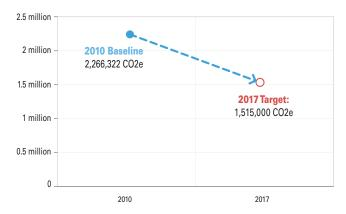
Set baseline. The SFMTA has set a goal that 50 percent of all trips would be taken using non-private auto modes like walking, bicycling, transit and taxis by 2018. The SFMTA is on target to meet the 50/50 mode split target before the end of FY 2018.



Reliability Rate of SFpark Spaces

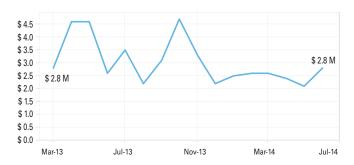
Improved space availability. The reliability rate of SFpark spaces, defined as the percentage of time that at least one space per block is available, improved from 71.9 percent in FY 2013 to 75.2 percent during the first half of FY 2014. Throughout the SFpark pilot program, the average time spent searching for parking decreased by 43 percent. This pilot ended in December 2013 and SFMTA staff are currently developing an alternative indicator for future assessment.

GOAL 3: Improve the environment and quality of life in San Francisco



Metric Tons of CO2e for Transportation

Set baseline. In 2010, transportation activity on the City's streets resulted in 2.27 million metric tons of greenhouse gas emissions, a 1.5% increase from 1990 levels. While overall emissions increased by 1.5%, vehicle miles traveled increased by 7.5% during that period, signaling a divergence in the growth of those two rates as fuel economy and low-carbon fuel choices continue to improve. Future reporting of this KPI will be limited to the SFMTA's carbon footprint only to allow for more timely reporting on agency progress.



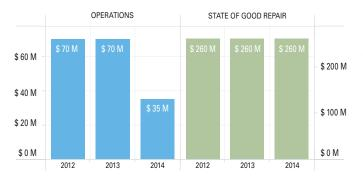
Economic Impact of Muni Delays (\$ millions)

Fewer major delays. In FY 2014, major Muni delays of 10 minutes or more cost the City an estimated \$34 million in lost productivity, according to a preliminary economic impact model prepared by the City Economist. This result is less than the previous fiscal year's estimate of approximately \$43 million lost due to delay. Over the next few years, new, more reliable buses and trains and Muni Forward enhancements will improve reliability and further reduce Muni delays. SFMTA staff is also working to further develop economic models to identify the transportation system's economic benefits.



Transit Cost per Revenue Hour

Flat cost to deliver transit service. The average cost of delivering one hour of transit service has been relatively flat over the past two fiscal years at \$202 in FY 2012 and \$203 in FY 2013 (figures adjusted for inflation). The limited salary increases in the negotiated labor contracts during the period were the main reason for the flat average cost.

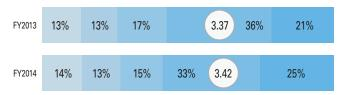


Structural Operating and Capital Deficits

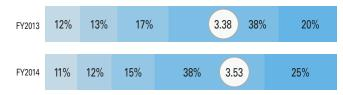
Met one of two targets. The SFMTA reduced the annual structural operating deficit to \$35 million in FY 2014, thanks to revenue increases and expenditure alignments. The agency is currently working to project the SFMTA's future operating needs to reflect revised growth in demand, service levels and labor costs, which will likely result in an update to the operating structural deficit figure. The State of Good Repair capital budget deficit has remained constant in the last few years. Funding from Propositions A and B, passed in November 2014, will help reduce the capital deficit.

GOAL 4: Create a collaborative environment to support delivery of outstanding service

Overall satisfaction as an employee of the SFMTA:

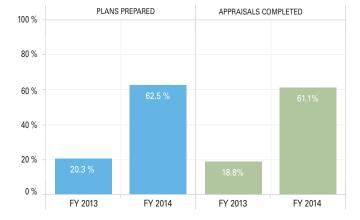


I have access to information about agency accomplishments, current events, issues and challenges:



I have the information and tools I need to do my job:





Employee Rating, scale of 1 to 5

Improved employee satisfaction. Overall employee satisfaction improved in FY 2014 - 58% of respondents reported being somewhat or very satisfied as employees of the SFMTA, a higher percentage than the previous year.

To ensure that staff also feel connected and supported by the agency, the SFMTA also tracks the employee rating on access to agency information and the tools needed to perform their jobs. These ratings also increased in FY 2014.

Completed Performance Plans and Appraisals

Increased number of plans and appraisals. In FY 2014, the percentage of employees with performance plans and appraisals more than tripled. Contributing to the increase was the deployment of an online portal that made it easier to submit plans and appraisals on the SFMTA staff intranet.

employee recognition

Outstanding service begins with the people and culture of the SFMTA. The following list of SFMTA team members have been recognized during FY 2014 for their outstanding work and contributions to the agency.

50th Cable Car Bell Ringing Competition

Trini Whittaker, First place winner Ken Lunardi, Second place winner Joseph Sue, Third place winner

Scott Center, FY2014 First Quarter

Quarterly Maintenance Safety Award

Finance & Information Technology/Storeroom, FY2014
Second Quarter
Enforcement, FY2014 Third Quarter
Materials Management Storerooms and Storekeepers
Section, FY2014 Fourth Quarter

Systemwide Operator of the Month

Ted Briones, Green Division, January 2014
Billy Gibson, Green Division, August 2013
Gregory Griffin, Flynn Division, June 2014
Bobby Johnson, Cable Car Division, July 2013
Melinea Melson, Potrero Division, March 2014
Joseph Miller, Presidio Division, November 2013
Shelly O'Guinn, Woods Division, December 2013
Warren Rubit, Presidio Division, April 2014
Greg Tucker, Potrero Division, October 2013

Systemwide Runner-Up Operator of the Month

Bernard Chatman, Potrero Division, October 2013
Jacquelyn Clemon, Presidio Division, April 2014
Halmar Duran, Flynn Division, June 2014
Simon Ma, Green Division, August 2013
Gilbert Rosher, Green Division, January 2014
Debra Stevens, Potrero Division, March 2014
Eddy Suazo, Woods Division, December 2013
Jesus Vargas, Cable Car Division, July 2013
David Wong, Presidio Division, November 2013

Operator of the Month

Gretchen Alexander, Flynn Division, January 2014 Saul Alegria, Cable Car Division, September 2013 Francisco Arce, Presidio Division, February 2014 Tommy Benford, Green Division, October 2013 Jerome Bowers, Presidio Division, July 2013 & January 2014 Myra Brummel, Green Division, September 2013 Peter Cajucom, Flynn Division, November 2013 Kenneth Chambers, Flynn Division, May 2014 Peter Chiong, Woods Division, August 2013 Oscar Collazos, Flynn Division, October 2013 Arlyce Connor, Woods Division, December 2013 Jose Cruz, Potrero Division, September 2013 Dung Dang, Flynn Division, April 2014 James Darrel, Potrero Division, May 2014 Kevin Davis, Cable Car Division, August 2013 Freddie De Leon, Green Division, March 2014 L'Tanya Demby, Woods Division, July 2013 Si Du, Cable Car Division, March 2014 Miguel Duarte, Cable Car Division, October 2013 Jason Fan, Flynn Division, December 2013 Jorge Flores, Potrero Division, October 2013 Jesse Grady, Flynn Division, August 2013 James Green, Potrero Division, August 2013 Vanessa Griffin, Flynn Division, March 2014 Cassandra Griffin, Cable Car Division, May 2014 Hui Guo, Presidio Division, August 2013 Theoatis Hill, Cable Car Division, April 2014 Victor Iu, Woods Division, November 2013 Michael Jackson, Potrero Division, April 2014 Mitchell Johnson, Flynn Division, September 2013 Donald Jue, Green Division, November 2013 Sherman Kou, Cable Car Division, January 2014 Sam Lam, Green Division, July 2013 Peola Lane, Potrero Division, December 2013

Thomas Lau, Potrero Division, March 2014 Jim C. Lee, Presidio Division, November 2013 Jack Leong, Presidio Division, April 2014 Jeffrey Mandala, Green Division, February 2014 Wai Ng, Cable Car Division, December 2013 Anthony Olay, Potrero Division, January 2014 Wilfredo Olivar, Potrero Division, February 2014 Zan Ou, Cable Car Division, July 2013 Alberto Perez, Green Division, August 2013 Guo Qing Peng, Presidio Division, October 2013 James Qualters, Cable Car Division, June 2014 Victor Ramos, Potrero Division, July 2013 Reginald Snelgro, Cable Car Division, February 2014 Joseph Sylva, Woods Division, October 2013 Garland Taylor, Flynn Division, June 2014 Loi Tran, Green Division, January 2014 Kelvin Tran, Presidio Division, March 2014 Donald Tse, Flynn Division, February 2014 Errol Washington, Presidio Division, September 2013 Orlando Williams, Flynn Division, July 2013 David Williams Jr., Green Division, December 2013 Jheri Wilson, Woods Division, September 2013 Loretta Wilson, Potrero Division, November 2013

FY 2014 Safe Driver Awards

Mauricio A. Aguirre, Flynn Division, 18 years Maria M. Alegria, Kirkland Division, 23 years Sharon L. Alexander-Berry, Kirkland Division, 16 years Raymond Alfonso, Woods Division, 16 years Duane Allen, Cable Car Division, 39 years Carl N. Anderson, Cable Car Division, 20 years Eric C. Angeles, Kirkland Division, 19 years Kenneth Anwukah, Flynn Division, 16 years Scott Ashley, Flynn Division, 16 years Hashim E. Azam, Woods Division, 22 years Oscar Baeza, Woods Division, 26 years Ryan O. Banks, Cable Car Division, 17 years Lonnie L. Beard, Presidio Division, 21 years Yohannes Bemnet, Presidio Division, 16 years Jonathan Benton, Woods Division, 16 years Antonio D. Beronilla, Potrero Division, 16 years Steve Brown, Woods Division, 21 years Eduardo Bungay, Kirkland Division, 16 years Windell Burnside, Flynn Division, 23 years Rafael Cabrera, Cable Car Division, 22 years Peter L. Cajucom, Flynn Division, 16 years Johnny E. Cannon, Woods Division, 24 years



Israel Castro, Green Division, 22 years Karl G. Cato, Woods Division, 17 years Gabriel Ceballos, Green Division, 17 years Kenneth Chambers, Flynn Division, 21 years Stanley Chan, Cable Car Division, 25 years Wee T. Chan, Cable Car Division, 18 years Hoke L. Chang, Presidio Division, 33 years Chee-Lin Chang, Presidio Division, 27 years David W. Chau, Woods Division, 34 years Freeman Chee, Cable Car Division, 31 years Shu A. Chen, Cable Car Division, 16 years Albert E. Cheng, Kirkland Division, 23 years Tommy K. Chiu, Cable Car Division, 16 years Jimmy Chiu, Flynn Division, 32 years Bill Chui, Kirkland Division, 30 years Buu K. Chung, Green Division, 26 years Wilson Chung, Green Division, 20 years Eddie R. Clark, Cable Car Division, 29 years Melvin S. Clark, Green Division, 24 years Juanita Concepcion, Green Division, 22 years Emilio A. Corona, Potrero Division, 22 years Ricardo Cuaresma, Presidio Division, 20 years Kevin D. Davis, Cable Car Division, 16 years Michael R. Davis, Woods Division, 16 years Randall S. Dea, Cable Car Division, 25 years Si K. Du, Cable Car Division, 16 years Robert Dufresne, Cable Car Division, 20 years Vawanda J. Ferdinand, Flynn Division, 22 years Ronnie Freeman, Woods Division, 20 years

Louis E. Galarce, Green Division, 22 years Billy Gibson, Green Division, 30 years Orlando J. Gomez, Woods Division, 16 years Gerardo A. Gonzalez, Cable Car Division, 19 years Antonio Gonzalez Jr., Cable Car Division, 20 years Kevin N. Grady, Cable Car Division, 27 years Jesse Grady, Flynn Division, 30 years Gregory Griffin, Flynn Division, 26 years Gerardo Guillen, Flynn Division, 27 years Katung Ha, Kirkland Division, 17 years Terrence Hall, Presidio Division, 17 years Siegfried V. Henderson, Woods Division, 19 years Lawrence Herd, Green Division, 32 years Theresa Hernandez, Green Division, 23 years Ricardo Hernandez Jr., Presidio Division, 16 years Reginald V. Hicks, Potrero Division, 24 years Theoatis Hill, Cable Car Division, 16 years Gregory L. Hill, Green Division, 24 years Duke E. Horton, Cable Car Division, 25 years Mont Hubbard, Potrero Division, 25 years Milton James, Kirkland Division, 29 years Gee Sing Jeung, Kirkland Division, 16 years Arthur Jew, Presidio Division, 16 years William A. Johnson, Cable Car Division, 24 years Bobby M. Johnson, Cable Car Division, 17 years Michael A. Johnson, Presidio Division, 21 years Sheila J. Johnson, Woods Division, 16 years Willie R. Johnson, Woods Division, 17 years Luke Jones, Flynn Division, 18 years



Gregory L. Kelly, Woods Division, 17 years Sam Khuu, Cable Car Division, 18 years Patricia King, Kirkland Division, 24 years De Lam, Presidio Division, 17 years Jason Lao, Green Division, 31 years Wah K. Lau, Kirkland Division, 25 years Peter S. Lee, Green Division, 33 years Albert G. Lee, Green Division, 23 years Jason K. Lee, Kirkland Division, 16 years Alan W. Leong, Kirkland Division, 25 years Dominic Leung, Presidio Division, 23 years Calvin A. Lewis, Presidio Division, 22 years Manuel S. Lezcano, Green Division, 19 years Kam C. Li, Cable Car Division, 22 years Wah K. Li, Kirkland Division, 26 years Willard A. Lindsay, Kirkland Division, 24 years Ken Liu, Cable Car Division, 18 years Kenneth P. Lunardi, Cable Car Division, 27 years Tuong Luu, Kirkland Division, 16 years Simon C. Ma, Kirkland Division, 23 years Andrew Z. Mackie, Cable Car Division, 28 years Gary Maestas, Green Division, 17 years John Joseph B. Manabat, Cable Car Division, 24 years Darrell Marshall, Woods Division, 24 years Andre Mayo, Potrero Division, 16 years Ambrose Mercer, Green Division, 16 years Luis M. Montano, Cable Car Division, 18 years Lonnie Moore Jr., Green Division, 38 years Reynaldo Morante, Cable Car Division, 22 years Benjamin S. Mosqueda, Cable Car Division, 17 years Wai T. Ng, Cable Car Division, 17 years Hong V. Nguyen, Green Division, 16 years Leonard L. Oats, Cable Car Division, 16 years Gilbert O'Guinn, Flynn Division, 25 years Jaime O. Olivar, Green Division, 25 years Wilfredo G. Padaoan, Kirkland Division, 23 years Nancy Padilla, Green Division, 26 years Felix Pagatpatan, Presidio Division, 24 years Anthony F. Parker, Flynn Division, 24 years Arturo Perez, Green Division, 25 years Julian M. Perez, Woods Division, 22 years Hernan M. Porras, Kirkland Division, 18 years Roy C. Puckett, Green Division, 20 years Darrell A. Rahman, Green Division, 17 years Joseph W. Rand, Flynn Division, 27 years

Johnny Randall, Potrero Division, 19 years Darryl S. Reed, Woods Division, 24 years Jacinto A. Reyes, Cable Car Division, 16 years Nelson Rodriguez, Woods Division, 19 years Gilbert C. Rosher, Green Division, 25 years Alfred Sanchez, Cable Car Division, 32 years Oscar J. Sanchez, Green Division, 36 years Donald Sanders, Kirkland Division, 30 years Abraham L. Sherman, Green Division, 43 years Matthew E. Smith, Potrero Division, 21 years Reginald B. Snelgro, Cable Car Division, 23 years Vickie L. Solls Davis, Woods Division, 17 years Mark L. Spencer, Potrero Division, 19 years Janetta Strong, Green Division, 21 years Joseph Sue, Cable Car Division, 19 years Prospero P. Sunga Jr., Potrero Division, 26 years Sam Tcheng, Presidio Division, 18 years Michael Terrell, Presidio Division, 15 years Marvin L. Terry, Potrero Division, 28 years Cao Tran, Cable Car Division, 28 years Sanh M. Tran, Green Division, 27 years Thurston Trinh, Cable Car Division, 23 years David P. Truong, Kirkland Division, 27 years Allen Tsai, Potrero Division, 22 years Donald H. Tse, Flynn Division, 17 years Rudy Uribe, Green Division, 16 years Oliverio Valle, Cable Car Division, 41 years Jesus Vargas Jr., Cable Car Division, 24 years Roberto G. Velasquez, Woods Division, 22 years Frederick Ward, Kirkland Division, 33 years Melvin E. Washington, Cable Car Division, 20 years Gerald H. Webster, Cable Car Division, 21 years James E. Westfield, Green Division, 17 years Michael S. Whitten, Potrero Division, 22 years Orlando Williams, Flynn Division, 26 years James E Wilson, Kirkland Division, 16 years Karen G. Wilson, Woods Division, 22 years Linda F. Wilson-Allen, Presidio Division, 20 years Eric W. Wong, Cable Car Division, 26 years Kenneth W. Wong, Kirkland Division, 26 years Ken Y. Wong, Woods Division, 17 years Michael L. Wood, Green Division, 20 years James K. Wu, Woods Division, 21 years Hoi Kwong Yu, Green Division, 22 years

Special Recognition from the Board

Cesar Agudelo, Sustainable Streets Division

Ayn Antonio, Transit Division

Rachel Carpenter, Sustainable Streets Division

Linda Chan, San Francisco Police Department

Lorrie Chang, Taxi & Accessible Services

Larry Chau, Transit Division

Redeena Cleaver, Human Resources

Maria Contreras, Sustainable Streets Division

Ernesto del Barrio, Transit Division

Leo Emmler, Transit Division

Josh Fong, Finance and Information Technology

Julia Friedlander, Director of Transportation

Oliver Gajda, Sustainable Streets Division

Milton Gee, Transit Division

Billy Gibson, Transit Division

Denise Green, Transit Division

Linda Grove, Transit Division

Gabriel Ho, Sustainable Streets Division

Mari Hunter, Sustainable Streets Division

Gloria Johnson, Finance and Information Technology

Jesse Jones, Transit Division

Adelaide Julian, Transit Division

Azi Khaliq, Sustainable Streets Division

Anthony Lee, Sustainable Streets Division

Mark Lee, Sustainable Streets Division

David Lee, Transit Division

Hong Luu, Transit Division

Luis Montoya, Sustainable Streets Division

Ha Nguyen, Capital Programs and Construction

Linus Oha, Transit Division

Carlos Peza, Finance and Information Technology

Charles Ream, Sustainable Streets Division

Michael Riebe, Sustainable Streets Division

Felipe Robles, Sustainable Streets Division

Curtis Rucker, Transit Division

Charmaine Solla, Sustainable Streets Division

Laura Stonehill, Sustainable Streets Division

Alexiy Sukhenko, Finance and Information Technology

Henry Trinh, Transit Division

Nelson Tse, Transit Division

Wes Valaris, Transit Division

James Watts, Transit Division

Larry Willis Deshae, Transit Division

Linda Wilson Allen, Transit Division

Lucas Woodward, Sustainable Streets Division

Carol Wother, Transit Division

Bond Yee, Sustainable Streets Division

Michael Young, Transit Division

Sustainable Streets Division Outstanding Employee Award

Marcel Barnes, Security, Investigations & Enforcement

Thomas Chen, Temporary Sign Shop

Theresa De la Paz, Security, Investigations & Enforcement

Ryan Dodge, Livable Streets

Jannette Mena, Sustainable Streets Administration

Karimah Mouton, Security, Investigations & Enforcement

James Nolan, Sustainable Streets Sign Shop

Carlos Osorio, Sustainable Streets Paint Shop

Kathleen Phu, Strategic Planning & Policy

Felipe Robles, Transit Engineering

Anthony Solariosa, Sustainable Streets Meter Shop

Steve Vannucchi, Sustainable Streets Signal Shop

Paul Virgil, Sustainable Streets Signal Shop

Norman Wong, Transportation Engineering

