

Connecting people. Connecting communities.

							Trans	mittal
CS Trans	mittal No.	2585						
	ernardo Busta	mante Administration	From:		Nadeem Tahir M544.1, CSP			
		Federal Building	Project No./Contract	No.:				
90	7th Street, S	Suite 15-300	Task No./Title:		Cost/Schedule	Manage	ment	
Sa	an Francisco,	CA 94103-6701	Project Phase:		Construction			
Date: Ma	ay 5, 2020		Subject:		Monthly Progre	ess Repo	rt March 2020	
Sent via:	☐ mail	ove	ernight [] me	ssenger	☐ ha	nd-delivered	
	☐ fax –	- No:		☑ em	ail – Address:	Bernar	do. Bustaman	te@dot.gov
☐ minute ☐ report ☐ preser ☐ cd / dv ☐ specifi ☐ half-si. ☐ full-siz ☐ sketch	of letter/memo es/agenda ntation	sche deliv revie no re resp cond	mate edule verable ew comment form eview comment form ew comments eonse to comments currence with response fication of incorporation eptance/approval		information/u action review/comm response to concurrence incorporation verification signature acceptance/a	nent comment n of comm		Due date: N/A
Item No.	Copies D	escription					Rev. No.	Date
1		-	eport (March 2020)				1	5/5/2020
		If enclosu	res are not as noted, ki	indly n	otify us at once.			
Remarks: Nadum	taliir	nly Progress Re	port includes cost a	and so	chedule details	as app	endices.	

		Nade	LM	1	àl	uir		
_	-		_	-	-	_	_	

Nadeem Tahir, P.E. **Program Director**

NT: dl

CC:

Pete Hankovszky, PMOC (phankovszky@deainc.com) Luiz Zurinaga, SFCTA (<u>luis.zurinaga@sfcta.org</u>) Anna LaForte, SFCTA (anna.laforte@sfcta.org) Maria Lombardo, SFCTA (maria.lombardo@sfcta.org) Jeffrey Tumlin, SFMTA Deanna Desedas, SFMTA Carli Paine, SFMTA Terrance Fahey, SFMTA Catherine Luu (catherine.luu@dot.gov) Edward Carranza, FTA (edward.carranza@dot.gov)

Eric Chang, PMOC (ehch@deainc.com)

SFCTA project file: Propk@sfcta.com

Kathleen Sakelaris, SFMTA Leo Levenson, SFMTA Eric Stassevitch, CSP Joel Goldberg, SFMTA Jonathan Rewers, SFMTA Julie Kirschbaum, SFMTA Joel Ramos, SFMTA Ray Tellis, FTA (ray.tellis@dot.gov) Lisa Gavin (lisa.gavin@dot.gov) Billy Deeb, AON (billy.deeb@aon.com)

Kate Breen, SFMTA

CS File No. M544.1.5.0340.b



central Tsubway

Fitting out the Twin Tunnels

Lighting, utilities, walkway railings, and OCS mounting components are all being installed inside the twin tunnels.



Progress Report

March 2020

















SFMTA

This page intentionally left blank

Table of Contents

Executive Summary	5
Key Milestones	6
Costs and Schedule	7
Costs	7
Earned Value Analysis	7
Schedule Highlights	8
Master Project Schedule	11
Contracts & Construction	12
Contract 1300 Stations, Surface, Track and Systems	13
Work Package1254 Chinatown Station	14
Work Package1253 Union Square / Market Street Station	18
Work Package1255 Yerba Buena / Moscone Station	22
Work Package1256 Systems, Trackwork & Stations	25
Program Components	27
Community Outreach	27
Quality Assurance	28
Risk Management	31
Program Safety & Security	32
Technical Capacity	34
Staffing	35
Third-Party Agreements and Licenses	36
LRV Procurement	36
Current Construction Activity and Progress Photos	37

Table of Contents - continued

See Table of Content page that follows for Cover Photo captions.

Appendices
Appendix A: Cost Report
Appendix B: Schedule ReportB1
Appendix C: Program Overview of Scope and Funding C1
Appendix D: Completed ContractsD1
Appendix E: SBE Participation by Contract (Reported Quarterly)E1
Central Subway Project Contact InformationE5



<u>Cover photo:</u> A crew checks alignments and other measurements inside the north-bound tunnel as it approaches the the S-curve under Market Street. Railings for tunnel walkways, electrical and signaling systems, and mounting brackets for the overhead catenary system are all being installed in the twin subway tunnels. More photos can be found starting on page 37.

<u>Above photo</u>: Bucket lights, utility conduits, glass wall panels, and other interior elements continue to be installed inside the south concourse for Union Square/Market Street Station, as it nears the transition to the Powell Station concourse.

See the Appendix E final page for CS websites hyperlinks and public outreach on line resources. The Project main web site is at: http://www.centralsubwaysf.com/



Lighting and glass ceiling panels have been installed inside the south concourse for Union Square/Market Street Station.

Executive Summary

Coronavirus Pandemic (COVID 19) - On March 17, 2020, the Mayor and the City's Health Office issued a Public Health Order to "Shelter-In Place" in response to the COVID-19 pandemic. As part of this order, some infrastructure projects were considered to be essential including Central Subway project. Construction of the Central Subway project continues to progress with some minor impacts to supply chains and construction efficiency. The Contractors have implemented a revised site Safety and security plans to incorporate various requirements of the order. The project has also experienced impact to the financial processes including delay to the committed funds. Only essential project staff are on site to ensure compliance with the health order and the other staff has transitioned to telecommuting. (For additional discussion, please see Safety and Security section on pg. 32)

Chinatown Station - Completed installing Traction Power equipment at Platform level. Completed installing Escalator 3 & 4 at Headhouse Concourse level. Completed installing GFRC panels at North Concourse. Completed constructing columns for mid-span support of Escalators 5 & 6 and installing electrical equipment and panels at Lower Mezzanine level. Continued installing Stair 5. Continued construction of Surface level slabs and PCC 50 Chinatown Plaza walls and stairs. Continued street work (minor), monitoring and surveying

Union Square/Market Street Station - Platform Station: Continued construction of stairs and elevators. Continued installation of glass enclosure around elevators and escalators. Continued to install overhead plumbing, fire protection piping, and overhead fixture and electrical. Continued installation of unistrut grid for ceiling panels and LED Artwork on Concourse level. South Concourse: Continued installation of overhead electrical, ceiling panels, and crystallized glass at ticket vending machine. Street/Surface: Continued installation of precast architectural concrete elements for USG terrace level. Continued installation of USG Roof level exhaust vent

Yerba Buena/Moscone Station - Completed installing piping at Headhouse Vent Shaft and Headhouse Roof. Completed installing seismic joints at Station Platform. Completed installing branch power at Station Mezzanine. Completed installing toilets and lockers in Headhouse Concourse. Completed installing lighting in Station Concourse. Continued installing Escalators and Elevators 3 and 4.

Surface, Track and Systems– Continued traction power conduit and other electrical conduit installation inside tunnel. Continued tunnel lighting installation. Continued 4th/Brannan platform construction. Continued OCS installation on 4th Street and Townsend Street. Started train case work at 4th/King.

Total project costs to date are \$1,518.23 million, an increase of \$9.00 million over last month. The total cost to date equals 96.2% of the total project budget of \$1.578 billion. The program continues to show a forecast Revenue Service Date of Summer 2021.

The Stations Contractors' Safety Reports should show any accidents that may occur during the current month. The rates of work site accident incidents by the man hours worked continue to be below industry standards - see tables on page 33.

Key Milestones

Escalator Installation at CTS



MILESTONE	DATE EXPECTED				
General					
Revenue Service	Summer 2021				
Contract 1300 Stations, Surface, Track, Systems					
Notice to Proceed (NTP 1)	June 17, 2013 (A)				
Notice to Proceed (NTP 2)	January 12, 2014 (A)				
Substantial Completion	June 29, 2020				



All three sets of escalators from the surface down to the station platform are now being fitted out.



Next up will be the two sets of elevators, both from the surface to the concourse lobby, and from the concourse to platform level.

Costs and Schedule

Costs (See Appendix A for Details)

The Current Cost Estimate (CCE) for the Central Subway Project is \$1.578 billion in year of expenditure dollars (\$YOE). This total project cost is shown at the top of Report 7.1, Program Project Budget. This capital cost projection incorporates allocated and unallocated contingencies to cover the risks associated with the project completion. The Program is in the process of evaluating and adjusting the Program's Estimate at Completion (EAC) as part of a workshop with FTA. The Program intends to report a revised EAC to the SFMTA Board in an April meeting. When approved by the Board, the Program will adjust the overall Program budget and contingency.

Total net incurred costs for the project are \$1,518.23 million, a \$9.00 million increase over last month. The cost to date figure reflects expenditures through FAMIS 786 Report (\$1,461.53 million) plus the utilities joint trench Form B Reimbursement payment (\$12.51 million), invoices currently being processed (\$41.99 million) and estimates of outstanding pay requests (\$2.24 million). This incurred amount equals 96.2% of the total project budget of \$1.578 billion.

The current funding level to date is \$1,556.74 million and includes Low Carbon Transit Operations Program (LCTOP) Funds FY2019/2020 \$4,000,000 and Proposition B (City of San Francisco Adjusting Transportation Funding for Population Growth) FY2020 \$3,191,063 appropriated in September 2019 . This represents 98.7% of the total project budget and we anticipate the addition of \$21,558,937 to complete the funding of the program. The remaining program funds has been jeopardized due to funding reallocation from the COVID 19 pandemic. The project team will continue to work with our financial partners to ensure that impacts to the project are minimized.

Earned Value Analysis

In March 2020 Report, the Preliminary Earned Value Analysis reports is based on the SFMTA March Schedule Update. The Planned Value, Earned Value, Actual Cost, Percent Complete and resulting indexes as follows:

Preliminary March Earned Value

Overall Budgeted Cost:	\$1,578,300,000
Planned Value:	\$1,588,981,268
Earned Value:	\$1,458,957,349
Actual Cost:	\$1,518,234,824
Schedule Performance Index (SPI):	0.92
Cost Performance Index (CPI):	0.96
Percent Complete:	91.6%

*March 2020 Notice: The City continues to experience problems that were caused by error and inaccuracy from the transition from FAMIS to Financial System Project (FSP). An updated methodology has been implemented within the financial reporting that will provide more accurate figures for transactions occurring in fiscal year 2020.

As we continue to address these data quality problems through data cleaning, you will continue to see monthly fluctuations as we detect and remove errors and inconsistencies from data in order to improve on the quality of data so that we will be able to report accurate data.

7

Schedule Highlights

The Master Project Schedule (MPS) below includes progress through March 2020. The March 2020 Schedule Update submittal from Contract 1300 Contractor was not submitted as the CN1300 Contractor has not provided the updated corrections to their June 2017 through July 2018 Schedule Updates. The Contract 1300 schedule represented in this report is based on the SFMTA March 2020 Schedule Update.

The MPS shows a forecast Revenue Service Date of Summer 2021, shifting from 26 July 2021 to 16 September 2021 based on a revised assessment of the overall schedule and the current project conditions. The project continues to evaluate this date with potential impact from COVID 19.

Currently we are experiencing day-to-day delays caused by TPC's electrical work in the tunnel impacted by lack of resources and extended approvals of contract modifications related to Radio and Train Control Systems. These issues have impacted TPC's Substantial Completion date, we have mitigated the delay by accelerating rail activation activities. TPC and SFTMA are working to reach scope and cost agreements for these contract modifications as TPC refuses to commence work without an approved Contract Modification. The controlling critical (longest) path of the MPS runs through the electrical activities within the tunnel which are impacting the TPC's Startup and Testing and subsequently the rail activation process. The latest schedule shows the longest path running through the Surface, Tracks and Systems (STS).

SFMTA continues to meet with Contractor to discuss all schedule concerns and comments. TPC has not been able to correctly staff the project which could potentially delay the project. In order to achieve the Baseline work productivity, TPC needs to increase the number of crews assigned to electrical work, allowing concurrent work within the tunnel and stations in order to make this completion date possible. It also requires that the front end portion of ATCS Startup and Testing is performed concurrently with TPC's Startup and Testing followed by ATCS software testing in coordination with SFMTA Operations.

Contract 1300 Contractor submitted fifty-four (54) Schedule Updates from December 2014 to July 2019. SFMTA rejected twenty eight (28) Schedule Updates from January 2016 to April 2016 and June 2016 to June 2018 due to multiple and repetitive issues that vary from incorrect working sequences to unrealistic forecasted completion dates to artificially steering the schedule longest path through certain portions of the project. SFMTA approved as noted December 2014 through December 2015, and May 2016 Schedule Updates. Contractor has been directed to provide a Revised Schedule as required by the overall settlement agreement to maintain the forecasted project completion.

Contract 1300 - WP1253 UMS / WP1254R CTS / WP1255 YBM / WP1256 STS:

The Contractor, Tutor Perini Corporation's (TPC) baseline schedule is incorporated into the master program schedule. The preliminary SFMTA Contract 1300 March 2020 schedule is used within the November Report. The SFMTA Contract 1300 March 2020 schedule is based on the approved baseline schedule logic with adjustments made as mentioned above. The SFMTA will continue to use the SFMTA Contract 1300 schedule update as a forecasting tool going forward until the Contract 1300 Contractor submits an acceptable schedule that addresses all of SFMTA scheduling concerns.



Two men work to smooth a section of terrazzo floor inside the center concourse for Union Square/ Market Street Station.

Schedule Highlights - Continued

Work Package P-1254R (CTS) has performed the following work this month:

- Continued installing Stair 5
- Continue installing electrical panels and pulling service wires at Equipment Room at Under platform level
- Completed installing Traction Power Equipment at Platform level
- Continued installing overhead conduit at Main Electrical and Traction Power rooms at Headhouse Platform level
- Begin pulling service wires at Main Electrical and Traction Power rooms at Headhouse Platform level
- Begin constructing structural steel for Elevators 1 & 1 at Platform and Concourse levels
- Completed installing GFRC panels at North Platform Caverns
- Completed installing Escalator 3 & 4 at Headhouse Concourse level
- Continue installing storm, sewer, water piping, and fire sprinkler piping at all levels
- Continued installing structural steel for GFRC panels at ticketing hall at Concourse level
- Begin installing structural steel for Station Agent Booth at Concourse level
- Completed installing electrical equipment and panels at Main Communication room at Lower Mezzanine level
- Begin pulling service wires at Main Communication room at Lower Mezzanine level
- Completed constructing columns for mid-span support of Escalators 5 & 6 at Lower Mezzanine level
- Completed structural slab pit extension of Escalator 5 & 6 at Upper Mezzanine level
- Continued construction of Surface level slabs and PCC 50 Chinatown Plaza walls and stairs
- Continued street work (minor), ongoing monitoring and surveying

Work Package P-1253 (UMS) has performed the following work this month:

- Platform Station: Continued construction of stairs and elevators. Continued installation of glass enclosure around elevator. Continued to install overhead plumbing, ductwork, fire protection piping, and overhead fixture and electrical. Continued installation of ceiling panels and LED Artwork on Concourse level. Continued installation of light fixtures and controls. Continued installation of Curved Metal Panel on Platform Strut level. Continued installation of frames for doors on all levels. Continued installation of doors and hardware. Continued preparation and installation of terrazzo on Platform and Concourse level. Continued commissioning of the electrical panels and transformers. Continued PA and CCTV installation. Began electrical work for Fire Alarm. Began electrical work for normal/emergency lighting at Platform level
- North Concourse: Continued construction of stairs and elevators. Continued installation of overhead plumbing, ductwork, fire protection piping, and overhead fixture and electrical. Continued cement plaster finish in various rooms. Continued installation of glass wall panels
- South Concourse: Continued installation of overhead electrical, ceiling panels, and crystal-

Schedule Highlights - Continued

lized glass at ticket vending machine. Continued installation ceiling panels and LED artwork. Continued installation of glass wall panels. Completed installation of terrazzo flooring. Began installation of roll up/grille doors between SFMTA/BART station.

 Street/Surface: Continued installation of precast architectural concrete elements on USG terrace level. Continued installation of USG Roof level exhaust vent. Continued installation of glass roof walk artwork on USG Terrace level

Work Package P-1255 (YBM) has performed the following work this month:

- Continued installing Escalators 3 and 4
- Continued installing Elevators 3 and 4
- Completed installing piping at Headhouse Vent Shaft and Headhouse Roof-
- Continued installing EV controls at Station Mezzanine
- Continued installing ceiling at Headhouse Concourse.
- Completed installing seismic joints at Station Platform
- Completed installing branch power at Station Mezzanine
- Completed installing toilets and lockers in Headhouse Concourse
- Completed installing lighting in Station Concourse

Work Package P-1256 (STS) has performed the following work this month:

- Continued traction power conduit and other electrical conduit installation inside tunnel
- Continued tunnel lighting installation
- Continued standpipe installation in tunnels and cross passages
- Continued 4th/Brannan platform construction
- Continued pulling traction power feeder cables on surface
- Continued OCS installation on 4th Street and Townsend Street
- Continued train case work at 4th/King



Reinforced concrete stairs leading up to the tunnel walkway have been poured at the north end of Yerba Buena/Moscone Station.

10

Master Project Schedule

AL BURNANT PROJUCT	1000	8
	8 8 8	,
Committee Section (Committee Section)	33	
Caralle Military Physics Species		Toganian Mai
	_	_
Millionida Variat Birn salkini (valgete - Project Minstone SAA		_
Minima Basalla Maidrian (200-0018		· Baseline Print Date
Paris Sarker Das		4 CD Person Series
Professionary Engineering Plazes		
Paral Company		
	Jgr Pall Whichs	
Conduction Plant	-	
Construction Support anticionis		-
Construction Willey Continue #1 MOS & Pecial CN 1250		
Construction Dilling Contract #1 - UNECH-1251		
Construction Names CA 1252	Conductor Turnel Orition	
Construction 070 P-1264 AVGS	Contractor in the contractor i	
Construction (FT) PLOCK Radio	Construction STS PACKS Pads	
Construction CN-1300	Construção GH100	_
Contraction of the same of the	C 1300 Mileston	
Consequence (Assistance of Sales)	Costrutor USE Solon P-(28)	
Construction (1% Seator P. Sality)	Construction Citi States Projecti	 -
Construction Villed Seaton P. (200)	Contrator Yilk Span Prize	
Construction UTS 9-138	Confector \$19 P-124	
Propert New Up		Poject Start Up
Designating Continuency		Transcript Control



A crew collects at an elevator being tested, at the start of the mid-shift lunch break along the south-bound track side of Union Square/Market Street Station.

Contracts & Construction

Construction Contracts In Progress

Contract 1300: Combined Work Packages 1253, 1254, 1255, 1256

• Contractor: Tutor - Perini Corporation

Amount: \$888.28 million

• Contract Status: 92.46% complete construction

Contracts Completed

See Appendix D

Contract 1250: Moscone Station and Portal Utilities Relocation

Contract 1251: Union Square/Market Street Station Utility Relocation

Contract 1277: Pagoda Theater Site Demolition (Funded separately from the CS Project budget)

Contract 1252: Central Subway Tunneling

Contract SBE Participation (Updated Quarterly) See Appendix E

Stations, Surface, Track and Systems

Contract 1300 Contractor: Tutor-Perini Corporation

Description of Work

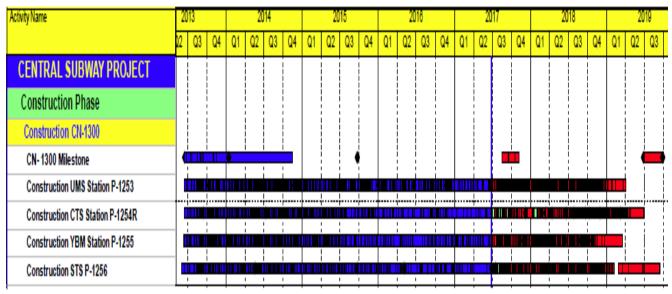
The Contract 1300 scope is to construct the Central Subway's three subway stations, one surface station, construct the 2,000 feet of surface track, and install track and operating systems throughout the new alignment. The separate station and systems work packages are presented in the following pages.

Work includes station finishes, AC and DC substations, elevators, escalators, lighting, emergency ventilation fans, HVAC fire alarm/ suppression/ protection, Cutter Soil Mixing, secant pile bottom up and Sequential Excavation Method construction, settlement monitoring, building protection, connecting to and modifying the BART Powell Street Station, PA, CCTV, signage, installation of fare collection equipment and station start-up and commissioning.

Contract Details				
Contract Awarded:	May 21, 2013			
Notice to Proceed:	June 17, 2013			
Substantial Completion:	June 29, 2020			
Contract Award Value:	\$839,676,400			
Modifications to Date (\$):	\$48,604,326			
Modifications to Date (Days):	870			
Current Contract Value:	\$888,280,726			

Budget/Expenditures▲				
Current Budget	\$861,639,691			
Other Project Offset Credits	\$8,091,336			
Expenditures to Date	\$846,560,482			

1300 Summary Schedule



Chinatown Station

Contract 1300 - Work Package 1254R

Description of Work

This Work Package is to construct one subway station. Includes station finishes, AC and DC Traction Power substations elevators, escalators, lighting, emergency ventilation fans, HVAC fire alarm/ suppression/ protection, slurry wall top-down construction, settlement monitoring, building protection, PA, CCTV, signage, installation of fare collection equipment and station start-up and commissioning.



Current Work Status

- Continued installing Stair 5
- Continue installing electrical panels and pulling service wires at Equipment Room at Underplatform level
- Completed installing Traction Power Equipment at Platform level
- Continued installing overhead conduit at Main Electrical and Traction Power rooms at Headhouse Platform level
- Begin pulling service wires at Main Electrical and Traction Power rooms at Headhouse Platform level
- Begin constructing structural steel for Elevators 1 & 1 at Platform and Concourse levels
- Completed installing GFRC panels at North Platform Caverns
- Completed installing Escalator 3 & 4 at Headhouse Concourse level
- Continue installing storm, sewer, water piping, and fire sprinkler piping at all levels
- Continued installing structural steel for GFRC panels at ticketing hall at Concourse level
- Begin installing structural steel for Station Agent Booth at Concourse level
- Completed installing electrical equipment and panels at Main Communication room

at Lower Mezzanine level

- Begin pulling service wires at Main Communication room at Lower Mezzanine level
- Completed constructing columns for midspan support of Escalators 5 & 6 at Lower Mezzanine level
- Completed structural slab pit extension of Escalator 5 & 6 at Upper Mezzanine level
- Continued construction of Surface level slabs and PCC 50 Chinatown Plaza walls and stairs
- Continued street work (minor), ongoing monitoring and surveying

Work Expected Next Month

- Complete installing Stair 5
- Complete installing electrical panels and pulling service wires at Equipment Room at Underplatform level
- Complete installing overhead conduit at Main Electrical and Traction Power rooms at Headhouse Platform level
- Continue pulling service wires at Main Electrical and Traction Power rooms at Headhouse Platform level
- Continue constructing structural steel for

Chinatown Station

Contract 1300 - Work Package 1254R

Elevators 1 & 1 at Platform and Concourse levels

- Continue installing storm, sewer, and water piping at all levels
- Continue installing fire sprinkler piping at all levels
- Complete installing structural steel for GFRC panels at ticketing hall at Concourse level
- Begin GFRC panel installation at ticketing hall at Concourse level
- Complete installing structural steel for Station Agent Booth at Concourse level
- Complete pulling service wires at Main Communication room at Lower Mezzanine level
- Begin installing Escalator 5 & 6 at Upper Mezzanine level
- Complete CMU wall construction at all levels of Headhouse
- Begin installation of Elevators 1 & 2, 3 & 4
- Continued construction of Surface level slabs and PCC 50 Chinatown Plaza walls and stairs
- Continued street work (minor), ongoing monitoring and surveying

Three Month Look


- Complete installation of Elevators 1 & 2, 3 & 4
- Complete installing mechanical, electrical, plumbing, at Cavern Underplatform and Platform levels
- Complete installing mechanical, electrical, plumbing at Concourse, Intermediate, Lower Mezzanine, and Upper Mezzanine levels at Headhouse
- Complete construction of Surface, Plaza, and Roof levels at Headhouse
- Continue construction of PCC 50 Chinatown Plaza
- Abandon dewatering wells on Stockton Street
- Begin street utility work on Washington Street



Steel framing for future concourse-to-platform level elevators is being constructed inside the cross-cut cavern leading into the Rose Pak-Chinatown Station platform cavern.



Station Construction Progress Section

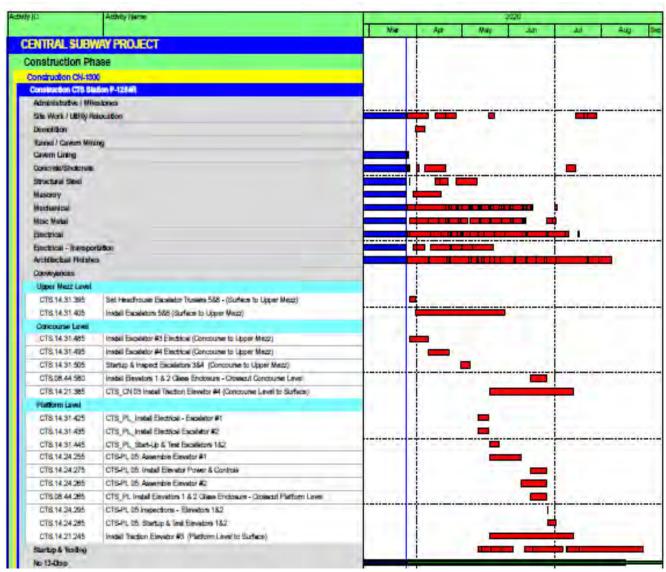


Chinatown Station Construction Status - Continued

Contract Details				
Contract Awarded:	May 21, 2013			
Notice to Proceed:	June 17, 2013			
Substantial Completion:	June 29, 2020			
Contract Award Value:	\$247,567,810			
Modifications to Date (\$):	\$52,199,817			
Modifications to Date (Days):	870			
Current Contract Value:	\$299,767,627			

Budget/Expenditures ⊾				
Current Budget	\$257,567,810			
Other Project Offset Credits	\$5,043,239			
Expenditures to Date	\$274,013,618			

CTS Three Month Schedule



Schedule: Contract 1300 March 2020 Update

Union Square/Market Street Station

Contract 1300 Work Package1253

Description of Work

This Work Package is to construct one subway station. Includes station finishes, AC and DC Traction Power substations elevators, escalators, lighting, emergency ventilation fans, HVAC fire alarm/ suppression/ protection, slurry wall top-down construction, settlement monitoring, building protection, PA, CCTV, signage, installation of fare collection equipment and station start-up and commissioning.

Current Status This Month

- Platform Station: Continued construction of stairs and elevators. Continued installation of glass enclosure around elevator. Continued to install overhead plumbing, ductwork, fire protection piping, and overhead fixture and electrical. Continued installation of ceiling panels and LED Artwork on Concourse level. Continued installation of light fixtures and controls. Continued installation of Curved Metal Panel on Platform Strut level. Continued installation of frames for doors on all levels. Continued installation of doors and hardware. Continued preparation and installation of terrazzo on Platform and Concourse level. Continued commissioning of the electrical panels and transformers. Continued PA and CCTV installation. Began electrical work for Fire Alarm. Began electrical work for normal/emergency lighting at Platform Level
- North Concourse: Continued construction of stairs and elevators. Continued installation of overhead plumbing, fire protection piping, and overhead fixture and electrical. Continued cement plaster finish in various rooms. Continued installation of glass wall panels
- South Concourse: Continued installation of overhead electrical, ceiling panels, and crystallized glass at ticket vending machine. Continued installation ceiling panels and LED artwork. Continued installation of glass wall panels. Completed installation of terrazzo flooring. Began installation of roll up/ grille doors between SFMTA/BART station



 Street/Surface: Continued installation of precast architectural concrete elements on USG terrace level. Continued installation of USG Roof level exhaust vent. Continued installation of glass roof walk artwork on USG Terrace level

Work Expected Next Month

- Platform Station: Continue construction of stairs and elevators. Continue installation of glass enclosure around elevators. Continue installation of escalators. Continue installation of glass wall panels around escalators. Continue to install overhead plumbing, ductwork, fire protection piping, and overhead fixture and electrical. Continue installation of ceiling panels and LED Artwork on Concourse level. Complete installation of ceiling panels. Continue installation of light fixtures and controls. Complete installation of Curved Metal Panel on Platform Strut Level. Continue installation of frames and doors and hardware/access control systems on all levels. Continue preparation for installation of terrazzo and installation of terrazzo on Platform and Concourse level
- North Concourse: Continue construction of stairs and escalators. Continue installation of overhead plumbing, ductwork, fire protection piping, and overhead fixture and electrical. Continue cement plaster finish in various rooms. Continue installation of glass wall panels

Union Square/Market Street Station

Contract 1300 Work Package 1253

- South Concourse: Continue installation of overhead electrical, ceiling panels, and crystallized glass at ticket vending machine. Continue installation of ceiling panels and LED artwork. Continue installation of glass wall panels. Begin Ellis Entrance Finishes.
- Street/Surface: Continue installation of precast architectural concrete elements on USG terrace level. Continue installation of USG Roof level exhaust vent. Continue Ellis Entrance finishes. Continue installation of glass roof walk artwork on USG Terrace level. Begin installation of permanent OCS. Begin landscaping at USG Plaza level



Three Month Look Ahead


- Platform Station: Complete CMU wall construction. Complete deck installation. Complete all structural concrete work. Complete construction of stairs and escalators. Complete installation of ceiling panels. Continue installation of fireproofing. Continue terrazzo flooring. Continue installation of artwork on Concourse and Platform level. Continue installation of light fixtures and controls. Continue installation of overhead plumbing, fire protection piping and overhead fixture and electrical. Continue installation of frames and installation of doors on all levels. Begin installation of access controlsPlatform Station: Complete CMU wall construction. Complete all structural concrete work. Complete construction of stairs and escalators. Complete installation of ceiling panels. Complete installation of doors and hardware/access controls on all levels. Complete installation of fireproofing. Complete terrazzo ing. Continue installation of artwork on Concourse and Platform level. Continue installation of doors and hardware/access control systems on all levels. Continue installation of light fixtures and controls. Continue installation of overhead plumbing, ductwork, fire protection piping and overhead fixture and electrical. Continue installation of PA and CCTV
- North Concourse: Complete terrazzo floor-


- ing. Complete installation of ceiling panels. Continue installation of fire alarm system in USG
- South Concourse: Complete construction of escalators and stairs. Complete terrazzo flooring. Complete installation of ceiling panels. Complete Ellis Entrance Finishes
- Street/Surface: Complete installation of granite curb, brick sidewalk, and pedestrian ramps north of Market Street. Complete installation of glass roof walk artwork on USG Terrace level. Complete installation of precast architectural concrete elements on USG terrace level. Complete landscaping at USG Plaza Level. Continue installation of permanent OCS. Begin installation of permanent bistoric streetlights. Begin installation of traffic cabinets and permanent traffic signals



Station Excavation and Construction Progress Section

North South



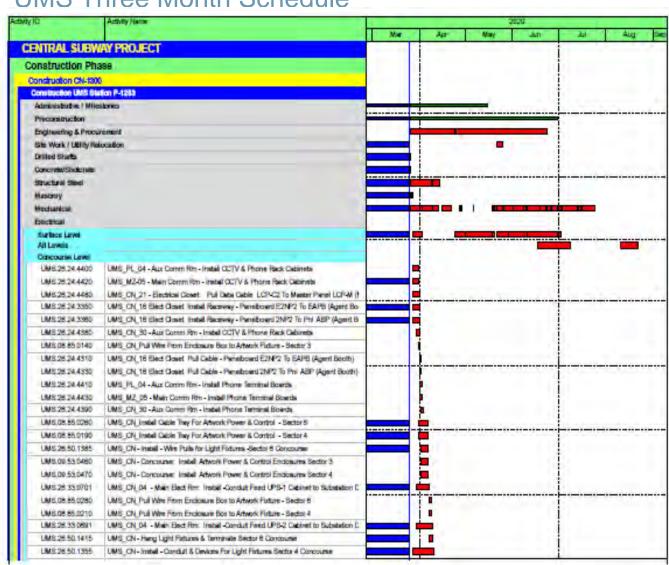


Union Square Market Street Station Construction - Continued

Contract Details				
Contract Awarded:	May 21, 2013			
Notice to Proceed:	June 17, 2013			
Substantial Completion:	June 29, 2020			
Contract Award Value:	\$294,030,590			
Modifications to Date (\$):	\$7,744,337			
Modifications to Date (Days):	870			
Current Contract Value:	\$301,774,927			

Budget/Expenditures 🛦				
Current Budget \$314,030,59				
Expenditures to Date	\$294,623,897			

UMS Three Month Schedule



Schedule: Contract 1300 March 2020 Update

Yerba Buena/Moscone Station

Contract 1300 - Work Package 1255

Description of Work

This Work Package is to construct one subway station. Includes station finishes, AC and DC Traction Power substations elevators, escalators, lighting, emergency ventilation fans, HVAC fire alarm/ suppression/ protection, slurry wall top-down construction, settlement monitoring, building protection, PA, CCTV, signage, installation of fare collection equipment and station start-up and commissioning.

Current Status

- Continued installing Escalators 3 and 4
- Continued installing Elevators 3 and 4
- Completed installing piping at Headhouse Vent Shaft and Headhouse Roof-
- Continued installing EV controls at Station Mezzanine
- Continued installing ceiling at Headhouse Concourse.
- Completed installing seismic joints at Station Platform
- Completed installing branch power at Station Mezzanine
- Completed installing toilets and lockers in Headhouse Concourse
- Completed installing lighting in Station Concourse

Work Expected Next Month

- Continue installing Escalators 1 through 4
- Continue installing Elevators 3 and 4
- Continue installing Stairs 2 and 3 Need the handrails delivered and installed for both stairs
- Continue installing EV Controls at Station Mezzanine
- Continue installing Station Agent Booth at Headhouse Concourse
- Continue installing metal wall and Terrazzo floor in Station Concourse
- Continue installing telephone system at Station Platform level



- Systems startup and Acceptance Testing
- Complete F2A Light Fixture installations at Surface Walls

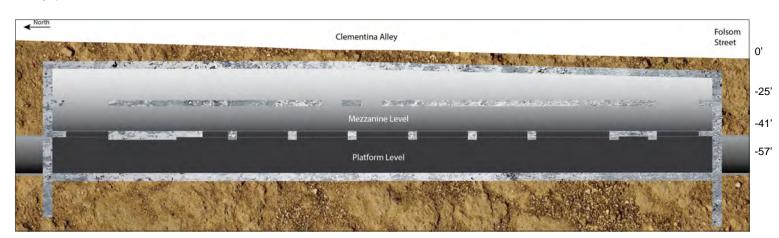
Three Month Look Ahead


- Continue interior finishes on Mezzanine & Concourse Levels within Station Box
- Begin installation of sculpture at Surface level
- Complete installation of Artwork in Headhouse Concourse
- Complete installation of Elevators 3 and 4
- Complete installation of Escalators 3 and 4
- Complete Finish grinding of Platform and Concourse Station Terrazzo Floors
- Complete installation and finish grinding of Concourse Headhouse Terrazzo Floor
- · Complete Platform Kiosks
- Complete Station Agent Booth
- Complete Surface Plaza Area
- Systems Start up and Acceptance Testing
- AT&T Pull in wires to all building levels. Set trim and terminate devices - Test



Station Excavation and Construction Progress Section

North South



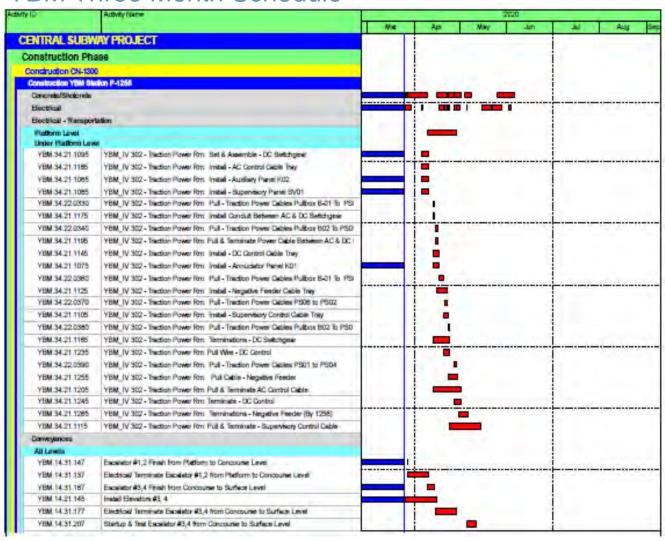


Yerba Buena Moscone Station Construction - Continued

Contract Details				
Contract Awarded:	May 21, 2013			
Notice to Proceed:	June 17, 2013			
Substantial Completion:	June 29, 2020			
Contract Award Value:	\$158,089,000			
Modifications to Date (\$):	\$3,241,425			
Modifications to Date (Days):	870			
Current Contract Value:	\$161,330,425			

Budget/Expenditures ▲				
Current Budget	\$163,089,000			
Other Project Offset Credits	\$415,331			
Expenditures to Date	\$155,485,546			

YBM Three Month Schedule



Schedule: Contract 1300 March 2020 Update

Systems, Trackwork, & Surface Station

Contract 1300 - Work Package 1256

Description of Work

This Work Package is to construct one Surface Station. Includes light rail track and systems, track invert, track safety walkways; light rail track and systems constructed on the 2,000 foot surface for the alignment from the tunnel portal, south to the tie-in to the existing Muni T-Line at Fourth and King Streets; and the surface Fourth and Brannan Street (FBS) Station.

Current Status

- Continued traction power conduit and other electrical conduit installation inside tunnel
- Continued tunnel lighting installation
- Continued standpipe installation in tunnels and cross passages
- Continued 4th/Brannan platform construction
- Continued pulling traction power feeder cables on surface
- Continued OCS installation on 4th Street and Townsend Street
- Continued train case work at 4th/King
- Started OCS hanger installation inside tunnel

Work Expected Next Month

- Continue 4th/Brannan platform construction
- Continue traction power conduit and other electrical conduit installation inside tunnel
- Continue tunnel lighting installation
- Continue OCS hanger installation inside tunnel
- Continue walkway installation inside tunnel
- Start FDC work near 4th Street portal
- Complete 4th/King trackwork tie-in



Three Month Look Ahead

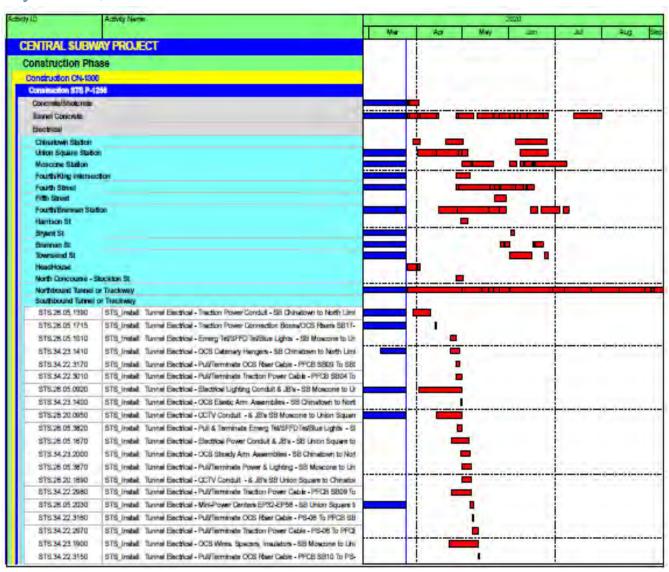
- Complete OCS/street light pole installation
- Continue OCS support/wire installation in tunnel and on 4th Street
- Continue 4th/Brannan platform construction
- Continue tunnel walkway stairs installation
- Continue electrical conduit installation inside tunnel
- Continue tunnel lighting installation
- Continue pulling traction power feeder cables on surface
- Continue OCS installation on 4th Street
- Start FDC work near 4th Street portal
- Complete 4th/King trackwork tie-in

Systems, Trackwork, & Surface Station Construction - Continued

Contract Details				
Contract Awarded:	May 21, 2013			
Notice to Proceed:	June 17, 2013			
Substantial Completion:	June 29, 2020			
Contract Award Value:	\$139,989,000			
Modifications to Date (\$):	(\$14,581,253)			
Modifications to Date (Days):	870			
Current Contract Value:	\$125,407,747			

Budget/Expenditures				
Current Budget	\$126,952,290			
Other Project Offset Credits	\$2,632,766			
Expenditures to Date	\$122,437,421			

Systems, Track and Surface Station Three Month Schedule



Program Components

Community Outreach

Outreach public information, events and presentations for March 2020 include:

- Ongoing outreach to merchants and residents by email and social media
- Produced guarterly construction update video and other multimedia content
- Responded to constituent complaints and questions

Outreach in Support of Mitigation and Monitoring

- Team members participated in weekly teleconference meeting meeting to address neighborhood concerns
- Weekly photo documentation of project work and editing
- Weekly construction update emails sent to list of approximately 700 residents and stakeholders

Media Coverage

Central Subway Media Coverage					
Date	Title (with link to story)	Source	Reporter/		
3/10/2020	Video: Central Subway Construction – 2019 Year in Review	SFMTA	Phillip Pierce		

Quality Assurance

Quality Assurance monthly activity of oversight, surveillance, audits, proactive feedback and QA records actively involves the Project construction management staff, the resident engineers, the prime construction contractor and their subcontractors.

Stations and Systems Contract CN1300 Quality Assurance Monitoring Activities

Project Quality Assurance performs the following activities to ensure that the quality program complies with project quality requirements:

- QA observation of all work in progress for all work packages
- QA observations of QC inspection, testing and documentation by Smith Emery for all work packages
- QA observation of station construction at CTS, UMS, and YBM
- QA observation of STS invert and plinth concrete placement and track installation
- QA observation of STS rail preparation and installation
- QA review of TPC's Quality Control (QC) Daily Inspection Reports posted to project records CM13 which includes TPC's Specialty Subcontractor's QC checklists, associated documentation and Smith Emery inspection and testing reports provided by TPC's subcontractor that provides laboratory and inspection services – including special inspections required for the City of San Francisco's Department of Building Inspection (DBI) for all permitted work
- QA participation in definable feature of work preparatory and initial phase meetings as scheduled by the contractor's QC manager
- QA participation in Weekly Work Package Progress Meetings for STS, YBM, UMS and CTS
- QA participation in Monthly Project Risk Mitigation, Safety and Security, and weekly Construction Management Board (CMB) meetings as scheduling constraints allow

Document comment and review:

- QA staff reviews quality related submittals, other submittals and Requests for Information (RFIs) as needed and requested to support the RE's and CM administration of the Quality Assurance Program
- QA staff performs random checks of the Contractor's independent field inspection and testing laboratory reports and results as provided by the Contractor's testing laboratory
- Contractor Non Conformance Reports (CNCR) Status as indicated in the TPC QC CNCR Log:
 - Initial: 7 CNCRs are currently posted to the CNCR Log as INITIAL entries. (The Contractor is required to generate a CNCR within 24 hours of becoming aware of what appears to be nonconforming work).
 - Dispositioned (not acceptable): 26 CNCRs are currently posted to the CNCR Log as DIS-POSITIONED (NOT ACCEPTABLE) and have been returned to the Contractor because the RE's review of the Contractor's proposed disposition determined that the proposed disposition is not appropriate and must be revised).
 - Dispositioned: 34 CNCRs are currently posted to the CNCR Log as DISPOSITIONED and are being reviewed by associated SFMTA RE to verify that the Contractor's proposed

Quality Assurance - Continued

- disposition is appropriate.
- Approved: 39 CNCRs are currently posted to the CNCR Log as APPROVED because the suggested REPAIR dispositions have been approved and the CNCRs will remain open until the approved REPAIR procedure is performed
- ♦ Closed: 393 CNCRs are currently posted to the CNCR Log as CLOSED.
- Voided: 52 CNCRs are currently posted to the CNCR Log as VOIDED (subsequent evaluation of the INITIAL CNCRs determined that a CNCR is not warranted)
- ♦ 531 CNCRs are currently posted to the CNCR Log

Notice of Non-compliance (NCN):

Project QA has issued 32 NCNs

Audits:

- Previously, Project QA performed an audit of the Contractor's compliance with specified requirements for Project Coordination and Management Staff. The audit resulted in five findings and five Corrective Action Requests. These findings remain open
- During this period, Project QA initiated an audit of the Contractor's compliance with document control and quality records requirements for the period

QA Issues:

- The Contactor does not currently have the required number of QC staff. Four (4) full-time Assistant Contractor Quality Managers are required by Contract. Currently there are three vacancies.
- The Contractor does not have a QC manager on the site at all times during construction as required by Contract.
- The Contractor continues to perform work in some instances prior to receipt of approved required submittals (including product information, coordination and shop drawings) and RFIs with or without knowledge of the Contractors QC or responsible production supervision. This presents potential risk

QA Concerns:

- The contractor continues to furnish and install OCS poles without meeting prerequisite certification requirements. Project QA issued STS NCN 003. The Contractor has not responded to the NCN
- The Contractor continues to VOID CNCRs without demonstrating that the work meets Contract requirements
- The Contractor is not identifying all nonconforming work as required by Contract
- The Contractor continues to perform CNCR repairs prior to receiving approval of the proposed repair procedures
- The untimely identification and mitigation (SFMTA approval) of "last minute items" remains an ongoing challenge to all involved and often generates nonconforming work. Project quality has not suffered to date; however the aforementioned concern remains
- Project schedule compression demands disrupting RE, design staff priorities, and work flows as mentioned above; quality has not suffered but the concern remains
- CNCR 354, which documents that standard strength and not high strength 115 RE rail has been furnished and installed by Tutor Perini Corporation (TPC) the C1300 Contractor. CNCR 354 was

Quality Assurance - Continued

dispositioned as Use-As-Is and was then rejected by SFMTA and returned to TPC QC to address the requirements of 34 11 14 *Rail.* SFMTA wrote a letter to TPC directing the removal of the nonconforming rail. SFMTA QA was informed by TPC's Project Manager that CNCR 354 would be voided. SFMTA QA's concern is that that CNCR 354 was voided by TPC perceived ambiguities in the contract documents without consideration of other contract document requirements. Noncompliance Notice NCN STS-001 was issued, directing TPC to reinstate CNCR 354. The CNCR has not been reinstated. This issue is being closely monitored by SFMTA

Program QA Practices Implemented:

- Close-out of Corrective Action Requests: Close outs continued as required from Quality Assurance staff's audits, surveillances and PMOC quarterly reviews. The status is tracked in the Corrective Action Log that is available to the project team and the FTA PMOC
- Project QA continues to hold weekly meetings with the Resident Engineers, Assistant Resident Engineers, and QA inspectors of all stations to review project quality assurance procedures and requirements and to discuss contractor quality control requirements

Risk Management

A Risk Mitigation Management Meeting did not take place in March 2020. The members of the Risk Assessment Committee will reconvene at a later date to review the top risks item in accordance with the risk summary sheet, which have been given a rating by The Committee of six and above. The committee will discuss impacts of COVID 19 to the risk management of the program.

Currently, thirty-four (34) construction risks, two (2) revenue service risk and one (1) remaining requirement risk, are being tracked on the Project's Risk Register; in addition to, establishing strategies for mitigation and evaluating potential unforeseen issues or conditions.

The Committee will continue to follow risks and risks will be monitored and statuses updated with the use of the risk mitigation status sheets, providing monthly updates by the Risk owner to demonstrate the assigned mitigation strategy is being implemented. The program is in the process of evaluating the risk, schedule, and cost with FTA to ensure that the program has sufficient schedule and cost contingency.

Top Risks

Risk#	Risk Description		Contract
255	Water leaks at YBM station, including water in conduits to both electrical room and TP room	10	YBM
251	Physical activities missing (not defined) in the schedule / identify activities of undefined scope	8	STA
205	Prolong period of CMod's creates additional cost/causes bad blood between Resident Engineer and Contractor	8	STA
257	Systems Test Integration between components does not work; fails		RS
253	Do not have adequate (subcontractor) resources defined to perform the work to meet schedule performance		STA
238	Quality Program is ineffective in processing the nonconformance items causing schedule impacts		STA
229	CN1300 System Acceptance Testing takes a prolonged amount of time	6	STA
230	SFMTA Commissioning Coordination (inaccurate time for coordination or participation from Muni Ops)		STA
261	Internal Staffing Resource Issue	6	GEN
254	CPUC Field Certification - Not having enough staff to certify the work may slow down the process	6	STA

Program Safety & Security

Coronavirus Pandemic (COVID 19) - On March 17, 2020, the Mayor and the City's Health Office issued a Public Health Order to "Shelter-In Place" in response to the COVID-19 pandemic. As part of this order, some infrastructure projects were considered to be essential including Central Subway project. Essential projects were exempted from the order and allowed to continue in accordance with social distancing and others requirements. The Contractors have implemented a revised site Safety and security plans to incorporate various requirements of the order.

Construction Management team have been monitoring the progress of the work in order confirm that the work is progressing as expected and to document any realized impacts. Daily verification of labor has indicated that the current workforce levels are consistent with the levels observed pre-COVID-19. The team has observed some minor impacts to supply chains and construction efficiency, but have not resulted in a stoppage of work on any critical issues to date. Due to social distancing requirements, Contractors have had to modify their means and methods of accomplishing some tasks but overall, these modifications have only resulted in minor inefficiencies. The team will continue to monitor the workforce levels and production rates on a daily basis. If there is any indication of impacts to the Contractors, the Construction team will work with the Contractors to explore and implement ways to mitigate the impacts and to assure that the project continues to progress as scheduled.

With the COVID 19 order, the project team has been impacted. Only essential Construction Management staff are on site to ensure compliance with the health order. Others staff has transitioned to telecommuting from home or part time work at the project site.

The San Francisco Municipal Transportation Agency is committed to the highest practical level of safety and security standards and practices in the public transit industry. The Safety and Security Management Plan (SSMP) components are reported on below as appropriate including, Safety and Security Committee, the Fire Life Safety and Security Committee the Construction Conformance Verification and Documentation and Contractor Safety and Security.

Project Management/Construction Management (PMCM) Team

Safety bulletin boards have subjects covering the daily job briefings. Weekly safety meetings are held on a weekly basis so all staff has an opportunity to attend. We hold a "bagel break" once a month to help generate interest and attendance at the meetings. These monthly meetings have helped to create a real team environment.

Safety Summary for the 1300 Stations Systems Track Construction Package

In March, there were a total of three incidents. Two were first aids consisting of bruised left arm and foreign object in eye. The injury consisted of a left knee contusion.

Table 1300 Stations Construction Safety Record

Table 1300 below summarizes the Month to Date and Project to Date for the Stations, Systems and Track Construction contractor and subcontractors.

Next Month Look Ahead

1300 Contract

- 1. At CTS, we continue to install overhead conduit, stairs, water piping, CMU wall, and GFRC panels.
- 2. At UMS, we continue to install stairs, elevators, overhead plumbing, fire protection piping, and overhead fixture and electrical.
- 3. At the YBM station, we continue to install escalators, elevators, EV controls, and ceiling,
- At the STS station, we continue traction power conduit and other electrical conduit installation inside the tunnel.

Program Safety & Security - continued

Project Safety Record - Contract 1300

SAFETY GOALS

Through Month End MAR 2020

OSHA Recordable Accidents, <3.4	
Lost Time Cases, <1.6	

JOB TO DATE	Tutor	Subs	Total Project	Rate*
OSHA Recordable Accidents	32	7	39	1.77
Job Transfer or Restricted Duty Cases	0	0	0	0.00
Lost Time Cases	10	1	11	0.50
Total Project Incidents	42	8	50	2.27
Man Hours Worked Through M/E MARCH 2020	2,056,155	2,349,507	4,405,662	

YEAR TO DATE (Month ,Day, Year to Month, Day, Year)	Tutor	Subs	Total Project	Rate*
OSHA Recordable Accidents	1	1	2	2.24
Job Transfer or Restricted Duty Cases	0	0	0	0.00
Lost Time Cases	0	0	0	0.00
Total Project Incidents	0	0	0	0.00
Man Hours Worked Through M/E MARCH 2020	61,690	116,890	178,580	

^{*} Rate is calculated based on number of incidents divided by total number of man hours worked multiplied by 200,000 man hours.

OSHA Recordable Accidents - 2008 Construction Industry Rate for Highway, Street, and Bridge Construction = 3.9

^{*}Classifications change at a later date due to additional information becoming available, thereby, changing the numbers on the chart.

For example, what was once classified as an accident can become a first aid which leads it to no longer being recordable.

Technical Capacity

The Program continues to add additional staff in estimating, project control, contract administration, and construction management. These additional staff will supplement the existing staff to properly support ongoing effort to complete the project.



A work crew carefully makes their way south inside the northbound tunnel, following testing work near the S-curve under the Market Street Subway.

Staffing

The Central Subway Staffing Table shows Planned and Actual full-time equivalent staff (FTEs) working on the Program by organizational function and responsibility.

	Jan-	2019	Feb-2019		Mar-2019	
	Planned	Actual	Planned	Actual	Planned	Actual
Project Management						
Program Management	6.60	4.75	6.60	4.75	6.60	4.75
Quality Assurance	1.80	1.00	1.80	1.00	1.80	1.00
Contract Administration	1.40	9.40	1.40	9.40	1.40	9.40
Community Outreach	5.50	2.00	5.50	2.00	5.50	2.00
Finance	2.00	0.00	2.00	0.00	2.00	0.00
Project Controls	4.80	4.65	4.80	4.65	4.80	4.65
Subtotal	22.10	21.80	22.10	21.80	22.10	21.80
Construction Management						
CM - CN 1252	0.00	0.00	0.00	0.00	0.00	0.00
CM - CN 1300	21.55	28.00	21.55	27.50	21.55	26.75
Design Support - CN 1252	0.00	0.00	0.00	0.00	0.00	0.00
Design Support - CN 1300	9.00	13.00	9.00	13.00	9.00	13.00
Subtotal	30.55	41.00	30.55	40.50	30.55	39.75
Start Up						
Start Up / Safety & Security	5.95	1.20	5.95	1.20	5.95	1.20
Subtotal	5.95	1.20	5.95	1.20	5.95	1.20
Total	58.60	64.00	58.60	63.50	58.60	62.75

^{*}FTE counts may change at a later date due to additional information becoming available, thereby, changing the numbers on the chart.


Third-Party Agreements

No activity in this reporting month.

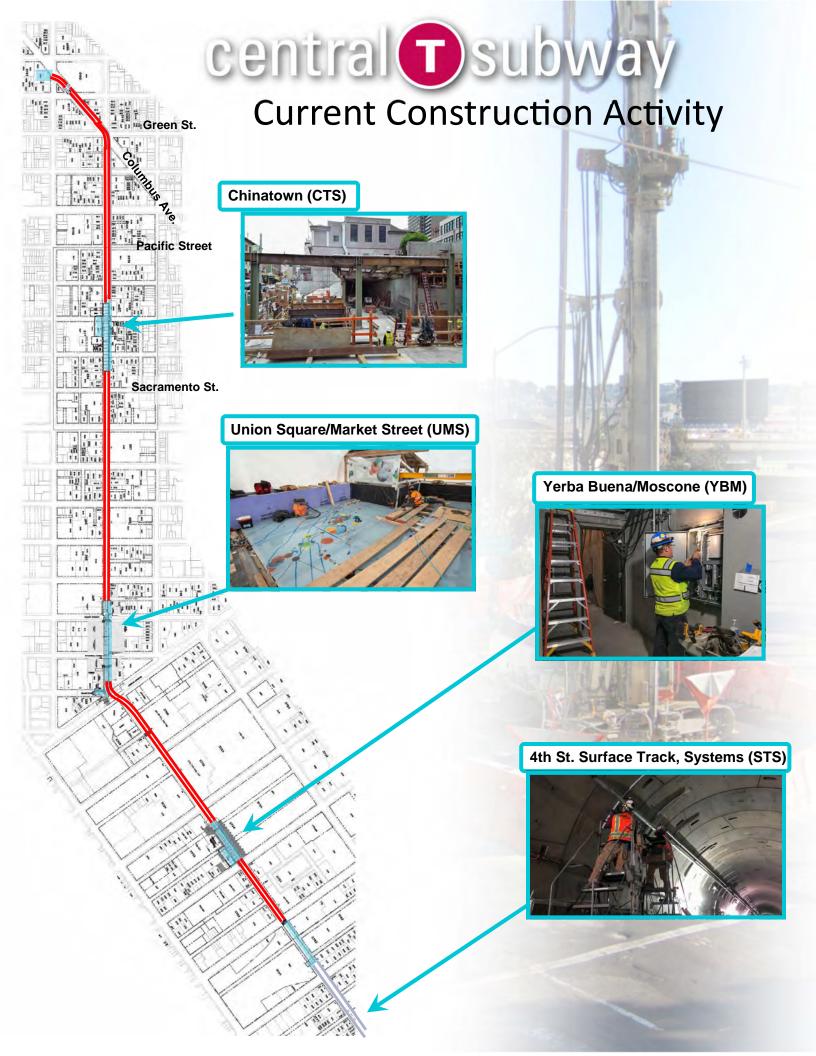
LRV Procurement

SFMTA has initiated a new light rail vehicle procurement to acquire up to 260 vehicles over the next 15 years. The scope includes the design, manufacture, delivery and testing of up to 260 light rail vehicles together with associated services, spare parts, special tools, training and documentation. This includes an initial delivery of 24 cars, scheduled for delivery from 2017 - 2018 to supplement the fleet when the SFMTA's Third Street Phase 2 - Central Subway Project extension opens.

The delivery of 24 vehicles related to Central Subway has been completed.



A worker checks exterior doors slated to be installed at the large ventilation structure on the west side of the Yerba Buena/Moscone Station site.



CTS



Looking into the future street-level entrance area for Rose Pak-Chinatown Station, where escalators will take passengers to and from the station cavern below.




Steel framing for the Rose Pak-Chinatown Station's street level entrance structure and roof plaza is going up at Stockton and Washington.

CTS—continued



Steel framing for the future station agent booth and elevators is going in, inside the cross-cut cavern archway for Rose Pak-Chinatown Station.




Escalators will bring passengers to and from the concourse level above, near the north end of the Rose Pak-Chinatown Station platform.

UMS



Sections of decorative glass roof deck are being installed atop the north entrance for Union Square/Market Street Station. These panels are designed by artists Amanda Hughen and Jennifer Starkweather.




Two workers prepare to carefully lower and place another section of decorative glass roof deck atop the north entrance structure for Union Square/Market Street Station.

UMS—continued



Elements of an LED array by artist Erwin Redl continue to be installed inside the north concourse for Union Square/Market Street.




Workers discuss operations at the south end of Union Square/Market Street Station, where a temporary floor is in place to support work for a curved, ceiling-mounted interior design element.

41

YBM




A technician installs communications equipment inside the mezzanine level of the Yerba Buena/Moscone Station headhouse.



Workers at the south end of the concourse level for Yerba Buena/Moscone Station carefully install glossy wall panels around a doorway.

YBM - continued




Small sections of steel beams are custom-cut and fit to assemble framing for the future fare gate area of Yerba Buena/Moscone Station.



A worker checks measurements on a steel door, recently installed as part of the ventilation and utilities area for Yerba Buena/Moscone Station's surface level entrance structure.

STS




Steel mounting brackets, conduits, and pipes are being installed inside the twin subway tunnels for lighting, signaling, and other utility systems.



Railings have been added to the pedestrian walkway inside the northbound tunnel seen here near cross-passage 5.

STS - continued



Two workers position brackets for electrical equipment inside the northbound tunnel as part of utility installation work.



Steel reinforcing and rails wait inside the work area between Townsend and King Streets on 4th, as preparation for rail installation at the 4th and King intersection ramps up.



Appendix A DETAIL COST REPORTS

March 2020

*March 2020 Notice: The City continues to experience problems that were caused by error and inaccuracy from the transition from FAMIS to Financial System Project (FSP). An updated methodology has been implemented within the financial reporting that will provide more accurate figures for transactions occurring in fiscal year 2020.

PROJECT COST

The Current Cost Estimate (CCE) for the Central Subway Project is \$1.578 billion in year of expenditure dollars (\$YOE). This total project cost is shown at the top of Report 7.1, Program Project Budget. This capital cost projection incorporates allocated and unallocated contingencies to cover the risks associated with the project completion. The Program is in the process of evaluating and adjusting the Program's Estimate at Completion (EAC) as part of a workshop with FTA. The Program intends to report a revised EAC to the SFMTA Board in an April meeting. When approved by the Board, the Program will adjust the overall Program budget and contingency.

Total net incurred costs for the project are \$1,518.23 million, a \$9.00 million increase over last month. The cost to date figure reflects expenditures through FAMIS 786 Report (\$1,461.53 million) plus the utilities joint trench Form B Reimbursement payment (\$12.51 million), invoices currently being processed (\$41.99 million) and estimates of outstanding pay requests (\$2.24 million). This incurred amount equals 96.2% of the total project budget of \$1.578 billion.

The current funding level to date is \$1,556.74 million and includes Low Carbon Transit Operations Program (LCTOP) Funds FY2019/2020 \$4,000,000 and Proposition B (City of San Francisco Adjusting Transportation Funding for Population Growth) FY2020 \$3,191,063 appropriated in September 2019 . This represents 98.7% of the total project budget and we anticipate the addition of \$21,558,937 to complete the funding of the program. The remaining program funds has been jeopardized due to funding reallocation from the COVID 19 pandemic. The project team will continue to work with our financial partners to ensure that impacts to the project are minimized.

		PP PERIOD	PROG PYMT
CONTRACT	PP NO	то	AMOUNT
CS155.1*	70	6/30/2016	\$ 24,327.00
CS155.1*	71	9/30/2016	\$ 65,000.00
CS155.1*	72	12/30/2016	\$ 50,000.00
CS155.1*	73	3/31/2017	\$ 35,282.00
CS155.2	118	12/31/2019	\$ 235,007.55
CS155.2	119	1/31/2020	\$ 348,550.37
CS155.2	120	2/29/2020	\$ 275,868.99
CS155.2*	121	3/31/2020	\$ 275,868.99
CS155.3	115	10/31/2019	\$ 118,101.17
CS155.3	116	11/30/2019	\$ 123,796.64
CS155.3	117	12/31/2019	\$ 155,939.80

		PP PERIOD	PROG PYMT
CONTRACT	PP NO	то	AMOUNT
CS155.3	118	1/31/2020	\$ 155,191.61
CS155.3*	119	2/29/2020	\$ 155,191.61
CS155.3*	120	3/31/2020	\$ 155,191.61
CN1300	74	1/31/2020	\$ 13,866,511.00
CN1300	75	2/29/2020	\$ 19,015,263.00
CN1300	76	3/31/2020	\$ 7,696,392.00
CS149*	134	1/31/2020	\$ 1,111,558.79
CS149*	135	2/29/2020	\$ 1,111,558.79
CS149*	136	3/31/2020	\$ 1,111,558.79
other accruals*		3/31/2020	\$ (1,856,137.03)

* Estimated Amount

\$ 44,230,022.68

1. CONTINGENCY ALLOCATIONS AND USAGE

The current Total Project Contingency is negative \$17.24 million. The Contingency Drawdown Curve is shown in Report 7.3. Follows by Report 7.4 Contingency Management Trend Report with the Remaining Contingency after Approved Changes Deducted contingency items in column "i".

March 2020

In this reporting period, both Contract 1252 Tunnel and CN1300 Station did not process any contract modifications. Refer to Report 7.5 for approved contract modifications and potential changes.

2. BUDGET TRANSFERS

No budget transfers in this reporting period.

3. <u>FORM B</u>

The Utilities Joint Trench Form B Details is listed in the Table A2 below. Total utilities joint trench Form B Reimbursement payment to three construction contracts is \$12.51 million.

TABLE A2: UTILITIES JOINT TRENCH FORM B DETAILS	[A] Mar 2015 BUDGET	[B] EXPENDED TO DATE	Associated Cost Account
1.3.491.07.040.02 - FORM B - CN1250			1.3.081.07.040.02 - 1UTL:SITEWORK:
UTILITY REIMBURSEMENT	(2,275,419)	2,463,325	UTILITIES & RELOC
1.3.491.08.040.02 - FORM B - CN1251			1.3.082.08.040.02 -
UTILITY REIMBURSEMENT	(7,618,412)	3,608,217	2UTL:SITEWORK:UTILITIES&RELOCATE
1.3.491.02.040.02 - FORM B - CN1252			1.3.083.02.040.02 - TUNN:Sitework:Utilities &
UTILITY REIMBURSEMENT	(254,050)	3,975,656	Relocate
1.3.491.04.040.02 - FORM B - CTS: CN1300			1.3.085.04.040.02 - CTS.1254: SITE
UTILITY REIMBURSEMENT	(451,703)	443,046	UTILITIES, UTILITY RELOCA
1.3.491.09.040.02 - FORM B - STS: CN1300			
UTILITY REIMBURSEMENT	(1,000,000)	1,053,691	
1.3.491.03.040.02 - FORM B - UMS:			1.3.084.03.040.02 - UMS.1253: SITE
CN1300 UTILITY REIMBURSEMENT	(528,370)	467,600	UTILITIES, UTILITY RELOCA
1.3.491.05.040.02 - FORM B - YBM:			1.3.086.05.040.02 - YBM.1255: SITE
CN1300 UTILITY REIMBURSEMENT	(100,000)	495,879	UTILITIES, UTILITY RELOCA
TOTAL	(12,227,954)	12,507,414	

4. EARNED VALUE (EV) ANALYSIS

In March 2020 Report, the Preliminary Earned Value Analysis reports is based on the SFMTA March Schedule Update. The Planned Value, Earned Value, Actual Cost, Percent Complete and resulting indexes as follows:

Preliminary March Earned Value

Overall Budgeted Cost:	\$1,578,300,000
Planned Value:	\$1,588,981,268
Earned Value:	\$1,458,957,349
Actual Cost:	\$1,518,234,823
Schedule Performance Index (SPI):	0.92
Cost Performance Index (CPI):	0.96
Percent Complete:	91.6%

				MARCH	MARCH 31, 2020 Update	a				
340	ASSA Vans	à	Pres	Vermana V	Section for the	Marked Water Cost (FV)	Larest War Coll (EV)	Name of the Party	6	5
CENTRAL SL	CENTRAL SUBWAY PROJECT	CB-bm-CBA	03-Nov-23	91.55%	\$1,578,299,999,95	\$1,588,981,257,59	\$1,458,957,348.95	\$1,518,234,823.44	0.96	0.92
Preiminary E	Preliminary Engineering Phase	03-Jun-03.A.	DT-Jan-1DA	4004	\$45,542,061.34	\$46,542,061,02	\$46,542,061,02	\$46,542,060,53	1,00	1.00
Final Design		DB-Jan-1DA	17-Jun-13.A	400%	\$115,075,987.10	\$115,075,987.06	\$115,075,987.06	\$113,952,469.99	101	97
Ught Rail Vehicles	lides	15-Apr-13.A	21-Sep-20	8.25%	\$16,800,000.00	\$26,385,653.00	\$2,177,131.58	\$11,929,246.72	0.18	0.08
Real Estate		01-Aug-08 A	15-Way-15-A	100%	\$32,140,417.71	\$37,405,895.00	\$37,405,895,00	\$30,543,064,53	1.22	97
Construction Phase	Phase	03-Jan-10 A	D4-Oct-22	92.57%	\$1,360,856,864.80	\$1,354,052,215.02	\$1,257,756,274.29	\$1,315,267,981.67	96'0	0.93
Sonstruction 3	Construction Support and Costs	03-Jan-10 A	04-Oct-22	97.84%	\$210,224,127.80	\$199,862,849.06	\$195,550,360,76	\$194,551,532.54	101	0.98
Construction	Construction usity Contract #1-MSG & Portal CN-1250	DA-Jan-10 A	23-May-11 A	400%	\$11,968,150,00	\$11,968,150,00	\$11,968,150,00	\$11,968,150,00	1.00	1.00
Construction L	Construction utility Contract #2 - UNIS CN-(25)	12-Jan-11 A	15-Oct-12.A	100%	\$20,669,081.47	\$20,794,562.00	\$20,794,582.00	\$20,669,081.47	101	1.00
Construction T	Constitution Turnets CN+1252	DS-Un-11A	26-Mar-20	93.05%	\$233,511,253,03	\$261,069,047.23	\$233,608,974,28	\$233,511,253.34	1.00	0.93
Construction 3	Construction 319 P-1255 ATDS	20-May-14.A	D4-Mar-21	44.21%	\$18,036,709.00	\$15,601,190,55	\$7,973,187,33	\$7,975,084.00	1.00	0.51
Construction 8	Construction STD P-XXXXX Radio	27-Aug-19 A	02-Dec-20	0.8%	54,809,852,50	\$3,302,344.11	\$38,735.60	\$32,098.00	1.21	0.01
Construction CN-1386	N-1300	D3-Nm-13.A	15-Mar-21	92.45%	\$861,639,691,00	\$851,454,052.07	\$787,822,284.31	\$846,560,482,32	0.93	0.93
Unallocated Contingency	Soritingency	25-War-20	19-Nov-21	%	\$6,882,669.00	\$9,519,456.49	20.00	\$0.00	000	0.00
Project Management	gement	22-Nov-21	D3-NOV-23	86	\$0.00	20.00	20.00	\$0.00	0.00	0.00
or e	a p ir th dica ict. in c									

a project. It is the ratio of earned value (EV) to ir than one indicates more work was completed dicates less work was completed than planned.

ect. It is the ratio of earned value (EV) to actual an one indicates a cost under run and a value alue of less than 0.9 is unfavorable.

or each of the phase:

March 2020

Cost Element Group	Planned Value (Primavera)	Earned Value (Primavera)	Actual Cost (SFMTA Cost Accounting (SAP)
Prelim. Engineering	Expenditure Plan Level of Effort (LOE)	Equals to Planned Value (LOE)	Time Keeping; Vendor Accruals and Invoices
Final Design	Expenditure Plan Level of Effort (LOE)	Equals to Planned Value (LOE)	Time Keeping; Vendor Accruals and Invoices
Procurement	Planned Delivery Date	Actual Delivery Date	Time Keeping; Vendor Accruals and Invoices
Real Estate	Expenditure Plan Level of Effort (LOE)	Equals to Planned Value (LOE)	Time Keeping; Vendor/ Material Accruals and Invoices
Construction	Schedule of Work	% Complete* x Budget at Completion (BAC)	Vendor Accruals and Invoices
Sub-Total	Performance Measurement Baseline (PMB)	Total Earned Value	Total Actual Cost
Below the Line	+ Contingency		
Total	Approved Budget		

5. FUNDING SUMMARY

The Funding Available Table below shows the total awarded funds to date vs. the total committed funds from the Project's funding sources.

Funding Available Table						
	Fun	ding				
	Committed Funding Sources	Total Awarded Funds to Date				
Federal						
Sect. 5309-NS	\$942,200	\$942,200				
Sect. 5307-OBAG	\$15,980	\$15,980				
CMAQ	\$41,025	\$41,025				
Federal Subtotal	\$999,205	\$999,205				
State						
TCRP	\$14,000	\$14,000				
State RIP	\$12,498	\$12,498				
Prop. 1B (I-Bond) PTIMSE	\$308,601	\$307,792				
Prop. 1A (HSR-Bond)	\$61,308	\$61,308 _				
State Subtotal	\$396,407	\$395,598				
Local						
LCTOP	\$4,000	\$4,000				
Operating	\$4,970	\$0				
MTA	\$0	\$0				
Prop. B Pop Baseline	\$26,985	\$16,055				
Prop. K	\$143,542	\$138,692				
TSF Transit	\$3,191	\$3,191				
Local Subtotal	\$182,688	\$161,938				
CPT 544 Total	\$1,578,300	\$1,556,741				

6. LIST OF COST REPORTS

- 7.1 Program Project Budget
- 7.2 Earned Value Cash Flow
- 7.3 Contingency Drawdown Curve
- 7.4 Summary Contingency Management Trend Report
- 7.5 Detail Contingency Usage Report
- 7.6 Budget Revisions: Report sorted by Construction Packages & Soft Costs
- 7.7 Project Budget & Expenditure Report: Sorted by SCC Summary
- 7.8 Budget & Expenditure Report: Sorted by SCC Details
- 7.9 Detail Monthly Expenditure Report: grouped by Project Phase
- 7.10 Cost Report Notes



A. Central Subway Project

								Cost Report
	Project	Name		Amount	PM	Funding Source	Reporting	Notes
1	CPT544	Central Subway Project		\$1,578,300,000	J. Funghi	62% Fed, 30% State, 8% Local	yes	1
		T	Γotal:	\$1,578,300,000				

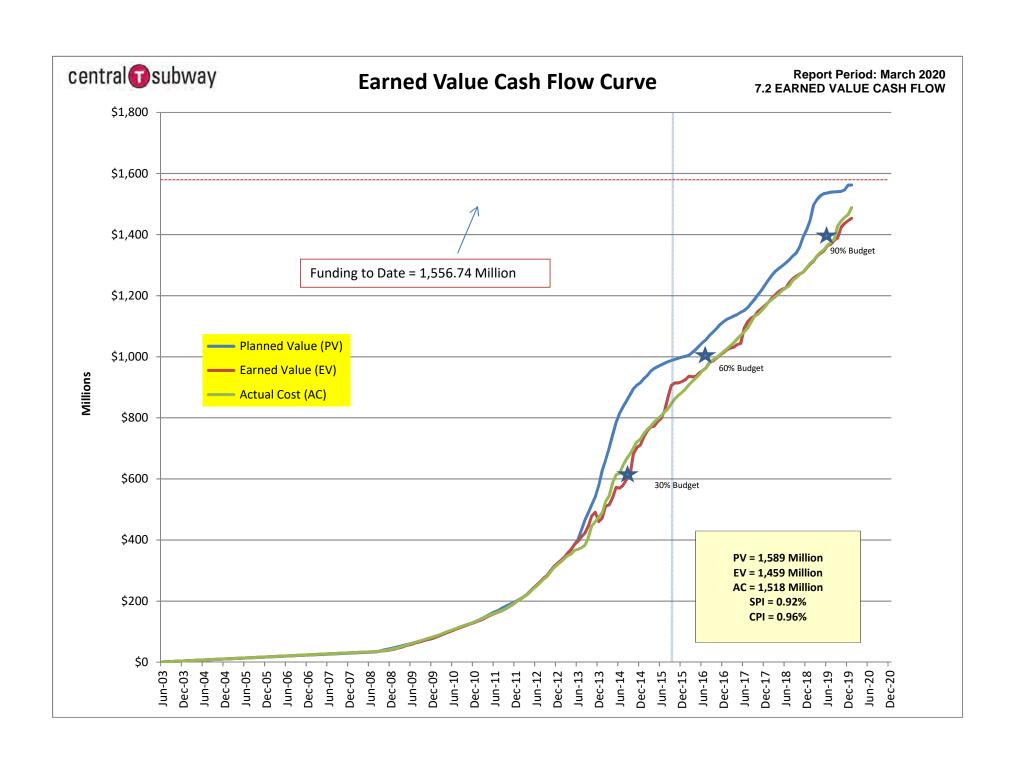
B. Related SFMTA Capital Improvement Projects

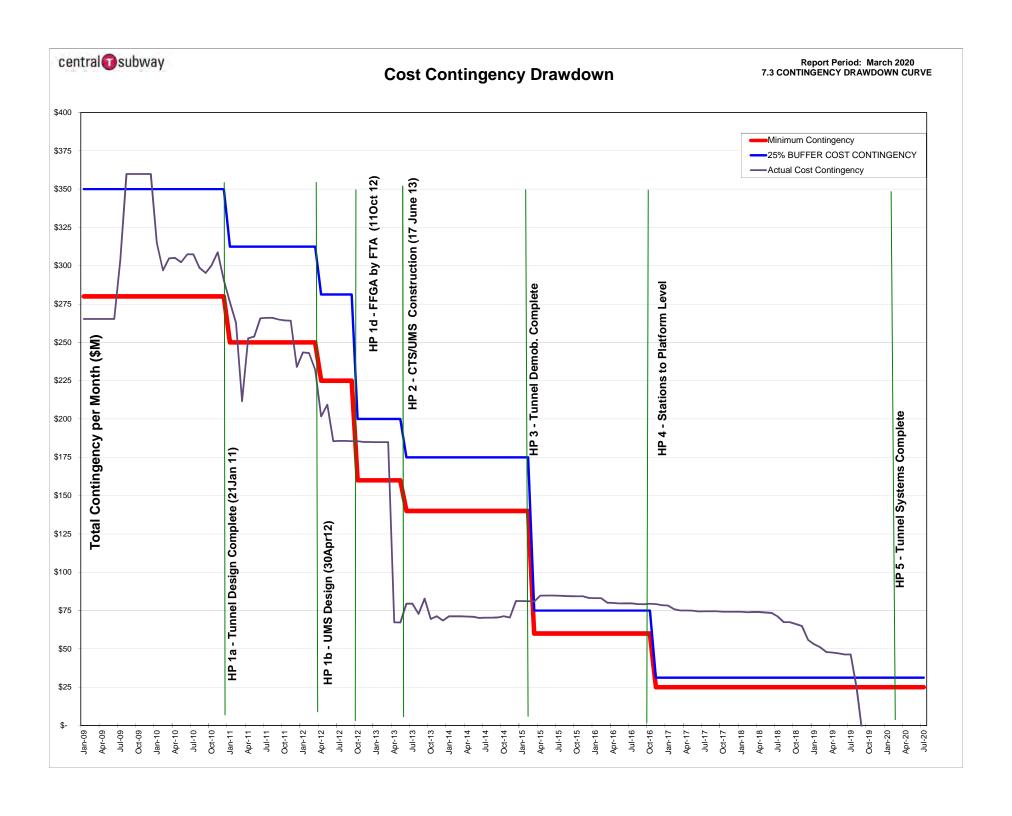
	Project	Name	Amount	PM	Funding Source	Reporting	
2	CPT690	TBM Retrieval Shaft Relocation	\$9,700,000	Funghi/Magary	MTA Operating Funds	no	2
3	CPT718	Chinatown Metro Plaza	\$6,980,000	J. Funghi	Transbay Redevelopment	no	3
4	CPT665	Central Subway Project - Goodwill	\$2,367,750	K. Magary	I-Bond Interest	no	4
5	CPT705	MOH - Broadway/Sansome	\$8,000,000	K. Magary	MTA Operating Funds	no	5

Total: \$27,047,750

C. Central Subway Project - Project Offset Credits

	From	Amount	Index	Notes	Reporting	
1	2009-2016 Utility Co Form B Reimbursement	\$12,227,954		Construction contracts	yes	6
2	2017-2019 PG&E - Power Feed Reimbursement	\$7,624,540		Not yet bill PG&E	yes	7
3	6/26/2013 BART Elevator	\$90,000	68CPT544135B	Not yet rec'd BART Funds	yes	8
4	11/6/2013 Tutor Perini - CAD Files	\$2,500	68CPT5441236	Deposit to Design Index	yes	9
5	1/27/2014 SFPUC - Sewer Main	\$2,925,296	68W251	Certified in Contract 1300	yes	10
6	8/27/2014 SFMTA Traffic Effectiveness Project funded	\$694,651	68W324/686D42	Contract 1252 CMod #40	yes	11
7	9/27/2014 SFPUC - 24" Water Main	\$328,860	68CPT544135A	Contract 1252 CMod #41	yes	12
8	2/15/2015 Chinatown Plaza Construction Estimate	\$75,000	68CPT7181341	Contract 1300 CMod #6	yes	13
9	3/27/2015 SFPUC - 24" Water Main Additional Work Support for North Beach Restoration, OCS and	\$112,102	68W409	Contract 1252 CMod #48	yes	14
10	3/15/2016 Streetlighting	\$155,468	68T7373342D2/D3	Contract 1252 CMod #51	yes	15
11	6/27/2016 DPW - MOU for Water Line above YBM Station SFWD - 8' water line at the intersection of Fourth and	\$438,218	68W592	Contract 1300 CMod #20 Contract 1252 CMod #49 partial	yes	16
12	12/9/2016 Jessie Street	\$21,020	68W456	(\$2,102) and #60 Contract 1300 CMOD #123	yes	17
13	1/15/2020 CS-Chinatown Metro Plaza - CN1300	\$4,968,239	68CPT7181341	partial	yes	17a
	Total:	\$29,663,848				







				CONTRACT COST				C	ONTINGENCY			BUDGET	VARIANCE	4
	COST ELEMENT	ORIGINAL CONTRACT VALUE / September 2013 SUPPLEMENTAL BUDGET	APPROVED CHANGES	CURRENT CONTRACT VALUE	POTENTIAL CHANGES	ESTIMATE AT COMPLETION (EAC) [c + d]	ORIGINAL CONTINGENCY Sep 2013 SUPPLE- MENTAL CONTINGENCY (Include CN 1250 & CN1251)	CONTINGENCY ADJUSTMENT TRANSFERS	REVISED AUTHORIZED CONTINGENCY (Include CN1250 & CN1251)	REMAINING CONTINGENCY AFTER APPROVED CHANGES DEDUCTED [h - b]	REMAINING CONTINGENCY AFTER POTENTIAL CHANGES DEDUCTED [i - d]	ORIGINAL CONTRACT VALUE + REVISED AUTHORIZED CONTINGENCY [a+h]	BUDGET ESTIMATE AT COMPLETE [j-e]	Cost Repor Notes
									[f + g]					
		а	b	С	d	е	f	g	h	i	j	j	k	
SCC 10-5	50 CONSTRUCTION CONTRACT PAC	KAGES												
1250	UTILITY RELOCATION PACKAGE #1	9,273,939	2,694,211	11,968,150		11,968,150	1,953,377	740,834	2,694,211			11,968,150		18
	Contract 1250 Department of Technology	166,756		166,756		166,756						166,756		
1251	UTILITY RELOCATION PACKAGE #2	16,832,550	3,836,531	20,669,081		20,669,081	5,367,297	(1,530,766)	3,836,531			20,669,081		19
	Contract 1251 Department of	75,615		75,615		75,615						75,615		
1252	Technology GUIDEWAY TUNNEL	233,584,015	(72,762)	233,511,253	_	233,511,253	23,658,464	(23,731,226)	(72,763)			233,511,253	(1)	20
1300	STATIONS	839,676,400	48,604,326	888,280,726	14,130,422	902,411,148				(26,641,035)	(40,771,457)	861,639,691	(40,771,457)	
	1253 UNION SQUARE/MARKET ST STATION [UMS]	294,030,590	7,744,337	301,774,927	1,548,322	303,323,249	5,000,000	15,000,000	20,000,000	12,255,663	10,707,341	314,030,590	10,707,341	
	1254 CHINA TOWN STATION [CTS]	247,567,810	52,199,817	299,767,627	6,194,072	305,961,699	5,000,000	5,000,000	10,000,000	(42,199,817)	(48,393,889)	257,567,810	(48,393,889)) 22
	1255 YERBA BUENA/ MOSCONE STATION [YBM]	158,089,000	3,241,425	161,330,425	974,982	162,305,407	5,000,000		5,000,000	1,758,575	783,593	163,089,000	783,593	
	1256 SURFACE TRACKWORK & SYSTEMS [STS]	139,989,000	(14,581,253)	125,407,747	5,413,046	130,820,794	5,000,000		(13,036,709)	1,544,544	(3,868,503)	126,952,291	(3,868,503))
OTHER		38,239,187	23,938,659	62,177,846		62,177,846	1,160,000	1,060,000	25,098,659	1,160,000	1,160,000	63,337,846	1,160,000	23
	SCC 10 - 50 Construction Sub-total	1,137,848,462	79,000,965	1,216,849,427	14,130,422	1,230,979,849	52,139,137	(3,461,158)	53,519,929	(25,481,035)	(39,611,457)	1,191,368,391	(39,611,457)	24
SCC 60-8	80 SOFT COSTS PACKAGES													—
60	ROW, LAND, EXISTING IMPROVEMENTS	36,511,799	(4,265,478)	32,246,321		32,246,321	1,000,000	(1,000,000)	0	0	0	32,246,321	0	25
70	VEHICLES	24,108,712	(7,308,712)	16,800,000		16,800,000		(2,276,941)		0	0	16,800,000	0	26
80	PROFESSIONAL SERVICES	310,518,041	19,126,155	329,644,196		329,644,196	18,221,079	(16,862,657		1,358,422	1,358,422	331,002,618	1,358,422	26a
	SCC 60 - 80 Construction Sub-total	371,138,552	7,551,965	378,690,517	0	378,690,517	21,498,020	(20,139,598)	1,358,422	1,358,422	1,358,422	380,048,939	1,358,422	
SCC 90	UNALLOCATED CONTINGENCY						3,845,945	7,608,606	11,454,551	6,882,669	6,882,669	6,882,669	6,882,669	27
TOTAL		1,508,987,014	86,552,930	1,595,539,944	14,130,422	1,609,670,366	77,483,102	(15,992,150)	66,332,902	(17,239,944)	(31,370,366)	1,578,299,999	(31,370,367))
	Note #17 - Adjusted Contract 1252 G	uideway Tunnel contin	gency "column g"	to reflect construction con	ract modifications #	20 #40 #41 #48 #51	and #60 were funded by	other funding course	20			Total Project Budget timate At Completion Variance	1,578,300,000 1,609,670,366 (31,370,367)	29



Contract Modification/Trend Log - Contract 1300 Stations

Potential Changes Change Order - Pending Job Readiness - CTS Job Readiness - STS Job Readiness - UMS 1,548,322 6,194,072 974 (195,000)	(70,0 0,000) 150,0 8,4 (2,578 (93,8 4,000	, 046 31 000) 001 15 8,966)
Change Order - Pending Job Readiness - CTS Job Readiness - STS Job Readiness - UMS Job Readiness - YBM PCC 300 - Radio Direct costs STS COR 1908 Cnfrm Crss Psg Sump Pu STS PCC #020 Deletion of ARS STS PCC 052 Deletion of ARS Pt II STS PCC 552 ATCS Clarification	(70,0 0,000) 150,0 8,4 (2,578 (93,8	000) 001 15 8,966)
Job Readiness - CTS Job Readiness - STS Job Readiness - UMS Job Readiness - YBM PCC 300 - Radio Direct costs STS COR 1908 Cnfrm Crss Psg Sump Pu STS PCC #020 Deletion of ARS STS PCC 052 Deletion of ARS Pt II STS PCC 552 ATCS Clarification	0,000) 150,0 8,4 (2,578 (93,8	001 15 3,966)
Job Readiness - STS Job Readiness - UMS Job Readiness - YBM PCC 300 - Radio Direct costs STS COR 1908 Cnfrm Crss Psg Sump Pu STS PCC #020 Deletion of ARS STS PCC 052 Deletion of ARS Pt II STS PCC 552 ATCS Clarification	0,000) 150,0 8,4 (2,578 (93,8	001 15 3,966)
Job Readiness - STS Job Readiness - UMS Job Readiness - YBM PCC 300 - Radio Direct costs STS COR 1908 Cnfrm Crss Psg Sump Pu STS PCC #020 Deletion of ARS STS PCC 052 Deletion of ARS Pt II STS PCC 552 ATCS Clarification	0,000) 150,0 8,4 (2,578 (93,8	001 15 3,966)
Job Readiness - YBM PCC 300 - Radio Direct costs STS COR 1908 Cnfrm Crss Psg Sump Pu STS PCC #020 Deletion of ARS STS PCC 052 Deletion of ARS Pt II STS PCC 552 ATCS Clarification	150,0 8,4 (2,578 (93,8	15 3,966)
PCC 300 - Radio Direct costs STS COR 1908 Cnfrm Crss Psg Sump Pu STS PCC #020 Deletion of ARS STS PCC 052 Deletion of ARS Pt II STS PCC 552 ATCS Clarification	150,0 8,4 (2,578 (93,8	15 3,966)
STS COR 1908 Cnfrm Crss Psg Sump Pu STS PCC #020 Deletion of ARS STS PCC 052 Deletion of ARS Pt II STS PCC 552 ATCS Clarification	8,4 (2,578 (93,8	15 3,966)
STS PCC #020 Deletion of ARS STS PCC 052 Deletion of ARS Pt II STS PCC 552 ATCS Clarification	(2,578 (93,8	3,966)
STS PCC 052 Deletion of ARS Pt II STS PCC 552 ATCS Clarification	(93,8	•
STS PCC 552 ATCS Clarification	•	202
	4 000	393)
UMS COR 1938 Plaza Vent Wall Slab C 29.000	1,000	,000
UMS PCC 263 LED artwork 393,571		
YBM COR 1952 Missing Framing Detail 7,9	982	
	1,267	
YBM PCC 711 Coil Insert Lifting Soc 4,6	657	
Change Order Request (COR)		
CTS COR 1655 Track Slab Pour Delay 0		
CTS COR 1674 Stem Walls Pour Delay 0		
CTS COR 1710 3 Added Labeling for D 0		
CTS COR 1742 DSC/Notice of Delay Ex		
CTS COR 1743 Stair 1 & Escalators 1 271,242		
CTS COR 1760 Flat Jack System 0		
CTS COR 1774 Addnl Beam & Rebar 0		
CTS COR 1957 HVAC Exhaust Ductwork 0		
CTS COR 1993 Surface Slab Extension 0		
CTS COR 2007 Channel Concrete Toler 0		
CTS COR 2008 Revised Sprnklr Piping 0		
CTS COR 2009 Fire Prtctn Pipe Routi 0		
CTS COR 2013 Confirm Revised Routin 0		
CTS COR 2022 Box Strut Cnnctn Confl 0		
CTS COR 2023 Concrete Header at Gri 0		
CTS COR 2031 FP Mount Det Below Esc 0		
CTS COR 2034 DBAs at Inverted Curb 0		
CTS COR 2035 Slab Edge Type at Inve		
CTS COR 2036 Sloped Perm Slab Tie-I		



Contract Modification/Trend Log - Contract 1300 Stations

	UMS	стѕ	YBM	STS	COST REPORT NOTES
CTS COR 2047 Air Transfer Balance		0			
CTS COR 2051 Platform Level Sector		11,994			
CTS COR 2058 Cntrct Dsgn Cmpln T24		0			
CTS COR 2060 Cone Wall Tie-in at La		0			
CTS COR 2066 EV Damper Cnflct w Sta		0			
CTS COR 2071 PCC 050 Stair Tread Re		0			
GEN COR 2116 SFMTA Prtrctd Rvw Fsk				0	
STS COR 1816 Trackway Info for PAV				0	
STS COR 1959 Assembly of Moto Ohtak				0	
STS COR 1996 Revised Loctations of				0	
STS COR 1998 Changes to PAV Headend				0	
STS COR 2068 STS Signage Product Da				0	
STS COR 2075 4th & Brannan Station				0	
STS COR 2076 Platform Slab Rebar in				0	
STS COR 2086 Retention Reduction/Re				0	
STS COR 2092 Confirm Size and Quant				0	
STS COR 2094 Conduit Conflict at Mo				0	
STS COR 2119 GEN SF Order of the He				0	
STS COR 2129 Confirm Revised Routin				0	
UMS COR 1975 EV Fan Control Panel 1	31,936				
UMS COR 1977 Traffic Signal Switcho	0				
UMS COR 2099 Conection Dtls for Met	0				
UMS COR 2101 BART Fair Gates NDSC	0				
UMS COR 2112 Pltfrm Strt Lvl Rm PS0	0				
UMS COR 2113 Missing Dsgn Dtl for S	0				
UMS COR 2127 Cnfrm Chgns WF Adjcnt	0				
USG COR 275 Conn. Plaza Grid B	0				
YBM COR 2017 Power & Light Req			0		
YBM COR 2061 PG&E Primary Power Ene			0		
YBM COR 2065 Added Cladding to Esca			0		
YBM COR 2070 Chng Metal Door Panels			0		
YBM COR 2078 Confirm EV MCC			0		
YBM COR 2107 Allowance for TC Reimb			0		
YBM COR 2117 Cnfrm Fireprfng Rqmnts			0		
YBM COR 2126 Non-Unfrm Inconsistent			0		
YBM COR 2130 SS Angles for Prtctn o	2 of 10		0		



Contract Modification/Trend Log - Contract 1300 Stations

	UMS	стѕ	YBM	STS	COST REPORT
YBM COR 379 (E) Ductbank Conflict			1,001		
Negotiation					
CTS COR 1621 HVAC 120VAC Requiremen		575,000			
CTS COR 1757 Stair 2 Support for Pr		0			
CTS COR 1798 S. Egress Waterproofin		(1)			
CTS COR 1810 Aluminum Roll Up Door		0			
CTS COR 1827 PA Mounting Detail		25,000			
CTS COR 1858 Crosscut Cavern CC Lvl		0			
CTS COR 1886 Specs for Alum. Comp.		0			
CTS COR 1889 Redesign of AWSS at Wa		0			
CTS COR 1898 Concrete Wall Rebar to		0			
CTS COR 1899 Fire Protection Sprink		0			
CTS COR 1900 Platform OH Ductwork C		0			
CTS COR 1904		0			
CTS COR 1909 Embed Plates Added at		0			
CTS COR 1924 Main Power Grating		0			
CTS COR 681 Crss Cut Cvrn SEM Excvn		0			
CTS COR 923 Esc Equp Room Size		0			
CTS PCC 207 SEM Sequencing Changes		(93,893)			
CTS PCC 493 CMU Walls		5,579			
CTS PCC 548 Spot Acceleration		64,828			
CTS PCC 564 Mods to Underplatform W		166,983			
CTS PCC 659 Slab Ext. & Steel Beam		47,930			
CTS PCC 662 GFRC-Z Channel Revision		6,217			
CTS PCC 670 Rev.1 Stair #5 landing		20,000			
CTS PCC 712 Stair 4 CMU Wall		5,578			
CTS PCC258 Start PCN before Com PCS		30,001			
PCC 575 CTS Emergency Command		891,792			
STS COR 1075 U Wall Section Slab				2,501	
STS COR 1116 Live Ductbank in Cnflt				65,000	
STS COR 1201 Unkwn Stl Conduits				0	
STS COR 1251 Shal Utl Trak Slab				(3,527)	
STS COR 1276 Install Culvert 4th Br				25,000	
STS COR 1351 Tele Volt Power				16,366	
STS COR 1445 Unkwn Fiber Pave Reno				6,000	
STS COR 1510 Sta Canopy Column Slee	3 of 10			1,748	



Contract Modification/Trend Log - Contract 1300 Stations

	UMS	стѕ	YBM	STS	COST REPORT
STS COR 1593 ATT MH 4th Brannan				2,001	
STS COR 1615 Public Safety Comms				4,001	
STS COR 1622 Exist Pull Box Ramp				1	
STS COR 1634 Sewer Confl Light Pole				0	
STS COR 1700 Reject O&M Submittals				1	
STS COR 1739 Delete (4) gas line ca				2,501	
STS COR 1765 Add'l Electrical Labo				(1)	
STS COR 1782 ALL Access Cntrl & Int				1	
STS COR 1789 Utility Conflicts w/WD				15,000	
STS COR 1804 Structural Support Det				5,001	
STS COR 1812 Added Costs SFMTA				50,000	
STS COR 1874 PAV Headend Train Mvmt				0	
STS COR 1876 OCC Facility Sys Cutov				0	
STS COR 211 SW conf AWSS 4th/Freelo				2,281	
STS COR 518 Wayside Signals				2,500	
STS COR 545 Traffic Control Costs				3,326,593	
STS COR 633 Ligting Arrrests Signal				(1)	
STS COR 682 Shtdown #1 Rail Mods				4,716	
STS COR 737 Dct Bnk infc w AT&T Rem				200,760	
STS COR 787 AT&T Dct Bnk InCw N 36"				17,500	
STS COR 813 Permissive Signal				5,001	
STS COR 852 Caltrans Encrocmnt Prmt				(1)	
STS COR 865 Sd Swr Mnhl & 15" Sw Ln				1,501	
STS COR 890 Ex PII Box Incon Crb Rm				29,350	
STS COR 909 PGE Gas Interruption				17,224	
STS COR 927 E Gas Conf w N CB				1,500	
STS COR 930 SW Cracks Conf w Grout				2,500	
STS COR 962 4th/King Incomp Hrdwr				7,500	
STS COR 999 E 18" Steel Pipe Confli				0	
STS PCC 223 4th and King Advnc Wrk				13,347	
STS PCC 633 Addl Trffc Ctrl Dev DT				15,000	
UMS 482 Elev 3&4 Machine Bm Support	0				
UMS COR 1460 Removal of CB on UD302	2,501				
UMS COR 1479 Incorr Sewer Laterals	343				
UMS COR 1672 Missing Branch Selecto	25,001				
UMS COR 1677 Damper Opening Curb	4 of 1 ₁ 000				



Contract Modification/Trend Log - Contract 1300 Stations

Awarded NTE Amount Substantial Completion	839,676,400 6/29/2020				\$888,280,726 6/29/2020
	UMS	стѕ	YBM	STS	COST REPORT NOTES
UMS COR 1753 Stair Framing Conflict	5,001				
UMS COR 1893 All Sta Martinez Steel	0				
UMS COR 1922 SCADA Analog Connecti	747,783				
UMS COR 2088 Debris in MRY Ductbank	15,000				
UMS PCC 561 Add Struts for Curved M	0				
UMS PCC 629 Hardware Change in Door	210,796				
UMS PCC 650 Install SFMTA DT Cndts	11,067				
UMS PCC 681 Revisions to Vent Shaft	48,405				
UMS PCC 692 Elevator 3&4 Code Requi	8,393				
YBM COR 1454 Changes to Heat Recove			6,001		
YBM COR 1618 Instrum & Cntrl for HV			3,501		
YBM COR 1906 Best Construction Delay			0		
YBM COR 390 Chip Mezzanine Headwall			30,003		
YBM PCC 59R Pavers Basis of Design			3,758		
YBM PCC 647 Size Chng for Invrt Dr			17,577		
YBM PCC 82 Delete Scope Due to Hote			(19,513)		
Proposed Contract Change (PCC)			, ,		
CTS PCC 119 Pltform Lvl Wall Art In		(1)			
CTS PCC 360 HVAC Ductwork Conflict		12,500			
CTS PCC 456 Throat Size and Anchor		Ô			
CTS PCC 471 Additional 120 VAC Powe		3,500			
CTS PCC 486 Structural Slab Changes		5,000			
CTS PCC 589 Sequence of Operation R		0			
CTS PCC 593 Station Benches Change		500			
CTS PCC 619 Platform Level Door Mod		5,000			
CTS PCC 641 Fire Rated Enclosure PGE		10,000			
CTS PCC 664 Finish for LMZ01 & PL09		2,500			
CTS PCC 665 GFRC Sup. & Box Struts		0			
CTS PCC 667 Finish for room PL18		10,000			
CTS PCC 674 Routing Drainpipe		500			
CTS PCC 675 Underplatform Level Door		10,000			
CTS PCC 676 Elevator Louver Size		5,000			
CTS PCC 680 Slab tie in details_		20,000			
CTS PCC 682 Concrete header at GL 8		15,000			
CTS PCC 685 GFRC Panel conn details		2,500			
CTS PCC 687 RC ESC 3,4,5,6	5 (10	25,000			
2.2.2.2.3	I 5 of 10	_0,000			



Contract Modification/Trend Log - Contract 1300 Stations

	UMS	CTS	YBM	STS	COST REPORT NOTES
CTS PCC 689 Curb to Beam Conn.		23,000			
CTS PCC 690 Waterplug in MER		5,000			
CTS PCC 691 HSS & PL Conn Rev		250			
CTS PCC 696 Slab Opening		61,000			
CTS PCC 698 Drain Pipe and PGE Conf		5,000			
CTS PCC 705 FCN 01.1 Shotcrete		7,440			
CTS PCC 713 Shoring for Ret Wal GL A		12,500			
CTS PCC 716 Rev 1 Deltn of Inve Curb		0			
CTS PCC 717 Abandon Drain Holes		1,000			
CTS PCC 718 West Wall Along GL A		15,000			
CTS PCC 728 Restroom Wall at Surf		500			
CTS PCC 732 Esc Pit & GFRC Conflict		250			
CTS PCC 734 Elevator 1&2 Door		0			
CTS PCC661 Revise PL15B Door Swing		250			
CTS PCC663 Reduce Door RF01A Height		250			
CTS PCC715 HSS Support at Esc 1 & 2		14,250			
PCC 569 EVAC – Fire Alarm System				0	
STS PCC 306 Adv Track Slab Excav				2,500	
STS PCC 481 NL Drainage and Bulkhea				15,000	
STS PCC 618 Mod Swoosh Arm P1 P2				7,500	
STS PCC 672 Dlt Spare & Fiber Rack				(15,208)	
STS PCC 695 Train Track Comp Cost				122,500	
UMS PCC 394 Mezz. Corridor and Beam	0				
UMS PCC 620 Stl Tube Spprt Wall Sys	2,500				
UMS PCC 622 Fill Runnel Gap	15,000				
UMS PCC 624 R/F Cncrt Pad FHC base	10,000				
UMS PCC 644 Instll 42" Grd Barrier	27,500				
UMS PCC 646 LED Light & Ceiling Pan	27,500				
UMS PCC 654 Install Neutral Wire	5,000				
UMS PCC 656 Wtr Infiltarion Cleanin	10,000				
UMS PCC 657 Relocate TP Conduits	10,000				
UMS PCC 660 Increase Depth of Wall	15,000				
UMS PCC 679 Reloc Duct Pnetrtn Loc	5,000				
UMS PCC 686 Revise Precast Bench D	13,500				
UMS PCC 697 Instll Sump Pit Cvrs	5,000				
UMS PCC 701 Rmv Paint App Veneer PI	_{6 იქ} 5 ₁ 800				



Contract Modification/Trend Log - Contract 1300 Stations

Awarded NTE Amount Substantial Completion	839,676,400 6/29/2020				\$888,280,726 6/29/2020
	UMS	стѕ	YBM	STS	COST REPORT NOTES
UMS PCC 704 Del of Shunt Trip Devic	0				
UMS PCC 710 Install Ethernet Cable	5,000				
UMS PCC 714 Fill Gap Btwn Esc & Sta	8,670				
UMS PCC 724 Stainless Steel Handrai	10,000				
YBM PCC 496 Curp Ramp NW Corner Haw			12,500		
YBM PCC 541 Close Opng Door CN324			17,500		
YBM PCC 599R1 Delete CN324 Ceiling			0		
YBM PCC 634 Stair 2 Revisions			12,500		
YBM PCC 638 Runnel gap at Escalator			25,000		
YBM PCC 642R1 Install Drainage Str 3			5,000		
YBM PCC 645 Misc Elctrcl Revision			10,000		
YBM PCC 658 Accommodation Light Fix			12,500		
YBM PCC 673 Various Canopy Changes			25,000		
YBM PCC 677 Replace CCTV Terminatio			750		
YBM PCC 708 Elev Con Rm Sprinklers			25,000		
YBM PCC 721 Shunt Trip Switches Rev			7,500		
YBM PCC 723 Ceiling Diffusers in LR			12,500		
Approved	7,744,337	52,199,817	3,241,425	(14,581,253)	
Contract Modification					
CMod # 14 YBM COR 036, 078			58,526		
CMod #017 CTS CORs 001 053 & 069		54,322			
CMod #018 CTS PCC 012		60,248			
CMod #021 STS CORs 48/52/114/233/252				18,221	
CMod #025 - Various CORs			59,113		
CMod #026 YBM COR 072			84,509		
CMod #027 UMS PCC 092	0				
CMod #028 CTS PCC 017.1		97,743			
CMod #029 STS PCC 009.1				(143,668)	
CMod #033 CTS Various CORs		56,422			
CMod #034 CTS Various CORs		19,334			
CMod #035 STS PCC 077				11,147	
CMod #037 CTS Various CORs		8,886			
CMod #038 STS Various CORs				52,553	
CMod #039 UMS Various CORs	23,271				
CMod #040 YBM Analytical Soil Test			3,655		
CMod #049 STS DSC CORs	7 of 10			136,728	



Contract Modification/Trend Log - Contract 1300 Stations

	UMS	стѕ	YBM	STS	COST REPOR
CMod #050 STS DSC CORs				67,036	
CMod #053 STS DSC CORs				17,035	
CMod #081 Various DSC CORs & PCCs			57,886		
CMod #082 YBM COR 385			21,170		
CMod #083 YBM Various Changes			27,270		
CMod #084 YBM Various Changes			12,156		
CMod #085 YBM COR 086 Existing AT&T			156,831		
CMod #086 YBM COR 1106			1,897		
CMod #1 BART Elevator Option 1 @ Pow	90,000				
Cmod #10 YBM PCC 042			64,287		
CMod #100 UMS PCC 102 Fire & Life	48,149				
CMod #101 YBM COR 75 Slurry Wall			22,423		
CMod #102 STS PCC 410 ATCS Ext Cable				125,412	
CMod #103 UMS PCC 345 Lead Paint	221,766				
CMod #104 CTS Soil CMod Suppl CMOD19		1,621,173			
CMod #105 UMS Schedule Recovery	732,979				
CMod #106 CTS COR 1080 Acceleration	,	970,131			
CMod #107 YBM PCC 446 COR 1425		·	1,500,787		
CMod #108 STS Various Changes				50,400	
CMod #109 YBM 109 Various CORs			33,471	,	
CMod #11 UMS PCC 002	12,997				
CMod #110 UMS COR 251 770 779 781	118,911				
CMod #111 STS PCC 457 Traffic Signal	,			38,012	
CMod #112 UMS Various Changes	337,401			, -	
CMod #113 STS Various Changes	,			103,369	
CMod #114 YBM Various CORs			99,028	,	
CMod #115 CTS Various Force Accounts		25,026	,		
CMod #116 UMS COR 034/CCC 004 Type B	627,081	,			
CMod #117 YBM Various PCCs			111,027		
CMOD #118 YBM Various PCCs & CORs			421,616		
CMod #12 STS Traffic Control			,00	1,032,302	
CMod #123 CTS PCC 050 Chinatown Plaz		9,360,183		.,00=,00=	
CMod #13 CTS COR 006		57,707			
CMod #16 UMS COR 184	8,261	,			
CMod #19 CTS COR 007, 026	,	2,274,225			
	Ī	_,,0			



Contract Modification/Trend Log - Contract 1300 Stations

Awarded NTE Amount	839,676,400	\$888,280,726
Substantial Completion	6/29/2020	6/29/2020

	UMS	CTS	YBM	STS	NOTES
CMod #22 UMS PCC 045, 046	16,198				
CMod #23 UMS PCC 058	63,838				
CMod #3 CTS Work Safely Ard Power Po		25,956			
CMod #30 YBM Various CORs			334,165		
CMod #31 UMS COR 595	53,701				
CMod #32 YBM Various PCCs			92,934		
CMod #36 YBM Conflict with Waterline			14,484		
CMod #4 CTS-Force Account Change Or		130,000			
CMod #41 YBM Class 2 Conta. Material			40,250		
CMod #42 UMS Addl. Service Conduits	36,873		•		
CMod #43 UMS D85 Structural Pile	65,188				
CMod #44 UMS Grade 50 Steel	572,884				
CMod #46 YBM/CTS/UMS S.walk Hatches	ŕ		35,489		
CMod #47 UMS Roof Deck Schedule	76,124		•		
CMod #48 UMS Undgrnd. Storage Tanks	97,817				
CMod #51 YBM Various CORs and PCCs	·		24,875		
CMod #52 YBM Undgrnd. Storage Tanks			167,393		
CMod #54 UMS USG Underpinning	732,157		•		
CMod #55 YBM Archeological Discovery			102,734		
CMod #56 YBM Contaminated Material			106,923		
CMod #57 STS Crossover Materials			•	21,245	
CMod #58 STS DSC CORs				90,081	
CMod #59 CTS DSC CORs		66,592		•	
CMod #6 CTS Plaza Constr Supt Servi		75,000			
CMod #60 UMS USG Two Fuel Tanks	61,312	•			
CMod #61 YBM Various CORs	,		207,181		
CMod #62 UMS Wales and Waterproofing	277,714		•		
CMod #63 CTS DSC CORs		38,025			
CMod #64 STS DSC CORs and SFWD		•		52,570	
CMod #65 UMS Various CORs and PCCs	10,320			,	
CMod #66 STS Sewer Notching	·			66,949	
CMod #67 UMS Solar/Low-e Coating	23,290			•	
CMod #68 STS Various CORs	,			59,555	
CMod #69 UMS Various CORs	49,682			-	
CMod #70 YBM Various CORs	·		178,079		
CMod #71 UMS Haz and Asbestos Abate	9 081 ₀ 907		•		



Contract Modification/Trend Log - Contract 1300 Stations

Awarded NTE Amount Substantial Completion	839,676,400 6/29/2020				\$888,280,726 6/29/2020
	UMS	стѕ	YBM	STS	COST REPORT NOTES
CMod #72 YBM COR 249. 566			74,694		
CMod #74 UMS PCC 39 12" Wtrln Reloc	336,236				
CMod #75 UMS COR 060 New 8" Wtr Line	58,672				
Cmod #76 YBM COR 806 Gardril credits			(9,611)		
CMod #77 STS Various Changes				56,629	
CMod #78 STS Various DSC CORs				191,175	
CMod #79 STS PCC 014 Traffic Signal				242,427	
CMod #80 STS Add'l Work to DSCs CORs				111,701	
CMod #87 CTS Var Slurry Wall Changes		3,596,000			
CMod #88 STS Various COR Misc Work				38,346	
CMod #89 YBM CORs 390,485 & 848			85,095		
CMod #9 YBM COR 10,15,16,18,20,25			126,663		
CMod #90 CTS DRB Reimbursement		1,296,364			
CMod #91 YBM PCC 069			84,537		
CMod #92 CTS PCC 233 & 26		1,126,478			
Cmod #93 STS Coordinate of ATCS Work				(18,036,709)	
Cmod #94 UMS Various Changes	46,057				
CMod #95 UMS Bart Elv Opt 2 Add Cost	400,000				
Cmod #96 UMS Comp Grout Quantities	775,000				
CMod #97 STS COR 322 Tunnel Cleaning				399,000	
CMod #98 YBM PCC 76 AWSS SSFM			163,113	•	
Cmod #99 UMS Various Changes	996,584		•		
CMod 073 - PCC 066 PB	,			96,516	
CMOD 24 STS PCC 23				108,053	
Cmod#119: UMS: Various Changes PCC 110, 124, 127 190,				,	
191, 247, and 429	131,687				
Cmod#120: UMS: PCC 122R1 - UMS 1 1/2 inch Drain Piping	, , , , ,				
Grout Details - Dowel Support	560,280				
Cmod#121: YBM: Various Changes COR 825, 1359, 1610 and	, , , , , ,				
PCC 320R1			142,904		
CMod#7 STS FACOs 016, 017 &COR 009			,	80,170	
CMod#8 STS PCC 006 ATT MH, PB&Trench				225,208	
CTS CMod #122 Schedule Delay Costs		31,240,000			
STS CMod 045 PCC 008 Tunnel Lowering		, -,3		107,285	
Grand Total	9,292,659	58,393,889	4,216,407	(9,168,206)	

								Report Perio	d: March 2020
			February 2020			March 2020			
Group by Contract & SCC	CATEGORY ITEM	February 2020 Base	January 2020 Allocated Contingency	January 2020 Base + Allocated Contingency	March 2020 Base	March 2020 Allocated Contingency	March 2020 Base + Allocated Contingency	BUDGET TRANSFERS [March 2020]	Cost Report Notes
300				(YOE)			(YOE)	vs. [February 2020]	
10-50	CONSTRUCTION CONTRACT PACKAGES	1,212,007,477	(25,481,035)	1,191,368,392	1,212,007,477	(25,481,035)	1,191,368,392	0	
	UTILITY RELOCATION PACKAGE #1	12,134,906		12,134,906	12,134,906		12,134,906	0	
1251	Contract 1250 Form B Credit UTILITY RELOCATION PACKAGE	(2,275,419)		(2,275,419)	(2,275,419)		(2,275,419)	0	
1231	#2 Contract 1251 Form B Credit	20,744,696 (7,618,412)		20,744,696 (7,618,412)	20,744,696 (7,618,412)		20,744,696 (7,618,412)	0	
1252	GUIDEWAY TUNNEL Contract 1252 Form B Credit	233,511,253 (254,050)	0	233,511,253 (254,050)	233,511,253 (254,050)	0	233,511,253 (254,050)	0	32
1300	CN1300 STATIONS TOTAL UNION SQUARE/MARKET STREET	888,280,726	(26,641,035)	861,639,691	888,280,726	(26,641,035)	861,639,691	0	33
1253: UMS	STATION [UMS] UMS 1253 Form B Credit	301,774,927 (528,370)	12,255,663	314,030,590 (528,370)	301,774,927 (528,370)	12,255,663	314,030,590 (528,370)	0	
1254: CTS	CHINA TOWN STATION [CTS] CTS 1254 Form B Credit	299,767,627 (451,703)	(42,199,817)	257,567,810 (451,703)	299,767,627 (451,703)	(42,199,817)	257,567,810 (451,703)	0	
1255:	YERBA BUENA/ MOSCONE STATION [YBM]	161,330,425	1,758,576	163,089,001	161,330,425	1,758,576	163,089,001	0	
YBM	YBM 1255 Form B Credit SURFACE TRACKWORK &	(100,000)	,,-	(100,000)	(100,000)	,,	(100,000)	0	
1256: STS	SYSTEMS [STS] STS 1256 SFPUC SEWER MAIN CREDIT	125,407,747 (2,925,296)	1,544,543	126,952,290 (2,925,296)	125,407,747	1,544,543	126,952,290 (2,925,296)	0	
	STS 1256 Form B Credit	(1,000,000)		(1,000,000)	(1,000,000)		(1,000,000)	0	
OTHER 40.06	OTHER CONSTRUCTION TOTAL PUBLIC ART PROGRAM	77,331,096 8,175,555	1,160,000 1,160,000	78,491,096 9,335,555	77,331,096 8,175,555	1,160,000 1,160,000	78,491,096 9,335,555	0	
40.08	CN1300 JOB READINESS PROGRAM - OUTREACH	1,060,000	1,100,000	1,060,000	1,060,000	1,100,000	1,060,000	0	33
40.02	MISC. CONSTR CONTRCT WK (TRACTION POWER FOR 1251)	258,202		258,202	258,202		258,202	0	
40.01	CONTRACT 1300 SOIL PROCESS THALES T&S ATCS	500,000		500,000	500,000		500,000	0	34
50.01 50.01	CN1266-2 Advanced Train Control System (ATCS) - Implementation	487,972 14,611,285		487,972 14,611,285	487,972 14,611,285		487,972 14,611,285	0	34a
50.01	CN1266-1 Advanced Train Control System (ATCS) - Equipment	3,425,424		3,425,424	3,425,424		3,425,424	0	34a
50.06	MTA FARE COLLECTION EQUIPMENT	5,400,000		5,400,000	5,400,000		5,400,000	0	
50.06	BART FARE COLLECTION EQUIPMENT	700,000		700,000	700,000		700,000	0	

								Report Perio	d: March 2020
			February 2020						
Group by Contract & SCC	CATEGORY ITEM	February 2020 Base	January 2020 Allocated Contingency	January 2020 Base + Allocated Contingency (YOE)	March 2020 Base	March 2020 Allocated Contingency	March 2020 Base + Allocated Contingency (YOE)	BUDGET TRANSFERS [March 2020] vs. [February 2020]	Cost Report Notes
40.02	JOB ORDER CONTRACTS (JOCS) - CONSTRUCTION	447.055		447.055	447.055		117.055		
40.08	AON RISK INSURANCE	117,255 25,094,436		117,255 25,094,436	117,255 25,094,436		117,255 25,094,436	0	34b
40.02	PUBLIC AGENCIES UTILITY	23,094,430		25,094,450	23,094,430		23,094,430	0	045
40.08	COORDINATION	3,713,215		3,713,215	3,713,215		3,713,215	0	
40.02	DEPARTMENT OF PARKING AND TRAFFIC (DPT)	1,200,000		1,200,000	1,200,000		1,200,000	0	
50.03	UNION SQUARE/ MARKET STREET STATION POWER FEED	2,959,826		2,959,826	2,959,826		2,959,826	0	
50.03	UNION SQUARE/ MARKET STREET STATIONS PERMANENT POWER	(2,350,000)		(2,350,000)	(2,350,000)		(2,350,000)	0	
50.03	CHINATOWN STATION POWER FEED	2,959,826		2,959,826	2,959,826		2,959,826	0	
50.03	CHINATOWN STATION PERMANENT POWER	(2,350,000)		(2,350,000)	(2,350,000)		(2,350,000)	0	
50.03	YERBA BUENA/ MOSCONE STATION [YBM] POWER FEED	3,125,222		3,125,222	3,125,222		3,125,222	0	
50.03	YERBA BUENA/ MOSCONE STATION [YBM] PERMANENT POWER	(2,368,540)		(2,368,540)	(2,368,540)		(2,368,540)	0	
50.03	SURFACE STATION POWER FEED	11,839		11,839	11,839		11,839	0	
50.04	COMMUNICATION CONNECTION COSTS	5,757,629		5,757,629	5,757,629		5,757,629	0	
50.05	CSP Radio Design	641,950		641,950	641,950		641,950	0	34c
50.05	CSP Radio Cable	377,788		377,788	377,788		377,788	0	34c
50.05	CSP Radio Design Procurement	3,822,212		3,822,212	3,822,212		3,822,212	0	34c
	ROW, LAND, EXISTING IMPROVEMENTS	32,246,321	0	32,246,321	32,246,321	0	32,246,321	0	
	PURCHASE OR LEASE OF REAL ESTATE	30,065,810	0	30,065,810	30,065,810	0	30,065,810	0	35
60.02	RELOCATION OF EXISTING HOUSEHOLDS	2,180,511		2,180,511	2,180,511		2,180,511	0	
	VEHICLES	16,800,000	0	16,800,000	16,800,000	0	16,800,000	0	
	LIGHT RAIL	16,800,000	0	, ,	16,800,000	0	16,800,000	0	36
	PROFESSIONAL SERVICES	329,644,196	1,358,422	331,002,618	329,644,196	1,358,422	331,002,618	0	
	PRELIMINARY ENGINEERING	46,202,674		46,202,674	46,202,674		46,202,674	0	
80.02	FINAL DESIGN PROJECT MANAGEMENT FOR	61,318,331		61,318,331	61,318,331		61,318,331	0	
80.03	DESIGN & CONSTRUCTION	89,244,281	0	89,244,281	89,244,281	0	89,244,281	0	36a

7.6 BUDGET REVISIONS: REPORT SORTED BY CONSTRUCTION PACKAGES & SOFT COSTS

							Report Perio	d: March 2020
	February 2020 March			March 2020				
CATEGORY ITEM	February 2020 Base	January 2020 Allocated Contingency	January 2020 Base + Allocated Contingency (YOE)	March 2020 Base	March 2020 Allocated Contingency	March 2020 Base + Allocated Contingency (YOE)	BUDGET TRANSFERS [March 2020] vs. [February 2020]	Cost Report Notes
CONSTRUCTION ADMINISTRATION & MANAGEMENT	109,991,299	0	109,991,299	109,991,299	0	109,991,299	0	36a
INSURANCES	6,800,000		6,800,000			6,800,000	0	
LEGAL: PERMITS. REVIEW FEES BY OTHER AGENCIES	8,212,604		8,212,604	8,212,604		8,212,604	0	
SURVEYS, TESTING, INVESTIGATION. INSPECTION	933,100		933,100	933,100		933,100	0	
START-UP	6,941,907	1,358,422	8,300,329	6,941,907	1,358,422	8,300,329	0	
ALL SCC CATEGORIES 10 TO 80	1,590,697,994	(24,122,613)	1,571,417,331	1,590,697,994	(24,122,613)	1,571,417,331	0	37
UNALLOCATED CONTINGENCIES			6,882,672			6,882,672	0	38
TOTAL PROJECT COST 10 TO 100			1,578,300,003			1,578,300,003		
TOTAL CONTINGENCY			(17,239,941)			(17,239,941)		
CONTINGENCY MINIMUM			25,000,000			25,000,000		
BELOW OR ABOVE MINIMUM			(42,239,941)			(42,239,941)		
	CONSTRUCTION ADMINISTRATION & MANAGEMENT INSURANCES LEGAL: PERMITS. REVIEW FEES BY OTHER AGENCIES SURVEYS, TESTING, INVESTIGATION. INSPECTION START-UP ALL SCC CATEGORIES 10 TO 80 UNALLOCATED CONTINGENCIES TOTAL PROJECT COST 10 TO 100 TOTAL CONTINGENCY CONTINGENCY MINIMUM	CONSTRUCTION ADMINISTRATION & MANAGEMENT INSURANCES LEGAL: PERMITS. REVIEW FEES BY OTHER AGENCIES SURVEYS, TESTING, INVESTIGATION. INSPECTION START-UP ALL SCC CATEGORIES 10 TO 80 UNALLOCATED CONTINGENCIES TOTAL PROJECT COST 10 TO 100 TOTAL CONTINGENCY CONTINGENCY MINIMUM	Base Allocated Contingency	CATEGORY ITEM February 2020 Base Allocated Contingency CONSTRUCTION ADMINISTRATION & MANAGEMENT 109,991,299 INSURANCES LEGAL: PERMITS. REVIEW FEES BY OTHER AGENCIES SURVEYS, TESTING, INVESTIGATION. INSPECTION START-UP ALL SCC CATEGORIES 10 TO 80 TOTAL CONTINGENCY CONTINGENCY MINIMUM February 2020 Allocated Contingency (YOE) January 2020 Base + Allocated Contingency (YOE) Base + Allocated Contingency (YOE) Base + Allocated Contingency (YOE) 109,991,299 0 109,991,299 0 6,800,000 6,800,000 1,933,100 933,100 933,100 933,100 1,358,422 8,300,329 ALL SCC CATEGORIES 10 TO 80 1,590,697,994 (24,122,613) 1,571,417,331 CONTINGENCY (17,239,941) 25,000,000	CATEGORY ITEM	CATEGORY ITEM February 2020 Base Allocated Contingency CONSTRUCTION ADMINISTRATION & MANAGEMENT 109,991,299 109,991,2	CATEGORY ITEM	February 2020



COST STATUS BY CATEGORY	SCC CODES	Sum of Supplemental 2013 Budget	BUDGET February 2019	BUDGET TRANSFERS	BUDGET March 2020	Sum of March 2020	Remaining Budget (Column H- Column I)	March 2020 EAC	March 2020 Contingency	Cost Report Notes
		Α	В	С	D	E	F	G	H	
GUIDEWAY & TRACK										
ELEMENTS	SCC 010	282,227,872	284,261,448	-	284,261,448	282,648,964	1,612,485	284,309,378	0	39
STATIONS, STOPS,										
TERMINALS, INTERMODAL	SCC 020	573,099,645	541,663,144	-	541,663,144	534,626,594	7,036,550	575,049,194	(26,641,035)	39
SITEWORK & SPECIAL										
CONDITIONS	SCC 040	235,514,097	264,806,024	-	264,806,024	268,595,811	(3,789,787)	266,785,401	1,160,000	39
SYSTEMS	SCC 050	90,774,397	100,637,776	-	100,637,776	76,691,276	23,946,500	104,835,876		39
ROW, LAND, EXISTING										
IMPROVEMENTS	SCC 060	37,511,799	32,246,321	-	32,246,321	30,648,969	1,597,352	32,246,321		
VEHICLES	SCC 070	26,385,653	16,800,000	-	16,800,000	11,929,247	4,870,753	16,800,000	0	
PRELIM ENGINEERING	SCC 080.01	46,202,673	46,202,674	-	46,202,674	46,202,675	(1)	46,202,674		
FINAL DESIGN	SCC 080.02	61,137,604	61,318,331	•	61,318,331	61,200,826	117,506	61,318,331		
PM FOR DESIGN &										
CONSTRUCTION	SCC 080.03 - 080.04	197,146,664	199,235,580	-	199,235,580	192,837,730	6,397,850	199,235,580	0	39
OTHER PROF SRVCS	SCC 080.05 - 080.08	24,416,118	24,246,033	•	24,246,033	12,852,734	11,393,299	22,887,611	1,358,422	
UNALLOC CONTINGENCY	SCC 090	3,883,480	6,882,669		6,882,669		6,882,669		6,882,672	39
Grand Total		1,578,300,000	1,578,300,000		1,578,300,000	1,518,234,824	60,065,176	1,609,670,366	(17,239,941)	



Municipal Transportation Agency

SCC DESCRIPTION	March 2020 BUDGET	March 2020 CTD
010 - GUIDEWAY & TRACK ELEMENTS	284,261,448	282,648,964
020 - STATIONS, STOPS, TERMINALS, INTERMODAL	541,663,144	534,626,594
040 - SITEWORK & SPECIAL CONDITIONS	264,806,024	268,595,811
050 - SYSTEMS	100,637,776	76,691,276
060 - ROW, LAND, EXISTING IMPROVEMENTS	32,246,321	30,648,969
070 - VEHICLES (number)	16,800,000	11,929,247
080 - PROFESSIONAL SERVICES (applies to Cats. 10-50)	331,002,618	313,093,965
090 - UNALLOCATED CONTINGENCY	6,882,669	
Grand Total	1,578,300,000	1,518,234,824

SCC DESCRIPTION	March 2020 BUDGET	March 2020
010.02-Guideway: At grade semi-exclusive (allows cross-traffic)	2,860,000	2,855,000
010.06-Guideway: Underground cut & cover	69,816,407	69,117,301
010.07-Guideway: Underground tunnel	200,374,315	199,485,368
010.09-Track: Direct fixation	6,761,089	6,741,658
010.12-Track: Special (switches, turnouts)	4,449,637	4,449,637
020.01-At-grade station, stop, shelter, mall, terminal, platform	7,602,857	6,208,049
020.02-Aerial station, stop, shelter, mall, terminal, platform	1,544,543	0,200,047
020.03-Underground station, stop, shelter, mall, terminal, platform	500,843,668	509,261,664
020.04-OTHER STATIONS, LANDING, TERMINALS: INTERMODAL, FERRY, TROLLEY, ETC	9,360,183	0
020.07-Elevators, escalators	22,311,892	19,156,881
040.01-Demolition, Clearing, Earthwork	12,754,615	12,495,015
040.02-Site Utilities, Utility Relocation	68,753,443	78,368,341
040.03-Haz. mat'l, contam'd soil removal/mitigation, ground water treatments	9,423,125	9,378,786
040.04-Environmental mitigation, e.g. wetlands, historic/archeologic, parks	1,122,899	1,121,899
040.05-Site structures including retaining walls, sound walls	2,706,431	2,706,431
040.06-Pedestrian / bike access and accommodation, landscaping	9,790,995	5,128,831
040.07-Automobile, bus, van accessways including roads, parking lots	6,579,099	6,409,470
040.08-Temporary Facilities and other indirect costs during construction	153,675,418	152,987,037
050.01-Train control and signals	28,291,363	34,156,947
050.02-Traffic signals and crossing protection	12,804,956	12,144,191
050.03-Traction power supply: substations	21,465,073	18,681,948
050.04-Traction power distribution: catenary and third rail	12,441,113	3,120,128
050.05-Communications	16,920,685	7,099,693
050.06-Fare collection system and equipment	6,100,000	627,988
050.07-Central Control	2,614,586	860,381
060.01-Purchase or lease of real estate	30,065,810	28,239,539
060.02-Relocation of existing households and businesses	2,180,511	2,409,430
070.01-Light Rail	16,800,000	11,929,247
080.01-Preliminary Engineering	46,202,674	46,202,675
080.02-Final Design	61,318,331	61,200,826
080.03-Project Management for Design and Construction	82,244,281	79,881,982
080.04-Construction Administration & Management	116,991,299	112,955,748
080.05-Professional Liability and other Non-Construction Insurance	6,800,000	6,340,196
080.06-Legal; Permits; Review Fees by other agencies, cities, etc.	8,212,604	5,605,986
080.07-Surveys, Testing, Investigation, Inspection	933,100	906,553
080.08-Start up	8,300,329	0
090.00-Unallocated Contingency	6,882,669	
Grand Total	1,578,300,000	1,518,234,824

-							
[A] Cost Account Description	[B] March 2020 Budget (YOE)	[C] PRIOR MONTH Total	[D] PRIOR MONTH Monthly	[E] CURRENT Monthly	[F] CURRENT Total	[G] VARIANCE (B - F)	COST REPORT NOTES
TOTAL PRELIMINARY ENGINEERING	46,542,061	46,542,061	0	0	46,542,061	0	40
11 - SFMTA PROJECT MANAGEMENT	8,800,164	8,253,957	0	0	8,253,957	546,208	41
12 - SFMTA ENGINEERING SERVICES	11,425,594	11,425,594	0	0	11,425,594	0	42
16 - DEPARTMENT OF PARKING AND TRAFFIC (DPT)	921,906	802,883	0	0	802,883	119,023	
21 - ARTS COMMISSION	1,500,570	1,500,570	0	0	1,500,570	0	43
22 - FIRE DEPARTMENT	33,825	33,825	0	1,518	35,343	(1,518))
23 - CITY ATTORNEY'S OFFICE	1,234,754	1,234,754	0	0	1,234,754	0	
24 - RISK MANAGEMENT	0	0	0	0	0	0	
26 - PLANNING	99,604	99,604	0	0	99,604	0	
27 - DEPARTMENT OF PUBLIC HEALTH (DPH)	4,420	4,420	0	0	4,420	0	
29 - CITY AUDITOR	336,735	336,735	0	0	336,735	0	44
32 - DPW - IDC ENGINEERING (HYDRAULIC)	3,336,432	3,336,432	0	0	3,336,432	0	
34 - DPW - IDC CONSTRUCTION (CAPTITAL)	17,462	17,462	0	0	17,462	0	
36 - DPW - BSM INFRASTRUCTURE (MAPPING)	76,549	76,549	0	0	76,549	0	
39 - DPW - PCS SITE ASSESSMENT & REMEDIATION (SAR)	13,993	13,993	0	0	13,993	0	
51 - 821 HOWARD STREET	1,005,653	1,005,653	0	0	1,005,653	0	
55 - 651 BRANNAN	2,294,910	2,294,910	0	0	2,294,910	0	45
63 - CENTRAL SUBWAY PARTNERSHIP - AECOM-EPC JV CONTRACT 14	26,793,234	26,793,234	0	0	26,793,234	0	46
66 - ANIL VERMA	395,204	395,204	0	0	395,204	0	47
67 - HILL INTERNATIONAL CONTRACT 156	6,716,294	6,716,294	0	0	6,716,294	0	48
68 - ARTHUR GALLAGER & CO. CS 164	6,800,000	6,340,196	0	0	6,340,196	459,804	
71 - TUNNEL/UTILITIES - CONTRACT # CONTRACT 155-1	5,469,336	5,469,336	0	0	5,469,336	0	49
72 - STATIONS - CONTRACT # CONTRACT 155-2	26,220,609	26,220,609	0	0	26,220,609	0	50
73 - SYSTEMS/INTEGRATION - CONTRACT 155-3	11,432,312	11,432,312	0	0	11,432,312	0	
331 - BAY AREA RAPID TRANSIT (BART)	146,427	146,427	0	0	146,427	0	
332 - SAN FRANCISCO COUNTY TRANSPORTATION AUTHORITY (SFCT	0	0	0	0	0	0	
TOTAL FINAL DESIGN	115,075,988	113,950,952	0	1,518	113,952,470	1,123,518	3
	,			_,	,,		
11 - SFMTA PROJECT MANAGEMENT	16,500,000	16,384,281	81,037	335,724	16,720,005	(220,005))
1.3.011.01.080.03 - CM:SFMTA LABOR-PROJECT MANAGEMENT	16,500,000	16,384,281	81,037	335,724	16,720,005	(220,005)	
12 - SFMTA ENGINEERING SERVICES	2,923,582	2,864,820	13,584	32,369	2,897,189	26,393	1
1.3.012.02.080.04 - CM: SFMTA LABOR-ENGINEERING CONTRACT 1252	123,582	57,648	0	0	57,648	65,934	1
1.3.012.06.080.04 - CM: SFMTA LABOR-ENGINEERING CONTRACT 1300	2,800,000	2,807,172	13,584	32,369	2,839,541	(39,541)	
13 - SFMTA CONSTRUCTION MANAGEMENT	25,432,035	22,640,730	113,484	385,303	23,026,033	2,406,002	i –
1.3.013.01.080.04 - CM:SFMTA LABOR-CONSTR. MANAGEM	25,432,035	22,640,730	113,484	385,303	23,026,033	2,406,002	1
16 - DEPARTMENT OF PARKING AND TRAFFIC (DPT)	3,659,313	2,662,076	628	5,820	2,667,897	1,607,407	l
1.3.016.01.080.04 - DPT CONTRACT 1300 SUPPORT UMS	299,600	318,736	445	1,819	320,555	(20,955))
1.3.016.01.080.04 - DPT CONTRACT 1300 SUPPORT CTS	274,900	142,816		262	143,078	131,822	

			ACTUA	L COSTS			
[A] Cost Account Description	[B] March 2020	[C]	[D]	[E]	[F]	[G]	COST
	Budget	PRIOR	PRIOR	CURRENT	CURRENT	VARIANCE	REPORT
	(YOE)	MONTH Total	MONTH Monthly	Monthly	Total	(B - F)	NOTES
1.3.016.01.080.04 - DPT CONTRACT 1300 SUPPORT YBM	238,400	218,716	184	2,162	220,878	17,522	
1.3.016.01.080.04 - DPT CONTRACT 1300 SUPPORT STS	876,876	282,536	0	1,576	284,112	592,764	
1.3.016.02.040.08 - DPT: FIELD OPS TUNNEL [B84]	0	1,464	0	0	1,464	(1,464)	
1.3.016.02.040.08 - DPT: FIELD OPS TUNNEL [B86]	0	204,261	0	0	204,261	(204,261)	
1.3.016.06.040.02 - DPT:DPT TRAFFIC SHOP CONTRACT 1300	1,200,000	0	0	0	0	1,200,000	
1.3.016.08.040.08 - DPT:PCOS:2UTL [68A]	400,728	400,728	0	0	400,728	0	
1.3.016.08.040.08 - DPT:SSD CN:2UTL	0	108,020	0	0	108,020	(108,020)	
1.3.016.08.080.04 - DPT:SSD [1326]	252,536	252,536	0	0	252,536	0	
1.3.016.08.080.04 - DPT:SSD [13BN]	23,302	23,302	0	0	23,302	0	
1.3.016.08.080.04 - DPT:SSD [13CN]	963	963	0	0	963	0	
1.3.016.08.080.04 - DPT:SSD [B85]	92,008	92,008	0	0	92,008	0	
1.3.016.03.040.08 - PCOS:1300/UMS [68CPT544132W.CPT544132W]	0	163,405	0	0	163,405	(163,405)	
1.3.016.05.040.08 - PCOS:1300/YBM [68CPT544132Y,CPT544132Y]	0	207,537	0	0	207,537	(207,537)	
1.3.016.09.040.08 - PCOS:1300/STS [68CPT544132Z.CPT544132Z]	0	245,049	0	0	245,049	(245,049)	
17 - MOTIVE POWER	2.195	0	0	0	0	2,195	
1.3.017.07.040.02 - PWR:SFMTA-MOTIVE POWER-UTL.REL	2.195	0	0	0	0	2,195	
18 - SFMTA OPERATIONS	400,000	104,500	0	19,115	123,616	235,063	
1.3.018.04.040.02 - OPS:SUPPORT TO CONTRACT 1300/CTS	100,000	36,749	0	0	36,749	63,251	
1.3.018.06.080.07 - OPS:SUPPORT TO CONTRACT 1300 - UMS O/L	50,255	53,069	0	19,115	72,185	(21,930)	
1.3.018.06.080.07 - OPS:SUPPORT TO CONTRACT 1300/UMS	249,745	14,681	0	0	14,681	235,063	
19 - OTHER SFMTA	1,000,000	945,836	0	0	945,836	54,164	
1.3.019.07.080.07 - OTH.MTA SFMTA-SURVEY; TSTG [6840]	1,800	1,720	0	0	1,720	80	
1.3.019.08.040.08 - OTH.MTA 1251 MATERIALS	150,000	126,149	0	0	126,149	23,851	
1.3.019.08.080.07 - OTH.MTA OPERATION SUPPORT DURI	848,200	817,966	0	0	817,966	30,234	
21 - ARTS COMMISSION	12,010,886	5,999,725	13,120	16,415	6,016,140	5,994,746	
1.3.021.01.040.06 - ARTS:CTYCO-ARTS COMMISSION CONSTRUCTION C	3,769,932	0	0	0	0	3,769,932	
1.3.021.01.080.03 - ARTS:CTYCO-ARTS COMMISSION [1227]	1,719,387	388,167	0	0	388,167	1,331,220	52
1.3.021.01.080.04 - ARTS:CTYCO-ARTS COMMISSION [PWE335MPFUNA.C	21,000	12,465	0	0	12,465	8,535	
1.3.021.06.080.03 - ARTS:CTYCO-ARTS COMMISSION PM [285MC.132J]	834,264	879,256	7,822	7,628	886,885	(52,620)	
1.3.021.01.080.03 - ARTS:CTYCO-ARTS COMMISSION [PWA335MPFUNA.C	10,149	11,093	0	0	11,093	(944)	
1.3.021.01.080.03 - ARTS:CTYCO-ARTS COMMISSION [PWE335MPFUNA.C	4,439	4,439	0	0	4,439	0	
1.3.021.06.040.06 - ARTS:CTYCO-ARTS COMMISSION [68CPT5441327.CPT5	1,393,660	1,393,660	0	0	1,393,660	0	
1.3.021.06.040.06 - ARTS:CTYCO-ARTS COMMISSION [285MCPFUNA.CPT5	3,011,963	3,310,645	5,297	8,787	3,319,432	(307,469)	
1.3.021.01.080.03 - ARTS:CTYCO-ARTS COMMISSION [132J]	86,091	0	0	0	0	86,091	
1.3.021.97.040.06 - ARTS:ARTS COMMISSION ALLOC CO	1,160,000	0			0	1,160,000	
23 - CITY ATTORNEY'S OFFICE	2,171,781	2,125,634	0	0	2,125,634	46,147	
1.3.023.01.080.06 - ATTY:CN LEGAL-CITY ATTORNEY OF	2,171,781	2,125,634	0	0	2,125,634	46,147	
25 - PUBLIC UTILITIES COMMISSION SEWER	(2,925,296)	0	0	0	0	(2,925,296)	
1.3.025.09.040.02 - STS.1256: SITE UTILITIES SFPUC SEWER MAIN	(2,925,296)	0			0	(2,925,296))
26 - PLANNING	137,062	26,697	0	0	26,697	110,365	

<u> </u>			ACTUA	L COSTS			
[A] Cost Account Description	[B] March 2020	[C]	[D]	[E]	[F]	[G]	COST
	Budget (YOE)	PRIOR MONTH Total	PRIOR MONTH Monthly	CURRENT Monthly	CURRENT Total	VARIANCE (B - F)	REPORT NOTES
1.3.026.01.080.06 - CM:CTYCO-PLANNING DEPARTMENT	137,062	26,697	0	0	26,697	110,365	
28 - PUBLIC UTILITIES COMMISSION WATER	4,242,012	4,166,752	643	4,929	4,171,681	70,331	
1.3.028.02.040.02 - CM:CTYCO-PUBLIC UTIL COMM. (PUC)	0	4,745	0	0	4,745	(4,745))
1.3.028.02.040.08 - PUC: FIELD OPERATIONS TUNNEL	398,400	510,208	0	0	510,208	(111,808))
1.3.028.02.080.04 - PUC:MTA CSP CN1252 [470465]	105,000	91,587	0	0	91,587	13,413	
1.3.028.03.040.02 - PUC:CDD CONTRACT 1300/UMS SUPPORT	606,354	632,056	0	0	632,056	(25,702))
1.3.028.03.080.04 - PUC:CMB CONTRACT 1300/UMS INSPECTION	230,000	34,508	0	0	34,508	195,492	
1.3.028.04.040.02 - PUC:CDD CONTRACT 1300/CTS SUPPORT	271,755	201,959	0	0	201,959	69,796	
1.3.028.04.080.04 - PUC:CMB CONTRACT 1300/CTS INSPECTION	115,000	55,773	0	0	55,773	59,227	
1.3.028.05.040.02 - PUC:CDD CONTRACT 1300/YBM SUPPORT	450,282	493,911	643	3,917	497,828	(47,546))
1.3.028.05.080.04 - PUC:CMB CONTRACT 1300/YBM INSPECTION	184,000	98,643	0	0	98,643	85,357	
1.3.028.06.040.02 - PUC:CMB CONTRACT 1300/SFWD AWSS MATERIAL	225,079	249,247	0	0	249,247	(24,168))
1.3.028.07.040.02 - PUC:PUC CDD WATER CONNECTION CONTRACT 1250	248,035	291,501	0	0	291,501	(43,466)	
1.3.028.07.080.04 - PUC:PUC CMB INSPECTION CONTRACT 1250	74,468	113,844	0	0	113,844	(39,376)	
1.3.028.08.040.02 - PUC:PUC CDD WATER CONNECTION CONTRACT 1251	0	39,576	0	0	39,576	(39,576)	
1.3.028.08.040.02 - PUC:PUC CDD WATER CONNECTION CONTRACT 1251	340,310	318,130	0	0	318,130	22,180	
1.3.028.08.080.04 - PUC:PUC CMB INSPECTION CONTRACT 1251	266,252	289,424	0	0	289,424	(23,172))
1.3.028.09.040.02 - PUC:CMB CONTRACT 1300/STS SUPPORT	520,077	484,348	0	1,012	485,360	34,717	
1.3.028.09.080.04 - PUC:CMB CONTRACT 1300/STS INSPECTION	207,000	257,294	0	0	257,294	(50,294))
32 - DPW - IDC ENGINEERING (HYDRAULIC)	1,150,459	552,486	0	1,608	554,094	669,506	
1.3.032.01.080.04 - CM:DPW:1424J-BUREAU OF ENGINEERING (BOE) [AB1	(285,405)	(285,405)	0	0	(285,405)	0.00	
1.3.032.03.080.04 - DPW IDC HYDRAULIC CN1300 UMS SUPPORT	297,938	127,548	0	122	127,670	170,268	
1.3.032.04.080.04 - DPW IDC HYDRAULIC CN1300 CTS SUPPORT	295,639	22,125	0	0	22,125	273,514	
1.3.032.05.080.04 - DPW IDC HYDRAULIC CN1300 YBM SUPPORT	301,882	58,932	0	0	58,932	242,950	
1.3.032.06.080.04 -1424J-BOE LABOR [PWE1X5MPFUNA.CPT544112B112]	85,275	85,275	0	0	85,275	0	53
1.3.032.06.080.04-1424J-BOE LABOR [PWE1X5MPFUNA.CPT544112C112]	109,658	109,658	0	0	109,658	0	54
1.3.032.06.080.04 -1424J-BOE LABOR [PWE1X5MPFUNA.CPT544112D112]	15,791	15,791	0	0	15,791	0	55
1.3.032.06.080.04 -1424J-BOE LABOR [PWE1X5MPFUNA.CPT544112E112]	11,193	11,193	0	0	11,193	0	56
1.3.032.06.080.04 -1424J-BOE LABOR [PWE1X5MPFUNA.CPT544112F112]	107,798	107,798	0	0	107,798	0	57
1.3.032.06.080.04 -1424J-BOE LABOR [PWE1X5MPFUNA.CPT544112G112]	21,690	47,917	0	0	47,917	(26,227)	58
1.3.032.08.080.04 - DPW.HYRDDPW-BOE IDC ENG SVC DC	9,000	0	0	0	0	9,000	
1.3.032.09.080.04 - DPW IDC HYDRAULIC CN1300 STS SUPPOR	180,000	251,654	0	1,487	253,141	(73,141)	
34 - DPW - IDC CONSTRUCTION (CAPITAL)	6,703,969	6,345,071	0	0	6,345,071	358,898	-
1.3.034.01.080.04 - DPW:BCM LABOR [2113]	2,140,142	2,140,142	0	0	2,140,142	0	
1.3.034.02.080.04 - DPW:CONSTR:1252 CM [CD12]	1,207,603	1,207,603		0	1,207,603	0	
1.3.034.02.080.04 - DPW:CONSTR:1252 CM [13AC12]	138,397	138,397	0	0	138,397	0	
1.3.034.06.080.04 - DPW:SITE ASSESSMENT & REMEDIATION (SAR) [1321]	506,858	506,858	0	0	506,858	250.000	
1.3.034.06.080.04 - DPW:CONSTR:1300 CM [13CP12]	2,710,969	2,352,071	0	0	2,352,071	358,898	
36 - DPW - BSM INFRASTRUCTURE (MAPPING)	465,562	158,741	0	0	158,741	306,821	_
1.3.036.01.080.04 - DPW:MPPG:DPW-BUREAU OF ST USE	367,129	32,680	0	0	32,680	334,449	
1.3.036.02.080.04 - DPW:MPPG:1300-DPW-BUREAU OF ST USE [13CG12]	50,000	33,084 age 3 of 11	0	0	33,084	16,916	

-			ACTUA	L COSTS			
[A] Cost Account Description	[B] March 2020 Budget (YOE)	[C] PRIOR MONTH Total	[D] PRIOR MONTH Monthly	[E] CURRENT Monthly	[F] CURRENT Total	[G] VARIANCE (B - F)	COST REPORT NOTES
1.3.036.02.080.06 - DPW:MPPG:DPW-BUREAU OF ST USE [13CF]	48,433	92,977	0	0	92,977	(44,544)	,
37 - DPW - PCS MATERIAL TESTING LABORATORY	83,100	0		0	0	83,100	
1.3.037.01.080.07 - DPW.MTL.LABDPW-MATERIAL TESTIN	83,100	0	0	0	0	83,100	
39 - DPW - PCS SITE ASSESSMENT & REMEDIATION (SAR)	613,853	438.455	0	0	438.455	175,398	
1.3.039.01.080.04 - DPW:SITE ASSESSMENT & REMEDIATION (SAR) [2213]	92,459	92,459	0	0	92,459	0	
1.3.039.01.080.04 - DPW:SITE ASSESSMENT & REMEDIATION (SAR) [2250]	78,400	78,400	0	0	78,400	0	
1.3.039.01.080.04 -DPW:SITE ASSESSMENT & REMEDIATION (SAR) [2257]	151,515	151,515	0	0	151,515	0	
1.3.039.01.080.04 - DPW:SITE ASSESSMENT & REMEDIATION (SAR) [2313]	24,343	24,343	0	0	24,343	0	
1.3.039.01.080.04 - DPW:SITE ASSESSMENT & REMEDIATION	58,757	10,109	0	0	10,109	48,648	
1.3.039.01.080.04 - DPW:SITE ASSESSMENT & REMEDIATION (SAR) [CE13	31,367	31,367	0	0	31,367	0	
1.3.039.01.080.04 - DPW:SITE ASSESSMENT & REMEDIATION (SAR) [CH13	100,000	8,621	0	0	8,621	91,379	
1.3.039.01.080.04 - DPW:SITE ASSESSMENT & REMEDIATION (SAR)	17,000	0	0	0	0	17,000	
1.3.039.02.080.04 - DPW: SITE ASSESSMENT & REMEDIATION (SAR) – CN	18,632	16,880	0	0	16,880	1,753	
1.3.039.02.080.04 - DPW: SITE ASSESSMENT & REMEDIATION (SAR) – CN	41,379	24,761	0	0	24,761	16,618	
46 - MACY'S WEST - SFPUC SEWER WORK	258,202	258,202	0	0	258,202	0	
1.3.046.08.040.02 - MCY.SWRC. CONTRACT: MACY'S-SEW	258,202	258,202	0	0	258,202	0	1
51 - 821 HOWARD STREET	770,843	650,591	6,520	0	650,591	120,252	1
1.3.051.01.080.03 - ODC.HWRD:ODCs - 821 HOWARD STR	696,753	613,597	6,281	0	613,597	83,156	1
1.3.051.02.080.04 - ODC.HWRD:ODCs - TUNNEL CONTRACT 1252	10,000	1,056	0	0	1,056	8,944	
1.3.051.06.080.04 - ODC.HWRD:ODCs - STATION CONTRACT 1300	55,000	25,016	239	0	25,016	29,984	
1.3.051.06.080.04 - ODC.HWRD:W/MTA INST WTR SVC @ STS&YBM TRAI	9,090	10,923	0	0	10,923	(1,833)	ı
55 - 651 BRANNAN	10,348	10,348	0	0	10,348	0	
1.3.055.01.080.03 - CM:ODCs - 651 BRANNAN STREET	10,348	10,348	0	0	10,348	0	59
63 - CENTRAL SUBWAY PARTNERSHIP - AECOM-EPC JV CONTRACT 14	65,720,187	61,938,022	1,069,917	(49,035)	61,888,987	3,831,201	
1.3.063.01.080.03 - CM:PM:AECOM.CS149 OM-EPC JV CS149-PM	5,017,804	5,017,804	0	0	5,017,804	0	60
1.3.063.01.080.04 - CM:AECOM.CS149OM-EPC JV CS-149 [3B]	1,969,213	1,969,213	0	0	1,969,213	(0)	,
1.3.063.01.080.04 - CM:AECOM.CS149OM-EPC JV CS-149 [3E]	6,386,250	6,386,250	0	0	6,386,250	(0)	ı
1.3.063.01.080.03 - CM:AECOM.CS149OM-EPC JV CS-149 [3E][PM]	1,596,563	1,596,563	0	0	1,596,563	0	
1.3.063.01.080.04 - CM:AECOM.CS149OM-EPC JV CS-149 [3F]	4,101,465	4,101,466	0	0	4,101,466	(0))
1.3.063.01.080.03 - CM:AECOM.CS149OM-EPC JV CS-149 [3F][PM]	1,025,366	1,025,366	0	0	1,025,366	0	
1.3.063.01.080.04 - CM:AECOM.CS149OM-EPC JV CS-149 [3G]	5,167,381	5,167,381	0	0	5,167,381	(0))
1.3.063.01.080.03 - CM:AECOM.CS149OM-EPC JV CS-149 [3G][PM]	1,291,845	1,291,845	0	0	1,291,845	(0)	
1.3.063.01.080.04 - CM:AECOM.CS149OM-EPC JV CS-149 [3H]	4,380,849	4,380,849	0	0	4,380,849	(0)	
1.3.063.01.080.03 - CM:AECOM.CS149OM-EPC JV CS-149 [3H][PM]	1,095,212	1,095,212	0	0	1,095,212	(0)	1
1.3.063.01.080.04 - CM:AECOM.CS149OM-EPC JV CS-149 [3i]	7,310,184	5,568,022	0	0	5,568,022	1,742,162	
1.3.063.01.080.03 - CM:AECOM.CS149OM-EPC JV CS-149 [3i][PM]	2,590,785	1,392,006	0	0	1,392,006	1,198,779	
1.3.063.01.080.04 - CM:AECOM.CS149OM-EPC JV CS-149 [3j]	7,000,000	8,035,203	746,020	(169,283)	7,865,920	(865,920)	1
1.3.063.01.080.03 - CM:AECOM.CS149OM-EPC JV CS-149 [3j][PM]	2,000,000	2,008,801	186,505	(42,321)	1,966,480	33,520	
1.3.063.01.080.04 - CM:AECOM.CS149OM-EPC JV CS-149 [9B]	11,042	11,042	0	0	11,042	0	
1.3.063.01.080.04 - CM:AECOM.CS149OM-EPC JV CS-149 [9D]	515,694	515,694	0	0	515,694	(0)	

-			ACTUA	L COSTS			
[A] Cost Account Description	[B] March 2020	[C]	[D]	[E]	[F]	[G]	COST REPORT
	Budget (YOE)	PRIOR MONTH Total	PRIOR MONTH Monthly	CURRENT Monthly	CURRENT Total	VARIANCE (B - F)	NOTES
1.3.063.01.080.04 - CM:AECOM.CS149OM-EPC JV CS-149 [9E]	523,943	523,943	0	0	523,943	0	
1.3.063.01.080.04 - CM:AECOM.CS149OM-EPC JV CS-149 [9F]	461,196	461,196	0	0	461,196	0	
1.3.063.01.080.04 - CM:AECOM.CS149OM-EPC JV CS-149 [9G]	501,912	501,912	0	0	501,912	0	
1.3.063.01.080.04 - CM:AECOM.CS149OM-EPC JV CS-149 [9H]	1,219,093	1,219,093	0	0	1,219,093	(0)	
1.3.063.01.080.04 - CM:AECOM.CS149OM-EPC JV CS-149 [9i]	2,974,444	2,974,444	0	0	2,974,444	0	
1.3.063.01.080.04 - CM:AECOM.CS149OM-EPC JV CS-149 [9j]	3,000,000	1,114,771	137,391	162,569	1,277,341	1,722,659	
1.3.063.01.080.04 - FD:CM:EPC JV CS49-PM [123A]	5,579,945	5,579,945	0	0	5,579,945	0	
1.3.063.97.080.03 - AECOM.CS149 ALLOCAT CONTING	0					0	
64 - CN1300 JOB READINESS PROGRAM	1,060,000	956,145	0	0	956,145	103,855	61
1.3.064.06.040.08 - CN1300 JOB READINESS PROGRAM	1,060,000	956,145	0	0	956,145	103,855	
67 - HILL INTERNATIONAL CONTRACT 156	3,031,391	2,848,817	(62,104)	0	2,848,817	182,574	
1.3.067.01.080.03 - HILL.CS156:HILL INTL. CS-156 [1336]	920,426	920,426	0	0	920,426	0	
1.3.067.01.080.03 - HILL.CS156:HILL INTL. CS-156 [1337]	533,148	533,148	0	0	533,148	0	
1.3.067.01.080.03 - HILL.CS156:HILL INTL. [1330]	127,261	127,261	0	0	127,261	0	
1.3.067.01.080.03 - HILL INTERNATIONAL CS156 AWP 2016 [68CPT5441340	883,631	883,631	0	0	883,631	(0)	
1.3.067.01.080.03 - HILL INTERNATIONAL CS156 AWP 2017 [68CPT5441346	566,925	384,352	(62,104)	0	384,352	182,573	
69 - BAYLAND SOIL PROCESS CONTRACT 175	500,000	255,144	0	0	255,144	244,856	62
1.3.069.06.040.01 - BAYLAND.CS175:BAYLAND SOIL PROCESS [133K]	500,000	255,144	0	0	255,144	244,856	
71 - TUNNEL/UTILITIES - CONTRACT # CONTRACT 155-1	2,158,846	2,215,889	(13,280)	0	2,215,889	(57,043)	
1.3.071.01.080.04 - CM: CS155.1 DESIGN SUPPORT DURING CM [1232]	0	(87,201)	0	0	(87,201)	87,201	63
1.3.071.02.080.04 - CM: CS155.1 DESIGN SUPPORT DURING CM [1332]	2,158,846	2,303,091	(13,280)	0	2,303,091	(144,245)	
72 - STATIONS - CONTRACT # CONTRACT 155-2	14,612,416	19,591,785	104,503	484,331	20,076,116	(5,463,700)	
1.3.072.01.080.04 - CM: CS155.2 DESIGN SUPPORT DURING CM [1233]	51,351	59,497	0	1,634	61,130	(9,779)	64
1.3.072.01.080.04 - CM: CS155.2 DESIGN SUPPORT DURING CM [1333]	14,561,065	19,532,289	104,503	482,697	20,014,986	(5,453,921)	
73 - SYSTEMS/INTEGRATION - CONTRACT 155-3	4,828,269	5,427,695	296,482	9,332	5,437,028	(608,759)	
1.3.073.01.080.04 - CM: CS155.3 DESIGN SUPPORT DURING CM [1236]	90,000	89,791	0	0	89,791	209	
1.3.073.01.080.04 - CM: CS155.3 DESIGN SUPPORT DURING CM [1334]	4,738,269	5,337,905	296,482	9,332	5,347,237	(608,968)	
81 - UTILITIES RELOCATION #1 (PORTAL & MOS) - CONTRACT 1250	11,968,150	11,968,150	0	0	11,968,150	0	
1.3.081.07.040.01 - UR1.CONTRACT 1250:SITEWORK: DEMOLIT	167,458	167,458	0	0	167,458	0	
1.3.081.07.040.02 - UR1.CONTRACT 1250:SITEWORK: UTILITI	10,099,341	10,099,341	0	0	10,099,341	0	
1.3.081.07.040.03 - UR1.CONTRACT 1250:SITEWORK:HAZMAT	453,321	453,321	0	0	453,321	0	
1.3.081.07.040.08 - UR1.CONTRACT 1250:SITEWORK:TEMPORAR	1,248,030	1,248,030	0	0	1,248,030	0	
82 - UTILITIES RELOCATION #2 (UMS) - CONTRACT 1251	20,669,081	20,669,081	0	0	20,669,081	(0)	65
1.3.082.08.040.01 - UR2.CONTRACT 1251:SITEWORK: DEMOLIT	752,240	752,240	0	0	752,240	0	
1.3.082.08.040.02 - UR2.CONTRACT 1251:SITEWORK:UTILITI	10,202,543	10,202,543	0	0	10,202,543	(0)	
1.3.082.08.040.03 - UR2.CONTRACT 1251:SITEWORK:HAZMAT	172,712	172,712	0	0	172,712	0	
1.3.082.08.040.05 - UR2.CONTRACT 1251:SITEWORK: STRUCTU	2,706,431	2,706,431	0	0	2,706,431	0	
1.3.082.08.040.06 - UR2.CONTRACT 1251:SITEWORK:PEDESTRA	319,317	319,317	0	0	319,317	0	
1.3.082.08.040.07 - UR2.CONTRACT 1251:SITEWORK:AUTO/BUS	190,362	190,362	0	0	190,362	0	
1.3.082.08.040.08 - UR2.CONTRACT 1251:SITEWORK:TEMP FAC	6,325,476	6,325,476	0	0	6,325,476	0	

-			ACTUA	L COSTS			
[A] Cost Account Description	[B] March 2020	[C] PRIOR	[D] PRIOR	[E] CURRENT	[F] CURRENT	[G] VARIANCE	COST REPOR
	Budget (YOE)	MONTH Total	MONTH Monthly	Monthly	Total	(B - F)	NOTES
GUIDEWAY TUNNELS TOTAL	233,511,253	233,511,253	0	0	233,511,253	0	
83 - GUIDEWAY TUNNELS - CONTRACT # 1252 BASE	233,584,015	233,584,015	0	0	233,584,015	0	66
1.3.083.02.010.06 - CONTRACT 1252:GUIDEWAY:UNDERGRN'D CUT	60,446,425	60,446,425	0	0	60,446,425	0	
1.3.083.02.010.07 - CONTRACT 1252:GUIDEWAY:UNDERGROUND	105,423,090	105,423,090	0	0	105,423,090	0	
1.3.083.02.020.03 - CONTRACT 1252: STATIONS: UNDERGROUND	21,685,000	21,685,000	0	0	21,685,000	0	
1.3.083.02.040.01 - CONTRACT 1252:SITEWORK:DEMO CLEARING	2,440,000	2,440,000	0	0	2,440,000	0	
1.3.083.02.040.02 - CONTRACT 1252:SITEWORK:UTILITIES & RE	10,895,000	10,895,000	0	0	10,895,000	0	
1.3.083.02.040.03 - CONTRACT 1252:SITEWORK:HAZMAT&MITIGAT	200,000	200,000	0	0	200,000	0	
1.3.083.02.040.04 - CONTRACT 1252:SITEWORK:ENVIRON. MITIG	300,000	300,000	0	0	300,000	0	
1.3.083.02.040.06 - CONTRACT 1252:SITEWORK:PED/BIKE ACCES	50,000	50,000	0	0	50,000	0	
1.3.083.02.040.07 - CONTRACT 1252:SITEWORK:AUTO/BUS ACCES	1,345,000	1,345,000	0	0	1,345,000	0	
1.3.083.02.040.08 - CONTRACT 1252:SITEWORK:TEMP FACILITIE	30,799,500	30,799,500	0	0	30,799,500	0	
83 - GUIDEWAY TUNNELS - CONTRACT # 1252 CMODs	(72,762)	(72,762)	0	0	(72,762)	0	67
1.3.083.83.010.06 - CONTRACT 1252: CONTRACT MOD	112,251	112,251	0	0	112,251	0	
1.3.083.83.010.07 - CONTRACT 1252: CONTRACT MOD	1,810,094	1,810,094	0	0	1,810,094	0	
1.3.083.83.020.03 - CONTRACT 1252: CONTRACT MOD	1,004,156	1,004,156	0	0	1,004,156	0	
1.3.083.83.040.02 - CONTRACT 1252: CONTRACT MOD	1,035,588	1,035,588	0	0	1,035,588	(0))
1.3.083.83.040.03 - CONTRACT 1252: CONTRACT MOD	453,475	453,475	0	0	453,475	0	
1.3.083.83.040.08 - CONTRACT 1252: CONTRACT MOD	(4,488,326)	(4,488,326)	0	0	(4,488,326)	0	
1.3.083.93.010.07 - CONTRACT 1252: TUNNEL ALLOC CONTING	0	0	0	0	0	0	68
CONTRACT 1300 - STATIONS, TRACKWORK AND SYSTEMS TOTAL	861,639,691	839,374,641	18,765,263	7,185,841	846,560,482	15,079,209	69
84 - UNION SQUARE/MARKET STREET STATION (UMS) - WORK PACKA	294,030,590	286,230,780	4,509,491	1,135,909	287,366,689	6,663,901	21
1.3.084.03.020.03 - UMS.1253: UNDERGROUD STATION	253,081,452	248,455,751	4,314,369	561,363	249,017,114	4,064,338	
1.3.084.03.020.07 - UMS.1253: ELEVATORS ESCALATOR	9,465,694	8,833,381	50,063	9,536	8,842,917	622,777	
1.3.084.03.040.01 - UMS.1253: DEMOLITION CLEARING	6,071,588	6,071,588	0	0	6,071,588	0	
1.3.084.03.040.02 - UMS.1253: SITE UTILITIES UTIL	4,360,395	4,360,395	0	0	4,360,395	0	
1.3.084.03.040.03 - UMS.1253: HAZARDOUS MATERIALS	550,000	403,902	0	146,098	550,000	0	
1.3.084.03.040.04 - UMS.1253: ENVIRONMENTAL MITIGA	244,500	244,500	0	0	244,500	0	
1.3.084.03.040.06 - UMS.1253: PEDESTRIAN/BIKE	18,969	16,501	0	0	16,501	2,468	
1.3.084.03.040.07 - UMS.1253: AUTOMOBILE BUS ACCE	1,158,410	1,073,634	0	13,817	1,087,451	70,959	
1.3.084.03.040.08 - UMS.1253: TEMPORARY FACILITIES	11,139,701	10,187,703	(591)	357,303	10,545,006	594,695	
1.3.084.03.050.02 - UMS.1253: TRAFFIC SIGNALS AND	4,773,076	4,773,076	0	0	4,773,076	0	
1.3.084.03.050.03 - UMS.1253: TRACTION POWER SUPPL	1,815,534	934,534	45,500	0	934,534	881,000	
1.3.084.03.050.04 - UMS.1253: TRACTION POWER DISTR	216,957	67,178		0	67,178	149,779	
1.3.084.03.050.05 - UMS.1253: COMMUNICATIONS	1,134,314	808,637	100,150	47,792	856,429	277,885	
84 - UNION SQUARE/MARKET STREET STATION (UMS) CMODs	7,744,337	7,257,208	0	0	7,257,208	487,129	<u> </u>
1.3.084.84.020.03 - CMOD:UMS.1253: UNDERGROUD STATION	1,832,330	1,809,040	0	0	1,809,040	23,290	
1.3.084.84.020.07 - CMOD:UMS.1253: ELEVATORS, ESCALATORS	490,000	90,000	0	0	90,000	400,000	
1.3.084.84.040.01 - CMOD:UMS.1253: DEMOLITION CLEARING	944,987	944,987	0	0	944,987	0	
1.3.084.84.040.02 - CMOD:UMS.1253: SITE UTILITIES UTIL	3,270,038	3,206,200	0	0	3,206,200	63,838	
1.3.084.84.040.03 - CMOD:UMS.1253: HAZARDOUS MATERIALS	349,730	349,730	0	0	349,730	0	1

			ACTUA	AL COSTS			
[A] Cost Account Description	[B]	[C]	[D]	[E]	[F]	[G]	COST
	March 2020 Budget (YOE)	PRIOR MONTH Total	PRIOR MONTH Monthly	CURRENT Monthly	CURRENT Total	VARIANCE (B - F)	REPORT NOTES
1.3.084.84.040.08 - CMOD:UMS.1253: TEMPORARY FACILITIES	809,103	809,102	0	0	809,102	1	
1.3.084.84.050.05 - CMOD:UMS.1253: COMMUNICATIONS	48,149	48,149	0	0	48,149	0	
1.3.084.94.020.03 - UMS.1253: AC: ALLOC CONTING	12,255,663	0	0	0	0	12,255,663	41
85 - CHINATOWN STATION (CTS) - WORK PACKAGE 1254	247,567,810	229,359,039	4,206,648	2,397,044	231,756,083	15,811,727	
1.3.085.04.010.07 - CTS.1254: GUIDEWAY: UNDERGROUND TUNNEL	76,417,579	76,417,579	0	0	76,417,579	0	
1.3.085.04.020.03 - CTS.1254: UNDERGROUND STATION	133,001,053	119,281,638	3,831,028	1,435,783	120,717,421	12,283,632	
1.3.085.04.020.07 - CTS.1254: ELEVATORS ESCALATOR	6,812,856	4,827,348	129,870	536,816	5,364,164	1,448,692	
1.3.085.04.040.01 - CTS.1254: DEMOLITION CLEARING	400,000	400,000	0	0	400,000	0	
1.3.085.04.040.02 - CTS.1254: SITE UTILITIES UTIL	6,001,718	5,225,465	0	0	5,225,465	776,253	
1.3.085.04.040.03 - CTS.1254: HAZARDOUS MATERIALS	350,000	286,743	0	63,257	350,000	0	
1.3.085.04.040.04 - CTS.1254: ENVIRONMENTAL MITIGA	325,665	209,602	0	116,063	325,665	0	
1.3.085.04.040.06 - CTS.1254: PEDESTRIAN/BIKE	15,000	0	0	0	0	15,000	
1.3.085.04.040.07 - CTS.1254: AUTOMOBILE BUS ACCE	225,677	130,008	0	0	130,008	95,669	
1.3.085.04.040.08 - CTS.1254: TEMPORARY FACILITIES	16,571,322	16,411,190	0	150,000	16,561,190	10,132	
1.3.085.04.050.02 - CTS.1254: TRAFFIC SIGNALS AND	1,599,593	1,592,755	0	72,500	1,665,255	(65,662)	,
1.3.085.04.050.03 - CTS.1254: TRACTION POWER SUPPL	4,063,927	3,559,027	211,750	0	3,559,027	504,900	
1.3.085.04.050.04 - CTS.1254: TRACTION POWER DISTRIBUTION	124,481	94,490	0	0	94,490	29,991	
1.3.085.04.050.05 - CTS.1254: COMMUNICATIONS	1,658,938	923,193	34,000	22,625	945,818	713,120	
85 - CHINATOWN STATION (CTS) CMODs	52,199,817	42,257,535	0	0	42,257,535	9,942,282	71
1.3.085.85.020.03 - CMOD:CTS.1254: UNDERGROUND STATION	1,201,478	1,126,478	0	0	1,126,478	75,000	
1.3.085.85.020.04- CMOD:CTS.1254: OTHER STATIONS, LANDING,							
TERMINALS: INTERMODAL, FERRY, TROLLEY, ETC	9,360,183	0	0	0	0	9,360,183	
1.3.085.85.040.01 - CMOD:CTS.1254: POWER POLE	155,956	148,212	0	0	148,212	7,744	
1.3.085.85.040.02 - CMOD:CTS.1254: SITE UTILITIES UTIL	4,022,598	3,996,251	0	0	3,996,251	26,347	
1.3.085.85.040.03 - CMOD:CTS.1254: HAZARDOUS MATERIALS	3,895,399	3,895,396	0	0	3,895,396	3	
1.3.085.85.040.08 - CMOD:CTS.1254: TEMPORARY FACILITIES	33,564,202	33,091,198	0	0	33,091,198	473,004	
1.3.085.95.020.03 - CTS.1254: AC: ALLOC CONTING	(42,199,816)	0	0	0	0	(42,199,816)	72
86 - YERBA BUENA MOSCONE STATION (YBM) - WORK PACKAGE 1255	158,089,000	151,623,399	2,233,261	1,044,817	152,668,216	5,420,784	
1.3.086.05.020.03 - YBM.1255: UNDERGROUND STATION	118,405,840	114,274,694	187,492	809,824	115,084,518	3,321,322	
1.3.086.05.020.07 - YBM.1255: ELEVATORS ESCALATOR	5,333,287	4,589,108	16,537	60,637	4,649,745	683,542	
1.3.086.05.040.01 - YBM.1255: DEMOLITION CLEARING	657,000	657,000	0	0	657,000	0	
1.3.086.05.040.02 - YBM.1255: SITE UTILITIES UTIL	7,163,278	7,162,276	0	0	7,162,276	1,002	
1.3.086.05.040.03 - YBM.1255: HAZARDOUS MATERIALS	2,629,439	2,531,607	0	53,642	2,585,249	44,190	73
1.3.086.05.040.04 - YBM.1255: ENVIRONMENTAL MITIGA	100,000	62,230	(20,768)	37,770	100,000	0	
1.3.086.05.040.06 - YBM.1255: PEDESTRIAN/BIKE	16,665	1	0	0	1	16,664	
1.3.086.05.040.07 - YBM.1255: AUTOMOBILE BUS ACCE	1,542,725	1,539,725	0	0	1,539,725	3,000	
1.3.086.05.040.08 - YBM.1255: TEMPORARY FACILITIES	15,564,753	15,190,647	2,035,000	33,919	15,224,566	340,187	
1.3.086.05.050.02 - YBM.1255: TRAFFIC SIGNALS AND	1,726,492	1,723,992	0	0	1,723,992	2,500	
1.3.086.05.050.03 - YBM.1255: TRACTION POWER SUPPL	3,708,425	2,736,474	0	0	2,736,474	971,951	
1.3.086.05.050.05 - YBM.1255: COMMUNICATIONS	1,241,096	1,155,645		49,025	1,204,670	36,426	
86 - YERBA BUENA MOSCONE STATION (YBM) CMODs	3,241,425	2,814,699	130,147	2,631	2,817,330	424,095	

Page 7 of 11

•			ACTUA	AL COSTS			
[A] Cost Account Description	[B]	[C]	[D]	[E]	[F]	[G]	COST
	March 2020	ppiop	pprop	CUDDENT	CUDDENT	VADIANCE	REPORT
	Budget (YOE)	PRIOR MONTH Total	PRIOR MONTH Monthly	CURRENT Monthly	CURRENT Total	VARIANCE (B - F)	NOTES
1.3.086.86.020.03 - CMOD:YBM.1255: UNDERGROUND STATION	(1,182,064)	(1,182,064)	0	0	(1,182,064)	0	-
1.3.086.86.020.07 - CMOD:YBM.1255: ELEVATORS ESCALATOR	210,055	210,055	41,659	0	210,055	0	
1.3.086.86.040.01 - CMOD:YBM.1255: DEMOLITION CLEARING	266,386	259,386	0	0	259,386	7,000	73
1.3.086.86.040.02 - CMOD:YBM.1255: SITE UTILITIES UTIL	3,570,282	3,156,124	88,488	2,631	3,158,755	411,527	, 5
1.3.086.86.040.03 - CMOD:YBM.1255: HAZARDOUS MATERIALS	150,828	150,828	00,400	2,031	150,828	11,527	
1.3.086.86.040.04 - CMOD:YBM.1255: ENVIRONMENTAL MITIGA	102,734	102,734	0	0	102,734	0	
1.3.086.86.040.06 - CMOD:YBM.1255: PEDESTRIAN/BIKE	35,489	29,921	0	0	29,921	5,568	
1.3.086.86.040.08 - CMOD:YBM.1255: TEMPORARY FACILITIES	87,715	87,715	0	0	87,715	5,500	
1.3.086.96.020.03 - YBM.1255: AC: ALLOC CONTING	1,758,576	07,713	0	0	07,715	1,758,576	74
87 - SURFACE TRACKWORK AND SYSTEMS -WORK PACKAGE 1256	139,989,000	116,782,760	7,685,716	2,605,440	119,388,200	20,600,800	7 -
1.3.087.09.010.02 - STS.1256: GUIDEWAY: AT-GRADE SEMI-EXCLUSIVE (A	2,860,000	2,855,000	0	0	2,855,000	5,000	
1.3.087.09.010.02 STS.1250: GUIDEWAY: UNDERGROUND CUT & CVR	9,257,731	8,558,625	174,650	0	8,558,625	699,106	
1.3.087.09.010.07 - STS.1256: GUIDEWAY: UNDERGROUN	16,723,552	15,715,872	232,424	118,733	15,834,605	888,947	
1.3.087.09.010.07 - \$15.1256: GOIDEWAT: GNDERGROOM	6,761,089	6,741,658	0	0	6,741,658	19,432	
1.3.087.09.010.12 - STS.1256: TRACK: SPECIAL	4,449,637	4,449,637	0	0	4,449,637	17,432	
1.3.087.09.020.01 - STS.1256: AT-GRADE STATION	7,602,857	6,053,338	46,091	154,711	6,208,049	1,394,808	
1.3.087.09.040.02 - STS.1256: SITE UTILITIES, UTILITY RELOCA	17,464,046	14,665,379	10,001	0	14,665,379	2,798,667	
1.3.087.09.040.02 - \$15.1250: SITE OTILITIES, OTILITI RELOCA	200,000	199,856	0	0	199,856	2,798,007	73
1.3.087.09.040.04 - STS.1256: ENVIRONMENTAL MITIGATION	50,000	49,000	0	0	49,000	1,000	73
1.3.087.09.040.07 - STS.1256: AUTOMOBILE BUS ACCE	2,116,925	2,116,924	0	0	2,116,924	1,000	73
1.3.087.09.040.08 - STS.1256: TEMPORARY FACILITIES	13,896,832	13,713,506	1,778,689	0	13,713,506	183,325	
1.3.087.09.050.01 - STS.1256: TRAIN CONTROL AND SIGNALS	27,543,451	24,149,398	5,179,756	2,018,461	26,167,859	1,375,592	
1.3.087.09.050.01 - \$15.1250: TRAFFIC SIGNALS AND	4,463,368	3,722,618	0,179,730	39,250	3,761,868	701,500	
1.3.087.09.050.03 - STS.1256: TRACTION POWER SUPPL	9,889,014	7,564,187	0	13,027	7,577,214	2,311,800	
1.3.087.09.050.03 - S13.1250: TRACTION FOWER SOFTE	6,099,675	2,534,572	121,527	173,354	2,707,926	3,391,749	
1.3.087.09.050.05 - STS.1256: COMMUNICATIONS	7,996,237	2,832,809	152,579	87,904	2,920,713	5,075,524	
1.3.087.09.050.03 - \$13.1250. COMMUNICATIONS 1.3.087.09.050.07 - \$T\$.1256: CENTRAL CONTROL	2,614,586	860,381	132,379	0	2,920,713 860,381	1,754,205	
87 - SURFACE TRACKWORK AND SYSTEMS (STS) CMODs	(14,581,253)	3,049,221	0	0	3,049,221	(17,630,474)	
1.3.087.89.040.02 - CMOD:STS.1256: SITE UTILITIES, UTILITY RELOCA	1,482,322	1,345,796	0	0	1,345,796	136,526	
·		, ,	0	0	· · ·	150,520	
1.3.087.89.040.03 - CMOD:STS.1256: HAZARDOUS MATERIALS 1.3.087.89.040.08 - CMOD:STS.1256: TEMPORARY FACILITIES	18,221 1,053,547	18,219 1,052,902	0	0	18,219 1,052,902	645	
1.3.087.89.050.01 - CMOD:STS.1250: TEMPORART FACILITIES	, , , , , , , , , , , , , , , , , , ,		0	0			
1.3.087.89.050.01 - CMOD:STS.1256: TRAIN CONTROL 1.3.087.89.050.02 - CMOD:STS.1256: TRAFFIC SIGNALS AND	(17,776,769)	13,304	0	0	13,304	(17,790,073)	
1.3.087.89.030.02 - CMOD:S1S.1256: TRAFFIC SIGNALS AND 1.3.087.99.020.01 - STS.1256: AC: ALLOC CONTING	242,427 1,544,543	220,000	0	0	220,000	22,427 1,544,543	7.5
88 - STATIONS CONTRACT 1300	2,435,063	992,638	6,026	25,044	1,017,682		75
1.3.088.06.080.04 - CN1300 CONSTRUCTION TRAILER [68CPT5441316.CPT;	80,000	772,038	0,020	23,044	1,017,082	1,417,381 80,000	
1.3.088.06.080.04 - CN1300 CONSTRUCTION TRAILER [08CF13441310.CF1]	1,430,594	354,818	-	0	354,818	1,075,776	
1.3.088.06.080.04 - MTA Communications - Business Liaison to support CN1300	420,000	231,775	6,026	25,044	256,819	163,181	
1.3.088.06.080.04 - IT-CN1300 Installation [68CPT5441319.CPT5441319]	448,371	365,410		25,044	365,410	82,961	
1.3.088.06.080.04 - 11-CN1300 Installation [68CP13441319.CP13441319] 1.3.088.06.080.04 - CN1300 Installation Mainteanance [68CPT5441320.CPT54413	25,000	303,410	0	0	303,410		
1.3.088.06.080.04 - CN1300 installation Mainteanance [68CP13441320.CP13441] 1.3.088.06.080.04 - DT Support - Stations [68CPT544135.CPT5441325]	25,000 31,098	40 625		Ü	40,635	25,000 (9,537)	
1.5.000.00.000.04 - D1 Support - Stations [08CP1544155.CP15441525]		40,635	0	I 0	40,635	(9,537)	<u> </u>

Page 8 of 11

-			ACTUA	L COSTS			Т
[A] Cost Account Description	[B] March 2020 Budget (YOE)	[C] PRIOR MONTH Total	[D] PRIOR MONTH Monthly	[E] CURRENT Monthly	[F] CURRENT Total	[G] VARIANCE (B - F)	COST REPORT NOTES
141 - CONSTRUCTION ADMINISTRATION	0	0	0	0	0	0	
1.3.141.97.080.04 - CONSTR.ADMIN:ALLOC CONTING	0	0			0	0	75a
142 - LEGAL/PERMITS	2,014,204	0	0	0	0	2,014,204	
1.3.142.01.080.06 - LGL.PRMTSF:LEGAL; PERMITS	2,014,204	0	0	0	0	2,014,204	
144 - STARTUP	8,300,329	0	0	0	0	8,300,329	
1.3.144.01.080.08 - STRT: STARTUP (SFMTA Transit)	6,941,907	0	0	0	0	6,941,907	
1.3.144.97.080.08 - STRTA: AC STARTUP ALLOC CONTIN	1,358,422	0			0	1,358,422	
151 - TEMPORARY LICENSE AGREEMENT	17,000	0	0	0	0	17,000	
1.3.151.01.080.06 - TEMP.LICPORARY LICENSE AGREEME	17,000	0	0	0	0	17,000	
170 - COMMUNICATIONS CONNECTIONS	10,599,579	578,743	321,963	545,170	1,123,913	9,475,666	
1.3.170.01.050.04 - COMM.CONNN:COMMUNICATION CONN	5,757,629	0	0	0	0	5,757,629	
1.3.170.01.050.05 - CSP Radio Design	641,950	256,780	0	385,170	641,950	0	
1.3.170.01.050.05 - CSP Radio Cable	377,788	321,963	321,963	0	321,963	55,825	
1.3.170.01.050.05 - CSP Radio Procurement	3,822,212	0	0	160,000	160,000	3,662,212	
181 - AON RISK INSURANCE CS 163	25,119,436	25,119,206	0	0	25,119,206	230	
1.3.181.01.040.08 - AON.CS163 AON RISK INS.	25,094,436	25,094,206	0	0	25,094,206	230	
1.3.181.01.080.03 - AON.CS171 AON RISK INS. STUDY	25,000	25,000	0	0	25,000	0	
191 - FARE COLLECTION CONTRACTOR	5,400,000	152,852	0	0	152,852	5,247,148	
1.3.191.01.050.06 - FARE.CONSUL:FARE COLLECTION	5,400,000	152,852	0	0	152,852	5,247,148	
192 - THALES T&S CENTRAL CONTROL	18,524,681	7,975,784	0	0	7,975,784	10,548,897	
1.3.192.01.050.01 - THALES T&S ATCS	487,972	106,179	0	0	106,179	381,793	
1.3.192.01.050.01 - CN1266-2 Advanced Train Control System (ATCS) - Impleme	14,611,285	4,957,994	0	0	4,957,994	9,653,291	
1.3.192.01.050.01 - CN1266-1 Advanced Train Control System (ATCS) - Equipme	3,425,424	2,911,610	0	0	2,911,610	513,814	
202 - JOC2-022.0	63,938	0	0	0	0	63,938	
1.3.202.01.040.02 - JOC2-022:15&22 POTHOLING UTIL1 LGHT FNDS	63,938	0	0	0	0	63,938	
203 - JOC2-029.0	53,317	0	0	0	0	53,317	
1.3.203.07.040.02 - JOC0292-029: RELOCATE VAULTS-S	53,317	0	0	0	0	53,317	
302 - PG&E	1,988,173	3,874,699	2,400	0	3,874,699	(1,886,526))
1.3.302.03.050.03 - PGE PERMANENT POWER UMS	(2,350,000)	0	0	0	0	(2,350,000))
1.3.302.03.050.03 - PGE POWER FEED UMS	2,959,826	1,305,477	2,400	0	1,305,477	1,654,349	
1.3.302.04.050.03 - PGE PERMANENT POWER CTS	(2,350,000)	0	0	0	0	(2,350,000))
1.3.302.04.050.03 - PGE POWER FEED CTS	2,959,826	0	0	0	0	2,959,826	
1.3.302.05.050.03 - PGE PERMANENT POWER YBM	(2,368,540)	0	0	0	0	(2,368,540))
1.3.302.05.050.03 - PGE POWER FEED YBM	3,125,222	2,569,222	0	0	2,569,222	556,000	
1.3.302.09.050.03 - PGE POWER FEED STS	11,839	0	0	0	0	11,839	
331 - BAY AREA RAPID TRANSIT (BART)	951,356	471,063	0	0	471,063	480,293	
1.3.331.01.080.04 - CM:SFMTA LABOR-ENG SVCS-IRP/BART/SF	50,000	33,152	0	0	33,152	16,848	

-	ACTUAL COSTS						
[A] Cost Account Description	[B] March 2020	[C]	[D]	[E]	[F]	[G]	COST
	Budget (YOE)	PRIOR MONTH Total	PRIOR MONTH Monthly	CURRENT Monthly	CURRENT Total	VARIANCE (B - F)	REPORT NOTES
1.3.331.01.080.06 - CM: BAY AREA RAPID TRANSIT (BART) [122A]	901,356	437,911	0	0	437,911	463,445	
333 - AMERICAN PUBLIC TRANSP. ASSOCIATION (APTA) CS-APTA	146,500	62,112	0	0	62,112	84,388	
1.3.333.01.080.03 - APTA:APTA - IRP [2G]	46,500	31,054	0	0	31,054	15,446	
1.3.333.01.080.03 - APTA:APTA - IRP [2C]	100,000	31,058	0	0	31,058	68,942	
334 - BART FARE COLLECTION SYSTEM	700,000	475,136	0	0	475,136	224,864	
1.3.334.01.050.06 - BART:BART FARE COLLECTION EQP	700,000	475,136	0	0	475,136	224,864	
401 - ECONOMIC AND WORKFORCE DEVELOPMENT (EWD)	17,600	17,600	0	0	17,600	0	
1.3.401.01.080.04 - EWD: MAYORS OFFICE ECON DEV	17,600	17,600	0	0	17,600	0	
402 - DEPARTMENT OF TECHNOLOGY	242,371	250,534	0	0	250,534	(8,163)	
1.3.402.07.050.04 - DT:1UTL:COMM. CONNECTIONS	166,756	179,179	0	0	179,179	(12,423)	
1.3.402.08.050.04 - DT:2UTL:COMM.CONNECTIONS	75,615	71,354	0	0	71,354	4,261	
404 - DEPARTMENT OF BUILDING INSPECTION (DBI)	1,204,081	1,204,081	0	0	1,204,081	0	
1.3.404.01.080.06 - DPT OF BUILDING INSPECTION	1,204,081	1,204,081	0	0	1,204,081	0	
491 - FORM B - REIMBURSEMENT	(12,227,954)	0	0	0	0	(12,227,954)	
1.3.491.02.040.02 - FORMB - CONTRACT 1252 UTILITY REIMBUR	(254,050)	0	0	0	0	(254,050)	76
1.3.491.03.040.02 - FORMB - UMS:CONTRACT 1300 UTILITY REIMBURSEN	(528,370)	0	0	0	0	(528,370)	77
1.3.491.04.040.02 - FORMB - CTS:CONTRACT 1300 UTILITY REIMBURSEM	(451,703)	0	0	0	0	(451,703)	78
1.3.491.05.040.02 - FORMB - YBM:CONTRACT 1300 UTILITY REIMBURSEN	(100,000)	0	0	0	0	(100,000)	79
1.3.491.06.040.02 - FORMB - CONTRACT 1300 UTILITY REIMBUR	0	0	0	0	0	0	80
1.3.491.07.040.02 - FORMB - CONTRACT 1250 UTILITY REIMBUR	(2,275,419)	0	0	0	0	(2,275,419)	81
1.3.491.08.040.02 - FORMB - CONTRACT 1251 UTILITY REIMBUR	(7,618,412)	0	0	0	0	(7,618,412)	82
1.3.491.09.040.02 - FORMB - STS:CONTRACT 1300 UTILITY REIMBURSEM	(1,000,000)	0	0	0	0	(1,000,000)	83
TOTAL CONSTRUCTION PHASE	1,360,858,865	1,306,266,014	20,720,185	9,001,968	1,315,267,982	44,821,312	
1.4.091.01.070.01 - LRVS: LIGHT RAIL VEHICLES RFP [34B]	1,324,123	1,319,773	0	0	1,319,773	4,350	
1.4.091.01.070.01 - LRVS: LIGHT RAIL VEHICLES PROJECT MGT [68E]	828,009	828,009	0	0	828,009	0	
1.4.091.01.070.01 - LRVS: LRV PROCUREMENT ODC	25,000	0	0	0	0	25,000	
1.4.091.01.070.01 - LRVS: LRV PROCUREMENT	14,622,868	9,781,465	0	0	9,781,465	4,841,403	
TOTAL VEHICLES	16,800,000	11,929,247	0	0	11,929,247	4,870,753	
1.5.015.01.060.01 - RE: EASEMENT ACQUISIT	400,000	322,939	0	0	322,939	77,061	
1.5.015.01.060.01 - RE: REAL EST SITE ACQ	15,955,138	14,224,616	0	0	14,224,616	1,730,522	
1.5.015.01.060.01 - RE: REAL ESTATE	766,272	766,272	0	0	766,272	0	
1.5.015.01.060.01 - RE: REC & PARK MOU	6,987,624	6,987,624	0	0	6,987,624	0	
1.5.015.01.060.01 - RE:-DEPT OF TRANSPOR	2,686,000	2,686,000	0	0	2,686,000	0	
1.5.015.01.060.01 - RE:-LICENSES FEES	400,000	381,311	0	0	381,311	18,689	
1.5.023.01.060.01 - ATTY:REAL ES	2,764,872	2,764,872	0	0	2,764,872	0	
1.5.101.01.060.02 - RES.RELO: RELOCATION COST	1,275,200	1,289,701	0	0	1,289,701	(14,501)	
1.5.102.01.060.02 - COMM.RELO-RELOC COMMERCIAL	905,311	1,119,729	0	0	1,119,729	(214,418)	
TOTAL ROW, LAND, EXISTING IMPROVEMENTS	32,140,418	30,543,065	0	0	30,543,065	1,597,353	
90 - CONTINGENCY	24,195,114	0	0	0	0	24,195,114	

			ACTUA				
[A] Cost Account Description	[B] March 2020 Budget (YOE)	[C] PRIOR MONTH Total	[D] PRIOR MONTH Monthly	[E] CURRENT Monthly	[F] CURRENT Total	[G] VARIANCE (B - F)	COST REPORT NOTES
1.7.500.91.090.00 - UNALLOCATED CONTINGENCY	6,882,669					6,882,669	
TOTAL ALLOCATED CONTINGENCY	17,312,445					17,312,445	<u> </u>
TOTAL PROJECT COST	1,578,300,000	1,509,231,338	20,720,185	9,003,486	1,518,234,824	59,295,605	



7.1 P	rogram Project Budget
1	The Central Subway Project (CSP) (SFMTA Capital Program CPT 544) is defined in the FTA-SFMTA October 2012 Full Funding Grant Agreement with a budget of \$1.578 billion.
2	The TBM Retrieval Shaft Relocation (SFMTA Capital Program CPT 690) is one of four capital projects that is related to CSP. These projects are reported for background information as needed outside of the main body of the Project Monthly Progress Report.
3	The Chinatown Plaza (CPT 718) is for Chinatown Station enhancement capital project. The project has funding outside of the Central Subway Project. The construction is carried out in Contract 1300 Contract Modifications.
4	CPT 665 is a Real Estate project to relocation in compliance with California regulations for business relocations but outside of the Central Subway Project as defined by the FTA FFGA.
5	CPT 705 is an SFMTA capital improvement between the Agency and community stakeholders outside of the Central Subway Project.
6	Utility company reimbursements (Form B) result in funds received for work carried out on behalf of utilities concurrent to CSP work to achieve efficiencies.
7	PG&E Power Feed reimbursement funds are the refunds from PG&E when completion of Stations construction and switch to permanent power.
8	BART Elevator funds are reimbursements for work carried out on behalf of BART to install BART Powell Street Station elevator.
9	The Tutor Perini - CAD Files funds are the result of payments by the contractor for project documentation not included in the contract.
10	SFPUC Sewer Main funds are reimbursements for work carried out on behalf of San Francisco PUC (includes 10% construction contingency).
11	Traffic Effectiveness Project funded Contract Modification #40 for Culvert, Street & Sidewalk Restoration in North Beach are reimbursements for work carried out in Contract 1252 on behalf of SFMTA SSD.
12	SFPUC 24" Water Main funds are reimbursements for work carried out in Contract 1252 Contract Modification #41 on behalf of San Francisco PUC (includes construction management cost).
13	SFPUC North Beach 24" Water Main Additional Work funds are reimbursements for work carried out in Contract 1252 Contract Modification #48 on behalf of San Francisco PUC (includes construction management cost).
14	CN1300 Contract Modification #6 is funded by Chinatown Plaza (CPT 718) project.
15	Traffic Effectiveness Project funded Contract Modification #51 for support for North Beach Restoration, OCS and Streetlighting which are reimbursements for work carried out in Contract 1252.
16	Public Works' funds are for reimbursements for work carried out on behalf of Public Works MOU for Water Line above YBM Station.
17	SFWD funded Contract Modification #60 for 8' water line at the intersection of Fourth and Jessie Street which are reimbursements for work carried out in Contract 1252.
17a	The Chinatown Plaza (CPT 718) is used for Chinatown Station enhancement. The project has funding outside of the Central Subway Project. The construction is carried out in Contract 1300 Contract Modifications. CMOD#123 is being partially funded by CPT718 funding.



7.4 (Contingency Management Trend Report
18	In Oct 2014 Report, updated Contract 1250 contract cost to segregate contract amount and contract modification amount. Note that September 2013 Supplemental Authorized Contingency "column f" did not include completed contract.
19	In Oct 2014 Report, updated Contract 1251 contract cost to segregate contract amount and contract modification amount. Note that September 2013 Supplemental Authorized Contingency "column f" did not include completed contract.
20	Contract 1252 Original Contract Value "column a" and Original Contingency "column f" did not match September 2013 Supplemental due to Supplemental were used the revised value to reflect Contract Modifications #3-#18. Reduced Contract 1252 contingency to reflect CMod #20 for retrieval shaft relocation cost \$5.15M funded by CPT690, CMod #40 for Culvert, Street & Sidewalk Restoration cost \$694,651 funded by Traffic Effectiveness Project (TEP), and CMod #41 for install 24" Water Main in North Beach cost \$328,860 funded by SFPUC. In August 2015 report, release \$15M CN1252 Tunnel assigned contingency to program unallocated contingency. In March 2106 report, reduced Contract 1252 contingency by \$377,435 cost to reflect certification of five CMODS. CMod#49, #52 and #53 total \$221,967 are funded by CPS. CMod#51 Support for North Beach Restoration, OCS and Streetlighting cost of \$155,468 is being funded by TEP. Released \$155,468 CN1252 allocated contingency to program's unallocated contingency. In May 2016 report, reduced Contract 1252 contingency by \$185,913 cost to reflect certification of two CMODS. In July 2016 report, increased Contract 1252 contingency by \$15,259 cost to reflect certification of one CMOD. In October 2016 report, increased Contract 1252 contingency by \$319,658 to reflect certification of three credit CMODs. In March 2018 report, increased Contract 1252 contingency by \$131,715 cost to reflect certification of two CMODS.
21	BART Elevator scope and SFPUC Sewer Main scope is in Contract 1300; effort will be funded by BART. In January 2015 Report, corrected Station Contract value to match awarded amount. In March 2019, \$18,036,709 was taken out of original contract of \$879,676,400 due to ATCS no longer being done by Tutor hence new revised budget of \$861,639,691. In August 2019, used new methodology to report on the potential changes to our contract cost. See backup via SCC codes. The budget number in cell m14 has also been updated to reflect the true cost.
22	In March 2016 Report, lowered Contract 1300 Stations CTS contingency by \$75,000 because Contract Modification #6 was funded by Project CPT718. In Nov 2016 report, reversed moving contingency.
23	In December 2017 Report, \$1,060,000 Job Readiness Budget is shown as an approved change in Column "b". In March 2019 report, \$18,036,709 taken out of Tutor contract (STS package) and put into unallocated contingency. We then used the same amount from unallocated contingency, \$18,036,709 and moved to its own line for the ATCS (advanced train control system) contract. As of March 2019, Tutor has not given us credit for the \$18,036,709 that is still sitting on the STS AL-14 bid item. That bid item should not be \$25M but instead be \$7,054,078 to reflect amount we have previously paid out. We will continue to monitor the STS-AL bid item to make sure Tutor corrects the amount. In August 2019, we are showing the \$4,841,950 from unallocated program contingency being moved to SCC 50 Systems category.



24	In December 2017 Report, there is a change in Column "f" and Column "h" to reflect reporting to include CN1250 and CN1251. Prior
	to this, Column "f" and Column "h" reporting excluded CN1250 and CN1251. In April 2015 report, real estate budget stated in RAMP Rev5 is \$36.7M, including \$1M contingency. The cost workbook ROW & contingency budget reflects this with \$36,511,799 and \$1,000,000 respectively. Revised cost book ROW budget & contingency to be \$37,511,799. The \$4,265,478 Caltrans lease savings is allocated to ROW allocated contingency. In February 2017, released \$5,265,478 from completed phase Real Estate assigned contingency to program unallocated contingency.
25	
	In Dec 2014 Report, redistributed LRV budget to reflect recent firm bid cost per vehicle (\$3,327,250/unit) from vehicle procurement
	contract award. (SFMTA Board meeting 15JUL14, calendar item #11). Vehicle line item total budget remains unchanged, redistributed fund by reducing base amount to \$13,309,000, column "c" and increased allocated contingency column "h", by same
	amount. In Dec 2018 Report, increased LRV budget by \$3,491,000 to reflect final costs of vehicles (\$4,200,000/unit) for vehicle
	procurement contract to \$16,800,000. Reduced LRV contract and transferred the \$9,585,653 from LRV contingency to
26	unprogrammed contingency.
	In July 2018 Report, increased SCC 80 Professional Services category budget by \$2,263,498 due to additional costs related to
	CN1300 stations; cost was transferred from program unallocated contingency. In August 2019 report, we are realigned and adjusted
26a	the allocated contingency for Professional Services and moved to approved changes column.
27	In Oct 2014 Report, made two corrections: i) revised Professional Services, Original Contract Value "column a" from \$310,518,041 to \$310,618,041, ii) revised Original Cogency. "column f" unallocated contingency from \$3,883,481 to \$3,845,945. In April 2015 report, used \$500K program contingency for CS-175 Bayland Soil Process contract. In August 2015 Report, added \$15M from Contract 1252. In March 2016 Report, the \$155,468 costs funded by other project offset credits added to program's unallocated contingency. In August 2016 Report, used \$15M to UMS contingency and \$5M to CTS contingency. In February 2017, increased \$5,265,478 from real estate contingency to program unallocated contingency and used \$1M for CN1300 Job Readiness Program contract. In July 2018 report, used \$2,263,498 to increase SCC 80 Professional Services category regarding matters related to stations from program unallocated contingency. In August 2019 report, used \$4,841,950 to increased SCC 50 Systems category regarding matters related to CSP Radio from program unallocated contingency.
	The total Central Subway Project budget of \$1.578 billion, based on the October 2012 FFGA with the FTA, is the primary MPR
28	report reference.
	Estimate at Completion is shown at Column "e".
30	Estimate at Completion vs. Budget variance is shown at Column "k".
7.5 C	ontract Modification/Trend Log - Contract 1300 Stations
31	Reported all trend cost for Contractor Change Order Requests and Proposed Contract Change and applied probability to forecasted trends. In April 2016 Report, reviewed probability formula and adjusted cost. In May 2017, updated probability formula and adjusted cost.



7.6 B	udget Revisions: Report Sorted by Construction Packages
32	In Dec 2014 Report, reduced CN1252 allocated contingency by \$28K to execute Contract Modification #46, see Report 7.5 Detail Contingency Usage Report. In August 2015 report, release \$15M CN1252 Tunnel assigned contingency to program unallocated contingency. In March 2016 report, five contract modifications certified totaling \$377,435 of which \$155,468 is using another source of funding. Released \$155,648 from CN1252 Tunnel assigned contingency to program unallocated contingency. In May 2016 Report, reduced CN1252 allocated contingency by \$186K to execute Contract Modification #54 and #55, see Report 7.5 Detail Contingency Usage Report. In October 2016 Report, increased CN1252 allocated contingency by \$319,658 to execute three contract modifications (#57, #58 and #59), see Report 7.5 Detail Contingency Usage Report. In March 2018 Report, increased CN1252 allocated contingency by \$131,715 to execute two contract modifications (#61 and #62), see Report 7.5 Detail Contingency Usage Report. In December 2018 Report, released CN1252 allocated contingency of \$966,431 to program unallocated contingency.
33	In February 2017 report, initiated budget from program unallocated contingencies for CN1300 Job Readiness Program budget was part of CN1300 base value, a deduction contract modification will lower CN1300 contract value.
	In April 2015, initiated budget from program unallocated contingencies for CS-175 Bayland Soil Process contract, refer to Note 20.
34	
34a	In March 2019, initiated transfer due to budget being withdrawn from Tutor contract (STS package) to fund the Advanced Train Control System contract amount of \$18,036,709. CN1266-2 Advanced Train Control System (ATCS) Implementation for \$14,611,285 and CN1266-1 Advanced Train Control System (ATCS) Equipment for \$3,425,424. In December 2018, initiated budget from program unallocated contingencies for AON Risk Insurance, refer to Note 20.
246	in becomber 2016, initiated budget from program unanocated contingencies for ACIV Nisk insurance, force to Note 20.
34b 35	In February 2017, released completed phase real estate assigned contingency \$5,265,478 to program unallocated contingency.
36	In Dec 2014 Report, redistributed LRV budget to reflect recent firm bid cost per vehicle (\$3,327,250/unit) from vehicle procurement contract award. (SFMTA Board meeting 15JUL14, calendar item #11). Vehicle line item total budget remains unchanged, redistributed fund by reducing base amount to \$13,309,000 and increased allocated contingency by same amount. In December 2018 Report, adjusted budget from \$13,309,000 to \$16,800,000 from allocated contingency. Took the remaining allocated contingency of \$9,585,653 and moved it to program unallocated contingency.
36a	In August 2019 Report, utilized the contingency of \$16,862,657 from 80.03 Project Management budget and 80.04 Construction Management budget and redistributed funds to align with AECOM budget to reflect true costs plus additional \$12,000,000 in 2019 annual work plan.



37

38

39

Connecting people. Connecting communities.

In October 2016 report, 1252 program contingency increased by \$319,658 due to execution of three contract modifications as credit offsets. In November 2016 report, took away \$75,000 funding from program's unallocated contingency and moved to CTS allocated contingency. In February 2017 report, initiated budget from program unallocated contingencies for CN1300 Job Readiness Program budget was part of CN1300 base value, a deduction contract modification will lower CN1300 contract value. Also released \$5,265,478 assigned real estate contingency to program unallocated contingency. In June 2017, initiated budget from Contract 1251's contract value (true final administrative close out cost) to program unallocated contingency, a deduction contract modification that lowered CN1251's contract value by \$125,501. In March 2018 report, 1252 program contingency increased by \$131,715 due to execution of two contract modifications as credit offsets. In July 2018, increased SCC category Professional Services in 80.04 Construction Management by \$2,263,498 by reducing program unallocated contingency. In August 2019, increased SCC category Other Construction in 50.05 CSP Radio by \$4,841,950 by reducing program unallocated contingency.

In April 2015 report, program contingency decreased by \$500,000. In August 2015 report, release \$15M CN1252 Tunnel assigned contingency to program unallocated contingency. In March 2016 report, released \$155,468 from Contract 1252 Tunnel assigned contingency and \$75,000 from Contract 1300 Stations assigned contingency totaling \$230,956. In August 2016, released a total of \$20M unassigned contingency to assigned contingency; \$15M to CN1300 UMS station and \$5M to CTS station. In February 2017 report, initiated budget from program unallocated contingencies for CN1300 Job Readiness Program. CN1300 Job Readiness Program budget was part of CN1300 base value, a deduction contract modification will lower CN1300 contract value. Also released \$5,265,478 assigned real estate contingency to program unallocated contingency. In July 2017, increased program unallocated contingency by \$125,501 due to CN1251's revised contract value. In July 2018, reduced program unallocated contingency by \$2,263,498 to fund additional costs for SCC category Professional Services in 80.04 Construction Managment. In December 2018, reallocated CN1252 budget of 2,402,247 (due to closeout cmod reduction of 1,435,816 and contingency release of 966,430) and LRV budget contingency of 9,585,653 and released a total of 11,987,900 to unprogrammed contingency. In August 2019, reducted program contingency by \$4,841,950 to fund additional costs for SCC category Other Construction in 50.05 to fund CSP Radio related services.

7.7 Budget Expenditures by SCC Codes

In March 2017, added new columns for "Supplemental 2013 Budget" and "Remaining Budget". In April, added new column for "Contingency". In May 2017, added new column for "Report Note". In May 2017, breakdown the combined SCC codes 10 to 50 into individual row for 10, 20, 40, 50 categories. Assigned SCC code to all CN1300 potential changes. Contract 1300 Station assigned contingency SCC are 20.01 and 20.03. The budget transfer is using assigned contingency to process contract modifications. In June 2017, adjusted and realigned SCC codes. In July 2018, the budget transfer is using SCC 90 program unallocated contingency to process an increase in budget for category SCC 80.03-90.04 PM For Design & Construction. In March 2019, added \$18,036,709 from taking out the ATCS from Tutor contract. The budget transfer was used to create a stand alone line for ATCS work in 50.01 under Thales.

7.9 Detail Monthly Expenditure Report

Phase 1 Preliminary Engineering

In February 2017, line item budget was adjusted to line-up expenditures.

Famis cost for Preliminary Engineering (PE) is \$48,210,903.71. Cost Report for Preliminary Engineering (PE) is \$46,542,060. Some Design cost reported in Famis were moved to Design Phase.



Phase	2 Design Phase
	Famis cost adjustment to transfer Project Management cost from July 2013 to Phase 3 Construction Phase.
	Famis Phase 1 PE Index Code: 357906.CPT5441112 cost is \$10,222,939
42	\$8,949,300 is reported in Cost Report Phase 1 PE and the balance of \$1,273,639 is reported in Phase 2 Design.
	1.2.021.01.080.03 - FD:CTYCO-ARTS COMMISSION [357909ART001.CPT5441227]:
	FAMIS: \$1,425,167
	Cost Report: \$1,425,167 cost is reported in Phase 2 Design, 1.2.021.01.080.03
	Cost Transfer: Remaining cost is reported in Phase 3 Construction, 1.3.021.01.080.03 - ARTS:CTYCO-ARTS COMMISSION
43	[357909ART001.CPT5441227]
	In December 2016 Report, Central Subway Project has re-activated CSA Audit Work Order to perform overhead audit for three
	consultant forms.
	1.2.055.01.080.02 - FD:ODCs - 651 BRANNAN STREET [35CPT5441241.CPT5441241]:
	FAMIS: \$2,294,910
	Cost Report: \$2,294,910 1.2.055.01.080.02
	Cost Transfer: Future costs to be allocated to 1.3.055.01.080.02 - FD:ODCs - 651 BRANNAN STREET
45	[35CPT5441241.CPT5441241]
	1.2.063.01.080.03 - AECOM.CS149 OM-EPC JV CS149-PM [68CPT544133D.CPT544133D]:
	FAMIS: \$4,698,167
	Cost Report: \$4,698,167 on 1.2.063.01.080.03
46	Cost Transfer: Future costs to 1.3.063.01.080.03 - AECOM.CS149 OM-EPC JV CS149-PM [68CPT544133D.CPT544133D]
47	AVA Cost \$395,204 is reported in Phase 2 Final Design 1.2.066.01.080.03
48	In January 2017 Report, remove variance amount of (\$920,555) that was incorrectly reported in August 2016.
	1.2.071.01.080.02 - FD:FINAL DESIGN-DP1 [35CPT5441232.CPT5441232]:
	FAMIS: \$5,608,147
	Cost Report: \$5,469,336
49	Cost Transfer: \$138,811 to 1.3.071.01.080.04 - FD:FINAL DESIGN-DP1 [35CPT5441232.CPT5441232]
	1.2.072.01.080.02 - FD:FINAL DESIGN-DP2 [35CPT5441233.CPT5441233]:
	FAMIS: \$26,268,511
	COST REPORT: \$26,220,609
50	COST TRANSFER: \$47,902 to 1.3.072.01.080.04 - FD:FINAL DESIGN-DP2 [35CPT5441233.CPT5441233]
	1.2.073.01.080.02 - FD:FINAL DESIGN-DP3 [35CPT5441236.CPT5441236]:
	FAMIS: \$11,502,372
	COST REPORT: \$11,432,312
	COST TRANSFER: \$70,060 to 1.3.073.01.080.04 - CM: DP3 [35CPT5441236.CPT5441236]
Phase	3 Construction Phase
	1.3.021.01.080.03 - ARTS:CTYCO-ARTS COMMISSION [357909ART001.CPT5441227]:
	FAMIS: \$1,525,982
_	Cost Report: \$1,425,167 1.2.021.01.080.03
52	Cost Transfer: any future costs to 1.3.021.01.080.03



53	In January 2017 Report, revised SCC Code from 1.2.032.02.080.02 -1424J-BOE LABOR [PWE1X5MPFUNA.CPT544112B112] to 1.3.032.06.080.04 to correct incorrect SCC assignment for DPW support to construction phase.
54	In January 2017 Report, revised SCC Code from 1.2.032.02.080.02 -1424J-BOE LABOR [PWE1X5MPFUNA.CPT544112C112] to 1.3.032.06.080.04 to correct incorrect SCC assignment for DPW support to construction phase.
55	In January 2017 Report, revised SCC Code from 1.2.032.02.080.02 -1424J-BOE LABOR [PWE1X5MPFUNA.CPT544112D112] to 1.3.032.06.080.04 to correct incorrect SCC assignment for DPW support to construction phase.
	In January 2017 Report, revised SCC Code from 1.2.032.02.080.02 -1424J-BOE LABOR [PWE1X5MPFUNA.CPT544112E112] to 1.3.032.06.080.04 to correct incorrect SCC assignment for DPW support to construction phase.
57	In January 2017 Report, revised SCC Code from 1.2.032.02.080.02 -1424J-BOE LABOR [PWE1X5MPFUNA.CPT544112F112] to 1.3.032.06.080.04 to correct incorrect SCC assignment for DPW support to construction phase.
58	In January 2017 Report, revised SCC Code from 1.2.032.02.080.02 -1424J-BOE LABOR [PWE1X5MPFUNA.CPT544112G112] to 1.3.032.06.080.04 to correct incorrect SCC assignment for DPW support to construction phase.
	1.3.055.01.080.02 - FD:ODCs - 651 BRANNAN STREET [35CPT5441241.CPT5441241]: FAMIS: \$2,294,910 Cost Report: \$2,294,910 1.2.055.01.080.02 - FD:ODCs - 651 BRANNAN STREET [35CPT5441241.CPT5441241]
	Cost Transfer: Future costs to be allocated to 1.3.055.01.080.02
	1.3.063.01.080.03 - AECOM.CS149 OM-EPC JV CS149-PM [68CPT544133D.CPT544133D]: FAMIS: \$4,698,167 Cost Report: \$4,698,167 on 1.2.063.01.080.03
	Cost Transfer: Future costs to 1.3.063.01.080.03 - AECOM.CS149 OM-EPC JV CS149-PM [68CPT544133D.CPT544133D]
61	In February 2017, transferred \$1,060,000 from programs unallocated contingency to initiate CN1300 JOB READINESS contracts, (cost account code 1.3.064.06.040.08). A deductive Construction Modification to CN1300 will process.
	Used \$500K program contingency for CS-175 Bayland Soil Process contract. Refer to Report Notes #20. 1.3.071.01.080.04 - FD:FINAL DESIGN-DP1 [35CPT5441232.CPT5441232]: FAMIS: \$5,608,147 Cost Report: \$5,469,336
63	Cost Transfer: \$138,811 to 1.3.071.01.080.04 - FD:FINAL DESIGN-DP1 [35CPT5441232.CPT5441232]
	1.3.072.01.080.04 - FD:FINAL DESIGN-DP2 [35CPT5441233.CPT5441233]: FAMIS: \$26,268,511 COST REPORT: \$26,220,609 COST TRANSFER: \$47,902 to 1.3.072.01.080.04 - FD:FINAL DESIGN-DP2 [35CPT5441233.CPT5441233]
65	Contract 1251 Final cost is \$20,794,582.



	In March 2016, July 2016 and October 2016,	contract	1252 modifications budget and actuals	have been realigned and adjusted to
66	reflect actuals costs.			

In March 2016, July 2016 and October 2016, contract 1252 modifications budget and actuals have been realigned and adjusted to reflect actuals costs.

68 Revised Contract 1252 allocated contingency SCC code from 040.08 to 010.07.

In July 2015 Report, used Contract 1300 Contractor schedule to report budget and actual cost. The Standard Cost Categories (SCC) allocation changed from previous reports. In August 2015 Report, adjusted some of Contract 1300 Contractor SCC assignment to match most of previous SCC assignment. In March 2016, \$75,000 Cmod#6 subtracted from CN1300 Stations contingency (using CPT718 funding) and transferred to Program contingency; this lead to the total CN1300 Station budget being followered.

- 70 Revised Contract 1300/UMS allocated contingency SCC code from 040.08 to 020.03.
- 71 In March 2016 Report, reduced Contract 1252 contingency by \$377,435 cost to reflect certification of five CMODS.
- 72 Revised Contract 1300/CTS allocated contingency SCC code from 040.08 to 020.03.
- 73 Negative Current or Prior Monthly expenditure is due to replenish allowance expenses by approved Contract Modifications.
- 74 Revised Contract 1300/YBM allocated contingency SCC code from 040.08 to 020.03.
- 75 Revised Contract 1300/STS allocated contingency SCC code from 040.08 to 020.01.

In August 2019 Report, reallocated and aligned SCC 80 Professional Services category budget by \$2,956,812 due to additional costs; cost was transferred from construction management allocated contingency.

- 76 Revised Form B Reimbursements SCC code from 900.01 to 040.02
- 77 Revised Form B Reimbursements SCC code from 900.01 to 040.02
- 78 Revised Form B Reimbursements SCC code from 900.01 to 040.02
- 79 Revised Form B Reimbursements SCC code from 900.01 to 040.02
- 80 Revised Form B Reimbursements SCC code from 900.01 to 040.02
- 81 Revised Form B Reimbursements SCC code from 900.01 to 040.02
- 82 Revised Form B Reimbursements SCC code from 900.01 to 040.02
- 83 Revised Form B Reimbursements SCC code from 900.01 to 040.02

Increase Program contingency \$1,023,508. Refer to Report Notes #11 and #12. In April 2015 report, program contingency decreased by \$500,000. Refer to Report Notes #20. In August 2015 report, release \$15M CN1252 Tunnel assigned contingency to program unallocated contingency. In March 2016 report, program unallocated contingency increased by \$230,468. In August 2016, released \$20M to CN1300 Construction assigned contingency from program unallocated contingency. In February 2017, used \$1,060,000 for CN1300 Job Readiness Program from unallocated contingency, refer to Note 30. Also, released \$5,265,478 assigned real estate contingency to program unallocated contingency, refer to Note 27. In July 2018 report, used \$2,263,498 to fund SCC 80 Professional Services category regarding matters related to stations from program unallocated contingency. In December 2018, moved \$11,987,900 from CN1252 and LRV contingency to program unallocated contingency. In March 2019, added \$18,036,709 from taking out the ATCS from Tutor contract. The budget transfer was used to create a stand alone line for ATCS work in 50.01 under Thales. In August 2019, used \$4,841,950 from program unallocated contingency to create CSP Radio Design, CSP Radio Cable, and CSP Radio Procurement in SCC 50 Systems category. Waiting for a contract modification to readjust the borrowed contingency from unprogramed contingency.

84



Appendix B DETAIL SCHEDULE REPORTS

SCHEDULE HIGHLIGHTS

The Master Project Schedule (MPS) below includes progress through March 2020. The March 2020 Schedule Update submittal from Contract 1300 Contractor was not submitted as the CN1300 Contractor has not provided the updated corrections to their June 2017, through July 2018 Schedule Updates. The Contract 1300 schedule represented in this report is based on the SFMTA March 2020 Schedule Update.

The MPS shows a forecast Revenue Service Date of Summer 2021 on 16 September 2021, based on the overall schedule and the current project conditions. The project continues to evaluate this date with potential impact from COVID 19.

Currently we are experiencing day-to-day delays caused by TPC's electrical work in the tunnel impacted by lack of resources and extended approvals of contract modifications related to Radio and Train Control Systems. These issues have impacted TPC's Substantial Completion date, we have mitigated the delay by accelerating rail activation activities. TPC and SFTMA are working to reach scope and cost agreements for these contract modifications as TPC refuses to commence work without an approved Contract Modification. The controlling critical (longest) path of the MPS runs through the electrical activities within the tunnel which are impacting the TPC's Startup and Testing and subsequently the rail activation process. The latest schedule shows the longest path running through the Surface, Tracks and Systems (STS).

SFMTA continues to meet with Contractor to discuss all schedule concerns and comments. TPC has not been able to correctly staff the project which could potentially delay the project. In order to achieve the Baseline work productivity, TPC needs to increase the number of crews assigned to electrical work, allowing concurrent work within the tunnel and stations in order to make this completion date possible. It also requires that the front end portion of ATCS Startup and Testing is performed concurrently with TPC's Startup and Testing followed by ATCS software testing in coordination with SFMTA Operations.

Contract 1300 Contractor submitted fifty-four (54) Schedule Updates from December 2014 to July 2019. SFMTA rejected twenty-eight (28) Schedule Updates from January 2016 to April 2016 and June 2016 to July 2018 due to multiple and repetitive issues that vary from incorrect working sequences to unrealistic forecasted completion dates to artificially steering the schedule longest path through certain portions of the project. SFMTA approved as noted December 2014 through December 2015, and May 2016 Schedule Updates. Contractor has been directed to provide a Revised Schedule as required by the overall settlement agreement to maintain the forecasted project completion.

Contract 1300 - WP1253 UMS / WP1254R CTS / WP1255 YBM / WP1256 STS:

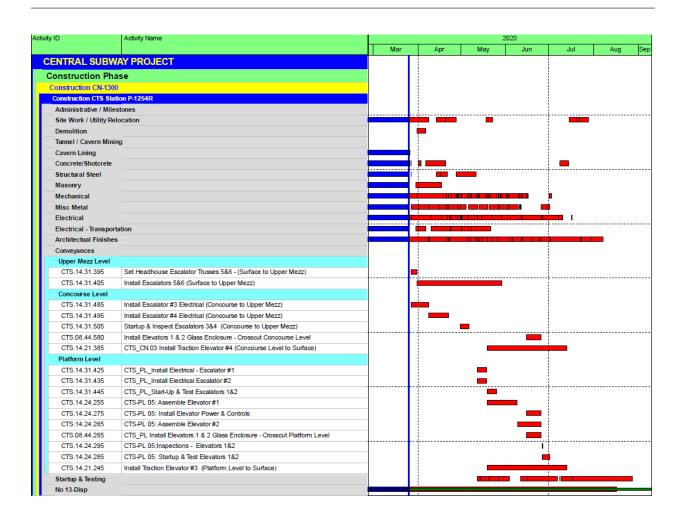
The Contractor, Tutor Perini Corporation's (TPC) baseline schedule is incorporated into the master program schedule. The preliminary SFMTA Contract 1300 March 2020 schedule is used within the March Report. The SFMTA Contract 1300 March 2020 schedule is based on the approved baseline schedule logic with adjustments made as mentioned above. The SFMTA will continue to use the SFMTA Contract 1300 schedule update as a forecasting tool going forward until the Contract 1300 Contractor submits an acceptable schedule that addresses all SFMTA's scheduling concerns.

Work Package P-1254R (CTS) has performed the following work this month:

- Continued installing Stair 5
- Continue installing electrical panels and pulling service wires at Equipment Room at Under platform level
- Completed installing Traction Power Equipment at Platform level
- Continued installing overhead conduit at Main Electrical and Traction Power rooms at Headhouse Platform level
- Begin pulling service wires at Main Electrical and Traction Power rooms at Headhouse Platform level
- Begin constructing structural steel for Elevators 1 & 1 at Platform and Concourse levels
- Completed installing GFRC panels at North Platform Caverns
- Completed installing Escalator 3 & 4 at Headhouse Concourse level
- Continue installing storm, sewer, water piping, and fire sprinkler piping at all levels
- Continued installing structural steel for GFRC panels at ticketing hall at Concourse level
- Begin installing structural steel for Station Agent Booth at Concourse level
- Completed installing electrical equipment and panels at Main Communication room at Lower Mezzanine level
- Begin pulling service wires at Main Communication room at Lower Mezzanine level
- Completed constructing columns for mid-span support of Escalators 5 & 6 at Lower Mezzanine level
- Completed structural slab pit extension of Escalator 5 & 6 at Upper Mezzanine level
- Continued construction of Surface level slabs and PCC 50 Chinatown Plaza walls and stairs
- Continued street work (minor), ongoing monitoring and surveying

Work Package P-1254R (CTS) will perform the following work next month:

- Complete installing Stair 5
- Complete installing electrical panels and pulling service wires at Equipment Room at Under platform level
- Complete installing overhead conduit at Main Electrical and Traction Power rooms at Headhouse Platform level
- Continue pulling service wires at Main Electrical and Traction Power rooms at Headhouse Platform level
- Continue constructing structural steel for Elevators 1 & 1 at Platform and Concourse levels
- Continue installing storm, sewer, and water piping at all levels
- Continue installing fire sprinkler piping at all levels
- Complete installing structural steel for GFRC panels at ticketing hall at Concourse level
- Begin GFRC panel installation at ticketing hall at Concourse level
- Complete installing structural steel for Station Agent Booth at Concourse level
- Complete pulling service wires at Main Communication room at Lower Mezzanine level
- Begin installing Escalator 5 & 6 at Upper Mezzanine level
- Complete CMU wall construction at all levels of Headhouse
- Begin installation of Elevators 1 & 2, 3 & 4
- Continued construction of Surface level slabs and PCC 50 Chinatown Plaza walls and stairs
- Continued street work (minor), ongoing monitoring and surveying



Work Package P-1253 (UMS) has performed the following work this month:

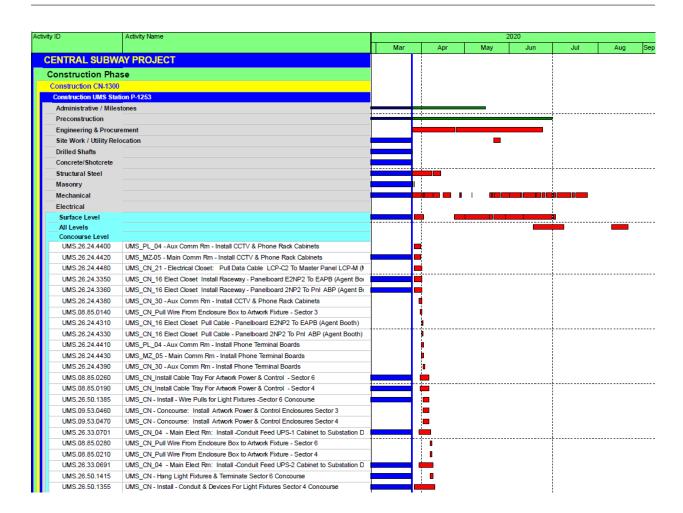
- Platform Station: Continued construction of stairs and elevators. Continued installation of glass enclosure around elevator. Continued to install overhead plumbing, ductwork, fire protection piping, and overhead fixture and electrical. Continued installation of ceiling panels and LED Artwork on Concourse level. Continued installation of light fixtures and controls. Continued installation of Curved Metal Panel on Platform Strut level. Continued installation of frames for doors on all levels. Continued installation of doors and hardware. Continued preparation and installation of terrazzo on Platform and Concourse level. Continued commissioning of the electrical panels and transformers. Continued PA and CCTV installation. Began electrical work for Fire Alarm. Began electrical work for normal/emergency lighting at Platform level
- North Concourse: Continued construction of stairs and elevators. Continued installation of overhead plumbing, ductwork, fire protection piping, and

overhead fixture and electrical. Continued cement plaster finish in various rooms. Continued installation of glass wall panels

- South Concourse: Continued installation of overhead electrical, ceiling panels, and crystallized glass at ticket vending machine. Continued installation ceiling panels and LED artwork. Continued installation of glass wall panels. Completed installation of terrazzo flooring. Began installation of roll up/grille doors between SFMTA/BART station
- Street/Surface: Continued installation of precast architectural concrete elements on USG terrace level. Continued installation of USG Roof level exhaust vent. Continued installation of glass roof walk artwork on USG Terrace level

Work Package P-1253 (UMS) will perform the following work next month:

- Platform Station: Continue construction of stairs and elevators. Continue installation of glass enclosure around elevators. Continue installation of escalators. Continue installation of glass wall panels around escalators. Continue to install overhead plumbing, ductwork, fire protection piping, and overhead fixture and electrical. Continue installation of ceiling panels and LED Artwork on Concourse level. Complete installation of ceiling panels. Continue installation of light fixtures and controls. Complete installation of Curved Metal Panel on Platform Strut level. Continue installation of frames and doors and hardware/access control systems on all levels. Continue preparation for installation of terrazzo and installation of terrazzo on Platform and Concourse level
- North Concourse: Continue construction of stairs and escalators. Continue installation of overhead plumbing, ductwork, fire protection piping, and overhead fixture and electrical. Continue cement plaster finish in various rooms. Continue installation of glass wall panels
- South Concourse: Continue installation of overhead electrical, ceiling panels, and crystallized glass at ticket vending machine. Continue installation of ceiling panels and LED artwork. Continue installation of glass wall panels. Begin Ellis Entrance Finishes
- Street/Surface: Continue installation of precast architectural concrete elements on USG terrace level. Continue installation of USG Roof level exhaust vent. Continue Ellis Entrance finishes. Continue installation of glass roof walk artwork on USG Terrace level. Begin installation of permanent OCS. Begin landscaping at USG Plaza level



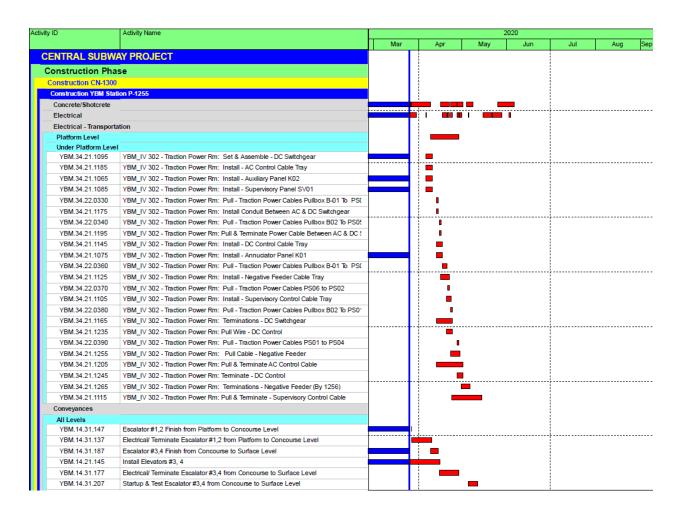
Work Package P-1255 (YBM) has performed the following work this month:

- Continued installing Escalators 3 and 4
- Continued installing Elevators 3 and 4
- Completed installing piping at Headhouse Vent Shaft and Headhouse Roof-
- Continued installing EV controls at Station Mezzanine
- Continued installing ceiling at Headhouse Concourse
- Completed installing seismic joints at Station Platform
- Completed installing branch power at Station Mezzanine
- Completed installing toilets and lockers in Headhouse Concourse
- Completed installing lighting in Station Concourse

Work Package P-1255 (YBM) will perform the following work next month:

- Continue installing Escalators 1 through 4
- Continue installing Elevators 3 and 4

- Continue installing Stairs 2 and 3 Need the hand rails delivered and installed for both stairs
- Continue installing EV Controls at Station Mezzanine
- Continue installing Station Agent Booth at Headhouse Concourse
- Continue installing metal wall and Terrazzo floor in Station Concourse
- Continue installing telephone system at Station Platform level
- Systems startup and Acceptance Testing
- Complete F2A Light Fixture installations at Surface Walls



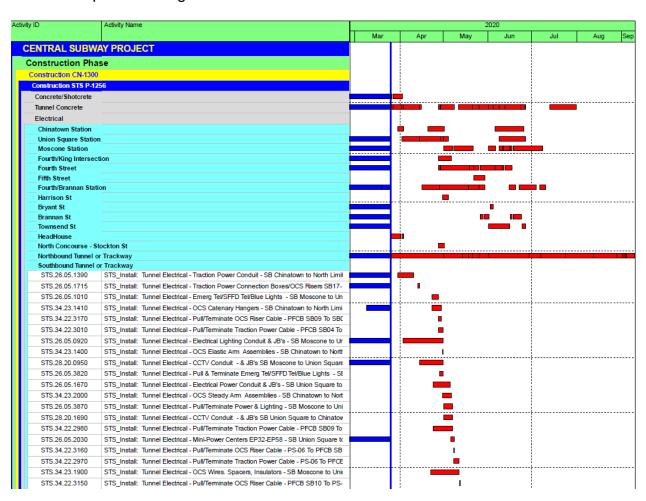
Work Package P-1256 (STS) has performed the following work this month:

- Continued traction power conduit and other electrical conduit installation inside tunnel
- Continued tunnel lighting installation
- Continued standpipe installation in tunnels and cross passages
- Continued 4th/Brannan platform construction
- Continued pulling traction power feeder cables on surface

- Continued OCS installation on 4th Street and Townsend Street
- Continued train case work at 4th/King
- Started OCS hanger installation inside tunnel

Work Package P-1256 (STS) will perform the following work next month:

- Continue 4th/Brannan platform construction
- Continue traction power conduit and other electrical conduit installation inside tunnel
- Continue tunnel lighting installation
- Continue OCS hanger installation inside tunnel
- Continue walkway installation inside tunnel
- Start FDC work near 4th Street portal
- Complete 4th/King trackwork tie-in




SCHEDULE REVISIONS

The SFMTA Contract 1300 March 2020 schedule update was added this period to the Central Subway Project Master Schedule.

LIST OF SCHEDULE REPORTS

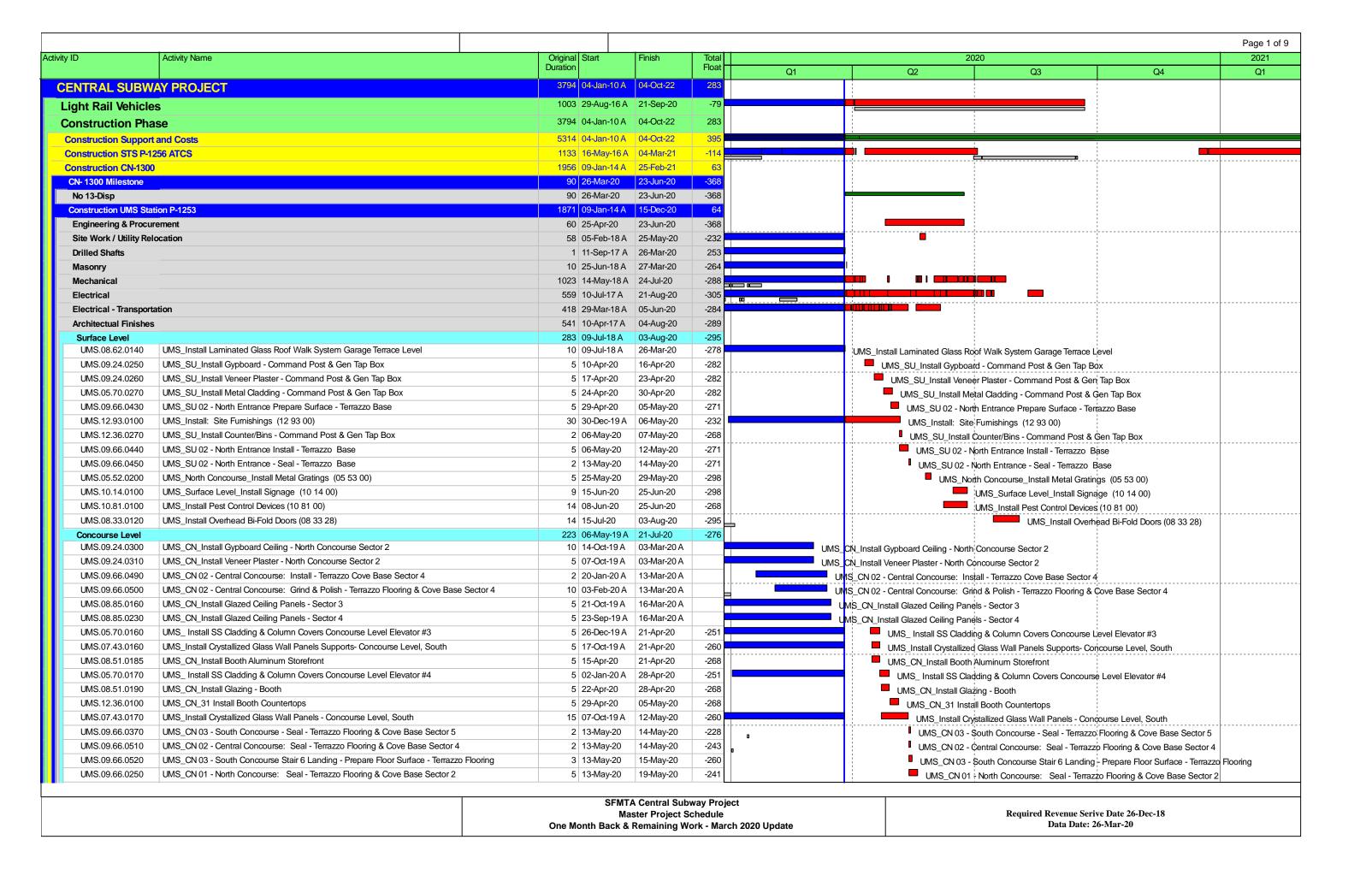
- 1.1. Schedule Contingency Drawdown
- 1.2. Master Summary Schedule
- 1.3. Program Critical Path Schedule
- 1.4. Construction Contract Summary Schedule
- 1.5. Detail Schedule for Remaining Work

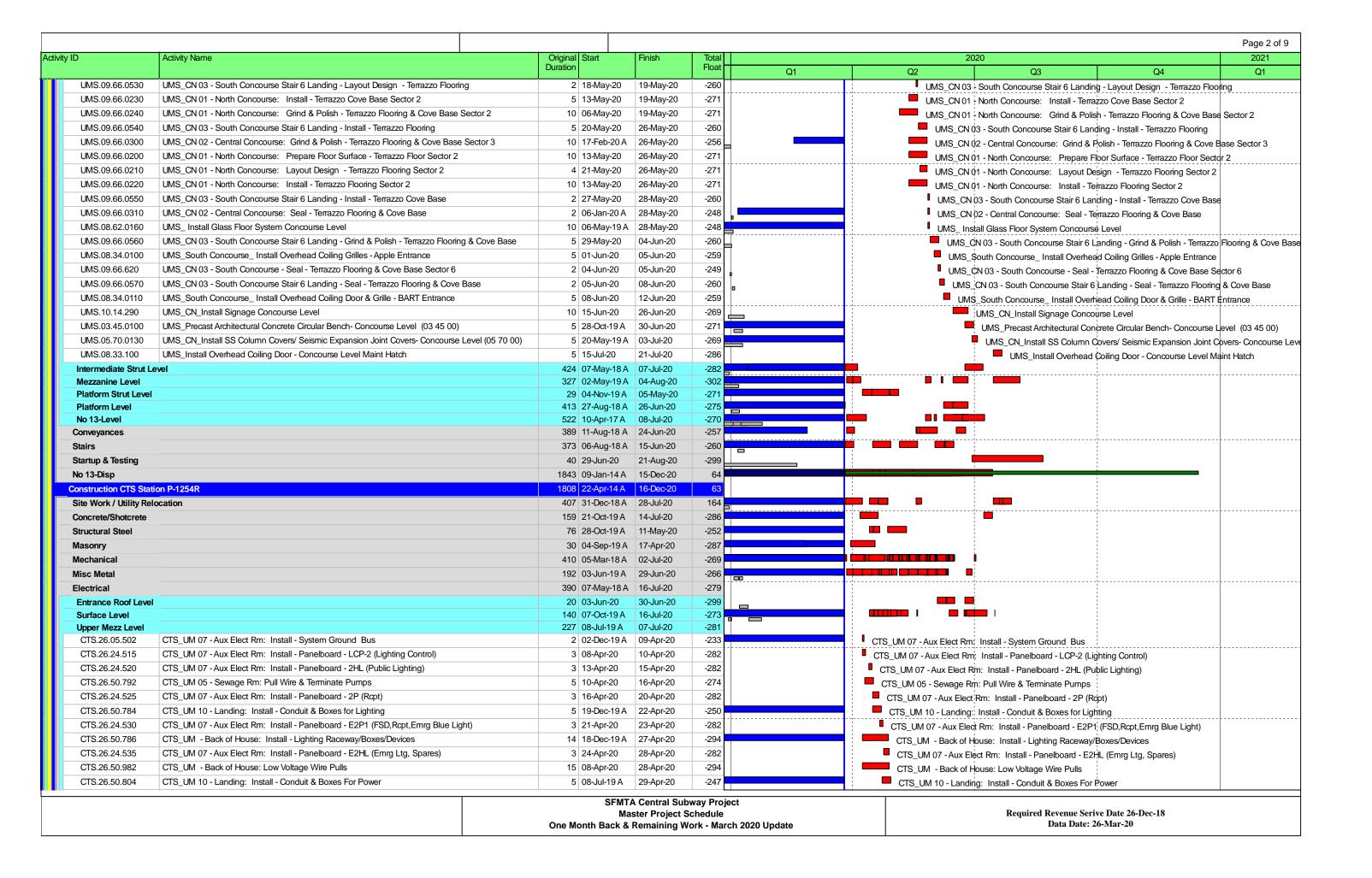


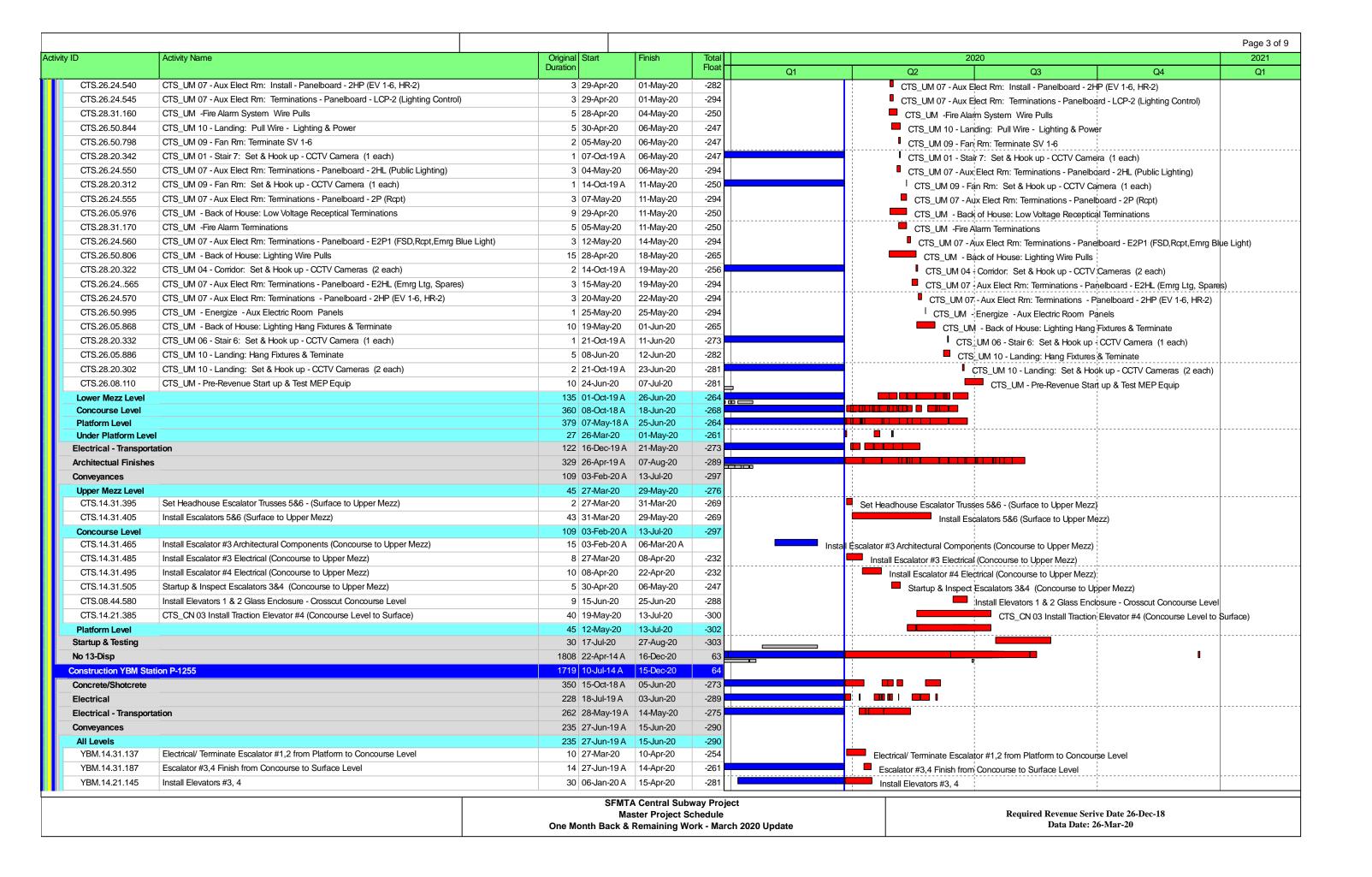
Activity Name	Original Duration	Start	Finish			020					021	
OUDWAY DD O JEGT		03-Jun-03 A	23-Feb-22	Q1	Q2	Q3	Q4	Q1		Q2	Q3	Q4
SUBWAY PROJECT						1 1 1	1 1 1		1 1 1 1		1 1 1	Drogram Lovel Mil
			16-Sep-21			1 1 1	1		 		1 1 1 1	Program Level Mile
		03-Jun-03 A				1 1 1 1 1 1 1 1 1 1 1 1 1 1 1 1 1 1 1 1					1 1 1 1	
	-		-			1 1 1 1 1 1 1 1 1 1 1 1 1 1 1 1 1 1 1 1			 		1 1 1 1 1 1 1 1 1 1 1 1 1 1 1 1 1 1 1 1	
	-											Baseline Finish Da
			·									◆ CSP Revenue Serv
gn												
Vehicles	2717	15-Apr-13 A	21-Sep-20				Light Rail Vehic	les				
е	3130	01-Aug-08 A	02-Jan-14 A			 					 	
ion Phase	3166	04-Jan-10 A	23-Feb-22			 	!		1			1
on Support and Costs	3699	04-Jan-10 A	23-Feb-22						1		1	1
on Utility Contract #1- MOS & Portal CN-1250	505	04-Jan-10 A	23-May-11 A									1
on Utility Contract #2 - UMS CN-1251	643	12-Jan-11 A	15-Oct-12 A									
on Tunnels CN-1252	1518	08-Jun-11 A	26-Mar-20		• •							1
on STS P-1256 ATCS	1816	20-May-14 A	04-Mar-21			- 	-		Construc	tion STS P-1256	ATCS	
on STS P-XXXX Radio	195	27-Aug-19 A	02-Dec-20			1 1	-	Construction STS	P-XXXX Rad	io	1 1 1 1 1 1 1 1 1 1 1 1 1 1 1 1 1 1 1 1	1
on CN-1300	2019	03-Jun-13 A	15-Mar-21			1	1		Constr	uction CN-1300	1 1 1 1 1 1 1 1 1 1 1 1 1 1 1 1 1 1 1 1	1 1 1
ilestone	2019	17-Jun-13 A	15-Mar-21		<u> </u>	1	1		CN- 13	00 Milestone	1 1 1 1 1 1 1 1 1 1 1 1 1 1 1 1 1 1 1 1	1
on UMS Station P-1253	1956	17-Jun-13 A	16-Dec-20				1	Construction	JMS Station F	P-1253		1
on CTS Station P-1254R	1956	17-Jun-13 A	16-Dec-20					Construction	CTS Station P	-1254R		
on YBM Station P-1255	1956	10-Jun-13 A	16-Dec-20					Construction	YBM Station F	P-1255		
on STS P-1256	1956	03-Jun-13 A	25-Feb-21				ــــا		▼ Construction	on STS P-1256		
rt Up	274	15-Dec-20	16-Sep-21									Project Start Up
ed Contingency	372	26-Mar-20	15-Sep-21			1	1				1	Unallocated Contin
	Vehicles e on Phase n Support and Costs n Utility Contract #1- MOS & Portal CN-1250 n Utility Contract #2 - UMS CN-1251 n Tunnels CN-1252 n STS P-1256 ATCS n STS P-XXXX Radio n CN-1300 lestone n UMS Station P-1253 n CTS Station P-1254R n YBM Station P-1255 n STS P-1256 t Up	Central Subway Project Start Tunnel Excavation Complete - Project Milestone #4A 0 Baseline Finish Date: 12-26-2018 CSP Revenue Service Date 0 y Engineering Phase gn 1811 Vehicles 2717 a 3130 on Phase n Support and Costs n Utility Contract #1- MOS & Portal CN-1250 n Utility Contract #2 - UMS CN-1251 n Tunnels CN-1252 n STS P-1256 ATCS n STS P-XXXX Radio n CN-1300 lestone n UMS Station P-1253 n CTS Station P-1254R n YBM Station P-1255 n STS P-1256	Central Subway Project Start Tunnel Excavation Complete - Project Milestone #4A D Baseline Finish Date: 12-26-2018 CSP Revenue Service Date VEngineering Phase pn 1811 08-Jan-10 A 1811	Central Subway Project Start Tunnel Excavation Complete - Project Milestone #4A 0 05-Sep-14 A Baseline Finish Date: 12-26-2018 0 16-Sep-21* CSP Revenue Service Date 0 16-Sep-21* y Engineering Phase 1811 08-Jan-10 A 17-Jun-13 A Vehicles 2717 15-Apr-13 A 21-Sep-20 1810 08-Jan-10 A 17-Jun-13 A 17-Jun-13 A 17-Jun-13 A 1811 08-Jan-10 A 1811 08-Jan-10 A 1811 08-Jan-10 A 1812 08-Jan-10 A 1813 01-Aug-08 A 1814 04-Jan-10 A 1815-02-Jan-14 A 1815 08-Jun-10 A 1815 08-Jun-11 A 181	Central Subway Project Start Tunnel Excavation Complete - Project Milestone #4A Baseline Finish Date: 12-26-2018 CSP Revenue Service Date O	Central Subway Project Start Tunnel Excavation Complete - Project Milestone #4A Baseline Finish Date: 12-26-2018 CSP Revenue Service Date Description of the Sep 211 VEngineering Phase 2661 1811 08-Jan-10 A 17-Jun-13 A	Central Subway Project Start Tunnel Excavation Complete - Project Milestone #4A Do S-Sep-14 A Baseline Finish Date: 12-26-2018 CSP Revenue Service Date Do Jahr-10 A 16-Sep-21* PEngineering Phase Do Jahr-10 A 17-Jun-13 A 15-Ge-20 Do Phase Do S-Jun-03 A 17-Jun-13 A 16-De-20 Do Phase Do S-Sep-14 A 1811 08-Jahr-10 A 17-Jun-13 A 16-De-20 Do Phase Do Phase	Contral Subway Project Start Tunnel Excavation Complete - Project Milestone #4A 0 0 5-Sep14 A Baseline Finish Date: 12-26-2018 0 16-Sep-21' CSP Revenue Service Date 0 0 16-Sep-21' / Engineering Phase 1811 08-Jan-10 A 17-Jun-13 A //ehicles 27/7 15-Apr-13 A 21-Sep-20 191 01-Jug-98 A 02-Jan-14 A on Phase 190 10-Jug-98 A 02-Jan-14 A on Phase 191 10-Jug-98 A 02-Jan-14 A on Phase 192 10-Jug-98 A 02-Jan-14 A on Phase 193 10-Jug-98 A 02-Jan-14 A on Phase 194 11-Jug-98 A 02-Jan-14 A on Phase 195 10-Jug-98	Contral Sulway Project Start Turnel Excavation Complete - Project Milestone #4A 0 0 05-Sep-14 A Baseline Frieish Dates: 12-28-2018 0 0 16-Sep-21* CSP Revenue Service Date 0 0 16-Sep-21* / Engineering Phase / Construction Turnels 0 0 1411 08-Jan-10 A 1911 08-Jan-10 A 1911 08-Jan-10 A 1912 08-Jan-10 A 1913 08-Jan-10 A 1914 08-Jan-10 A 1915 08-Jan-10 A 1915 08-Jan-10 A 1916	Certral Subway Project Start Tunnel Excavation Complete - Project Milestone #4A 0 0 5-8ep-14 A Baseline Friash Date: 12-26-2018 0 0 16-8ep-21* CSP Revenus Service Date 0 0 16-8ep-21* VEngineering Phase 2661 03-Jun-03 A 07-Jun-13 A 1910 09-Jun-10 A 17-Jun-13 A 1900 09-Jun-10 A 12-8ep-20 Support and Costs 0 1960 04-Jun-10 A 23-Feb-22 0 10-Jun-10 A 15-Mun-21 0 10	Central Subway Project Start Tunnel Excavation Complete - Project Milestone #4A 0 0 1 65-Sep-14 A Baseline Firish Date: 12-26-2018 0 0 1 65-Sep-14 A CSP Revenue Service Date 0 0 1 65-Sep-14 A CSP Revenue Service Date 10 0 3-Jun-93 A 10 0 1-Jun-93 A 17-Jun-13 A 17-Ju	Central Subway Project Start Uninel Excivation Complies - Project Milestone #4A 0 0 0.5 Sep-14 A Baseline Finish Date: 12-26-2018 0 0 16-Sep-211 VEngineering Phase 2661 03-Juno3 A 07-Jan-10 A 1811 08-Jan-10 A 17-Jun-13 A 18-Junel Excivation Complies - Project Milestone #4A 0 0 16-Sep-211 VEngineering Phase 2661 03-Juno3 A 07-Jan-10 A 1811 08-Jan-10 A 1849-20 1849-2

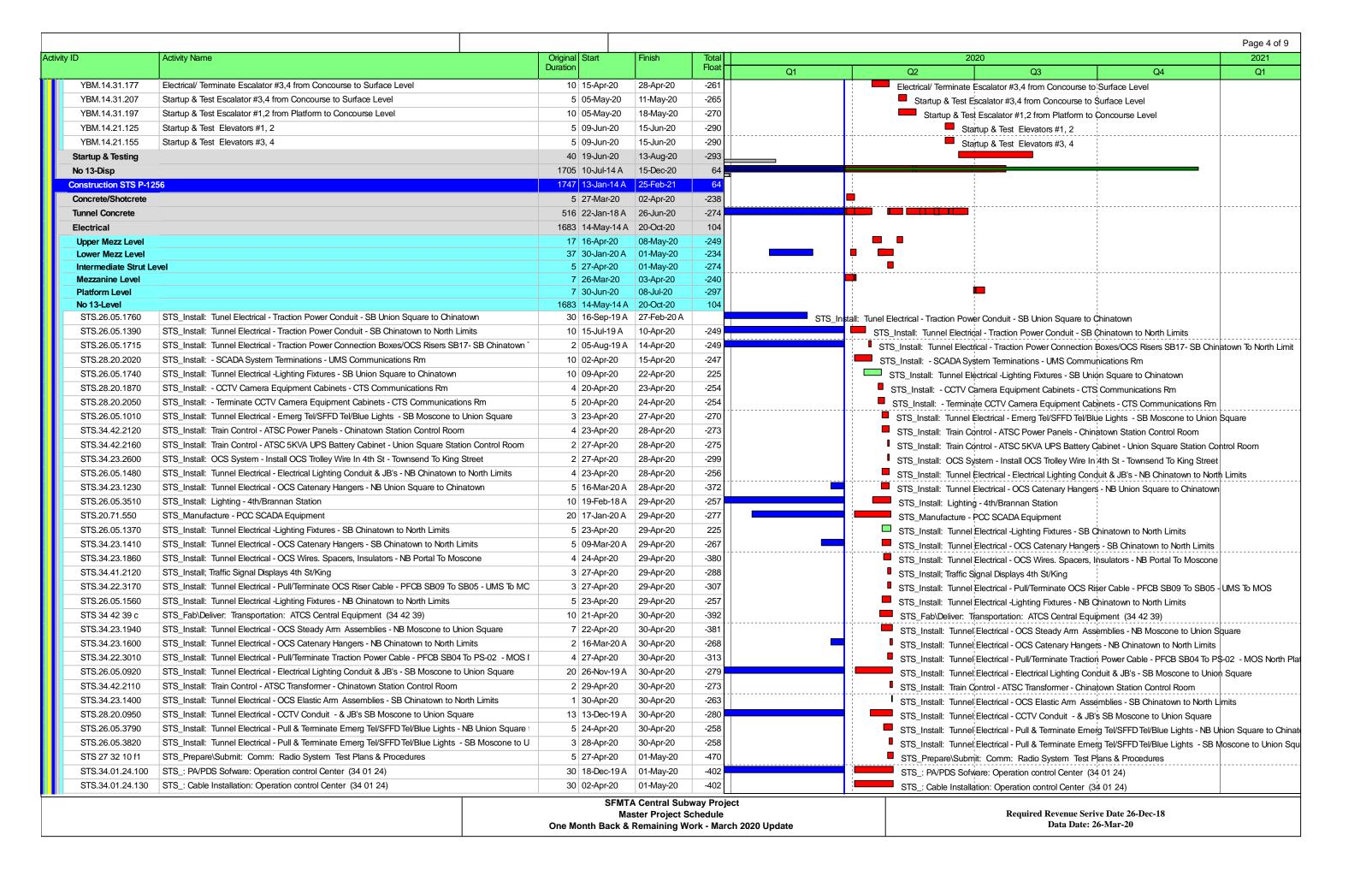
ivity ID	Activity Name	Original Start	Finish	Total Float		2020	Page 1 of 1 2022							
•		Duration			Q1	Q2	Q3	Q4	Q1	\top	Q2 Q3		Q4 Q1	Q
Program Leve	Milestones	0 16-Sep	-21 16-Sep-21	-326										
MS0019	Baseline Finish Date: 12-26-2018	0	16-Sep-21*	-326								◆ Bas	seline Finish Date	12-26-2
MS0009	CSP Revenue Service Date	0	16-Sep-21*	-326		ļ		1				♦ CS	P Revenue Servic	e Date
CN- 1300 Miles	stone	0 15-Dec	-20 15-Dec-20	-475		}						 		1 1 1
MS-10	Substantial Completion - 1,700 Calendar Days (SP-4.B) {10-Feb-18}	0	15-Dec-20*	-475				•	Substantial	Comp	letion - 1,700 Ca	alendar D	Days (SP-4.B) {10	-Feb-18
Construction S		395 06-May		-339										
						.	_ •	STS Install: Ti	unnel Flectric	cal - To	action Power Co	nnectio	n Boxes/OCS Rise	rs NR11
STS.26.05.0785	_			-334	_		_	_		1		1	stem NB Portal To	
STS.34.42.0390	STS_Install: Train Control - Train Control Cable Loop System NB Portal To Moscone	4 13-May	-	-334	-	sts I	-			1	ers - NB Portal To			1110300
STS.34.23.0460	STS_Install: Tunnel Electrical - OCS Catenary Hangers - NB Portal To Moscone	5 30-Sep	•	-334 -334		- 1	- 1	j	-	_	;	i i	to Union Square	
STS.26.05.0820	STS_Install: Tunnel Electrical - Mini Power Centers EP11-EP29 - NB Moscone to Unio		· ·			7, -	- 1	;		1	1-EP9 - NB Port	- ;		
STS.26.05.0440	STS_Install: Tunnel Electrical - Mini-Power Centers EP1-EP9 - NB Portal To Moscone	3 27-Jan		-334	-	T		1		i	gers - NB Mosco	1		
STS.34.23.0850	STS_Install: Tunnel Electrical - OCS Catenary Hangers - NB Moscone to Union Square			-334	-	1: -		1		- 1	rs - In NB Portal		non oquate	!
STS.34.23.1800	STS_Install: Tunnel Electrical - OCS Catenary Hangers - In NB Portal	3 03-Apr-		-334	-	1	1	i			1	1	e to Union Square	:
STS.26.05.3910		· ·		-334	_	II.		į		1	- ! -		ne to Union Square	- 1
STS.34.23.1940	STS_Install: Tunnel Electrical - OCS Steady Arm Assemblies - NB Moscone to Union	· ·	-	-334		i i	i	i	-		i	i	oscone to Union S	i
STS.34.23.1850	STS_Install: Tunnel Electrical - OCS Wires. Spacers, Insulators - NB Moscone to Unio		-	-334	-	9		1		1	!	1	Union Square to C	7
STS.34.23.1870	STS_Install: Tunnel Electrical - OCS Wires. Spacers, Insulators - NB Union Square to	-		-334	-	1	1	1		1	1	1	e - PFCB NB03 To	1
STS.34.22.2900				-334	-	1	1	1		1	1	1	FCB NB03 To NB0	1
STS.34.22.3090	STS_Install: Tunnel Electrical - Pull/Terminate OCS Riser Cable - PFCB NB03 To NB0			-334	-		_	1		1	:		e - PS-04 To PFC	1
STS.34.22.2880	STS_Install: Tunnel Electrical - Pull/Terminate Traction Power Cable - PS-04 To PFCB			-334				;		1		- ;		;
STS.34.22.2890	STS_Install: Tunnel Electrical - Pull/Terminate Traction Power Cable - PFCB NB11To N			-334	-		7 -			i	į		ble - PFCB NB11T	1
STS.34.22.2910	-			-334	-			1					ble - PS-05 To PFC	1
STS.34.22.2920	STS_Install: Tunnel Electrical - Pull/Terminate Traction Power Cable - PFCB NB10 To			-334	-		:	1		1	:	1	able - PFCB NB10	1
STS.34.22.3070	STS_Install: Tunnel Electrical - Pull/Terminate OCS Riser Cable - PS-04 To PFCB NB1			-334	_			1		1	:	1	- PS-04 To PFCB	1
STS.34.22.3080	_			-334									e - PFCB NB05 To	
STS.34.22.3100	_			-334	-			-		1	i		e - PS-05 To PFCB	
STS.34.22.3110	STS_Install: Tunnel Electrical - Pull/Terminate OCS Riser Cable - PFCB NB10 To NB0			-334	_		1	- !		1	1	1	e - PFCB NB10 To	1
STS.34.22.2860	_			-334	-	ļ	-	T		-	1	:	er Cable - PFCB N	1
STS.34.22.2870				-334			1	T		1	1	1	ver Cable - PFCB N	- 1
STS.34.22.2850	STS_Install: Tunnel Electrical - Pull/Terminate Traction Power Cable - PS-10 To PFCB		-20 26-Aug-20	-334			i	i		1	i		wer Cable - PS-10	- 1
STS.34.22.3040	STS_Install: Tunnel Electrical - Pull/Terminate OCS Riser Cable - PS-10 To PFCB NB1		-20 27-Aug-20	-334			i	į		1	1	- 1	Cable - PS-10 To I	1
STS.34.22.3050	_		•	-334	-			. –		i	į.	i	r Cable - PFCB NB	į.
STS.34.22.3060	STS_Install: Tunnel Electrical - Pull/Terminate OCS Riser Cable - PFCB NB12 To PS-0	1 1 02-Sep		-334			1	i		1	:	1	r Cable - PFCB NE	1
STS.34.22.2840		·		-334				;			;	- ;	ower Cable - PFC	;
STS.34.22.3030	STS_Install: Tunnel Electrical - Pull/Terminate OCS Riser Cable - PFCB NB19 To PS-0	6 1 04-Sep	-20 04-Sep-20	-334				i					r Cable - PFCB N	
STS.34.42.0770	STS_Install: Train Control - Train Control Cable Loop System NB Moscone to Union Se	ן 13 10-Sep	-20 28-Sep-20	-334				i i		i i	i	1 7	System NB Mosc	i
STS.34.42.1150	STS_Install: Train Control - Train Control Cable Loop System NB Union Square to Chir	14 29-Sep	-20 16-Oct-20	-334		1		1		1	!	1	op System NB Un	1.7
STS.34.42.1520	STS_Install: Train Control - Train Control Cable Loop System NB Chinatown to North I	i 2 19-Oct-	-20 20-Oct-20	-334				STS_lr		1	1	1	op System NB Ch	inatow
STS.34.42.425	Startup & Testing - Tunnel & ATSC Systems	40 21-Oct	-20 15-Dec-20	-334		}			Startup & Te	esting	- Tunnel & ATSC	System	is	
Project Start L	Jp	274 15-Dec	-20 16-Sep-21	-474										
STU1010	S&S Certification / Pre-Revenue Activities	188 15-Dec	-20 15-Sep-21	-326						1		S&:	S Certification / Pr	e-Reve
BUF0018	Muni Float	0 16-Sep	-21 16-Sep-21	-326								Mu	ni Float	

Longest Path - March 2020Update



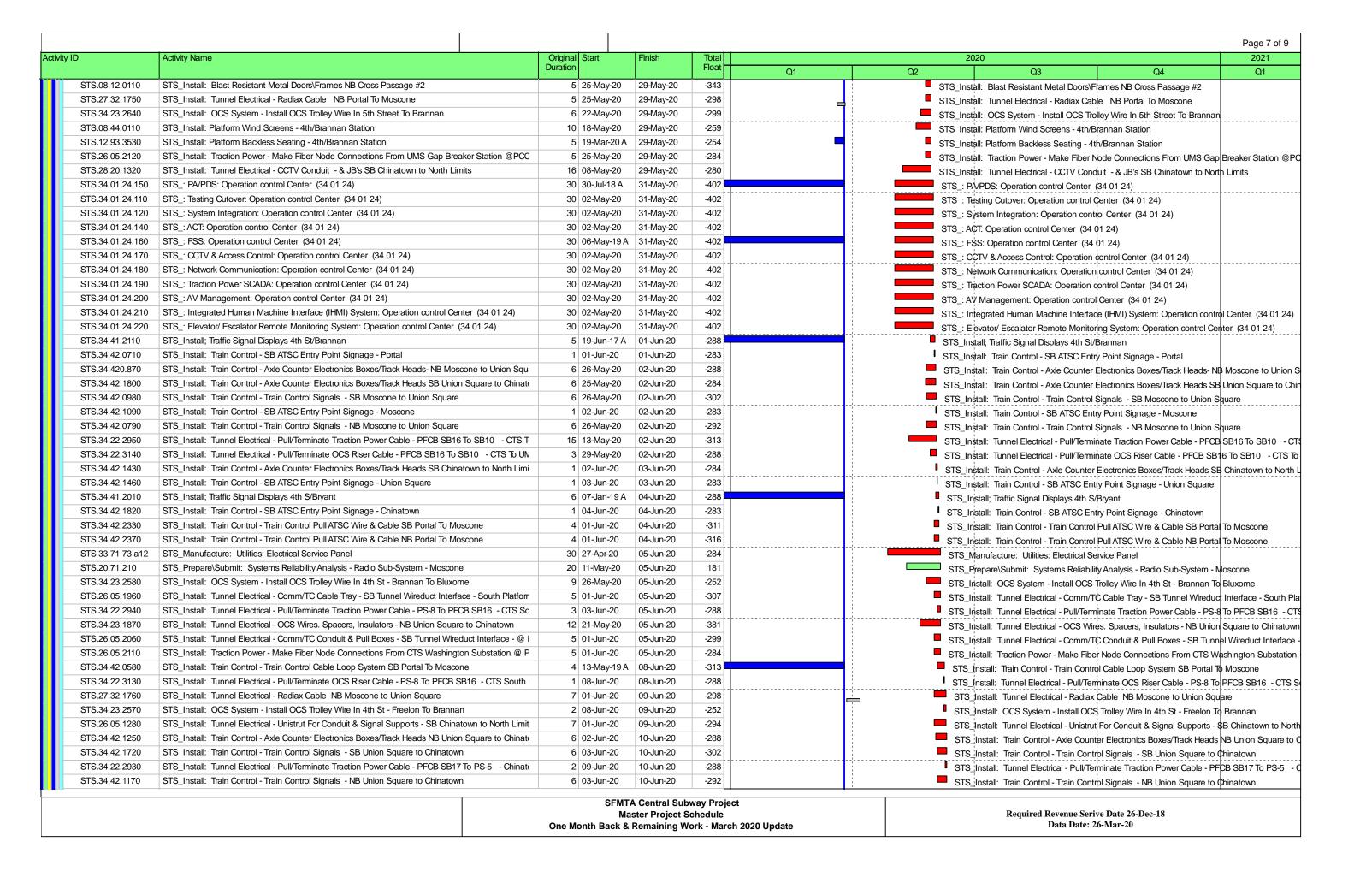


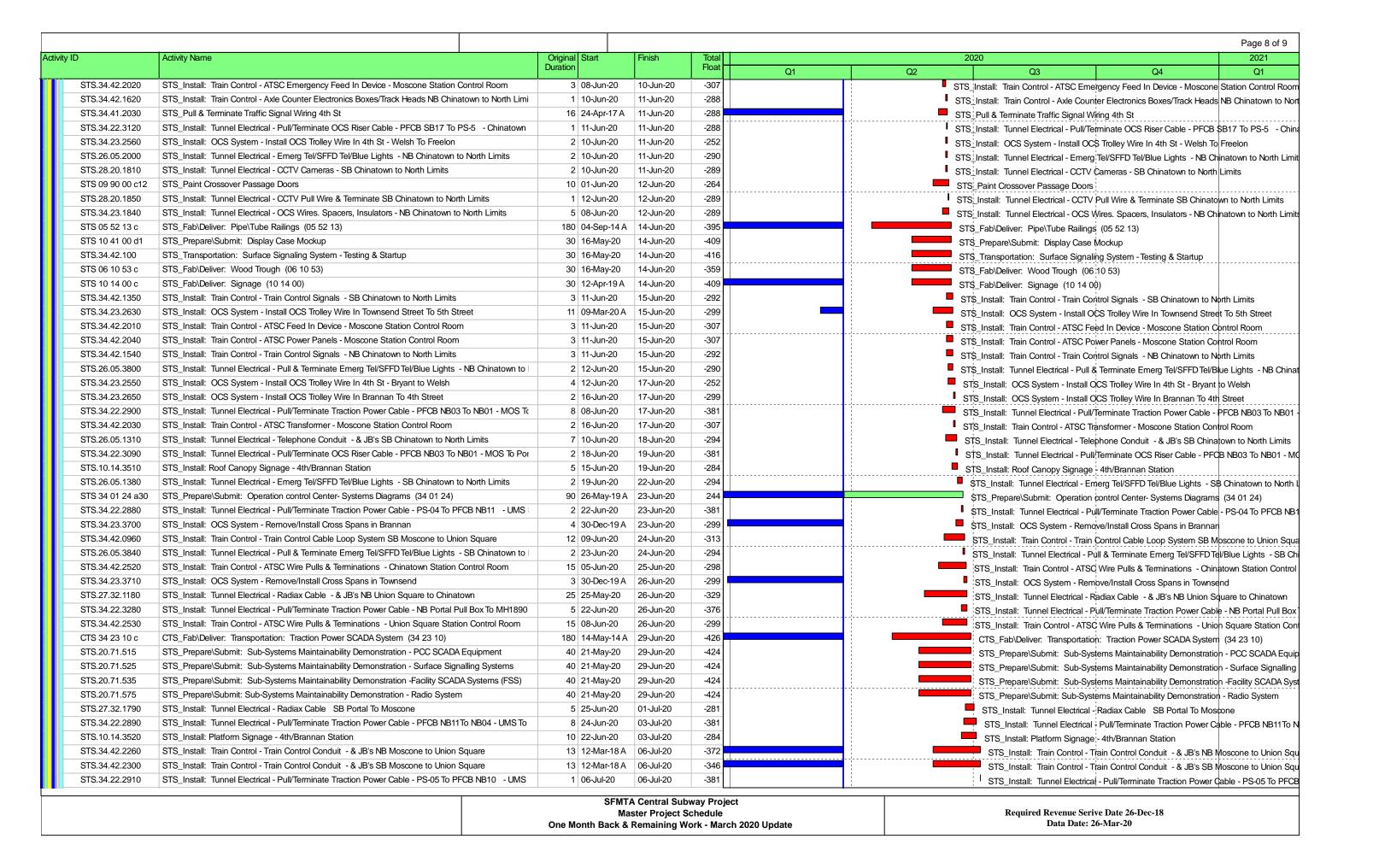


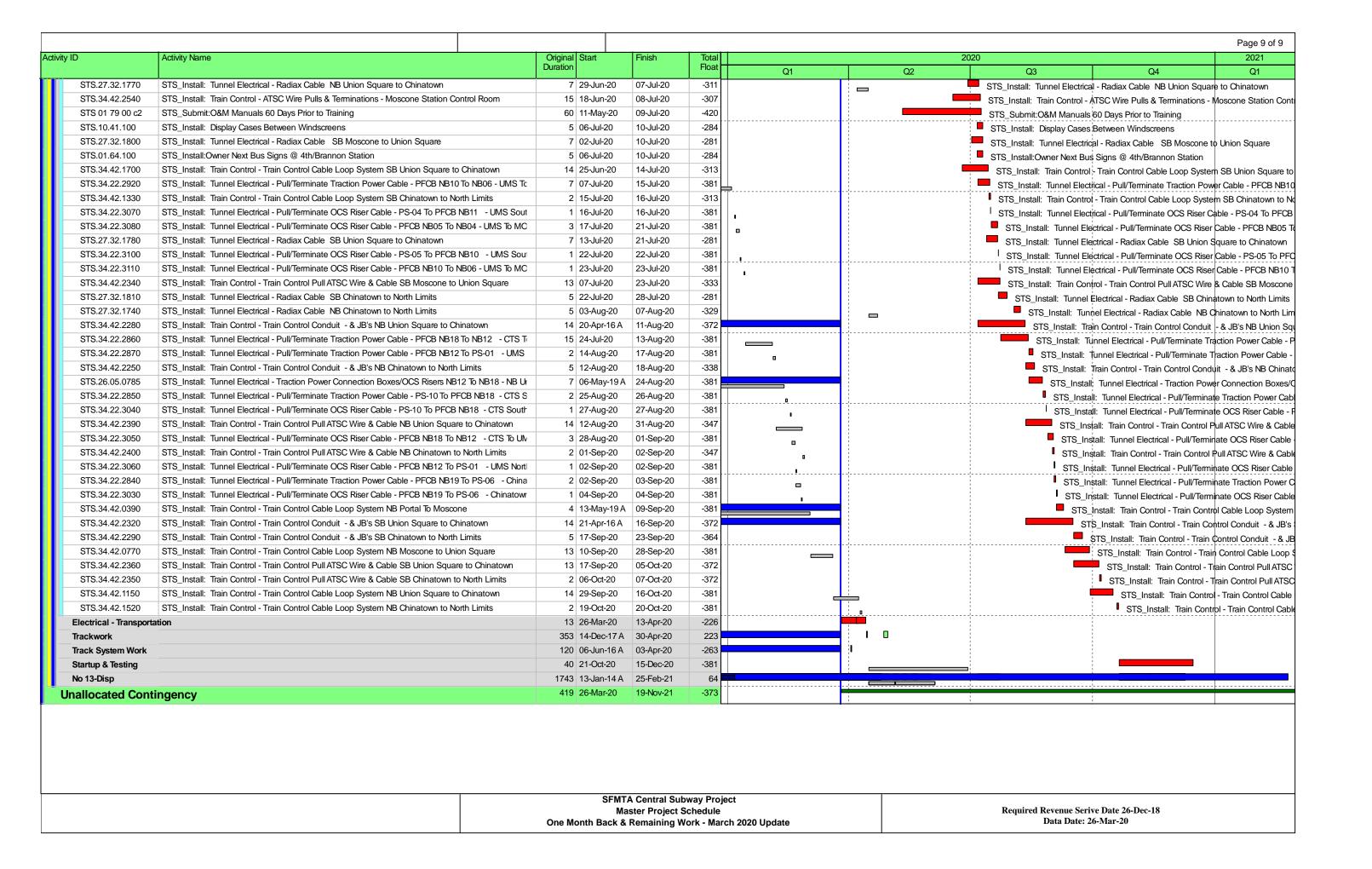


				1		Page
Activity ID	Activity Name	Origina Duration		Finish	Total Float	
STS.34.23.1590	STS Install: Tunnel Electrical - OCS Elastic Arm Assemblies - NB Chinatown to North Limits	1	01-May-20	01-May-20	-264	
STS.26.05.2160	STS_Install: Traction Power - Install Conduit/TP SCADA Cable to Existing FODP Panel @ King SubS		20-Apr-20	01-May-20	-284	OTO_INICIAL. TATING PLOCENCE OF PLACE THE CHIEF TO CHIEF THE
STS.34.23.100	STS_Install: Utilities: Install Fiber Optic Ductbank From (E) Pullbox to (E) MH 1879 - King St/4th Stre		27-Apr-20	01-May-20	-272	
STS.34.42.1940	STS_Install: Surface Signaling - TS Case No.1 - 4th/King		26-Feb-20 A	-	-259	<u></u>
STS.34.23.1220	STS_Install: Tunnel Electrical - OCS Elastic Arm Assemblies - NB Union Square to Chinatown	3	29-Apr-20	01-May-20	-368	
STS.34.22.3190	STS_Install: Tunnel Electrical - Pull/Terminate OCS Riser Cable - PFCB SB05 To PS-03 - MOS North		01-May-20	01-May-20	226	
STS 28 20 05 c	STS_Fab\Deliver: Security: CCTV System (28 20 05)	180	03-Sep-14 A	04-May-20	-397	
STS.34.42.2170	STS_Install: Train Control - ATSC Communication Cable Termination Frame - Union Square Station (4	29-Apr-20	04-May-20	-275	
STS.34.42.2200	STS_Install: Train Control - ATSC Transformer - Union Square Station Control Room	2	01-May-20	04-May-20	-275	
STS.34.41.2100	STS_Install; Traffic Signal Displays 4th St/Harrison	3	30-Apr-20	04-May-20	-288	
STS.26.05.1670	STS_Install: Tunnel Electrical - Electrical Power Conduit & JB's - SB Union Square to Chinatown	8	24-Apr-20	05-May-20	-279	
STS.34.22.3770	STS_Pull & Terminate 500MCM Riser Cables - 4th Street	5	13-Jan-20 A	05-May-20	-261	- I
STS.34.23.2000	STS_Install: Tunnel Electrical - OCS Steady Arm Assemblies - SB Chinatown to North Limits	5	30-Apr-20	06-May-20	-267	
STS.34.42.1880	STS_Install: Surface Signaling - Interlocking Signals & Poles 21/23 - 4th/King	8	27-Apr-20	06-May-20	-262	
STS.28.20.1720	STS_Install: Tunnel Electrical - CCTV Cameras - NB Portal To Moscone	2	05-May-20	06-May-20	-276	
STS.26.05.2210	STS_Install: Traction Power -Terminate FODP Panel @ Moscone Folsom SubStation	3	04-May-20	06-May-20	-272	
STS.26.05.3870	STS_Install: Tunnel Electrical - Pull/Terminate Power & Lighting - SB Moscone to Union Square	5	01-May-20	07-May-20	-279	-
STS.34.23.1950	STS_Install: Tunnel Electrical - OCS Steady Arm Assemblies - NB Union Square to Chinatown	7	29-Apr-20	07-May-20	-372	
STS.34.23.1960	STS_Install: Tunnel Electrical - OCS Steady Arm Assemblies - NB Chinatown to North Limits	5	01-May-20	07-May-20	-268	
STS.28.20.1690	STS_Install: Tunnel Electrical - CCTV Conduit - & JB's SB Union Square to Chinatown	5	01-May-20	07-May-20	-280	
STS.34.22.2980	STS_Install: Tunnel Electrical - Pull/Terminate Traction Power Cable - PFCB SB09 To SB05 - UMS To	10	24-Apr-20	07-May-20	-313	
STS.28.20.1930	STS_Install: - SCADA Terminal Cabinet - YBM Communications Rm	5	26-Aug-19 A	07-May-20	-273	
STS.26.05.1660	STS_Install: Tunnel Electrical - Electrical Lighting Conduit & JB's - SB Union Square to Chinatown	26	03-Apr-20	08-May-20	213	- i
STS.26.05.2030	STS_Install: Tunnel Electrical - Mini-Power Centers EP32-EP58 - SB Union Square to Chinatown	3	19-Feb-20 A	08-May-20	-279	
STS.34.22.3160	STS_Install: Tunnel Electrical - Pull/Terminate OCS Riser Cable - PS-06 To PFCB SB09 - UMS Sour	1	08-May-20	08-May-20	-313	
STS.26.05.2070	STS_Install: Traction Power - Remove Existing Mimic Panel Equipment @ PCC	5	04-May-20	08-May-20	-284	STS_Install: Traction Power - Remove Existing Mimic Panel Equipment @ PCC
STS.28.20.1760	STS_Install: Tunnel Electrical - CCTV Pull Wire & Terminate NB Portal To Moscone	2	07-May-20	08-May-20	-269	
STS 34 42 37 c	STS_Fab\Deliver: Transportation: ATCS Wayside Equipment (34 42 37)	180	14-Apr-16 A	09-May-20	-415	
STS 09 30 00 k1	STS_Construct: Tiling Mockups	10	01-May-20	10-May-20	-381	<u> </u>
STS 27 32 10 d1	STS_Prepare\Submit: Comm: Radio System Calculations & Certifications	20	21-Apr-20	10-May-20	253	STS_Prepare\Submit: Comm: Radio System Calculations & Certifications
STS.34.41.2040	STS_Install; Traffic Signal Controllers 4th St	11	09-Oct-17 A	11-May-20	-288	
STS.34.22.2970	STS_Install: Tunnel Electrical - Pull/Terminate Traction Power Cable - PS-06 To PFCB SB09 - UMS	2	08-May-20	11-May-20	-313	STS_Install: Tunnel Electrical - Pull/Terminate Traction Power Cable - PS-06 To PFCB SB09 - U
STS.34.23.1900	STS_Install: Tunnel Electrical - OCS Wires. Spacers, Insulators - SB Moscone to Union Square	14	22-Apr-20	11-May-20	-277	STS_Install: Tunnel Electrical - OCS Wires. Spacers, Insulators - SB Moscone to Union Square
STS.34.22.3150	STS_Install: Tunnel Electrical - Pull/Terminate OCS Riser Cable - PFCB SB10 To PS-03 - UMS Nort	1	12-May-20	12-May-20	-313	<u> </u>
STS.34.42.0500	STS_Install: Security - NB Portal Intrusion Devices	2	11-May-20	12-May-20	-289	STS_Install: Security - NB Portal Intrusion Devices
STS.26.05.1680	STS_Install: Tunnel Electrical - Telephone Conduit - & JB's SB Union Square to Chinatown	15	21-Feb-20 A	13-May-20	-282	STS_Install: Tunnel Electrical - Telephone Conduit - & JB's SB Union Square to Chinatown
STS.28.20.1730	STS_Install: Tunnel Electrical - CCTV Cameras - NB Moscone to Union Square	5	07-May-20	13-May-20	-276	STS_Install: Tunnel Electrical - CCTV Cameras - NB Moscone to Union Square
STS.34.22.2960	STS_Install: Tunnel Electrical - Pull/Terminate Traction Power Cable - PFCB SB10 To PS-03 - UMS	2	13-May-20	14-May-20	-313	STS_Install: Tunnel Electrical - Pull/Terminate Traction Power Cable - PFCB SB10 To PS-03 - 0
STS.26.05.1290	STS_Install: Tunnel Electrical - Electrical Lighting Conduit & JB's - SB Chinatown to North Limits	4	11-May-20	14-May-20	214	STS_Install: Tunnel Electrical - Electrical Lighting Conduit & JB's - SB Chinatown to North Limits
STS 08 99 00 c	STS_Fab\Deliver: Glass Windscreens (08 99 00)	120	17-Jun-15 A	15-May-20	-372	STS_Fab\Deliver: Glass Windscreens (08 99 00)
STS.20.71.190	STS_Prepare\Submit: Systems Reliability Analysis - Radio Sub-System - Chinatown	5	11-May-20	15-May-20	196	STS_Prepare\\$ubmit: Systems Reliability Analysis - Radio Sub-System - Chinatown
STS.20.71.200	STS_Prepare\Submit: Systems Reliability Analysis - Radio Sub-System - UMS	5	11-May-20	15-May-20	196	To_i toparo (Cabina Tonability Finally Sile Tradio Cab System Sile
STS.26.05.3880	STS_Install: Tunnel Electrical - Pull/Terminate Power & Lighting - SB Union Square to Chinatown	5	11-May-20	15-May-20	213	
STS.26.05.2080	STS_Install: Traction Power - New Equipment Display Rack @ PCC	5	11-May-20	15-May-20	-284	
STS.28.20.1770	STS_Install: Tunnel Electrical - CCTV Pull Wire & Terminate NB Moscone to Union Square	2	14-May-20	15-May-20	-272	STS_Install: Tunnel Electrical - CCTV Pull Wire & Terminate NB Moscone to Union Square
STS.34.41.1990	STS_Demo/Salvage; Traffic Signals 4th St	15	17-Apr-17 A	18-May-20	-288	STS_Demo/Salvage; Traffic Signals 4th St
STS.34.42.0690	STS_Install: Train Control - Remote Feed Boxes- SB Portal to Moscone	1	18-May-20	18-May-20	-275	STS_Install: Train Control - Remote Feed Boxes- SB Portal to Moscone
STS.26.05.1750	STS_Install: Tunnel Electrical - Emerg Tel/SFFD Tel/Blue Lights - SB Union Square to Chinatown	3	14-May-20	18-May-20	-273	STS_Install: Tunnel Electrical - Emerg Tel/SFFD Tel/Blue Lights - SB Union Square to Chinato
STS.34.42.0490	STS_Install: Train Control - Remote Feed Boxes- NB Portal to Moscone	1	18-May-20	18-May-20	-273	STS_Install: Train Control - Remote Feed Boxes- NB Portal to Moscone
STS.34.42.0510	STS_Install: Train Control - ATSC Entry Point Signage - Portal	1	18-May-20	18-May-20	-273	STS_Install: Train Control - ATSC Entry Point Signage - Portal
• of		One M	Ма	A Central Subster Project S	Schedule	

										Page 6 of 9
ctivity ID	Activity Name	Original Duration	Start	Finish	Total Float	Q1	Q2)20 Q3	Q4	2021 Q1
STS.27.42.100	STS_Install: Comm: Platform Display System (27 42 16)	15	12-Aug-19 A	18-May-20	-270	QI		Comm: Platform Display S		Qı
STS.34.42.1070	STS_Install: Train Control - Remote Feed Boxes/Track Heads SB Moscone to Union Square	1	19-May-20	19-May-20	-275		•	!	ed Boxes/Track Heads SB Moscone to U	nion Square
STS.34.42.0880	STS_Install: Train Control - Remote Feed Boxes- NB Moscone to Union Square	1	19-May-20	19-May-20	-273		. –	ì	ed Boxes- NB Moscone to Union Square	
STS.34.42.0900	STS_Install: Train Control - ATSC Entry Point Signage - Moscone Station	1	19-May-20	19-May-20	-273				Point Signage - Moscone Station	
STS.34.42.0520	STS_Install: Train Control - NB Switch Machines @ Chinatown Crossover		24-Jan-17 A	19-May-20	-271				Machines @ Chinatown Crossover	
STS.34.42.1440	STS Install: Train Control - Remote Feed Boxes- SB Union Square to Chinatown		19-May-20	20-May-20	-275		. –	ì	ed Boxés- SB Union Square to Chinatow	
STS 22 14 29 c	STS_Fab\Deliver: Sump Pumps (22 14 29)		25-Aug-16 A	-	-394			liver: Sump Pumps (22 1		•
STS.26.05.3890	STS_Install: Tunnel Electrical - Pull/Terminate Power & Lighting - SB Chinatown to North Limits		18-May-20	20-May-20	213		_		minate Power & Lighting - SB Chinatown	to North Limite
STS.34.23.1850	STS_Install: Tunnel Electrical - OCS Wires. Spacers, Insulators - NB Moscone to Union Square		01-May-20	20-May-20	-381	<mark> </mark>				
STS.34.42.1260	STS_Install: Train Control - Remote Feed Boxes- NB Union Square to Chinatown		20-May-20	20-May-20	-273			I .	res. Spacers, Insulators - NB Moscone to	-
STS.34.42.1270	STS_Install: Train Control - ATSC Entry Point Signage - Union Square Station		20-May-20	20-Way-20 20-May-20	-273			ì	ed Boxes- NB Union Square to Chinatow	11
STS.34.23.1920	STS_Install: Tunnel Electrical - OCS Wires. Spacers, Insulators - SB Union Square to Chinatown		05-May-20	-	-273			!	Point \$ignage - Union Square Station	
				20-May-20				I .	res. Spacers, Insulators - SB Union Squa	
STS 34 42 15 c	STS_Fab\Deliver: Transportation: Surface Signaling System - Wayside Equip (34 42 15)		26-Feb-15 A	21-May-20	-391				ace Signaling System - Wayside Equip (34 42 15)
STS.34.42.1810	STS_Install: Train Control - Remote Feed Boxes- SB Chinatown to North Limits		20-May-20	21-May-20	-275			I .	ed Boxes- SB Chinatown to North Limits	
STS 34.42.390	STS_Install: Transportation: ATCS Central Equipment - Lennox OCC		01-May-20	21-May-20	-273			;	ntral Equipment - Lennox OCC	
STS 34.42.400	STS_Install: Transportation: ATCS Central Equipment - Transportation Mgmt Center (TMC)		01-May-20	21-May-20	-273		STS_Install:	Transportation: ATCS Cer	ntral Equipment - Transportation Mgmt C	enter (TMC)
STS.34.42.1630	STS_Install: Train Control - Remote Feed Boxes- NB Chinatown to North Limits		21-May-20	21-May-20	-273		STS_Install:	Train Control - Remote Fe	ed Boxes- NB Chinatown to North Limits	
STS.34.42.1640	STS_Install: Train Control - ATSC Entry Point Signage - Chinatown	1	21-May-20	21-May-20	-273		STS_Install:	Train Control - ATSC Entry	Point \$ignage - Chinatown	
STS.34.23.2620	STS_Install: OCS System - Install OCS Trolley Wire & Special Work In 4th St/Townsend Street - Intel	17	29-Apr-20	21-May-20	-299		STS_Install:	OCS System - Install OCS	Trolley Wire & Special Work In 4th St/To	wnsend Street - Inte
STS.28.20.1970	STS_Install: - SCADA Terminations YBM Communications Rm	10	08-May-20	21-May-20	-273		STS_Install:	- SCADA Terminations YB	M Communications Rm	
STS.28.20.1740	STS_Install: Tunnel Electrical - CCTV Cameras - NB Union Square to Chinatown	6	14-May-20	21-May-20	-276		STS_Install:	Tunnel Electrical - CCTV C	cameras - NB Union Square to Chinatowr	1
STS.26.05.3830	STS_Install: Tunnel Electrical - Pull & Terminate Emerg Tel/SFFDTel/Blue Lights - SB Union Square	3	19-May-20	21-May-20	-273		STS_Install:	Tunnel Electrical - Pull & T	erminate Emerg Tel/SFFD Tel/Blue Lights	- SB Union Square
STS.26.05.2140	STS_Install: Traction Power - Make Fiber Node Connections From King SubStation @PCC (Fiber by	5	18-May-20	22-May-20	-284		STS Install	Traction Power - Make Fit	per Node Connections From King SubSta	tion @PCC (Fiber
STS.26.05.2090	STS_Install: Traction Power - Video Displays & Cabling @ PCC	10	11-May-20	22-May-20	-284	[]	<u></u>	Traction Power - Video Di	/	
STS.26.05.2100	STS_Install: Traction Power - PCI & TP SCADA Servers @ PCC	10	11-May-20	22-May-20	-284		_	Traction Power - PCI & TF		
STS.26.05.2130	STS Install: Traction Power - Make Fiber Node Connections From YBM Folsom SubStation @PCC	5	18-May-20	22-May-20	-284		_	i	per Node Connections From YBM Folsom	SubStation @PCC
STS 08 12 00 c	STS Fab\Deliver: Blast Resistant Metal Doors\Frames (08 12 00)		26-Nov-19 A	24-May-20	-398	i		!	al Doors\Frames (08 12 00)	Cubotation of oc
STS 32 17 26 c	STS_Fab\Deliver: Exterior: Tactile Warning Surfacing (32 17 26)		25-Apr-20	24-May-20	-359			I.	iming Surfacing (32 17 26)	
STS.34.42.1060	STS Install: Train Control - Axle Counter Electronics Boxes/Track Heads SB Moscone to Union Squa		18-May-20	25-May-20	-284	 	<u></u>		nter Electronics Boxes/Track Heads SB M	nagana ta I Inian Ca
STS.34.41.2000	STS_Install; Traffic Signals 4th St		24-Apr-17 A	25-May-20	-288		_	I .	HEI EIECTOTIICS BOXES/ HACK FIERUS SB IVI	oscone to union so
STS.34.42.0600	STS_Install: Train Control - Train Control Signals - SB Portal to Moscone		18-May-20	25-May-20	-302			; Traffic Signals 4th St	tool Circles CD Dodelto Manager	
	-						_	!	trol Signals - SB Portal to Moscone	
STS.34.23.2590	STS_Install: OCS System - Install OCS Trolley Wire In 4th St - Bluxome To Townsend		22-May-20	25-May-20	-282			1	S Trolley Wire In 4th St - Bluxome To Tov	<i>w</i> nsend
STS.28.20.1710	STS_Install: Tunnel Electrical - CCTV Cameras NB Chinatown to North Limits		22-May-20	25-May-20	-276				Cameras NB Chinatown to North Limits	
STS.28.20.1780	STS_Install: Tunnel Electrical - CCTV Pull Wire & Terminate NB Union Square to Chinatown		22-May-20	25-May-20	-276		_	i .	Pull Wire & Terminate NB Union Square	to Chinatown
STS.34.42.0410	STS_Install: Train Control - Train Control Signals - NB Portal to Moscone		18-May-20	25-May-20	-292		_	i	trol Signals - NB Portal to Moscone	
STS.34.42.0480	STS_Install: Train Control - Axle Counter Electronics Boxes/Track Heads NB Portal to Moscone		18-May-20	25-May-20	-288		_	1	nter Electronics Boxes/Track Heads NB Po	
STS.28.20.1750	STS_Install: Tunnel Electrical - CCTV Pull Wire & Terminate NB Chinatown to North Limits		26-May-20	26-May-20	-276		STS_Insta	il: Tunnel Electrical - CCTV	Pull Wire & Terminate NB Chinatown to	North Limits
STS.08.12.110	STS_Install: Blast Resistant Metal Doors\Frames NB Cross Passage #3	3	25-May-20	27-May-20	-398		STS_Insta	il: Blast Resistant Metal D	oors\Frames NB Cross Passage #3	
STS.08.12.120	STS_Install: Blast Resistant Metal Doors\Frames NB Cross Passage #4	3	25-May-20	27-May-20	-398			i .	oors\Frames NB Cross Passage #4	
STS.08.12.130	STS_Install: Blast Resistant Metal Doors\Frames NB Cross Passage #5	3	25-May-20	27-May-20	-398		STS_Insta	ll: Blast Resistant Metal D	oors\Frames NB Cross Passage #5	
STS.08.12.140	STS_Install: Blast Resistant Metal Doors\Frames SB Cross Passage #1	3	25-May-20	27-May-20	-398		STS_Insta	il: Blast Resistant Metal D	oors\Frames SB Cross Passage #1	
STS.08.12.150	STS_Install: Blast Resistant Metal Doors\Frames SB Cross Passage #2	3	25-May-20	27-May-20	-341		STS_Insta	il: Blast Resistant Metal D	oors\Frames SB Cross Passage #2	
STS.08.12.160	STS_Install: Blast Resistant Metal Doors\Frames SB Cross Passage #3	3	25-May-20	27-May-20	-398		STS_Insta	il: Blast Resistant Metal D	pors\Frames SB Cross Passage #3	
STS.08.12.170	STS_Install: Blast Resistant Metal Doors\Frames SB Cross Passage #4	3	25-May-20	27-May-20	-398				pors\Frames SB Cross Passage #4	
STS.08.12.180	STS_Install: Blast Resistant Metal Doors\Frames SB Cross Passage #5	3	25-May-20	27-May-20	-398			i .	oors\Frames SB Cross Passage #5	
STS.34.23.1890	STS_Install: Tunnel Electrical - OCS Wires. Spacers, Insulators - SB Chinatown to North Limits	5	21-May-20	27-May-20	-277		_	i	Wires. Spacers, Insulators - SB Chinatow	n to North Limits
STS.34.41.2130	STS_Install; Traffic Signal Displays 5th St/Brannan		26-May-20	28-May-20	-288		_	all; Traffic Signal Displays 5	! '	
STS.34.42.2270	STS_Install: Train Control - Train Control Conduit - & JB's NB Portal To Moscone		20-Mar-17 A		-372				ntrol Conduit - & JB's NB Portal To Mosc	one
STS.34.42.2310	STS_Install: Train Control - Train Control Conduit - & JB's SB Portal To Moscone		20-Mar-17 A	29-May-20	-346		-	<u> </u>	ntrol Conduit - & JB's SB Portal To Mosc	
STS.08.12.0100	STS_Install: Blast Resistant Metal Doors\Frames NB Cross Passage #1		25-May-20	29-May-20	-379		_	t .	ntror Conduit - & JB's SB Portai To Mosc Doors\Frames NB Cross Passage #1	√11 0
313.00.12.0100	010_110talii. Diast Nesistalit ivietai Doolsti lailles 14D 01055 1 assaye #1	3	20-11/dy-20	20-11/1ay-20	-319		- 515_Inst	ali. Diasi kesistant ivietai L	ouis/rţaiiies NB Cioss Passage #1	
			Ma	A Central Subster Project S	Schedule			•	ne Serive Date 26-Dec-18	
		O 14		Remaining W			1	D-4- 1	Date: 26-Mar-20	









Appendix C PROJECT SCOPE AND FUNDING OVERVIEW

Project Overview


The Central Subway Project will construct a modern, efficient light-rail line that will improve public transit in San Francisco. This new 1.7-mile extension of Muni's T Third Line will provide direct connections to major retail, sporting and cultural venues while efficiently transporting people to jobs, educational opportunities and other amenities throughout the city.

The Central Subway Project is Phase 2 of the San Francisco Municipal Transportation Agency's (SFMTA) Third Street Light Rail Transit Project. Phase 1 of the project constructed a 5.1-mile light rail line along the densely populated 3rd Street corridor. It began revenue service in April 2007, restoring light-rail service to a high transit-ridership area of San Francisco for the first time in 50 years.

The Central Subway Project will extend the T Third Line from the 4th Street Caltrain Station to Chinatown, providing a direct, rapid transit link from the Bayshore and Mission Bay areas to So-Ma, Union Square and downtown.

Four new stations will be built along the 1.7-mile project alignment—an above-ground station at 4th and Brannan streets and three underground stations at Moscone Center, Union Square and Chinatown.

The Central Subway will run through the burgeoning technology and digital-media hub in SoMa, where dozens of companies have taken up residence along the 4th Street corridor. Increased



Project Overview - continued

transit options will attract new employers – the Central Subway makes travel more convenient throughout the corridor and improves connections to downtown, local and regional rail and the Muni bus system.

The Central Subway Project will contribute to San Francisco's economic competitiveness and help secure the city's status of a regional, national and global hub. It will provide a pollution-free transit option that will reduce the environmental impact of transportation in the city, save natural resources, reduce traffic congestion and improve public transit for thousands of San Franciscans.

Funding Overview

The Central Subway Project is funded by the federal government, the State of California, the Metropolitan Transportation Commission, the San Francisco County Transportation Authority (SFCTA) and the City and County of San Francisco.

The majority of funding for the Central Subway Project is expected to be provided by the Federal Transit Administration's (FTA) New Starts program, with a total commitment over the life of the project of \$942.2 million. To date, \$41 million in Department of Transportation Congestion Mitigation and Air Quality Improvement Program funds have been committed and expended.

With the addition in the December 2013 MPR of work to relocate the retrieval site for two tunnel boring machines (TBMs), the SFMTA's baseline budget for the Central Subway Project is \$1.588 billion. In total, about half of the Third Street Light Rail Transit Project's funding is from federal sources, with the remaining half from state and local sources. This is in line with the expectations of the FTA for New Starts-financed programs.

The table below summarizes the local, state and federal fund sources for both phases of the T Third Line including with the addition of the retrieval shaft to the Phase 2 totals.

T Third (Phase 1)		Central Subway (Phase 2 + Retrieval Shaft Relocation)	Total (Phase 1 + Phase 2 + Retrieval Shaft Relocation)	Percentage of Total	
Federal	\$123.380	\$983.225	\$1,106.605	49.5%	
State	\$160.700	\$471.100	\$631.800	28.2%	
Local	\$364.380	\$133.675	\$498.055	22.3%	
Total	\$648.460	\$1,588.000	\$2,236.460	100.0%	

All amounts in millions of dollars

The six charts that follow summarize use of fund sources by phase and with the addition of the retrieval shaft relocation additional budget and funding:

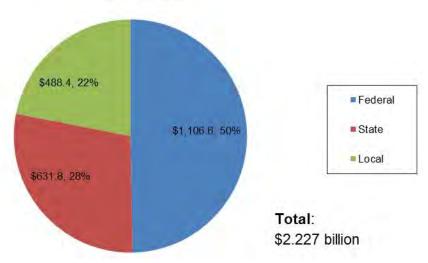
 Phase 1 + Phase 2 of the T Third Line federal, state and local funding percentages previous to the addition of the retrieval shaft relocation budget and funding in December 2013.

Funding Overview - continued

- Phase 2 Central Subway Project only total funding source percentages previous to the addition of the retrieval shaft relocation budget and funding.
- Phase 2 Central Subway Project only detail of the six State and Local funding sources previous to the addition of the retrieval shaft relocation.
- The next three charts that follow are the above three data sets above with the retrieval shaft relocation budget and funding added to the overall presentation.

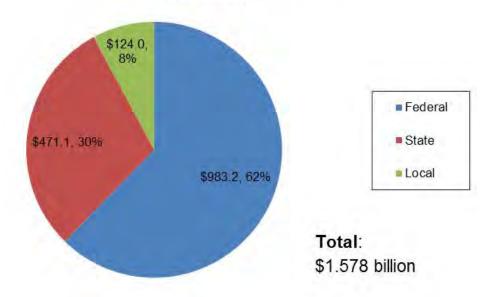
Third Street Light Rail Transit Project Funding

Phase 1 + Phase 2 (\$ in millions)



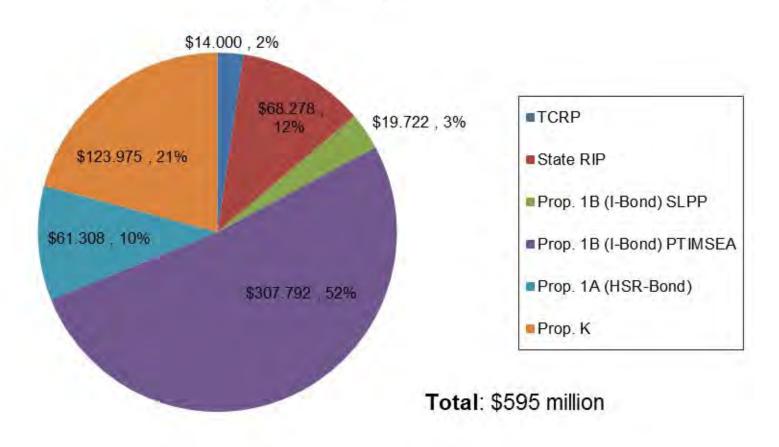
Central Subway Project Funding

Phase 2 (\$ in millions)



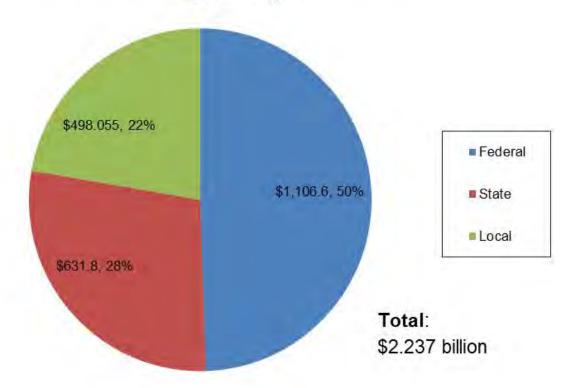
State and Local Funding

Phase 2 (\$ in millions)



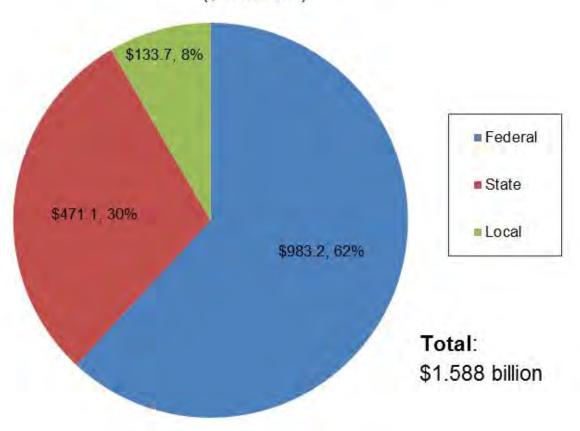
Third Street Light Rail Transit Project Funding

Phase 1 + Phase 2 + Retrieval Shaft Relocation (\$ in millions)



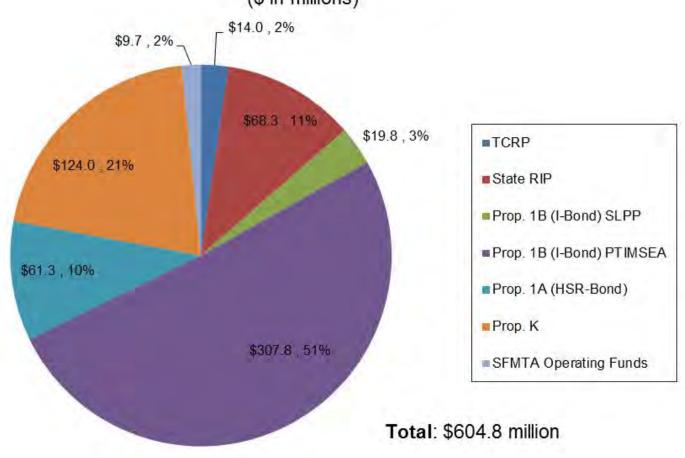
Central Subway Project Funding Phase 2 + Retrieval Shaft Relocation

(\$ in millions)



State and Local Funding

Phase 2 + Retrieval Shaft Relocation (\$ in millions)





Appendix D COMPLETED CONTRACTS

Moscone Station and Portal Utility Relocation

Contract 1250

Contractor: Synergy Project Management, Inc.

Budget/Expenditures							
Category	Amount						
Original Budget	\$11,227,316						
Expenditures Final	\$11,968,150						
Utility Reimbursements	(\$2,275,419)						
Final Program Cost	\$9,692,731						
Budget Impact (Underrun)	(\$1,534,585)						

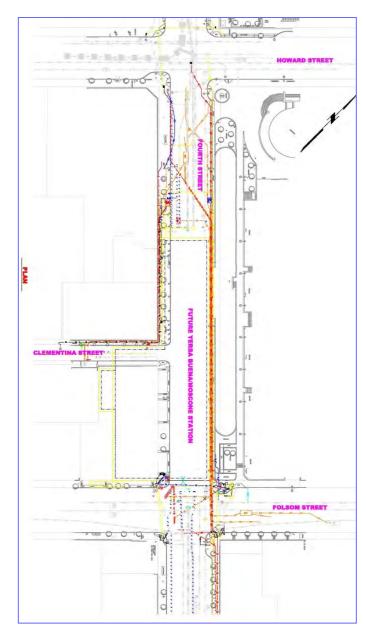
Contract Details	
Contract Awarded: N	ovember 17, 2009
Notice to Proceed:	January 4, 2010
Substantial Completion:	June 23, 2011
Contract Award Value:	\$ 9,273,939
Modifications Final :	\$ 2,694,211
Final Contract Value:	\$11,968,150

Status

- Work complete
- Project closeout administration and documentation
- Final Completion Date: June 23, 2011

Description

This project relocates utilities within the footprint of the proposed Yerba Buena/Moscone Station and the 4th Street Portal where the tunnel boring machines will descend underground. Also included is installation of building protections and monitoring of buildings adjacent to utility trenches.



Union Square/Market Street Station Utility Relocation

Contract 1251

Contractor: Synergy Project Management, Inc.

Budget/Expenditures							
Category	Amount						
Original Budget	\$22,199,847						
Expenditures Final	\$20,669,081						
Utility Reimbursements	(7,413,510)						
Final Program Costs	\$13,176,169						
Budget Impact (Underrun)	(\$9,023,678)						


Contract Details	
Contract Awarded:	December 7, 2010
Notice to Proceed:	January 12, 2011
Substantial Completion:	August 16, 2012
Contract Award Value:	\$16,832,550
Modifications Final:	\$3,836,531
Final Contract Value:	\$20,669,081

Status

- Final completion on October 15, 2012
- Completed punch list work
- Project Final Acceptance on November 15, 2013
- Completed final construction contract administrative closeout in June 2017

Description

This project relocates utilities for the Union Square/Market Street Station and temporarily reroutes existing trolley coach lines around the construction.



Central Subway Pagoda Palace Demolition

Contract 1277 Contractor: MH Construction

Work Description

Demolish and clear the former Pagoda Theater for use the site to recover the tunnel boring machines when tunnels are completed in 2015. Locate and supply contractor facilities and installations. Obtain permits and approvals and coordinate work with City agencies and utility companies. Furnish and install signs and distribute notices to the local community prior to commencing with construction, cleanup and remove of debris from the site.

- · Contract funded by SFMTA Operating funds
- Work was substantially completed September 24, 2013
- Completed administrative closeout in June 2016

Budget/Expenditures	
Category	Amount
Current Budget	\$648,976
Expenditures to Date	\$648,976

Contract Details	
Contract Awarded:	June 12, 2013
Notice to Proceed:	July 15, 2013
Substantial Completion:	Sept. 24, 2013
Contract Award Value:	\$498,995
Modifications to Date:	\$149,981
Current Contract Value:	\$648,976



Central Subway Tunneling

Contract 1252 Contractor: Barnard Impregilo Healy Joint Venture

Description of Work

1.5-mile twin bore tunnels from Hwy I-80 to North Beach using two tunnel boring machines (TBMs). Contractor procurement and installation of the TBMs; construction of the TBM launch box and retrieval shaft excavation support; Yerba Buena/Moscone Station and Union Square/Market Street Station end walls; tunnel excavation and installation of precast segmental lining, the 4th Street portal transition to the surface and cross passages. Throughout, settlement monitoring and protection of existing utilities, buildings and BART tunnels.

Status

Final Completion Date: May 15, 2015

Completed administrative closeout in November 2018

Budget/Expenditures				
Category	Amount			
Current Budget	\$239,973,354			
Other Project Budget	\$5,150,000			
Other Offset Credits	\$1,312,101			
Expenditures Final	\$233,511,253			

Contract Details						
Contract Awarded:	June 28, 2011					
Notice to Proceed 1:	January 27, 2012					
Notice to Proceed 2:	March 14, 2012					
Partial NTP 3:	April 12, 2012					
Notice to Proceed 3:	October 15, 2012					
Substantial Completion:	April 15, 2015					
Contract Award Value:	\$233,584,015					
Modifications to Date:	\$6,389,339					
Final Contract Value:	\$239,973,354					





Appendix E SBE PARTICIPATION

Quarterly Report

Current Report: October 2019 - December 2019



PROGRAM SUPPORT CONTRACTS – SBE PARTICIPATION

Appendix E presents the Central Subway Program Small Business Enterprise or SBE goals and the actual SBE participation achieved to date – as of December 31, 2019.¹

CS Program SBE Summary Table for Professional Services and Construction Contracts

The summary compares the dollar value of the Base Contracts, the SBE Contract Goals, the percent and dollar value expended to date and the SBE actual participation to date.

Appendix E - Monthly Progress Report - Reported Quarterly in 2019
CS Program SBE Summary Table for Professional Services and Construction Contracts

	CS Program SBE Summary Table for Professional Services and Construction Contracts									
				Α	В	С	D	E	F	G
	Contract No.	Contractor	Services/Segment	Contract Amount	SFMTA SBE Contract Goal	Contract Expenditur e to Date (Est.)	SBE Actual to Date	SBE Contract \$s = A * B	SBE Amount to Date '= C * D	Contractor's SBE Goal (in Bid)
A	Project Pro	ofessional Services	Contracts	millions		millions		millions	millions	
1	149	CS Partnership	Project Management	\$97.72	30%	\$85.75	32.4%	\$29.31	\$27.77	31.4%
2	156	Hill International	Project Controls Task 1	\$17.11	26%	\$10.12	29.3%	\$4.45	\$2.96	26.0%
3	155-1	PB Telemon	Tunnels Design	\$7.94	30%	\$7.90	30.2%	\$2.38	\$2.39	31.6%
4	155-2	CS Design Group	Stations Design	\$47.90	30%	\$43.70	31.6%	\$14.37	\$13.81	36.4%
5	155-3	HNTB, Inc B&C	Systems, Track & Surface Station Design	\$17.23	30%	\$15.99	25.3%	\$5.17	\$4.05	30.0%
	Subtotal Professional Services			\$187.90		\$163.46		\$55.69	\$50.97	
В	Project Co	nstruction Contra	cts	millions		millions		millions	millions	
1	1250	Synergy Inc	Utility Relocation 1	\$11.97	20%	\$11.97	97.2%	\$2.39	\$11.63	96.4%
2	1251	Synergy Inc	Utility Relocation 2	\$20.70	20%	\$20.70	87.4%	\$4.14	\$18.10	94.9%
3	1252	ВІН	Tunnels and Portal - in Construction	\$239.97	6%	239.97	5.8%	\$14.40	\$13.88	6.1%
4	1277	MH Construction	Pagoda Demolition	\$0.65	100%	\$0.65	100.0%	\$0.65	\$0.65	100.0%
5	1300	Tutor-Perini	Stations/Track/Systems - in Construction	878.92	20%	\$777.16	21.6%	\$175.78	\$167.76	25.5%
	Subtotal Construction Contracts		\$1,152.21		\$1,050.45		\$197.36	\$212.01		
	Contract	Contractor	Services/Segment	Base Contract	SFMTA Goal	Expenditur es	SBE Actual	= A * B	= C * D	Bid Goal
				Λ	R	C	n	F	F	G

SBE Summary Table Notes and Sources:

a) Column A is the base contract amount awarded. Column B is the Agency SBE goal percent for each contract awarded.

The SFMTA SBE Contract Goals are also on the Central Subway web site under the listing of on-going contracts – see "Closed and Awarded Contracts" at this link: http://centralsubwaysf.com/content/closed-and-awarded-contracts

b) Column C shows each contract's current amount expended to date (estimated) including accruals. Column D is the actual SBE percent level of each contract based on payments to date.

Column E is the expected SBE dollar amount when the contract amount is completed and the SFMTA SBE goal achieved using this calculation: Columns A * B = Column E, the SBE Expected \$ Amount.

Column F is the actual SBE dollar amount out of the total contract expenditure to date:

Columns C * D = Column F, the SBE Expended \$ Amount.

The source of the SBE Actual percent to date and dollar amounts are Progress Payment

¹ An SBE is a for-profit, small business concern with a three (3) year average gross revenue not exceeding \$14 million or \$12 million, depending on the scope of work to be performed, that is certified under any of the following programs: the State of California's Small Business Program with the Department of General Services ("State Program"), the City and County of San Francisco's LBE Program ("City Program"), or the California Unified Certification Program ("Federal DBE program").



Applications and Contractor's monthly submittals that may include the current estimated accruals. The BIH SBE percent is from the contractor's progress payment #40, Form 6.

- c) Column G, the Contractor's SBE Goal in the submitted bid, is background information that is not calculated in the table. The table source of the Contractor's SBE Goals is from the SFMTA Contract Compliance Office. A Contractor's SBE goal in the bid is one source used by SFMTA Contract Compliance to assess and propose the Agency's SBE goal for a contract.
- d) The three constructions contracts shown in **bold type**, **1250**, **1251 and 1277**, with gray background, are completed contracts. Little to no changes will be shown in future reports.
- e) The SBE Hill International Actual to Date SBE participation is 29.3% for the overall SFMTA contract. The Hill International data is for the Central Subway Task 1 portion of the Hill International contract to provide SFMTA Project Controls services and systems.
- f) The SBE SFMTA goal for Contract 1300 Tutor-Perini is 20% SBE with a provision of 50% for trucking.
 - The 1300 Tutor-Perini SBE percent Actual is based on the SBE data provided in Progress Payment #73 December 2019, SFMTA SBE FORM No. 6.
- g) The SBE SFMTA goal for Contract 1277 MH Construction was based on an SBE set-aside.

SBE Participation Details

The two tables that follow present the Central Subway's professional services and construction contract amounts, expenditures and SBE levels with additional details.



Active Professional Services Contracts - SBE Participation Details

	As of:	12/31/2019
Contract:	Project Management and Construction management	
Contract No.	CS-149 Central Subway Partnership*	
Status:	On-going	
	Base Contract Value	\$97,715,988
	Approved Change Orders	-0-
	Current Contract Value	\$97,715,988
	Expended to Date (est.)	88,563,203
	% Expended	90.6%
	SBE SFMTA Goal	30.0%
	SBE Participation	31.7%

Contract:	Project Controls Cost and Schedule Support	
Contract No.	CS 156 Hill International Task 1*	
Status:	On-going	
	Base Contract Value	\$17,112,873
	Approved Change Orders	-0-
	Current Contract Value	\$17,112,873
	Expended to Date (est.)	\$10,115,598
	% Expended	59.1%
	SBE SFMTA Goal	26.0%
	SBE Participation	29.3%

Contract:	Design Package 1 for CNs 125	0, 1251 and 1252
Contract.	Tunnels	
Contract No.	CS-155-1 PB / Telemon*	
Status:	Design is completed. Constructi	on support ongoing
	Base Contract Value	\$5,795,000
	Approved Change Orders (7)	\$2,145,159
	Current Contract Value	\$7,940,159
	Expended to Date (est.)	\$7,904,713
	% Expended	99.6%
	SBE SFMTA Goal	30.0%
	SBE Participation	30.2%

Contract:	Design Package 2 for 1253 UMS, 1254 CTS, 1255 YBM Stations.	
Contract No.	CS-155-2 Central Subway Design Group*	
Status:	Design is completed. Construction support ongoing	
	Base Contract Value	\$39,949,948
	Approved Change Orders (4)	\$7,950,658
	Current Contract Value	\$47,900,606
	Expended to Date (est.)	\$46,240,867
	% Expended	96.5%
	SBE SFMTA Goal	30.0%
	SBE Participation	30.0%

Contract:	DP 3 Systems, Track work, Sui	rface station.
Contract No.	CS-155-3 HNTB-B&C*	
Status:	Design is completed. Construction support ongoing	
	Base Contract Value	\$16,864,250
	Approved Change Orders (9)	\$368,002
	Current Contract Value	\$17,232,252
	Expended to Date (est.)	16,658,839
	% Expended	96.7%
	SBE SFMTA Goal	30.0%
	SBE Participation	25.2%

^{*} denotes accrual



Active and Completed Construction Contracts - SBE Participation Details

	Data as of:	
Contract:	Synergy Inc Utility Relocation	1 YBM & Launch Box
Contract No.		
Status:	Contract is completed and clos	sed out
	Base Contract Value	\$9,273,939
	Approved Change Orders	\$2,694,211
	Final Contract Value	\$11,968,150
	% Expended	100%
	SBE SFMTA Goal	20%
	SBE Participation To Date	97.2%
	Synergy Inc Utility Relocation 2	UMS
Contract No.		
Status:	Contract is completed and clos Base Contract Value	
		\$16,832,550
	Approved Change Orders	3,836,531
	Final Contract Value	\$20,699,081
	% Expended	100%
	SBE SFMTA Goal	20.0%
	SBE Participation To Date	87.4%
	Pagoda Palace Demolition / MI	H Construction
Contract No.	1277	
Status:	Contract is completed and clos	sed out
	Base Contract Value	\$498,995
	Approved Change Orders	\$149,981
	Final Contract Value	\$648,976
	% Expended	100%
	SBE SFMTA Goal	100%
	SBE Participation To Date	100%
	obb : andopador. To bato	
Contract:	Tunnels Barnard/Impregilo/Ha	lev
Contract No.		
	Contract is completed and clos	sed out
	Base Contract Value	\$233,584,015
	Approved Change Orders	\$6,389,339
	Current Contract Value	\$239,973,354
	Expended to Date (est.)	\$239,973,354
	% Expended	100%
	SBE SFMTA Goal	6.0%
	SBE Participation To Date	5.8%
Contract:	Stations and Systems / Tutor P	erini erini
Contract No.	1300	
	On-going	
	Base Contract Value	\$839,676,400
	Approved Change Orders	\$48,604,326
	Current Contract Value	\$888,280,726
	Expended to Date (est.)	\$814,071,152
	% Expended	91.6%
	SBE SFMTA Goal	20.0%
	SBE Participation To Date	20.0%

Photos on the next page:

(top to bottom) December 2019: At Chinatown Station, initial segments of escalators have been lowered into the Concourse level's future lobby area. Permanent light has been installed across struts above the platform area for Union Square Market Street Station. At Yerba Buena/Moscone Station, steel plates are adjusted for installation at the bottom of the concourse-to-platform escalators. Tracks and the surrounding concrete rail bed have been installed across the 4th and Brannan intersection at Surface, Track, and Systems.

central subway

Central Subway Project Office 530 Bush Street, Suite 400 San Francisco, CA 94108 Email: central.subway@sfmta.com





www.centralsubwaysf.com



www.twitter.com/central subway



www.facebook.com/centralsubway



www.centralsubwayblog.com



www.youtube.com/municentralsubwaysf



www.flickr.com/municentralsubway

This document is published by the SFMTA and the City and County of San Francisco as a service to individuals and agencies interested in the Central Subway Project. Funding for the Central Subway is made possible through funds provided by the Federal Transit Administration, the State of California, the Metropolitan Transportation Commission and the San Francisco County Transportation Authority.














SFMTA





Certificate Of Completion

Envelope Id: 8DF9EAC022D64A3EA37A119970FA608E

Subject: Please DocuSign: CS Transmittal 2585 March 2020 Monthly Progress Report.pdf

Source Envelope:

Document Pages: 132 Signatures: 1

Certificate Pages: 1 Initials: 0 Jaimie Chau

AutoNav: Enabled

Envelopeld Stamping: Disabled

Time Zone: (UTC-08:00) Pacific Time (US & Canada)

Envelope Originator:

Status: Completed

San Francisco, CA 94103 Jaimie.Chau@sfmta.com IP Address: 75.10.236.7

1 South Van Ness, 3rd Floor

Record Tracking

Status: Original

5/5/2020 9:14:45 AM

Holder: Jaimie Chau

Jaimie.Chau@sfmta.com

Location: DocuSign

Signer Events Nadeem Tahir Nadeem.Tahir@sfmta.com

CCSF - MTA - Municipal Transportation

Security Level: Email, Account Authentication (None)

Nadeem Talir

Signature

Signature Adoption: Pre-selected Style Using IP Address: 73.92.173.198

Timestamp Sent: 5/5/2020 9:57:30 AM

Viewed: 5/5/2020 1:45:55 PM Signed: 5/5/2020 1:46:17 PM

Electronic Record and Signature Disclosure:

Not Offered via DocuSign

In Person Signer Events	Signature	Timestamp
Editor Delivery Events	Status	Timestamp
Agent Delivery Events	Status	Timestamp
Intermediary Delivery Events	Status	Timestamp
Certified Delivery Events	Status	Timestamp
Carbon Copy Events	Status	Timestamp
Witness Events	Signature	Timestamp
Notary Events	Signature	Timestamp
Envelope Summary Events	Status	Timestamps
Envelope Sent	Hashed/Encrypted	5/5/2020 9:57:30 AM
Certified Delivered	Security Checked	5/5/2020 1:45:55 PM
Signing Complete	Security Checked	5/5/2020 1:46:17 PM
Completed	Security Checked	5/5/2020 1:46:17 PM
Payment Events	Status	Timestamps