# central **T** subway

## **Reflection and Public Art**

Hanging LED squares and glass panels are installed inside UMS' south concourse



## **Progress Report**

October 2019









This page intentionally left blank

## **Table of Contents**

Executive Summary5
Key Milestones6
Costs and Schedule7
Costs7
Earned Value Analysis7
Schedule Highlights8
Master Project Schedule 11
Contracts & Construction
Contract 1300 Stations, Surface, Track and Systems
Work Package1254 Chinatown Station14
Work Package1253 Union Square / Market Street Station
Work Package1255 Yerba Buena / Moscone Station
Work Package1256 Systems, Trackwork & Stations
Program Components
Community Outreach27
Quality Assurance
Risk Management
Program Safety & Security 32
Technical Capacity
Staffing
Third-Party Agreements and Licenses
LRV Procurement
Current Construction Activity and Progress Photos

See Table of Content page that follows for Cover Photo captions.

#### Table of Contents - continued

#### Appendices

Appendix A: Cost Report A	.1
Appendix B: Schedule Report B	1
Appendix C: Program Overview of Scope and Funding C	;1
Appendix D: Completed Contracts D	1
Appendix E: SBE Participation by Contract (Reported Quarterly)E	1

Central Subway Project Contact Information......E5



<u>Cover photo:</u> Recently-installed glass ceiling panels are accompanied by an array of framed LEDs inside the south concourse for Union Square/Market Street Station. The LEDs are part of a public art installation entitled Lucy in the Sky by artist Erwin Redl. More photos can be found starting on page 37.

<u>Above photo</u>: Rebar and concrete forms are being constructed at the south end of the Chinatown Station surface level worksite to build initial portions of the entrance structure and rooftop plaza. These are the first sections of Chinatown Station constructed above street level.

See the Appendix E final page for CS websites hyperlinks and public outreach on line resources. The Project main web site is at: <u>http://www.centralsubwaysf.com/</u>



A technician works to assemble machinery for the north concourse-to-platform elevator inside Yerba Buena/Moscone Station.

#### **Executive Summary**

**Chinatown Station -** Continued emergency ventilation fan installation on the concrete pads at Headhouse Under Platform level. Continued CMU wall curb installation on the Headhouse Underplatform level, Platform level, Lower Mezzanine, and Upper Mezzanine levels. Continued rebar installation, form work, and shotcrete for North and South Cavern headwalls. Continued shotcrete for slurry walls, installing drain mat and waterproofing for Intermediate, Lower Mezzanine, and Upper Mezzanine at Headhouse. Continued construction for south wall for PCC 50 Chinatown Plaza. Continued street work (minor), monitoring and surveying.

**Union Square/Market Street Station** - Platform Station: Continued construction of stairs and elevators. Continued installation of glass enclosure around elevators and escalators. Continued to install overhead plumbing, fire protection piping, and overhead fixture and electrical. Continued installation of unistrut grid for ceiling panels, overhead conduits/piping and LED Artwork. North Concourse: Continued construction of stairs and elevators. Continued installation of overhead fixture and electrical. Continued cement plaster finish in various rooms. Continued installation of dampers, electrical lights and overhead electrical, ceiling panels, and crystallized glass at ticket vending machine. Street/Surface: Continued waterproofing and installation of precast architectural concrete elements for USG terrace level. Continued installation of the rustic terrazzo sidewalk on the corner of Geary and Stockton Street.

**Yerba Buena/Moscone Station -** Continued installing Elevators 1 and 2. Continued installing steel for Elevators 3 and 4. Began installation of Headhouse roof. Completed installing waterproofing and ceramic tile in restrooms, locker rooms, and janitor room. Began installing station agent booth at Headhouse Concourse. Began installing terrazzo finish in Station Platform.

**Surface, Track and Systems**– Continued traction power conduit and other electrical conduit installation inside tunnel. Continued tunnel lighting installation. Continued walkway installation inside tunnel. Completed track installation in tunnel. Continued track installation on 4th Street. Continued 4th/Brannan platform construction. Continued 4th/Brannan pavement renovation.

Total project costs to date are \$1,444.33 million, an increase of \$16.03 million over last month. The total cost to date equals 91.5% of the total project budget of \$1.578 billion. The program is in the process of reevaluating the overall program schedule and cost.

The Stations Contractors' Safety Reports should show any accidents that may occur during the current month. The rates of work site accident incidents by the man hours worked continue to be below industry standards - see tables on page 33.


## **Key Milestones**

## UMS Glass Ceiling Panel and Public Art Installation




Steel framing is suspended from structural steel inside the station concourse.

MILESTONE	DATE EXPECTED
General	
Revenue Service	Summer 2021
Contract 1300 Stations, S	Surface, Track, Systems
Notice to Proceed (NTP 1)	June 17, 2013 (A)
Notice to Proceed (NTP 2)	January 12, 2014 (A)
Substantial Completion	June 29, 2020



Workers attach glass panels and LED squares, part of the public art program.



Electrical and communications systems are integrated into the public art installation.

## **Costs and Schedule**

#### Costs (See Appendix A for Details)

The Current Cost Estimate (CCE) for the Central Subway Project is **\$1.578 billion** in year of expenditure dollars (\$YOE). This total project cost is shown at the top of Report 7.1, Program Project Budget. This capital cost projection incorporates allocated and unallocated contingencies to cover the risks associated with the project completion. The Program is in the process of evaluating the Program's Estimate at Completion (EAC) as part of a workshop with FTA. When the report is finalized, the Program will adjust the overall Program budget and contingency.

Total net incurred costs for the project are \$1,444.33 million, a \$16.03 million increase over last month. The cost to date figure reflects expenditures through FAMIS 786 Report (\$1,399.62 million) plus the utilities joint trench Form B Reimbursement payment (\$12.51 million), invoices currently being processed (\$24.70 million) and estimates of outstanding pay requests (\$7.54 million). This incurred amount equals 91.5% of the total project budget of \$1.578 billion.

The current funding level to date is \$1,556.74 million and includes Low Carbon Transit Operations Program (LCTOP) Funds FY2019/2020 \$4,000,000 and Proposition B (City of San Francisco Adjusting Transportation Funding for Population Growth) FY2020 \$3,191,063 appropriated in September 2019 . This represents 98.7% of the total project budget and we anticipate the addition of \$21,558,937 to complete the funding of the program.

#### Earned Value Analysis

In October 2019 Report, the Preliminary Earned Value Analysis reports is based on the SFM-TA October Schedule Update. The Planned Value, Earned Value, Actual Cost, Percent Complete and resulting indexes as follows:

#### **Preliminary October Earned Value**

Overall Budgeted Cost:	\$1,578,300,000
Planned Value:	\$1,563,763,004
Earned Value:	\$1,424,333,334
Actual Cost:	\$1,444,330,796
Schedule Performance Index (SPI):	0.91
Cost Performance Index (CPI):	0.99
Percent Complete:	89.4%

\*October 2019 Notice: The City continues to experience problems that were caused by error and inaccuracy from the transition from FAMIS to Financial System Project (FSP). An updated methodology has been implemented within the financial reporting that will provide more accurate figures for transactions occurring in fiscal year 2020.

As we continue to address these data quality problems through data cleaning, you will continue to see monthly fluctuations as we detect and remove errors and inconsistencies from data in order to improve on the quality of data so that we will be able to report accurate data.

#### Schedule Highlights

The Master Project Schedule (MPS) below includes progress through October 2019. The October 2019 Schedule Update submittal from Contract 1300 Contractor was not submitted as the CN1300 Contractor has not provided the updated corrections to their June 2017 through July 2018 Schedule Updates. The Contract 1300 schedule represented in this report is based on the SFMTA October 2019 Schedule Update.

The MPS shows a forecast Revenue Service Date of Summer 2021 based on a revised assessment of the overall schedule and the current project conditions. The revised schedule has been evaluated with the FTA during a risk schedule and cost workshop in October. The Program continues to work with the FTA to adjust the Master Project Schedule.

The controlling critical (longest) path of the MPS runs through the electrical activities within the tunnel which are impacting the TPC's Startup and Testing and subsequently the rail activation process. The latest schedule shows the longest path running through the Surface, Tracks and Systems (STS).

SFMTA continues to meet with Contractor to discuss all schedule concerns and comments. TPC has not been able to correctly staff the project which could potentially delay the project. In order to achieve the Baseline work productivity, TPC needs to increase the number of crews assigned to electrical work, allowing concurrent work within the tunnel and stations in order to make this completion date possible. It also requires that the front end portion of ATCS Startup and Testing is performed concurrently with TPC's Startup and Testing followed by ATCS software testing in coordination with SFMTA Operations.

Contract 1300 Contractor submitted fifty-four (54) Schedule Updates from December 2014 to July 2019. SFMTA rejected twenty eight (28) Schedule Updates from January 2016 to April 2016 and June 2016 to June 2018 due to multiple and repetitive issues that vary from incorrect working sequences to unrealistic forecasted completion dates to artificially steering the schedule longest path through certain portions of the project. SFMTA approved as noted December 2014 through December 2015, and May 2016 Schedule Updates. Contractor has been directed to provide a Revised Schedule as required by the overall settlement agreement to maintain the forecasted project completion.

#### Contract 1300 - WP1253 UMS / WP1254R CTS / WP1255 YBM / WP1256 STS:

The Contractor, Tutor Perini Corporation's (TPC) baseline schedule is incorporated into the master program schedule. The preliminary SFMTA Contract 1300 October 2019 schedule is used within the October Report. The SFMTA Contract 1300 October 2019 schedule is based on the approved baseline schedule logic with adjustments made as mentioned above. The SFMTA will continue to use the SFMTA Contract 1300 schedule update as a forecasting tool going forward until the Contract 1300 Contractor submits an acceptable schedule that addresses all of SFMTA scheduling concerns.



A worker prepares a conduit threading machine inside the cross-cut cavern entrance for Chinatown Station.

#### Schedule Highlights - Continued

#### Work Package P-1254R (CTS) has performed the following work this month:

- Continued installing stair 5
- Continued electrical switchgear installation on the concrete pads and HVAC ductwork installation at Headhouse Platform level
- Continued Emergency Ventilation fan installation on the Concrete pads at Headhouse Under Platform level
- Continued CMU wall curb installation on the Headhouse Underplatform Level, Platform Level, Lower Mezanine and Upper mezzanine Levels.
- Continued shotcrete for slurry walls, installing drain mat and waterproofing for Intermediate, Lower Mezzanine, and Upper Mezzanine levels at Headhouse
- Continued rebar installation, formwork, and concrete for North/South Cavern Headwalls
- Continued removing temp wales and bracing at Headhouse
- Continued construction of South wall for PCC 50 Chinatown Plaza
- Continued street work (minor), ongoing monitoring and surveying

#### Work Package P-1253 (UMS) has performed the following work this month:

- Platform Station: Continued construction of stairs and elevators. Continued installation
  of glass enclosure around elevators and escalators. Continued to install overhead
  plumbing, fire protection piping, and overhead fixture and electrical. Continued installation of unistrut grid for ceiling panels and LED Artwork on Concourse Level. Continued installation of ceiling panels. Began installation of light fixtures and controls. Continued installation of floor drains on Concourse level. Continued installation of Curved
  Metal Panel on Platform Strut Level. Began installation of frames for doors on all Levels. Began preparation for installation of terrazzo on Platform level
- North Concourse: Continued construction of stairs and elevators. Continued installation of overhead plumbing, fire protection piping, and overhead fixture and electrical. Continued cement plaster finish in various rooms. Began installation of glass wall panels
- South Concourse: Continued installation of overhead electrical, ceiling panels, and crystallized glass at ticket vending machine. Continued installation of unistrut for ceiling panels and LED artwork. Began installation of glass wall panels. Began installation of terrazzo flooring
- Street/Surface: Continued waterproofing and installation of precast architectural concrete elements for USG terrace level. Continued installation of USG Roof level exhaust vent. Continued installation of the rustic terrazzo sidewalk on the corner of Geary and Stockton Streets. Began installation of granite curb and ramp, and preparation of sidewalk for bricks on Market and Ellis Streets

#### Work Package P-1255 (YBM) has performed the following work this month:

- Continued installing Elevators 1 and 2
- Continued installing steel for Elevators 3 and 4
- Began installation of Headhouse Roof

#### Schedule Highlights - Continued

- Continued installing roof at Vent Shaft
- Began installing duct work for Vent Shaft
- Continued installing sound dampers at Station Mezzanine
- Completed installing waterproofing and ceramic tile in restrooms, locker rooms, and janitor room
- Began installing station agent booth at Headhouse Concourse
- Continued installing finished floor in Station Concourse
- Began installing terrazzo finish in Station Platform
- Continued installing metal wall panels in Station Invert level

#### Work Package P-1256 (STS) has performed the following work this month:


- Continued traction power conduit and other electrical conduit installation inside tunnel
- Continued tunnel lighting installation
- Continued walkway installation inside tunnel
- Completed track installation in tunnel
- Continued track installation on 4<sup>th</sup> Street
- Continued 4<sup>th</sup>/Brannan platform construction
- Completed 4<sup>th</sup>/Brannan pavement renovation
- Continued pulling traction power cables on 4<sup>th</sup> Street



A crew carries gear and equipment past recently-installed HVAC ductwork on the platform level of the Chinatown Station headhouse.

0
$\square$
<b>D</b>
<b>G</b>
C
S
オ
0
0
Ľ
t
<b>D</b>

	Suma faire a	Ongriat	Inc								202		
a change of the	al manual more				8	4 01	8	8	8	01	8	8	Comparent of the
CENIKA	CENIKAL SUBWAY PROJECT	4///	03-Jun-03 A	24-Sep-21									CENIRAL SUBW
Program	Program Level Milestones	4858	A to-mul-to	29-1421								Program	evelMiestones
PJD1000	Central Subway Project Start	•	03-Jun-03 A										
MS0004A	Turnel Excavation Complete - Project Milestone #4A	•		05-Sep-14A									1
MS0019	Baseline Finish Date: 12-26-2018	•		29-Jul-21*								• Baseline F	Baseline Finish Date: 12-26-
6000SW	CSP Revenue Service Date	•		29-Jul-21*								CSP Rever	<ul> <li>CSP Revenue Service Date</li> </ul>
Prelimina	Preliminary Engineering Phase	2661	A 50-mul-50	07-Jan-10A									
Final Design	sign	1841	00-Jan-10 A	17-Jun-13.A									
Light Rai	Light Rail Vehicles	1/52	15-Apr-13.A	28-to-20			1 Light R	Light Rail Vehicles					
Real Estate	ute	3130	01-Aug-08 A	02-Jan-14A									
Construc	Construction Phase	3058	04Man-10 A	24-5ep-21									Construction Pha
Construct	Construction Support and Costs	3547	04-Jan-10 A	24-Sep-21								Ĩ	Construction Sup
Construct	Construction Utility Contract #1- MOS & Portal CN-1250	505	04-Jan-10 A	23-May-11 A	1								
Construct	Construction Utility Contract #2 - UMS CN-1251	643	12-Jan-11 A	15-Oct-12 A									
Construct	Construction Tunnels CN-1252	1518	08-Jun-11 A	28-Oct-19	ð	Construction Tunnels CN-1252	N-1252						
Construct	Construction STS P-1256 ATCS	1715	20-May-14 A	12-Oct-20					Construction \$15 P-1256 ATCS	TSP-1256ATCS	••••		
Construct	Construction STS P-XXXX Radio	195	27-Aug-19 A	09-Jul-20		1		<ul> <li>Construction</li> </ul>	Construction \$TS P-XXXX Radio				
Construct	Construction CN-1300	1916	03-Jun-13 A	21-Oct-20					Construction	1CN-1300			
CN-1300	CN-1300 Milestone	1916	17-Jun-13.A	21-Oct-20			4		CN-1300 Miles	estone			
Construct	Construction UMS Station P-1253	1853	17-Jun-13.A	24-Jui+20				<ul> <li>Construct</li> </ul>	Construction UMS Station P-1253	8			
Construct	Construction CTS Station P-1254R	1853	17-Jun-13.A	24-Jui+20				Construct	Construction CTS Station P-1254R	Sec.			
Construct	Construction YBM Station P-1255	1853	10-Jun-13.A	24-Jul-20				Construct	Construction YBM Station P-1255	8			
Construct	Construction STS P-1256	1853	03-Jun-13.A	24-Jui-20				Construct	Construction STS P-1256				
Project Start Up	art Up	371	23-Jul-20	29-Jul-21								Project Start Up	atlp
Unalloca	Unallocated Contingency	97	28-0et-19	29-1421	1	4						Vunallocate	Unallocated Contingency
00/700	Cost Activity Unallocated Contingency (LOE) -1.7.500.99.090.00 - Contingency	440	28-Oct-19	29-Jul-21								Cost Activ	Cost Activity Unallocated Col



Workers install piping which will become part of a fire suppression system on level five above the concourse for Chinatown Station.

## **Contracts & Construction**

#### **Construction Contracts In Progress**

#### Contract 1300: Combined Work Packages 1253, 1254, 1255, 1256

- Contractor:
- Tutor Perini Corporation
- Amount: \$878.92 million
- Contract Status: 89.82% complete construction

#### **Contracts Completed**

**Contract 1250: Moscone Station and Portal Utilities Relocation** 

Contract 1251: Union Square/Market Street Station Utility Relocation

Contract 1277: Pagoda Theater Site Demolition (Funded separately from the CS Project budget)

Contract 1252: Central Subway Tunneling

Contract SBE Participation (Updated Quarterly) See Appendix E

#### See Appendix D

## **Stations, Surface, Track and Systems**

Contract 1300 Contractor: Tutor-Perini Corporation

#### **Description of Work**

The Contract 1300 scope is to construct the Central Subway's three subway stations, one surface station, construct the 2,000 feet of surface track, and install track and operating systems throughout the new alignment. The separate station and systems work packages are presented in the following pages.

Work includes station finishes, AC and DC substations, elevators, escalators, lighting, emergency ventilation fans, HVAC fire alarm/ suppression/ protection, Cutter Soil Mixing, secant pile bottom up and Sequential Excavation Method construction, settlement monitoring, building protection, connecting to and modifying the BART Powell Street Station, PA, CCTV, signage, installation of fare collection equipment and station start-up and commissioning.

Contract D	etails		
Contract Awarded:	May 21, 2013	Budget/Expe	nditures⊾
Notice to Proceed:	June 17, 2013	Current Budget	\$861,639,691
Substantial Completion:	June 29, 2020	Other Project Offset	\$3,123,097
Contract Award Value:	\$839,676,400	Credits	
Modifications to Date (\$):	\$39,244,142	Expenditures to Date	\$790,139,228
Modifications to Date (Days):	870		
Current Contract Value:	\$878,920,542		

#### 1300 Summary Schedule

Activity Name	20	13			2	014			20	15			20	)16			20	117			20	)18			2	019
	2	Q3	Q4	Q1	Q2	Q3	Q4	Q1	Q2	Q3	Q4	Q1	Q2	Q3	Q4	Q1	Q2	Q3	Q4	Q1	Q2	Q3	Q4	Q1	Q2	Q3
CENTRAL SUBWAY PROJECT																										
Construction Phase																										
Construction CN-1300																										
CN-1300 Milestone	(			¢	 	1	-			(															(	Ć
Construction UMS Station P-1253																		1							ļ	
Construction CTS Station P-1254R														) 	,		 						, ,	1	i	
Construction YBM Station P-1255																										
Construction STS P-1256							i 				i 							ļ	i          		) 				i	

#### **Chinatown Station**

#### Contract 1300 - Work Package 1254R

#### **Description of Work**

This Work Package is to construct one subway station. Includes station finishes, AC and DC Traction Power substations elevators, escalators, lighting, emergency ventilation fans, HVAC fire alarm/ suppression/ protection, slurry wall top-down construction, settlement monitoring, building protection, PA, CCTV, signage, installation of fare collection equipment and station start-up and commissioning.

#### **Current Work Status**

- Continued installing stair 5
- Continued electrical switchgear installation on the concrete pads and HVAC ductwork installation at Headhouse Platform level
- Continued Emergency Ventilation fan installation on the Concrete pads at Headhouse Under Platform level
- Continued CMU wall curb installation on the Headhouse Underplatform Level, Platform Level, Lower Mezanine and Upper mezzanine Levels.
- Continued shotcrete for slurry walls, installing drain mat and waterproofing for Intermediate, Lower Mezzanine, and Upper Mezzanine levels at Headhouse
- Continued rebar installation, formwork, and concrete for North/South Cavern Headwalls
- Continued removing temp wales and bracing at Headhouse
- Continued construction of South wall for PCC 50 Chinatown Plaza
- Continued street work (minor), ongoing monitoring and surveying



#### Work Expected Next Month

- Continue installing GFRC panels at North and South Platform Caverns
- Continue installing Escalator 1 & 2 at North Platform Cavern
- Continue electrical switchgear installation at Headhouse Platform level
- Continue shotcrete for slurry walls, install drain mat and waterproofing for Concourse, Intermediate, Lower Mezzanine and Upper Mezzanine levels at Headhouse
- Begin stair 2 construction
- Begin installing traction power equipment at Traction Power room at Platform level
- Complete rebar installation, formwork, and concrete for North/South Cavern Headwalls
- Begin Arch closure composite wall and GFRC panel installation at Concourse level
- Continue CMU wall construction at all levels of Headhouse
- Continue construction of PCC 50
   Chinatown Plaza

#### **Chinatown Station**

#### Contract 1300 - Work Package 1254R

#### Three Month Look Ahead

- Complete GFRC panel installation at Platform Cavern
- Begin Elevator 1 & 2 installation
- Complete construction of Stair 2, and 3
- Continue Escalator 1 & 2 installatoin
- Begin installation of Escalator 3, 4, 5, and 6
- Concourse, Intermediate, Lower Mezzanine, Upper Mezzanine levels at Headhouse: Complete shotcrete on slurry walls, install drain mat, waterproof on shotcrete walls, build CMU partition walls
- Complete installing mechanical, electrical, plumbing, at Headhouse Underplatform and Platform Levels.
- Continue installing mechanical, electrical, plumbing at Concourse, Intermediate, Lower Mezzanine, and Upper Mezzanine levels at Headhouse
- Complete construction of Street level at Headhouse
- Continue construction of PCC 50 Chinatown
   Plaza
- Abandon dewatering wells on Stockton Street
- Begin street utility work on Washington Street



#### **Station Construction Progress Section**



#### Chinatown Station Construction Status - Continued

Contract I	Details	Budget/Expe	nditures ⊾
Contract Awarded:	May 21, 2013	Current Budget	\$257,567,810
Notice to Proceed:	June 17, 2013	Other Project Offset Credits	\$75,000
Substantial Completion:	June 29, 2020		
Contract Award Value:	\$247,567,810	Expenditures to Date	\$261,432,187
Modifications to Date (\$):	\$42,839,633		
Modifications to Date (Days):	870		
Current Contract Value:	\$290,407,443		

## CTS Three Month Schedule

Activity ID	Activity Name		2	019			2020	
		Sep	Oct	Nov	Dec	Jan	Feb	Mar
CENTRAL SUBV	NAY PROJECT							
Construction Pha	156							
Construction CN-13								
Construction CTS St								
Administrative / Mile								
Preconstruction								
Site Work / Utility Re	elocation					-		
Demolition								
Excavation & Suppo	ort		<b>i</b>					
Tunnel / Cavern Min	ing							
Cavern Lining								
Concrete/Shotcrete								
Structural Steel			1					
Masonry								
Mechanical								
Misc Metal								
Electrical								
Entrance Roof Lev	el							
Surface Level								
Upper Mezz Level								
Lower Mezz Level								
Concourse Level								
Platform Level								
CTS.26.50.235	CTS_PL 20 - Stair 5: Install - Conduit & Boxes For Light Fixtures							
CTS.26.50.250	CTS_PL 12 - Train Control Rm: Install - Conduit Back To LMZ Control Rm		<b>—</b>					
CTS.26.50.390	CTS_PL 20 - Stair 5: Pull Wire & Set Light Fixtures							
CTS.26.50.255	CTS_PL 18 - Main Elect Rm: Install - Conduit & Boxes For Light Fixtures		<b>—</b>					
CTS.26.50.165	CTS_PL 08 - Stair 5A: Install - Conduit & Devices for Lighting		1					
CTS.26.50.180	CTS_PL 09 - Aux Comm Rm: Install - Conduit & Devices For Lighting		1					
CTS.26.50.190	CTS_PL 18 - Main Elect Rm: Install - Conduit & Boxes for Light Switches\Sensors							
CTS.26.50.195	CTS_PL 15 - Traction Power Rm: Install - Conduit & Devices for Lighting							
CTS.26.50.325	CTS_PL 09 - Aux Comm Rm: Pull Wire- Lighting							
CTS.26.50.230	CTS_PL 06 - Stair 5A: Install - Hang Light Fixtures & Terminate							
CTS.26.50.400	CTS_PL 09 - Aux Comm Rm: Hang Fixtures & Terminate							
CTS.26.50.350	CTS_PL 15 - Traction Power Rm: Pull Wire - Lighting	L						
CTS.34.22.210	CTS_PL_Pull Cable & Terminate NB Positive Feeder Box PS03 to PS08 (Traction							
CTS.26.50.415	CTS_PL 15 - Traction Power Rm: Hang Light Fixtures & Terminate							
CTS.26.50.300	CTS_PL 16 - TP Substation Rm: Install - Conduit & Boxes For Light Fixtures		•					
CTS.26.50.290	CTS_PL 16 - TP Substation Rm: Install - Conduit & Boxes for Light Switches\Sen:							
CTS.26.50.410	CTS_PL 18 - Main Elect Rm: Pull Wire & Set Light Fixtures		1					

Schedule: Contract 1300 October 2019 Update

## **Union Square/Market Street Station**

#### Contract 1300 Work Package1253

#### Description of Work

This Work Package is to construct one subway station. Includes station finishes, AC and DC Traction Power substations elevators, escalators, lighting, emergency ventilation fans, HVAC fire alarm/ suppression/ protection, slurry wall top-down construction, settlement monitoring, building protection, PA, CCTV, signage, installation of fare collection equipment and station start-up and commissioning.

#### **Current Status This Month**

- Platform Station: Continued construction of stairs and elevators. Continued installation of glass enclosure around elevators and escalators. Continued to install overhead plumbing, fire protection piping, and overhead fixture and electrical. Continued installation of unistrut grid for ceiling panels and LED Artwork on Concourse Level. Continued installation of ceiling panels. Began installation of light fixtures and controls. Continued installation of floor drains on Concourse level. Continued installation of Curved Metal Panel on Platform Strut Level. Began installation of frames for doors on all Levels. Began preparation for installation of terrazzo on Platform level
- North Concourse: Continued construction of stairs and elevators. Continued installation of overhead plumbing, fire protection piping, and overhead fixture and electrical. Continued cement plaster finish in various rooms. Began installation of glass wall panels
- South Concourse: Continued installation of overhead electrical, ceiling panels, and crystallized glass at ticket vending machine. Continued installation of unistrut for ceiling panels and LED artwork. Began installation of glass wall panels. Began installation of terrazzo flooring
- Street/Surface: Continued waterproofing and installation of precast architectural concrete elements for USG terrace level. Con-



tinued installation of USG Roof level exhaust vent. Continued installation of the rustic terrazzo sidewalk on the corner of Geary and Stockton Streets. Began installation of granite curb and ramp, and preparation of sidewalk for bricks on Market and Ellis Streets

#### Work Expected Next Month

- Platform Station: Continue construction of stairs and elevators. Continue installation of glass enclosure around elevators. Continue installation of escalators. Continue installation of glass enclosure for escalators. Continue to install overhead plumbing, fire protection piping, and overhead fixture and electrical. Continue installation of unistrut grid for ceiling panels and LED Artwork on Concourse Level. Continue installation of ceiling panels. Continue installation of light fixtures and controls. Continue installation of Curved Metal Panel on Platform Strut Level. Continue installation of frames and begin installation of doors on all Levels. Continue preparation for installation of terrazzo on Platform Level and begin installation of terrazzo. Complete installation of Platform Level warning tiles and directional tiles. Complete installation of floor drains on Concourse level
- North Concourse: Continue construction of stairs and elevators. Continue installation of overhead plumbing, fire protection pip-

### **Union Square/Market Street Station**

#### Contract 1300 Work Package1253

ing, and overhead fixture and electrical. Continfinish cement plaster in various ue rooms. Continue installation of glass wall panels. Prepare for and obtain green tag for main electrical room. South Concourse: Continued installation of overhead electrical. Continued installation of unistrut for ceiling panels and LED artwork. Continued installation of ceiling panels. Began installation of glass wall pan-Began installation of terrazzo floorels. ing. Continue installation of glass wall panels. Complete installation of crystallized glass at ticket vending machine. Complete installation of terrazzo flooring

 Street/Surface: Continue waterproofing and installation of precast architectural concrete
 elements for USG terrace level. Continue installation of USG Roof level exhaust vent. Complete installation of the rustic terrazzo sidewalk on the corner of Geary and Stockton
 Streets. Continue installation of granite curb, brick sidewalk, and pedestrian ramps on Market Street and Ellis Streets. Begin and complete installation of mast arm north of Market
 Street. Begin installation of permanent historic streetlights foundation and poles


#### Three Month Look Ahead


Platform Station: Complete construction of • stairs and escalators. Complete CMU wall construction. Complete deck installation. Complete all structural concrete work. CoPlatform Station: CompPlatform Station: Complete CMU wall construction. Complete deck installation. Complete all structural concrete work. Continue installation of fireproofing. Continue construction of stairs and escalators. Continue terrazzo flooring. Continue installation of artwork on Concourse and Platform level. Continue installation of ceiling panels. Continue installation of light fixtures and controls. Continue installation of overhead plumbing, fire protection piping and overhead fixture and electrical. Continue installation of frames and installation of doors on all levels



- North Concourse: Continue terrazzo flooring. Continue installation of ceiling panels. Energize main electrical room. Begin installation of fire alarm system in USG.
- South Concourse: Continue construction of escalators and stairs. Continue terrazzo flooring. Continue installation of ceiling panels
  - Street/Surface: Complete installation of granite curb, brick sidewalk, and pedestrian ramps north of Market Street. Continue installation of glass roof walk artwork on USG Terrace level. Continue installation of precast architectural concrete elements for USG terrace level. Continue installation of permanent historic streetlights. Begin installation of traffic cabinets and permanent traffic signals

#### **Station Excavation and Construction Progress Section**





#### Union Square Market Street Station Construction - Continued

Contract Det	ails	Budget/Expend	ditures 🔺
Contract Awarded:	May 21, 2013	Current Budget	\$314,030,590
Notice to Proceed:	June 17, 2013	Expenditures to Date	\$284,223,033
Substantial Completion:	June 29, 2020		
Contract Award Value:	\$294,030,590		
Modifications to Date (\$):	\$7,744,337		
Modifications to Date (Days):	870		
Current Contract Value:	\$301,774,927		

#### UMS Three Month Schedule

tivity ID	Activity Name		1	2019			2020	
		Sep	Oct	Nov	Dec	Jan	Feb	N
CENTRAL SUBV	VAY PROJECT							
Construction Pha	ISE							
Construction CN-13								
Construction UMS St	···							
Administrative / Mile								
Preconstruction								
Engineering & Procu	irement							
Site Work / Utility Re								
Drilled Shafts								
Concrete/Shotcrete								
Structural Steel								
Masonry			<b>.</b>					
Mechanical								
Surface Level			<b>.</b>					
All Levels						<b></b>		
Concourse Level						1		
UMS.22.11.0220	UMS_CN_Install Sump Pump							
UMS.22.11.0160	UMS_CN_Install Floor Hydrants Concourse Level		l l					
UMS.23.74.0475	UMS_CN_Install Fan Coil Unit #12		•					
UMS.21.12.0255	UMS_CN_Install DSP &TSP Risers in Chase - Down To Mezz Lvl - Concourse S		<u> </u>					
UMS.23.74.0865	UMS_CN_Install Refrigerant Piping - FCU-#12 to Branch Selector Unit #12		•					
UMS.23.34.0275	UMS_CN_Install HVAC Aux Comm Rm Supply Fan SF-007		<b></b>					
UMS.23.34.285	UMS_CN_Install HVAC Elec Closet Supply Fan SF-004		<b></b>					
UMS.22.13.0120	UMS_CN07 - Connect Surface Drainage to Exisitng 8" Sewer Lateral.		•					
UMS.23.31.0305	UMS_CN_09 Install HVAC Duct Branches Mech Rm		<u></u>					
UMS.23.34.0295	UMS_CN_21 - Install HVAC Elec Closet Supply Fan SF-006		•					
UMS.23.74.0535	UMS_CN_Install Fan Coil Unit #18		1					
UMS.23.34.0305	UMS_CN_Install HVAC Elec Closet Supply Fan SF-005							
UMS.23.31.0150	UMS_CN_Install HVAC - Misc Duct Concourse Level Sectors 3-6		•					
UMS.23.31.0285	UMS_CN_Install HVAC Supply Main SF-001 to Cooling Units							
UMS.21.12.0215	UMS_CN_Install DSP Drops & FHCs - Concourse Sector 3		1					
UMS.22.11.0150	UMS_CN09_Install DCW - Sector 2		•					
UMS.23.31.0235	UMS_CN_Install HVAC Exhaust Main EXF-001 to Exhaust Air Plenum							
UMS.23.74.0945	UMS_CN_Install Refrigerant Rack Piping - ACCU's to Chase @ A/16							
UMS.23.74.0755	UMS_CN_Install Refrigerant Piping - ACCU #1 to Branch Selector Unit #12			 		L		
UMS.08.90.0360	UMS_Install Louvers For Vent Shaft @ Stair #1							
UMS.21.12.0205	UMS_CN_Install DSP Drop & FHC - Concourse Sector 2							
UMS.23.31.0335	UMS_CN_Install HVAC Exhaust Louver @ ACCU 1 & 2			_				
UMS.21.12.0245	UMS_CN_Install DSP Drops & FHCs - Concourse Sector 4							
UMS.23.31.0325	UMS_CN_Install HVAC Supply Louver @ - SF-002							

Schedule: Contract 1300 October 2019 Update

#### Contract 1300 - Work Package 1255

#### Description of Work

This Work Package is to construct one subway station. Includes station finishes, AC and DC Traction Power substations elevators, escalators, lighting, emergency ventilation fans, HVAC fire alarm/ sup-pression/ protection, slurry wall top-down construction, settlement monitoring, building protection, PA, CCTV, signage, installation of fare collection equipment and station start-up and commissioning.

#### **Current Status**

- Continued installing Elevators 1 and 2
- Continued installing steel for Elevators 3 and 4
- Began installation of Headhouse Roof
- Continued installing roof at Vent Shaft
- Began installing duct work for Vent Shaft
- Continued installing sound dampers at Station Mezzanine
- Completed installing waterproofing and ceramic tile in restrooms, locker rooms, and janitor room
- Began installing station agent booth at Headhouse Concourse
- Continued installing finished floor in Station
   Concourse
- Began installing terrazzo finish in Station
   Platform
- Continued installing metal wall panels in Station Invert level

#### Work Expected Next Month

- Continue installing steel for Elevators 3 and 4
- Begin placing terrazzo at Stairs 2 and 3.
- Pour sidewalk along Clementina
- Continue installation of Headhouse Roof
- Continue installation of Headhouse Vent Shaft
- Continue placing concrete floor at Headhouse Mezzanine
- Begin installing restroom fixtures at Head-




house Concourse

- Continue installing finished floor and station agent booth in Headhouse Concourse
- Begin installing toilets and lockers in Headhouse Concourse
- Begin installing doors and artwork in Headhouse Concourse
- Continue installing metal wall and ceiling in Station Concourse
- Begin installing doors in Station Concourse

#### Three Month Look Ahead

- Continue interior finishes on Mezzanine & Concourse Levels within Station Box
- Continue placement of stairs within Station and Headhouse
- Begin installation of sculpture at Surface level
- Complete installation of artwork in Headhouse Concourse
- Complete installation of Elevators 3 and 4

#### **Station Excavation and Construction Progress Section**



#### Yerba Buena Moscone Station Construction - Continued

Contract Details						
Contract Awarded:	May 21, 2013					
Notice to Proceed:	June 17, 2013					
Substantial Completion:	June 29, 2020					
Contract Award Value:	\$158,089,000					
Modifications to Date (\$):	\$3,241,425					
Modifications to Date (Days):	870					
Current Contract Value:	\$161,330,425					

Budget/Exp	enditures 🔺
	<b>A</b> 400.000.00

Current Budget	\$163,089,000
Other Project Offset Credits	\$415,331
Expenditures to Date	\$149,791,957

#### YBM Three Month Schedule

vity ID	Activity Name		20	19		2020 Jan Feb		
		Sep	Oct	Nov	Dec	Jan	Feb	
ENTRAL SUB	NAY PROJECT							
Construction Pha	186							
Construction CN-13								
Construction YBM S	••							
Preconstruction								
Excavation & Suppo	art		·····	 I		+		
Concrete/Shotcrete								
Electrical								
Concourse Level				1				
Mezzanine Level					-			
Platform Level								
YBM.26.24.1180	YBM_PL 106 - Aux Elect Rm: Terminations - Panelboard LCP-1N (Lighting Contro							
YBM.26.24.1370	YBM_PL 207 - Aux Elect Rm: Terminations - Panelboard 1SHL							
YBM.26.24.1100	YBM_PL 106 - Aux Elect Rm: Terminations - Panelboard 1NHL							
YBM.26.24.1130	YBM_PL 106 - Aux Elect Rm: Terminations - Panelboard E1NHL							
YBM.26.24.1400	YBM_PL 207 - Aux Elect Rm: Terminations - Panelboard E1SHL					1		
YBM.26.24.1430	YBM_PL 207 - Aux Elect Rm: Terminations - Panelboard LCP-1S							
YBM.34.22.0320	YBM_PL 001_Terminate NB Cable Positive Feeder Box PS05 (From PB-02)							
YBM.34.22.0300	YBM_PL 001_Terminate SB Cable - Positive Feeder Box PS06 (From PB-01)							
YBM.34.22.0280	YBM_PL 001_Terminate SB Cable - Positive Feeder Box PS02 to PS06			•				
YBM.34.22.0310	YBM_PL 001_Terminate NB Cable - Positive Feeder Box PS01 (From PB-02)					1		
YBM.26.24.1570	YBM_PL 106 - Energize Aux Elect Rm Panelboards			I.				
YBM.26.11.0961	YBM_PL 207 - Aux Elect Rm: Energize Panelboards			I.				
YBM.34.22.0290	YBM_PL 001_Terminate NB Cable - Positive Feeder Box PS01 to PS04			- E				
YBM.34.22.0250	YBM_PL 001_Termimate SB Cable - Positive Feeder Box PS03 (From PB-01)							
Under Platform Lev	vel							
Electrical - Transpor	tation							
Conveyances								
All Levels								
YBM.14.31.147	Escalator #1,2 Finish from Platform to Concourse Level							
YBM.14.21.115	Install Elevators #1, 2		•					
YBM.14.31.137	Electrical/ Terminate Escalator #1,2 from Platform to Concourse Level							
YBM.14.31.167	Assemble/ Install Escalator #3,4 from Concourse to SurfaceLevel							
YBM.14.31.187	Escalator #3,4 Finish from Concourse to Surface Level							
YBM.14.21.145	Install Elevators #3, 4					L		
YBM.14.31.177	Electrical/ Terminate Escalator #3,4 from Concourse to Surface Level		-					
YBM.14.31.207	Startup & Test Escalator #3,4 from Concourse to Surface Level							
YBM.14.31.197	Startup & Test Escalator #1,2 from Platform to Concourse Level							
YBM.14.21.125	Startup & Test Elevators #1, 2							
YBM.14.21.155	Startup & Test Elevators #3, 4		ļ		<b>—</b>			
Startup & Testing		·····						

Schedule: Contract 1300 October 2019 Update

#### Contract 1300 - Work Package 1256

#### **Description of Work**

This Work Package is to construct one Surface Station. Includes light rail track and systems, track invert, track safety walkways; light rail track and systems constructed on the 2,000 foot surface for the alignment from the tunnel portal, south to the tie-in to the existing Muni T-Line at Fourth and King Streets; and the surface Fourth and Brannan Street (FBS) Station.

#### **Current Status**

- Continued traction power conduit and other electrical conduit installation inside tunnel
- Continued tunnel lighting installation
- Continued walkway installation inside tunnel
- Completed track installation in tunnel
- Continued track installation on 4<sup>th</sup> Street
- Continued 4<sup>th</sup>/Brannan platform construction
- Completed 4<sup>th</sup>/Brannan pavement renovation
- Continued pulling traction power cables on 4<sup>th</sup> Street

#### Work Expected Next Month

- Continue 4<sup>th</sup>/Brannan platform construction
- Start artwork installation at 4<sup>th</sup>/Brannan station
- Continue traction power conduit and other electrical conduit installation inside tunnel
- Continue tunnel lighting installation
- Start OCS hanger installation inside tunnel
- Continue walkway installation inside tunnel
- Continue track installation on 4<sup>th</sup> Street
- Continue pulling traction power cables on 4<sup>th</sup> Street



#### Three Month Look Ahead

- Complete OCS/street light pole installation
- Continue OCS support/wire installation in tunnel and on 4<sup>th</sup> Street
- Continue 4<sup>th</sup>/Brannan platform construction
- Continue surface track installation
- Continue walkway installation inside tunnel
- Continue electrical conduit installation inside tunnel
- Continue tunnel lighting installation
- Continue pulling traction power cables on 4<sup>th</sup> Street

#### Systems, Trackwork, & Surface Station Construction - Continued

Contract I	Details	Budget/Expe	enditures
Contract Awarded:	May 21, 2013	Current Budget	\$126,952,290
Notice to Proceed:	June 17, 2013		\$120,952,290
Substantial Completion:	June 29, 2020	Other Project Offset Credits	\$2,632,766
Contract Award Value:	\$139,989,000	Expenditures to Date	\$94,692,051
Contract Award Value.	\$139,909,000		
Modifications to Date (\$):	(\$14,581,253)		
Modifications to Date (Days):	870		
Current Contract Value:	\$125,407,747		

#### Systems, Track and Surface Station Three Month Schedule

ivity ID	Activity Name			2019			2020		
		Sep	Oct	Nov	Dec	Jan	Feb	M	
CENTRAL SUBV	VAY PROJECT								
Construction Pha	se								
Construction CN-130									
Construction STS P-1									
Preconstruction			;						
Concrete/Shotcrete									
Tunnel Concrete									
Structural Steel									
Electrical				-					
Electrical - Transport	tation				_				
Trackwork									
Fourth Street									
Northbound Tunne	l or Trackway			1					
Southbound Tunne	•								
Track System Work									
No 13-Disp									
Chinatown Station									
Union Square Statio	DN CONTRACTOR CONTRA TOR CONTRACTOR CONTRA TOR CONTRACTOR CONTRA TOR CONTRA C		, and the second se						
Moscone Station			i i i i i i i i i i i i i i i i i i i						
Fourth/King Interse	ction								
Fourth Street									
Fifth Street									
Fourth/Brannan Sta	ation		1						
Harrison St Bryant St				-	-				
Brannan St			<mark>.</mark> !						
Townsend St			-						
Northbound Tunne	l or Trackway					T			
STS.26.05.1470	STS_Install: Tunnel Electrical - Unistrut For Conduit & Signal Supports - NB China								
STS.26.05.1490	STS_Install: Tunnel Electrical - Electrical Power Conduit & JB's - NB Chinatown to		1						
STS.26.05.1970	STS_Install: Tunnel Electrical - Emerg Tel/SFFD Tel/Blue Lights - NB Portal To Mc		1			1			
STS.26.05.0740	STS_Install: Tunnel Electrical - Electrical Power Conduit & JB's - NB Moscone to		<b>=</b>						
STS.28.05.0440	STS_Install: Tunnel Electrical - Mini-Power Centers EP1-EP9 - NB Portal To Mos								
STS.34.42.2270	STS_Install: Train Control - Train Control Conduit - & JB's NB Portal To Moscone		<b>i</b>						
STS.28.05.1570	STS_Install: Tunnel Electrical - Mini-Power Centers EP59-EP63 - NB Chinatown t		ļ.						
STS.34.42.0510	- STS_Install: Train Control - ATSC Entry Point Signage - Portal		1			t			
STS.26.05.0405	STS_Install: Tunnel Electrical - Traction Power Conduit - NB Portal to Moscone		<b>—</b>						
STS.26.05.3900	STS_Install: Tunnel Electrical -Pull/Terminate Power & Lighting - NB Portal To Mo:		<u> </u>						
STS.34.42.0900	STS Install: Train Control - ATSC Entry Point Signage - Moscone Station		1						
STS.26.05.4040	STS Install: Tunnel Electrical - Electrical Lighting Conduit & JB's - NB Moscone to								
STS.26.05.4060	STS_Install: Tunnel Electrical - Electrical Lighting Conduit & JB's - NB Union Squa								
STS.26.05.1120	STS Install: Tunnel Electrical - Electrical Power Conduit & JB's - NB Union Squar								

Schedule: Contract 1300 October 2019 Update

## **Program Components**

#### Community Outreach

#### Outreach public information, events and presentations for October 2019 include:

- Conducted Chinatown Mechant's Meeting
- Conducted Community Advisory Group Meeting
- Continued noise and dust mitigation meetings with Tutor Perini and community stakeholders
- Ongoing outreach to merchants and residents
- Conducted meetings and face-to-face visits with various merchant stakeholders along the alignment
- Preparation and dissemination of construction notices
- Produced quarterly construction update video and other multimedia content
- Responded to constituent complaints

#### **Outreach in Support of Mitigation and Monitoring**

- Team members participated in weekly progress to address neighborhood concerns
- Outreach and communication efforts continue in Chinatown, Union Square, and SOMA
- Weekly photo documentation of project work and editing
- Outreach team members met with SF Arts Commission representatives to align public art completion strategy
- Weekly construction update emails sent to list of approximately 700 residents and stakeholders

Central Subway Media Coverage							
Date	Title (with link to story)	Source	Reporter/ Writer				
10/8/2019	Chinatown is Open For Business!	SFMTA					
10/12/2019	We did this to ourselves, San Francisco. Now we have to live with it	San Francisco Chronicle	Carl Nolte				

#### Media Coverage

#### Quality Assurance

Quality Assurance monthly activity of oversight, surveillance, audits, proactive feedback and QA records actively involves the Project construction management staff, the resident engineers, the prime construction contractor and their subcontractors.

#### Stations and Systems Contract CN1300 Quality Assurance Monitoring Activities

- QA observation of all work in progress for all work packages
- QA observations of QC inspection, testing and documentation by Smith Emery for all work packages
- QA observation of station construction at CTS, UMS, and YBM
- QA observation of STS invert and plinth concrete placement and track installation
- QA observation of STS rail preparation and installation
- QA review of TPC's Quality Control (QC) Daily Inspection Reports posted to project records CM13 which includes TPC's Specialty Subcontractor's QC checklists, associated documentation and Smith Emery inspection and testing reports provided by TPC's subcontractor that provides laboratory and inspection services – including special inspections required for the City of San Francisco's Department of Building Inspection (DBI) for all permitted work
- QA participation in definable feature of work preparatory and initial phase meetings as scheduled by the contractor's QC manager
- QA participation in Weekly Work Package Progress Meetings for STS, YBM, UMS and CTS
- QA participation in Monthly Project Risk Mitigation, Safety and Security, and weekly Construction Management Board (CMB) meetings as scheduling constraints allow

#### **Document comment and review:**

- QA staff reviews quality related submittals, other submittals and Requests for Information (RFIs) as needed and requested to support the RE's and CM administration of the QCP
- QA staff performs random checks of the Contractor's independent field testing laboratory reports and results as provided by the Contractor's testing laboratory which includes concrete cylinders, shotcrete cores, and shotcrete C1550 flexural specimens
- Contractor Non Conformance Reports (CNCR) Status as indicated in the TPC QC CNCR Log:
  - Initial: 5 CNCRs are currently posted to the CNCR Log as INITIAL entries. (no change from September 2019) (C1300 is required to generate a CNCR within 24 hours of becoming aware of what appears to be nonconforming work).
  - Dispositioned (not acceptable): 25 CNCRs are currently posted to the CNCR Log as DISPOSITIONED (NOT ACCEPTABLE) and have been returned to the Contractor because the RE's review of the Contractor's proposed disposition determined that the proposed disposition is not appropriate and must be revised). (-1 change from September 2019)
  - Dispositioned: 29 CNCRs are currently posted to the CNCR Log as DISPOSI-TIONED and are being reviewed by associated SFMTA RE to verify that the

Contractor's proposed disposition is appropriate.) (+14 from September 2019)

- Approved: 45 CNCRs are currently posted to the CNCR Log as APPROVED because the suggested REPAIR dispositions have been approved and the CNCRs will remain open until the approved REPAIR procedure is performed. (+3 from September 2019)
- Closed: 355 CNCRs are currently posted to the CNCR Log as CLOSED. (+2 from September 2019)
- Voided: 50 CNCRs are currently posted to the CNCR Log as VOIDED (subsequent evaluation of the INITIAL CNCRs determined that a CNCR is not warranted). (no change from September 2019)
- 499 CNCRs are currently posted to the CNCR Log. (+8 from September 2019)

#### Notice of Non-compliance (NCN):

• Project QA has issued 29 NCNs

#### Audits:

- Previously, Project QA performed an audit of the Contractor's compliance with specified requirements for Project Coordination and Management Staff. The audit resulted in five findings and five Corrective Action Requests
- During this period, Project QA initiated an audit of the Contractor's compliance with document control and quality records requirements for the period

#### **QA Issues**:

- The Contactor does not have the required QC staff. Currently there are three vacancies
- The Contractor does not have QC on the site at all times during construction as required
- The Contractor continues to perform work in some instances prior to receipt of approved required submittals (including coordination and shop drawings) and RFIs with or without knowledge of the Contractors QC or responsible production supervision. This presents potential risk

#### **QA Concerns**:

- The contractor continues to furnish and install OCS poles without meeting prerequisite certification requirements. Project QA issued STS NCN 003. The Contractor has not responded
- The Contractor continues to VOID CNCRs without demonstrating that the work meets Contract requirements
- The Contractor is not identifying all nonconforming work as required by Contract
- The Contractor continues to perform CNCR repairs prior to receiving approval of the proposed repair procedures
- The untimely identification and mitigation (SFMTA approval) of "last minute items" remains an ongoing challenge to all involved and often generates nonconforming work. Project quality has not suffered to date; however the aforementioned concern remains
- Project schedule compression demands disrupting RE, design staff priorities, and work flows as

#### **Quality Assurance - Continued**

mentioned above; quality has not suffered but the concern remains

 CNCR 354, which documents that standard strength and not high strength 115 RE rail has been furnished and installed by Tutor Perini Corporation (TPC) the C1300 Contractor. CNCR 354 was dispositioned as Use-As-Is and was then rejected by SFMTA and returned to TPC QC to address the requirements of 34 11 14 *Rail*. SFMTA wrote a letter to TPC directing the removal of the nonconforming rail. SFMTA QA was informed by TPC's Project Manager that CNCR 354 would be voided. SFMTA QA's concern is that that CNCR 354 was voided by TPC perceived ambiguities in the Contract Documents without consideration of other Contract Document requirements. Noncofromance Notice NCN CT-001 was issued, directing TPC to reinstate CNCR 354. This issue is being closely monitored by SFMTA

#### **Other Program QA Practices Implemented:**

- Close-out of Corrective Action Requests: Close outs continued as required from Quality Assurance staff's audits, surveillances and PMOC quarterly reviews. The status is tracked in the Corrective Action Log that is available to the project team and the FTA PMOC
- Project QA continues to hold weekly meetings with the Resident Engineers, Assistant Resident Engineers, and QA inspectors of all stations to review project quality assurance procedures and requirements and to discuss contractor quality control requirements

#### **Risk Management**

Risk Mitigation Management Meeting No.121 was held on Tuesday, October 1, 2019. The members of the Risk Assessment Committee will review the top risks item in accordance with the risk summary sheet, which have been given a rating by The Committee of six and above.

During the monthly meeting, thirty-four (34) construction risks, two (2) revenue service risk and one (1) remaining requirement risk, will be tracked on the Project's Risk Register, in addition to, establishing strategies for mitigation and evaluating potential unforeseen issues or conditions.

The Risk Assessment Committee agreed to add (3) new construction risks to be tracked on the Risk Register.

The Committee will continue to follow risks and risks will be monitored and statuses updated with the use of the risk mitigation status sheets, providing monthly updates by the Risk owner to demonstrate the assigned mitigation strategy is being implemented. The program is in the process of evaluating the risk, schedule, and cost with FTA to ensure that the program has sufficient schedule and cost contingency.

#### **Top Risks**

Risk #	Risk Description	Risk Rating	Contract Phase	
255	Water leaks at YBM station, including water in conduits to both electrical room and TP room	10	YBM	
251	Physical activities missing (not defined) in the schedule / identify activities of undefined scope	8	STA	
205	Prolong period of CMod's creates additional cost/causes bad blood between Resident Engineer and Contractor	8	STA	
257	Systems Test Integration between components does not work; fails	8	RS	
253	Do not have adequate (subcontractor) resources defined to perform the work to meet schedule performance	6	STA	
238	Quality Program is ineffective in processing the nonconformance items causing schedule impacts	6	STA	
229	CN1300 System Acceptance Testing takes a prolonged amount of time	6	STA	
230	SFMTA Commissioning Coordination (inaccurate time for coordination or participation from Muni Ops)	6	STA	
261	Internal Staffing Resource Issue	6	GEN	
254	CPUC Field Certification - Not having enough staff to certify the work may slow down the process	6	STA	

#### Program Safety & Security

The San Francisco Municipal Transportation Agency is committed to the highest practical level of safety and security standards and practices in the public transit industry. The Safety and Security Management Plan (SSMP) components are reported on below as appropriate including, Safety and Security Committee, the Fire Life Safety and Security Committee the Construction Conformance Verification and Documentation and Contractor Safety and Security.

#### Project Management/Construction Management (PMCM) Team

Safety bulletin boards have subjects covering the daily job briefings. Weekly safety meetings are held on a weekly basis so all staff has an opportunity to attend. We hold a "bagel break" once a month to help generate interest and attendance at the meetings. These monthly meetings have helped to create a real team environment.

#### Safety Summary for the 1300 Stations Systems Track Construction Package

In October, there were a total of five incidents. Four were first aids and one was an injury. They consisted of one incident of foreign object in eye, a strained back, broken toe, bruised hand, and a bruised ankle.

As a deterrence to reduce crime, TPC management had installed motion detection cameras last month. Since the installation of the cameras, there have been two reported break-ins at the stations. TPC has repositioned the direction of the cameras in the hopes of catching the criminals.

#### Table 1300 Stations Construction Safety Record

Table 1300 below summarizes the Month to Date and Project to Date for the Stations, Systems and Track Construction contractor and subcontractors.

#### Next Month Look Ahead

#### 1300 Contract

- 1. At CTS, we continue to install GRFC panels, escalators, electrical switchgear installation, and waterproofing
- 2. At UMS, we continue to install stairs, elevators, escalators, overhead plumbing, fire protection piping, and overhead fixture and electrical
- 3. At the YBM station, we continue to install elevators, light fixtures, seismic joints, concrete floor, and traction power
- 4. At the STS station, we continue traction power conduit and other electrical conduit installation inside the tunnel.

#### Program Safety & Security - continued

Project Safety Record - Contract 1300	SAFETY GOALS						
Through Month End OCT 2019	OSHA Recordable Accidents, <3.4 Lost Time Cases, <1.6			4			
JOB TO DATE	Tutor	Subs	Total Project	Rate*			
OSHA Recordable Accidents	18	6	24	1.18			
Job Transfer or Restricted Duty Cases	0	0	0	0.00			
Lost Time Cases	7	1	8	0.39			
Total Project Incidents	25		32	1.57			
Man Hours Worked Through M/E OCT 2019	1,944,310	2,125,258	4,069,568				

YEAR TO DATE (Month ,Day, Year to Month, Day, Year)	Tutor	Subs	Total Project	Rate*
OSHA Recordable Accidents	17	2	19	5.52
Job Transfer or Restricted Duty Cases	0	0	0	0.00
Lost Time Cases	7	0	0	0.00
Total Project Incidents	1	0	0	0.00
Man Hours Worked Through M/E OCT 2019	339,060	349,537	688,596	

\* Rate is calculated based on number of incidents divided by total number of man hours worked multiplied by 200,000 man hours. OSHA Recordable Accidents - 2008 Construction Industry Rate for Highway, Street, and Bridge Construction = 3.9

\*Classifications change at a later date due to additional information becoming available, thereby, changing the numbers on the chart. For example, what was once classified as an accident can become a first aid which leads it to no longer being recordable.

#### **Technical Capacity**

In October 2019, the Program is in the process of hiring a STS Resident Engineer and is interested in identifying additional candidates to supplement the team in the areas of Office Engineers and persons with expertise in MEP Coordination.



Carpenters build concrete forms near the south end of the Chinatown Station surface worksite.

#### Staffing

The Central Subway Staffing Table shows Planned and Actual full-time equivalent staff (FTEs) working on the Program by organizational function and responsibility.

	Aug-	2019	Septemb	ber 2019	Oct-2	2019
	Planned	Actual	Planned	Actual	Planned	Actual
Project Management						
Program Management	6.60	5.70	6.60	5.70	6.60	5.70
Quality Assurance	1.80	1.00	1.80	1.00	1.80	1.00
Contract Administration	1.40	13.40	1.40	13.00	1.40	12.00
Community Outreach	5.50	2.50	5.50	2.00	5.50	2.00
Finance	2.00	0.00	2.00	0.00	2.00	0.00
Project Controls	4.80	4.65	4.80	4.65	4.80	4.65
Subtotal	22.10	27.25	22.10	26.35	22.10	25.35
Construction Management						
CM - CN 1252	0.00	0.00	0.00	0.00	0.00	0.00
CM - CN 1300	21.55	28.00	21.55	31.00	21.55	28.50
Design Support - CN 1252	0.00	0.00	0.00	0.00	0.00	0.00
Design Support - CN 1300	9.00	9.00	9.00	13.00	9.00	13.00
Subtotal	30.55	37.00	30.55	44.00	30.55	41.50
Start Up						
Start Up / Safety & Security	5.95	1.20	5.95	1.20	5.95	1.20
Subtotal	5.95	1.20	5.95	1.20	5.95	1.20
Total	58.60	65.45	58.60	71.55	58.60	68.05


#### **Third-Party Agreements**

No activity in this reporting month.

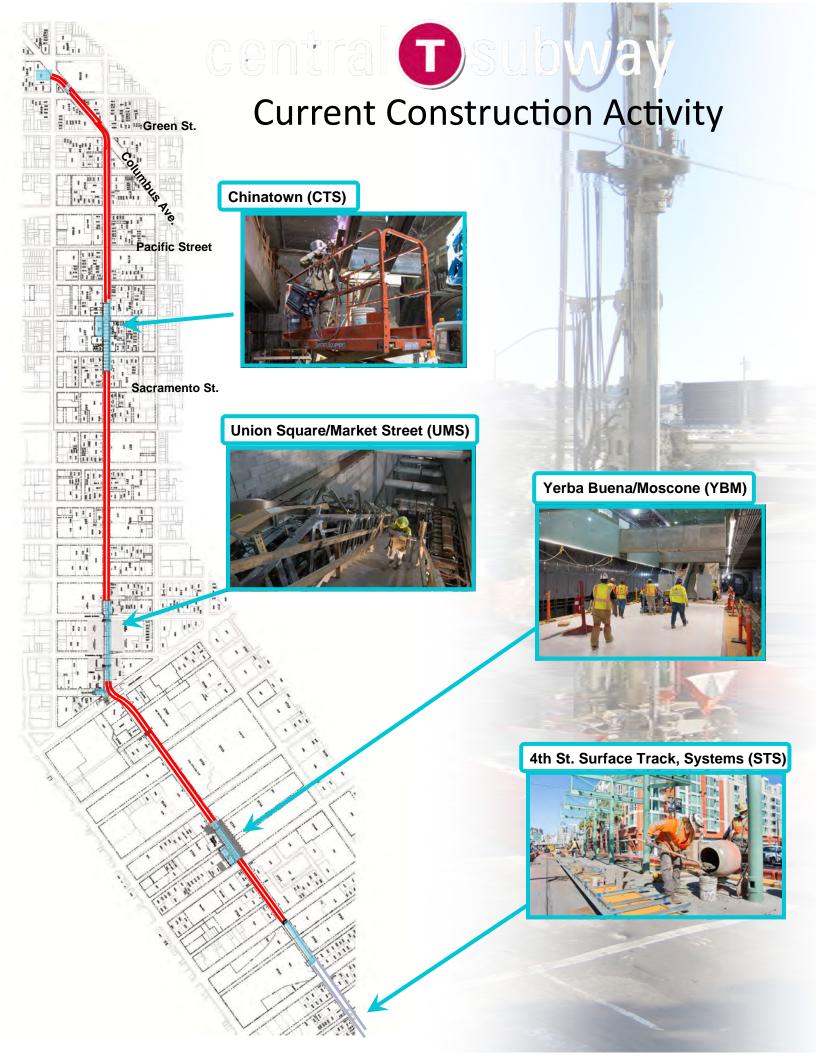
#### **LRV Procurement**

SFMTA has initiated a new light rail vehicle procurement to acquire up to 260 vehicles over the next 15 years. The scope includes the design, manufacture, delivery and testing of up to 260 light rail vehicles together with associated services, spare parts, special tools, training and documentation. This includes an initial delivery of 24 cars, scheduled for delivery from 2017 - 2018 to supplement the fleet when the SFMTA's Third Street Phase 2 - Central Subway Project extension opens.

The delivery of 24 vehicles related to Central Subway has been completed.




Looking south inside the concourse level for Chinatown Station's headhouse, light pours in the main access shaft adjacent to steel framing being assembled to reinforce a future staircase.



# CTS




A welder attaches steel brackets to framing poised to carry the main staircase from the surface into the concourse level of Chinatown Station's headhouse.



Workers thread and bend sections of conduit used as part of utility installation work on the platform level of the Chinatown Station headhouse.

# CTS—continued




Heavy duty steel reinforcing is being welded in place to support a future staircase leading from the upper mezzanine level down to the future station lobby for Chinatown Station.




A crew builds massive, arched concrete forms at the entrance to the cross-cut cavern leading into the Chinatown Station platform cavern.

# UMS




A worker carries supplies up the long flight of stairs at the north end of the Union Square/Market Street Station, where escalators are being installed.



Insulated sheathing is installed inside the north concourse for Union Square/Market Street Station, where it curves west toward the entrance at Geary and Stockton.

# UMS-continued



Glass ceiling panels and an LED array are being installed inside the south concourse for Union Square/Market Street Station. The LED panels will be a public art piece by Erwin Redl called Lucy in the Sky.



Slick-resistant terrazzo steps are being installed at the north entrance for Union Square/Market Street Station, inside the entrance structure nestled into the southeast corner of the square.

# YBM




A layer of white terrazzo has been poured down the length of the platform for Yerba Buena/Moscone Station.



Permanent lighting is being installed on the Yerba Buena/Moscone Station platform.

# YBM - continued



A worker tightens bolts on a panel inside the lowest level of Yerba Buena/Moscone Station, where many systems and utilities hum away.




Steel framing and other structural elements are being installed as part of surface-toconcourse elevator shaft construction for Yerba Buena/Moscone Station.

# STS




Concrete is mixed on site to build a small staircase at the north end of the 4th and Brannan surface platform, in addition to other structural work being finished there.



Crews have installed tactile paving tiles at the edges of the 4th and Brannan surface platform, to help the visually impaired know where the edge of the platform is.

# STS - continued



A trench at the entrance ramp of the 4th Street tunnel portal is looked over and cleaned out and rebuilt.



Workers walk north up the northbound tunnel S-curve underneath the Market Street Subway, where one can faintly hear BART trains pass overhead.



Connecting people. Connecting communities.

# Appendix A

# **DETAIL COST REPORTS**

\*October 2019 Notice: The City continues to experience problems that were caused by error and inaccuracy from the transition from FAMIS to Financial System Project (FSP). An updated methodology has been implemented within the financial reporting that will provide more accurate figures for transactions occurring in fiscal year 2020.

#### 1. PROJECT COST

The Current Cost Estimate (CCE) for the Central Subway Project is \$1.578 billion in year of expenditure dollars (\$YOE). This total project cost is shown at the top of Report 7.1, Program Project Budget. This capital cost projection incorporates allocated and unallocated contingencies to cover the risks associated with the project completion. The Program is in the process of evaluating the Program's Estimate at Completion (EAC) as part of a workshop with FTA. When the report is finalized, the Program will adjust the overall Program budget and contingency.

Total net incurred costs for the project are \$1,444.33 million, a \$16.03 million increase over last month. The cost to date figure reflects expenditures through FAMIS 786 Report (\$1,399.62 million) plus the utilities joint trench Form B Reimbursement payment (\$12.51 million), invoices currently being processed (\$25.89 million) and estimates of outstanding pay requests (\$6.34 million). This incurred amount equals 91.5% of the total project budget of \$1.578 billion.

The current funding level to date is \$1,556.74 million and includes Low Carbon Transit Operations Program (LCTOP) Funds FY2019/2020 \$4,000,000 and Proposition B (City of San Francisco Adjusting Transportation Funding for Population Growth) FY2020 \$3,191,063 appropriated in September 2019. This represents 98.7% of the total project budget and we anticipate the addition of \$21,558,937 to complete the funding of the program.

		PP PERIOD	PROG PYMT
CONTRACT	PP NO	то	AMOUNT
CS155.1*	69	3/31/2016	\$ 13,280.00
CS155.1*	70	6/30/2016	\$ 24,327.00
CS155.1*	71	9/30/2016	\$ 65,000.00
CS155.1*	72	12/30/2016	\$ 50,000.00
CS155.1*	73	3/31/2017	\$ 35,282.00
CS155.2	112	6/30/2019	\$ 250,911.62
CS155.2	113	7/31/2019	\$ 250,911.62
CS155.2*	114	8/31/2019	\$ 250,911.62
CS155.2*	115	9/30/2019	\$ 250,911.62
CS155.2*	116	10/31/2019	\$ 250,912.62
CS155.3	110	5/31/2019	\$ 46,965.45
CS155.3	111	6/30/2019	\$ 62,774.96
CS155.3*	112	7/31/2019	\$ 62,774.96
CS155.3*	113	8/31/2019	\$ 62,774.96
CS155.3*	114	9/30/2019	\$ 62,774.96

		PP PERIOD	PROG PYMT
CONTRACT	PP NO	то	AMOUNT
CS155.3*	115	10/31/2019	\$ 62,774.96
CN1300	70	9/30/2019	\$ 10,850,128.00
CN1300	71	10/312019	\$ 12,983,298.00
CS149*	125	4/30/2019	\$ 1,198,779.28
CS149*	126	5/31/2019	\$ 1,198,779.28
CS149*	127	6/30/2019	\$ 1,198,779.28
CS149*	128	7/31/2019	\$ 1,198,779.28
CS149*	129	8/31/2019	\$ 1,198,779.28
CS149*	130	9/30/2019	\$ 1,198,779.28
CS149*	131	10/31/2019	\$ 1,198,779.28
CS156*	95	10/31/2018	\$ 20,701.47
CS156*	96	11/30/2018	\$ 20,701.47
CS156*	97	12/31/2018	\$ 20,701.47
other accruals*		10/31/2019	\$ (1,856,137.03)

\* Estimated Amount

\$ 32,234,136.69

#### 2. CONTINGENCY ALLOCATIONS AND USAGE

The current Total Project Contingency is negative \$7.88 million. The Contingency Drawdown Curve is shown in Report 7.3. Follows by Report 7.4 Contingency Management Trend Report with the Remaining Contingency after Approved Changes Deducted contingency items in column "i".

In this reporting period, both Contract 1252 Tunnel and CN1300 Station did not process any contract modifications. Refer to Report 7.5 for approved contract modifications and potential changes.

#### 3. BUDGET TRANSFERS

No budget transfers in this reporting period.

#### 4. <u>FORM B</u>

The Utilities Joint Trench Form B Details is listed in the Table A2 below. Total utilities joint trench Form B Reimbursement payment to three construction contracts is \$12.51 million.

TABLE A2: UTILITIES JOINT TRENCH FORM B DETAILS	[A] Mar 2015 BUDGET	[B] EXPENDED TO DATE	Associated Cost Account
1.3.491.07.040.02 - FORM B - CN1250			1.3.081.07.040.02 - 1UTL:SITEWORK:
UTILITY REIMBURSEMENT	(2,275,419)	2,463,325	UTILITIES & RELOC
1.3.491.08.040.02 - FORM B - CN1251			1.3.082.08.040.02 -
UTILITY REIMBURSEMENT	(7,618,412)	3,608,217	2UTL:SITEWORK:UTILITIES&RELOCATE
1.3.491.02.040.02 - FORM B - CN1252			1.3.083.02.040.02 - TUNN:Sitework:Utilities &
UTILITY REIMBURSEMENT	(254,050)	3,975,656	Relocate
1.3.491.04.040.02 - FORM B - CTS: CN1300			1.3.085.04.040.02 - CTS.1254: SITE
UTILITY REIMBURSEMENT	(451,703)	443,046	UTILITIES, UTILITY RELOCA
1.3.491.09.040.02 - FORM B - STS: CN1300			
UTILITY REIMBURSEMENT	(1,000,000)	1,053,691	
1.3.491.03.040.02 - FORM B - UMS:			1.3.084.03.040.02 - UMS.1253: SITE
CN1300 UTILITY REIMBURSEMENT	(528,370)	467,600	UTILITIES, UTILITY RELOCA
1.3.491.05.040.02 - FORM B - YBM:			1.3.086.05.040.02 - YBM.1255: SITE
CN1300 UTILITY REIMBURSEMENT	(100,000)	495,879	UTILITIES, UTILITY RELOCA
TOTAL	(12,227,954)	12,507,414	

#### 5. EARNED VALUE (EV) ANALYSIS

In October 2019 Report, the Preliminary Earned Value Analysis reports is based on the SFMTA October Schedule Update. The Planned Value, Earned Value, Actual Cost, Percent Complete and resulting indexes as follows:

#### Preliminary October Earned Value

Overall Budgeted Cost:	\$1,578,300,000
Planned Value:	\$1,563,763,004
Earned Value:	\$1,424,333,334
Actual Cost:	\$1,444,330,796
Schedule Performance Index (SPI):	0.91
Cost Performance Index (CPI):	0.99
Percent Complete:	89.4%

t
cha
БV
A,
M
S

# OCTOBER 31, 2019 Update

Activity ID Activity Name	Start	Finish	Performance % Complete	Budgeted Total Cost	Planned Value Cost (PV)	Earned Value Cost (EV)	Actual Total Cost (AC)	CPI	R
CENTRAL SUBWAY PROJECT	03-Jun-03 A	14-Aug-23	89.38%	\$1,578,299,999.95	\$1,563,763,004.02	\$1,424,333,333.97	\$1,444,330,795.55	66.0	0.91
Preliminary Engineering Phase	03-Jun-03 A	07-Jan-10 A	100%	\$46,542,061.34	\$46,542,061.02	\$46,542,061.02	\$46,542,060.53	1.00	1.00
Final Design	08-Jan-10 A	17-Jun-13 A	100%	\$115,075,987.10	\$115,075,987.06	\$115,075,987.06	\$113,950,952.17	1.01	1.00
Light Rail Vehicles	15-Apr-13 A	28-Apr-20	8.25%	\$16,800,000.00	\$26,385,653.00	\$2,177,131.58	\$11,929,246.72	0.18	0.08
Real Estate	01-Aug-08 A	15-May-15 A	100%	\$32,140,417.71	\$37,405,895.00	\$37,405,895.00	\$30,543,064.53	1.22	1.00
Construction Phase	03-Jan-10 A	05-May-22	90.03%	\$1,360,858,864.80	\$1,328,833,951.45	\$1,223,132,259.31	\$1,241,365,471.60	0.99	0.92
Construction Support and Costs	03-Jan-10 A	05-May-22	94.69%	\$210,224,127.80	\$199,862,849.06	\$189,250,560.90	\$185,045,660.78	1.02	0.95
Construction Utility Contract #1- MOS & Portal CN-1250	04-Jan-10 A	23-May-11 A	100%	\$11,968,150.00	\$11,968,150.00	\$11,968,150.00	\$11,968,150.00	1.00	1.00
Construction Utility Contract #2 - UMS CN-1251	12-Jan-11 A	15-Oct-12A	100%	\$20,669,081.47	\$20,794,582.00	\$20,794,582.00	\$20,669,081.47	1.01	1.00
Construction Tunnels CN-1252	08-Jun-11 A	28-Oct-19	93.05%	\$233,511,253.03	\$251,069,047.23	\$233,608,974.28	\$233,511,253.34	1.00	0.93
Construction STS P-1256 ATCS	20-May-14 A	16-Oct-20	11.81%	\$18,036,709.00	\$14,962,437.64	\$2,129,643.60	\$0.00	0.00	0.14
Construction STS P-XXXX Radio	27-Aug-19 A	09-Jul-20	0.8%	\$4,809,852.50	\$981,777.98	\$38,735.60	\$32,098.00	1.21	0.04
Construction CN-1300	03-Jun-13 A	27-Oct-20	89.82%	\$861,639,691.00	\$829,195,107.54	\$765,341,612.91	\$790,139,228.01	0.97	0.92
Unallocated Contingency	28-Oct-19	27-Aug-21	%0	\$6,882,669.00	\$9,519,456.49	\$0.00	\$0.00	0.00	0.0
Project Management	30-Aug-21	14-Aug-23	%0	\$0.00	\$0.00	\$0.00	\$0.00	0.00	0.00

#### Earned Value Analysis and Definitions

**SPI** is a measure of schedule efficiency on a project. It is the ratio of earned value (EV) to planned value (PV). A SPI equal to or greater than one indicates more work was completed than planned and a value of less than one indicates less work was completed than planned. A value of less than 0.9 is unfavorable.

**CPI** is a measure of cost efficiency on a project. It is the ratio of earned value (EV) to actual cost value (AC). A CPI equal to or greater than one indicates a cost under run and a value of less than one indicates a cost overrun. A value of less than 0.9 is unfavorable.

Cost Element Group	Planned Value (Primavera)	Earned Value (Primavera)	Actual Cost (SFMTA Cost Accounting (SAP)
Prelim. Engineering	Expenditure Plan Level of Effort (LOE)	Equals to Planned Value (LOE)	Time Keeping; Vendor Accruals and Invoices
Final Design	Expenditure Plan Level of Effort (LOE)	Equals to Planned Value (LOE)	Time Keeping; Vendor Accruals and Invoices
Procurement	Planned Delivery Date	Actual Delivery Date	Time Keeping; Vendor Accruals and Invoices
Real Estate	Expenditure Plan Level of Effort (LOE)	Equals to Planned Value (LOE)	Time Keeping; Vendor/ Material Accruals and Invoices
Construction	Schedule of Work	% Complete* x Budget at Completion (BAC)	Vendor Accruals and Invoices
Sub-Total	Performance Measurement Baseline (PMB)	Total Earned Value	Total Actual Cost
Below the Line	+ Contingency		
Total	Approved Budget		

The following earning rules are established for each of the phase:

#### 6. FUNDING SUMMARY

The Funding Available Table below shows the total awarded funds to date vs. the total committed funds from the Project's funding sources.

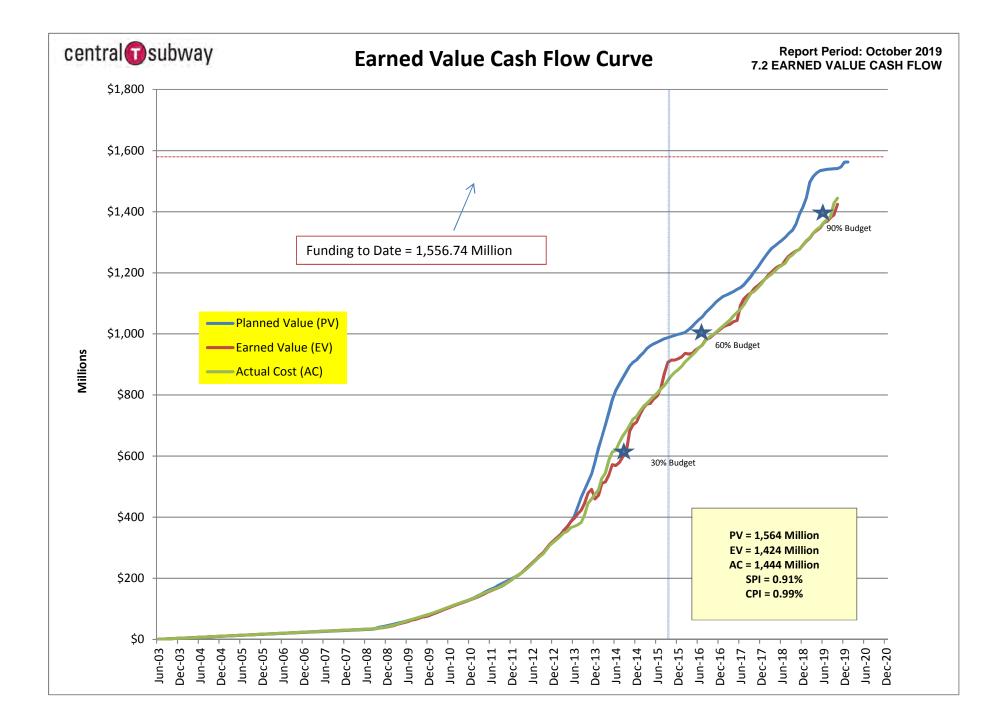
Funding Available Table							
	Fun	ding					
	Committed Funding Sources	Total Awarded Funds to Date					
Federal							
Sect. 5309-NS	\$942,200	\$942,200					
Sect. 5307-OBAG	\$15,980	\$15,980					
CMAQ	\$41,025	\$41,025					
Federal Subtotal	\$999,205	\$999,205					
State							
TCRP	\$14,000	\$14,000					
State RIP	\$12,498	\$12,498					
Prop. 1B (I-Bond) PTIMSE	\$308,601	\$307,792					
Prop. 1A (HSR-Bond)	\$61,308	\$61,308					
State Subtotal	\$396,407	\$395,598					
Local							
LCTOP	\$4,000	\$4,000					
Operating	\$4,970	\$0					
MTA	\$0	\$0					
Prop. B Pop Baseline	\$26,985	\$16,055					
Prop. K	\$143,542	\$138,692					
TSF Transit	\$3,191	\$3,191					
Local Subtotal	\$182,688	\$161,938					
CPT 544 Total	\$1,578,300	\$1,556,741					

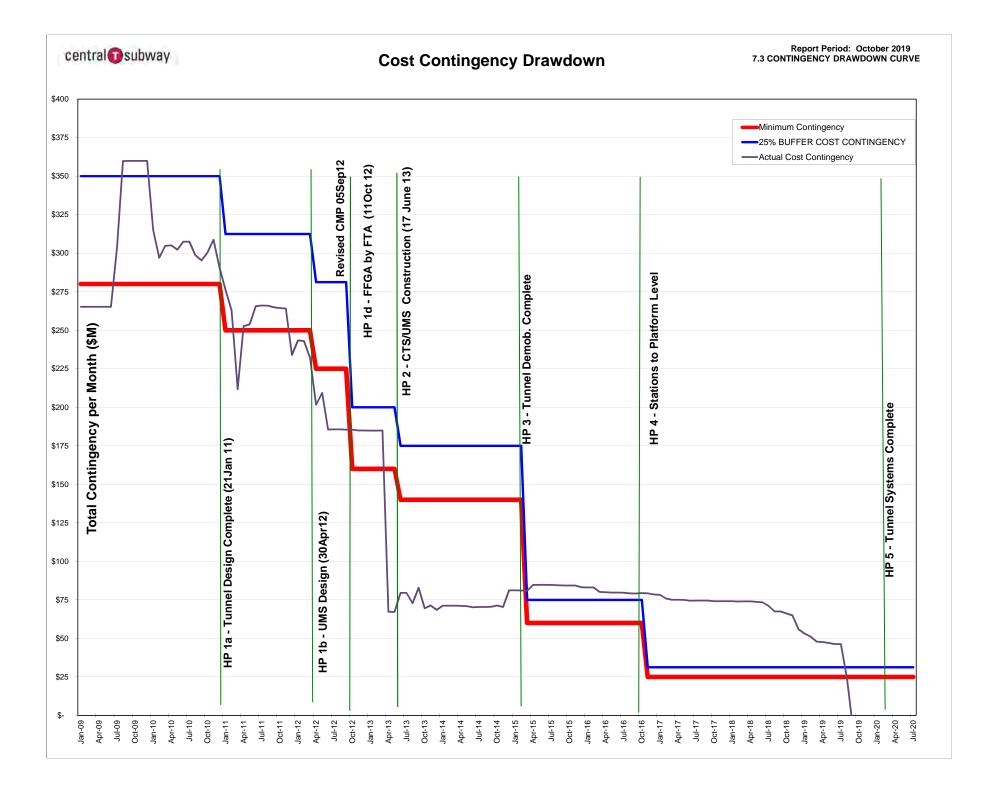
#### 7. LIST OF COST REPORTS

- 7.1 Program Project Budget
- 7.2 Earned Value Cash Flow
- 7.3 Contingency Drawdown Curve
- 7.4 Summary Contingency Management Trend Report
- 7.5 Detail Contingency Usage Report
- 7.6 Budget Revisions: Report sorted by Construction Packages & Soft Costs
- 7.7 Project Budget & Expenditure Report: Sorted by SCC Summary
- 7.8 Budget & Expenditure Report: Sorted by SCC Details
- 7.9 Detail Monthly Expenditure Report: grouped by Project Phase
- 7.10 Cost Report Notes

# central <br/> subway

	Project	Name	Amount	РМ	Funding Source	Reporting	Cost Repor Notes
1	CPT544	Central Subway Project	\$1,578,300,000	J. Funghi	62% Fed, 30% State, 8% Local	yes	1
		Total:	\$1,578,300,000				
. R	elated SI	MTA Capital Improvement Projects					
	Project	Name	Amount	PM	Funding Source	Reporting	
2	CPT690	TBM Retrieval Shaft Relocation	\$9,700,000	Funghi/Magary	MTA Operating Funds	no	2
3	CPT718	Chinatown Metro Plaza	\$6,980,000	J. Funghi	Transbay Redevelopment	no	3
4	CPT665	Central Subway Project - Goodwill	\$2,367,750	K. Magary	I-Bond Interest	no	4
5	CPT705	MOH - Broadway/Sansome	\$8,000,000	K. Magary	MTA Operating Funds	no	5
		Total:	\$27,047,750				
. c	entral Su	bway Project - Project Offset Credits	Amount	Index	Notes	Reporting	
		From	Amount	Index	Notes	Reporting	
	2009-2016	From Utility Co Form B Reimbursement	\$12,227,954	Index	Construction contracts	<b>Reporting</b> yes	6
1	2009-2016	From	\$12,227,954 \$7,624,540				6 7
1 2	2009-2016 2017-2019 6/26/2013	From Utility Co Form B Reimbursement PG&E - Power Feed Reimbursement B BART Elevator	\$12,227,954 \$7,624,540 \$90,000	  68CPT544135B	Construction contracts Not yet bill PG&E Not yet rec'd BART Funds	yes	7 8
1 2 3	2009-2016 2017-2019 6/26/2013	From Utility Co Form B Reimbursement PG&E - Power Feed Reimbursement	\$12,227,954 \$7,624,540 \$90,000 \$2,500		Construction contracts Not yet bill PG&E	yes yes	7
1 2 3 4	2009-2016 2017-2019 6/26/2013 11/6/2013 1/27/2014	From Utility Co Form B Reimbursement PG&E - Power Feed Reimbursement B BART Elevator Tutor Perini - CAD Files SFPUC - Sewer Main	\$12,227,954 \$7,624,540 \$90,000	  68CPT544135B	Construction contracts Not yet bill PG&E Not yet rec'd BART Funds	yes yes yes	7 8
1 2 3 4 5	2009-2016 2017-2019 6/26/2013 11/6/2013 1/27/2014	From Utility Co Form B Reimbursement PG&E - Power Feed Reimbursement B BART Elevator Tutor Perini - CAD Files	\$12,227,954 \$7,624,540 \$90,000 \$2,500	 68CPT544135B 68CPT5441236	Construction contracts Not yet bill PG&E Not yet rec'd BART Funds Deposit to Design Index	yes yes yes yes	7 8 9
1 2 3 4 5 6	2009-2016 2017-2019 6/26/2013 11/6/2013 1/27/2014 8/27/2014 9/27/2014	From Utility Co Form B Reimbursement PG&E - Power Feed Reimbursement B BART Elevator Tutor Perini - CAD Files SFPUC - Sewer Main SFMTA Traffic Effectiveness Project funded SFPUC - 24" Water Main	\$12,227,954 \$7,624,540 \$90,000 \$2,500 \$2,925,296 \$694,651 \$328,860	 68CPT544135B 68CPT5441236 68W251	Construction contracts Not yet bill PG&E Not yet rec'd BART Funds Deposit to Design Index Certified in Contract 1300	yes yes yes yes yes	7 8 9 10
1 2 3 4 5 6 7 8	2009-2016 2017-2019 6/26/2013 11/6/2013 1/27/2014 8/27/2014 9/27/2014 2/15/2015	From Utility Co Form B Reimbursement PG&E - Power Feed Reimbursement BART Elevator Tutor Perini - CAD Files SFPUC - Sewer Main SFMTA Traffic Effectiveness Project funded SFPUC - 24" Water Main Chinatown Plaza Construction Estimate	\$12,227,954 \$7,624,540 \$90,000 \$2,500 \$2,925,296 \$694,651 \$328,860 \$75,000	 68CPT544135B 68CPT5441236 68W251 68W324/686D42 68CPT544135A 68CPT7181341	Construction contracts Not yet bill PG&E Not yet rec'd BART Funds Deposit to Design Index Certified in Contract 1300 Contract 1252 CMod #40 Contract 1252 CMod #41 Contract 1300 CMod #6	yes yes yes yes yes yes	7 8 9 10 11
1 2 3 4 5 6 7 8	2009-2016 2017-2019 6/26/2013 11/6/2013 1/27/2014 8/27/2014 9/27/2014 2/15/2015	From Utility Co Form B Reimbursement PG&E - Power Feed Reimbursement B BART Elevator Tutor Perini - CAD Files SFPUC - Sewer Main SFMTA Traffic Effectiveness Project funded SFPUC - 24" Water Main	\$12,227,954 \$7,624,540 \$90,000 \$2,500 \$2,925,296 \$694,651 \$328,860	 68CPT544135B 68CPT5441236 68W251 68W324/686D42 68CPT544135A	Construction contracts Not yet bill PG&E Not yet rec'd BART Funds Deposit to Design Index Certified in Contract 1300 Contract 1252 CMod #40 Contract 1252 CMod #41	yes yes yes yes yes yes yes	7 8 9 10 11 12
1 2 3 4 5 6 7 8 9	2009-2016 2017-2019 6/26/2013 11/6/2013 1/27/2014 8/27/2014 2/15/2015 3/27/2015	From Utility Co Form B Reimbursement PG&E - Power Feed Reimbursement BART Elevator Tutor Perini - CAD Files SFPUC - Sewer Main SFMTA Traffic Effectiveness Project funded SFPUC - 24" Water Main Chinatown Plaza Construction Estimate SFPUC - 24" Water Main Additional Work	\$12,227,954 \$7,624,540 \$90,000 \$2,500 \$2,925,296 \$694,651 \$328,860 \$75,000	 68CPT544135B 68CPT5441236 68W251 68W324/686D42 68CPT544135A 68CPT7181341	Construction contracts Not yet bill PG&E Not yet rec'd BART Funds Deposit to Design Index Certified in Contract 1300 Contract 1252 CMod #40 Contract 1252 CMod #41 Contract 1300 CMod #6	yes yes yes yes yes yes yes yes	7 8 9 10 11 12 13
. <b>C</b> 1 2 3 4 5 6 7 8 9 10 11	2009-2016 2017-2019 6/26/2013 11/6/2013 1/27/2014 8/27/2014 9/27/2014 2/15/2015 3/27/2015	From Utility Co Form B Reimbursement PG&E - Power Feed Reimbursement BART Elevator Tutor Perini - CAD Files SFPUC - Sewer Main SFMTA Traffic Effectiveness Project funded SFPUC - 24" Water Main Chinatown Plaza Construction Estimate SFPUC - 24" Water Main Additional Work Support for North Beach Restoration, OCS and	\$12,227,954 \$7,624,540 \$90,000 \$2,500 \$2,925,296 \$694,651 \$328,860 \$75,000 \$112,102	 68CPT544135B 68CPT5441236 68W251 68W324/686D42 68CPT544135A 68CPT54135A 68CPT7181341 68W409	Construction contracts Not yet bill PG&E Not yet rec'd BART Funds Deposit to Design Index Certified in Contract 1300 Contract 1252 CMod #40 Contract 1252 CMod #41 Contract 1300 CMod #6 Contract 1252 CMod #48	yes yes yes yes yes yes yes yes yes	7 8 9 10 11 12 13 14





Connecting people, Connecting communities,

				CONTRACT COST				C	ONTINGENCY			BUDGET	VARIANCE	
	COST ELEMENT	ORIGINAL CONTRACT VALUE / September 2013 SUPPLEMENTAL BUDGET	APPROVED CHANGES	CURRENT CONTRACT VALUE [a + b]	POTENTIAL CHANGES	ESTIMATE AT COMPLETION (EAC) [c + d]	ORIGINAL CONTINGENCY / Sep 2013 SUPPLE- MENTAL CONTINGENCY (Include CN 1250 & CN1251)	CONTINGENCY ADJUSTMENT TRANSFERS	REVISED AUTHORIZED CONTINGENCY (Include CN1250 & CN1251) [f + g]	REMAINING CONTINGENCY AFTER APPROVED CHANGES DEDUCTED [h - b]	REMAINING CONTINGENCY AFTER POTENTIAL CHANGES DEDUCTED [i - d]	ORIGINAL CONTRACT VALUE + REVISED AUTHORIZED CONTINGENCY [a + h]	BUDGET ESTIMATE AT COMPLETE [j-e]	Cost Report Notes
		а	b	C	d	е	f	g	h	i	j	j	k	
	0 CONSTRUCTION CONTRACT PAG													
1250	UTILITY RELOCATION PACKAGE #1	9,273,939	2,694,211	11,968,150		11,968,150	1,953,377	740,834	2,694,211			11,968,150		18
	Contract 1250 Department of Technology	166,756		166,756		166,756						166,756		
1251	UTILITY RELOCATION PACKAGE #2	16,832,550	3,836,531	20,669,081		20,669,081	5,367,297	(1,530,766)	3,836,531			20,669,081		19
	Contract 1251 Department of Technology	75,615		75,615		75,615						75,615		
1252 1300	GUIDEWAY TUNNEL STATIONS	233,584,015	<mark>(72,762)</mark> 39,244,142	233,511,253 878,920,542	-	233,511,253 892,781,651	23,658,464 20,000,000	(23,731,226)		(47.000.054)	(31,141,960)	233,511,253 861,639,691	(1) (31,141,960)	20 21
1300	1253 UNION SQUARE/MARKET ST	839,676,400			13,861,109			20,000,000	21,963,291	(17,280,851)				21
	STATION [UMS] 1254 CHINA TOWN STATION [CTS]	294,030,590 247,567,810	7,744,337 42,839,633	301,774,927 290,407,443	5,200,462 1,157,279	306,975,388 291,564,722	5,000,000	15,000,000 5,000,000	20,000,000	12,255,663 (32,839,633)	7,055,202 (33,996,912)	314,030,590 257,567,810	7,055,202 (33,996,912)	22
	1255 YERBA BUENA/ MOSCONE	158,089,000	3,241,425	161,330,425	6,406,957	167,737,382	5,000,000	3,000,000	5,000,000	1,758,575	(4,648,382)	163,089,000	(4,648,382)	22
	STATION [YBM] 1256 SURFACE TRACKWORK &	139,989,000	(14,581,253)	125,407,747	1,096,411	126,504,159	5,000,000		(13,036,709)	1,544,544	448,132	126,952,291	448,132	
OTHER	SYSTEMS [STS]	38,239,187	23.938.659	62.177.846	.,,.	62.177.846	1.160.000	1.060.000	25.098.659	1.160.000	1.160.000	63,337,846	1.160.000	23
	SCC 10 - 50 Construction Sub-total	1,137,848,462	69,640,782	1,207,489,243	13,861,109	1,221,350,352	52,139,137	(3,461,158)	53,519,929	(16,120,851)	(29,981,960)	1,191,368,391	(29,981,960)	24
SCC 60-8	80 SOFT COSTS PACKAGES													
60	ROW, LAND, EXISTING IMPROVEMENTS	36,511,799	(4,265,478)	32,246,321		32,246,321	1,000,000	(1,000,000)	0	0	0	32,246,321	0	25
70	VEHICLES	24,108,712	(7,308,712)	16,800,000		16,800,000	2,276,941	(2,276,941)		0	0	16,800,000	0	26
80	PROFESSIONAL SERVICES	310,518,041	19,126,155	329,644,196		329,644,196	18,221,079	(16,862,657)		1,358,422	1,358,422	331,002,618	1,358,422	26a
	SCC 60 - 80 Construction Sub-total	371,138,552	7,551,965	378,690,517	0	378,690,517	21,498,020	(20,139,598)	1,358,422	1,358,422	1,358,422	380,048,939	1,358,422	
SCC 90	UNALLOCATED CONTINGENCY						3,845,945	7,608,606	11,454,551	6,882,669	6,882,669	6,882,669	6,882,669	27
TOTAL		1,508,987,014	77,192,747	1,586,179,760	13,861,109	1,600,040,869	77,483,102	(15,992,150)	66,332,902	(7,879,760)	(21,740,869)	1,578,299,999	(21,740,870)	
	Note #17 - Adjusted Contract 1252 G	uideway Tunnel conting	jency "column g" to ref	lect construction contract	modifications #20, #	40, #41,#48, #51 and #	60 were funded by other f	funding sources.				Total Project Budget imate At Completion Variance	1,578,300,000 1,600,040,869 (21,740,870)	

Connecting people. Connecting communities.

Awarded NTE Amount Substantial Completion	\$839,676,400 6/29/2020				\$878,920,542 6/29/2020
	UMS	СТЅ	YBM	STS	COST REPORT NOTES
Potential Changes	5,200,462	1,157,279	6,406,957	1,096,411	31
Change Order - Pending CTS COR 824 Multiple Setups, Standb CTS COR 994 FACO#01,10,11 & Alw 13 Job Readiness - CTS Job Readiness - STS Job Readiness - UMS Job Readiness - VBM PCC 300 - Radio Direct costs STS COR #89 Extra Sewer Work STS COR #91 PG&E Vault Conf 16" Wtr STS COR 1194 Unkwn MH Incor MH	(195,000)	692 13,160 (195,000)	(70,000)	<mark>(70,000)</mark> 150,001 7,781 34,149 1,433	
STS COR 736 Addition Rein Handholes STS COR 844 4th & King Trcwrk Shtdn STS COR 846 Util Conf w/ 78" SW Crw				2,953 0 5,613	
STS PCC #020 Deletion of ARS UMS COR 1056 Embed Steel Plates	222			(2,578,966)	
UMS COR 1076 Unkwn Conduits & Conc UMS COR 1199 Redesigned 12" WD Conn UMS COR 1397 Added Rebar for Condui	3,571 18,348 1,179				
UMS COR 1494 Wax Tap Ends N 8" WM UMS COR 1500 Unkwn Obstr w Culvrt	376 436				
UMS COR 1507 Existing Concrete Wall UMS COR 1515 Shutdown at OFA UMS COR 831 E BM @ GL10 Connection	372 170 2,335				
USG COR 652 Elev. 1 & 2 Cond. Shaft YBM COR 1105 Unk UST in sidewalk	8,232		28,263		
YBM COR 1281 T-7 Protection YBM COR 1337 Added Shear Key at Hea YBM COR 1348 Added Rebar Dowels int			2,444 2,261 1,979		
YBM COR 1413 Multiple Existing Util YBM COR 1438 Provide Reinforcing in YBM COR 1473 Stair #1 Added Drain			88,580 2,611 414		
YBM COR 1529 Changes to PG&E Power YBM COR 1534 Square Tubing for Bike			4,001 267		

Connecting people. Connecting communities.

Awarded NTE Amount Substantial Completion	\$839,676,400 6/29/2020				\$878,920,542 6/29/2020
	UMS	CTS	YBM	STS	COST REPORT NOTES
YBM COR 1596 Surface slab pour #1 C		C13	2,242	515	NUTES
YBM COR 1620 Install Knife Valve			530		
YBM COR 1633 Clementina Subgrade Co			6,223		
YBM COR 1640 Topping Slab Design De			11,962		
YBM COR 1656 Chgs Sub. 09 53 23.006			37,838		
YBM COR 1667 Revised SS Kickback Pl			24,704		
YBM COR 1882 Repair of New ACWS			20,812		
YBM COR 705 Del bems & Embds/Ven sh			(11,464)		
YBM COR 939 Broken Water Dept. Line			37,822		
YBM COR 953 Added Condensate Drain			3,030		
YBM COR 972 Ex Ut Inc W Ctch Basin			1,491		
YBM PCC 21 Delete Instrument & Moni			(59,428)		
Change Order Request (COR)			(/		
CTS COR 1664 DSC Excavation of #7 V		0			
CTS COR 1682 Panelboard Shop Drawin		0			
CTS COR 1685 METS Conduit & Cabling		0			
CTS COR 1704 GEN Failure of Timely		0			
CTS COR 1710 3 Added Labeling for D		0			
CTS COR 1742 DSC/Notice of Delay Ex		0			
CTS COR 1743 Stair 1 & Escalators 1		271,242			
CTS COR 1760 Flat Jack System		0			
CTS COR 1778 CTS & UMS Escalators D		276,810			
UMS COR 1748 Use of Weldcrete to Bo	20,734				
UMS COR 1831 Ground Grid Connection	0				
UMS COR 1832 Powell Elev Clarif	0				
UMS COR 1838 RFI Response Concours	4,695				
UMS COR 1842 Added Battery Backup S	11,558				
UMS COR 1843 Arch Finish on CMU Wal	0				
UMS COR 1844 Stair#I Missing Detail	0				
UMS COR 1851 Concourse Lvl Main Ele	0				
UMS COR 1880 Existing Sink Hole& 3	0				
UMS COR 1884 Restoration of OCS	0				
UMS COR 1890 New Drop Ceiling in Co	0				
UMS COR 1911 Access for Fire Smoker	0				
UMS COR 1921 Fire Safing CMU Wall	0				

Connecting people. Connecting communities.

Awarded NTE Amount Substantial Completion	\$839,676,400 6/29/2020				\$878,920,542 6/29/202
	UMS	стѕ	YBM	STS	COST REPORT NOTES
UMS COR 1927 Platform Slope Conflic	0	••••			
USG COR 275 Conn. Plaza Grid B	0				
USG COR 767 St Cas Column Conflict	20,281				
Negotiation					
COR 1543 Thales ATCS Sig Recom				1	
CTS COR 1013 CTS SetImt Mitigation		10,001			
CTS COR 1016 Locate Water Leak		2,269			
CTS COR 1031 Add Fire Hose Valves		7,448			
CTS COR 1061 S Pltfrm Unstable Grnd		75,000			
CTS COR 1159 Change Escalator 1 & 2		242			
CTS COR 1177 NDSC Unknown Utilities		2,575			
CTS COR 1186 Unknown 1" Water Serv		8,210			
CTS COR 1253 N. Emergency Egress		2,675			
CTS COR 1419 Add Neutral Conductor		7,465			
CTS COR 1579 Under Platform Sector		0			
CTS COR 1621 HVAC 120VAC Requiremen		0			
CTS COR 1632 Platform GFRC Wall Pan		18,216			
CTS COR 1671 Add 120VAC Circuits fo		3,319			
CTS COR 1701 Added Vapor Control		24,829			
CTS COR 1735 Design Changes to Stai		0			
CTS COR 1757 Stair 2 Support for Pr		0			
CTS COR 1798 S. Egress Waterproofin		0			
CTS COR 1803 Chng Wind Load Req		0			
CTS COR 1810 Aluminum Roll Up Door		0			
CTS COR 1827 PA Mounting Detail		0			
CTS COR 1828 Rev Sub 14 20 00-028 E		0			
CTS COR 1846 Sub 20 14 20 Elev 3&4		0			
CTS COR 1852 Sub 57 26 00 1 Platfor		0			
CTS COR 1854 Sub 60 26 00 EV Fan &		0			
CTS COR 1855 OH Conduit MEP Dwgs		0			
CTS COR 1858 Crosscut Cavern CC Lvl		0			
CTS COR 1866 Roof Hatch Walls & Lid		0			
CTS COR 1871 Duplicate SCADA Point		0			
CTS COR 1886 Specs for Alum. Comp.		0			
CTS COR 1898 Concrete Wall Rebar to		0			

Connecting people. Connecting communities.

warded NTE Amount ubstantial Completion	\$839,676,400 6/29/2020			\$878,920,54 6/29/20
	UMS CTS	YBM	STS	COST REPORT NOTES
CTS COR 1904	0			
CTS COR 1924 Main Power Grating	0			
CTS COR 299 Removal of Interim SW	9,127			
CTS COR 324 Strt to Beam Con@ G/L7	2,687			
CTS COR 408 MSX Termination	82,092			
CTS COR 437 Unanticipated Elec @ Sh	890			
CTS COR 445 3x5 w/ HDPE/PVC Inside	(12,29	1)		
CTS COR 526 Connection b/t Wall & D	12,50			
CTS COR 527 Connection b/t Wall/Dec	18,752			
CTS COR 582 Monitor at Agent Booth	18,185			
CTS COR 625 Added Cane Detc Rail	2,728			
CTS COR 626 Ad HSS & Plt @ H Beam	2,134			
CTS COR 627 Add HSS Col @ Tickt Mac	1,236			
CTS COR 628 Add Beams and Embeds	4,143			
CTS COR 659 Add Grts at Sta Ag glas	1,052			
CTS COR 679 GI Cutos & Add Sp hds	11,725			
CTS COR 681 Crss Cut Cvrn SEM Excvn	30,00			
CTS COR 923 Esc Equp Room Size	0	•		
CTS PCC 207 SEM Sequencing Changes	0			
CTS PCC 262 Cavern Wall Artwork	9,000			
CTS PCC 352 Downspout Requirement	411			
CTS PCC 378 Crosscut Tunnel Final L	(8,183	3)		
CTS PCC 379 Increase Door Size	9,793	·		
CTS PCC 380 Add Fire Hose Valves	10,170			
CTS PCC 381 Relocation of TP Boxes	0	•		
CTS PCC 404 Escalator & Stair Glass	500			
CTS PCC 412 Add a conduit for the N	4,973			
CTS PCC 416 Fiber Optic Conduit	7,561			
CTS PCC 433 Beam Reinforcement at I	10,18			
CTS PCC 492 Upper & Lower Mez Surev	1,689			
CTS PCC 493 CMU Walls	0			
CTS PCC 497 Tie in AT&T Conduit to	3,507			
CTS PCC 500 Existing Sewer Manhole	4,160			
CTS PCC 501 N. Emergency Exit Stair	500			
CTS PCC 506 Added Drain Pipe	0			

Connecting people. Connecting communities.

Awarded NTE Amount Substantial Completion	\$839,676,400 6/29/2020			\$878,920,542 6/29/2020
	UMS CTS	YBM	STS	COST REPORT NOTES
CTS PCC 507 Provide Core Drill & Co	0			
CTS PCC 517 Electrical Equipment Pa	10,000			
CTS PCC 525 HH UP Wall Relocation	0			
CTS PCC 526 Extnd HH Waterproofing	0			
CTS PCC 530 Equip Reloc Traction Pw	0			
CTS PCC 535 GFRC Supoprt Steel at C	85,564			
CTS PCC 537 Fie Rated Enclosuer	0			
CTS PCC 539 Light Fixture Spprt Ste	0			
CTS PCC 547 Revised SFFD Cabinet Si	0			
CTS PCC 563 Stockton St Con Bus Pad	28,602			
CTS PCC 566 Eliminate Fire Rating	1,652			
CTS PCC 580 Train Control Room Fini	2,928			
CTS PCC 584 Bent Plate	9,870			
CTS PCC258 Start PCN before Com PCS	0			
CTS-COR#201 Swr Line & Station Roof	17,413			
PCC 432 Station Agent Booth Slab Op	706			
PCC 587 CTS Increase Fire Rating	0			
STS COR #88 Modify CBs and Culverts			2,198	
STS COR #92 PG&E Vault Conf 12 AWSS			28,780	
STS COR 067 FACO #41 GW Lead Filter			11,348	
STS COR 090 Subsurface Obstrc			10,226	
STS COR 093 12" Water Conf 12" Tee			0	
STS COR 094 Unknown DB Conf 12" Wtr			0	
STS COR 1009 AWSS Lat Conflict			93,180	
STS COR 101 Cleaning for non-78" SW			29,453	
STS COR 1017 Increase Neoprn Pad le			1,118	
STS COR 1022 2" Traffic Sgnl Condui			714	
STS COR 1034 E live DT/MRY Ductbank			19,521	
STS COR 1072 Raised Prtl Walkway			3,138	
STS COR 1091 Conc Footing & PVC			776	
STS COR 1097 21" Sewer Bulkhead			6,669	
STS COR 1099 Cnflct with 24" casing			17,394	
STS COR 1100 E Swr Cnflt w/ 18" HDP			24,088	
STS COR 1104 Unkwn Aluminum Pipe			987	
STS COR 1116 Live Ductbank in Cnflt			7,500	

Connecting people. Connecting communities.

Awarded NTE Amount Substantial Completion	\$839,676,400 6/29/2020				\$878,920,542 6/29/2020
	UMS	CTS	YBM	STS	COST REPORT NOTES
STS COR 1119 48" Corrg Pipe Cnflc	01113	015		8,268	NOTES
STS COR 1140 Pothole 12" AWSS				2,011	
STS COR 1147 Utility Conflict				10,892	
STS COR 1150 Unkwn 18" Stl Line				1,158	
STS COR 1165 DSC - Unknown void				2,004	
STS COR 1172 DSC Utilities Conflict				8,699	
STS COR 1178 Extra Shoring - 36" FM				1,465	
STS COR 1179 Exst Pipes FM				885	
STS COR 1180 Unkwn Conc 10" FM				2,500	
STS COR 1187 Add Pothole WD POC				8,257	
STS COR 1189 Unkwn 12" AWSS Offset				2,662	
STS COR 1203 GSUC Delay Backfill				2,002 5,534	
STS COR 1212 Reloc Exst 10" SSFM				5,386	
STS COR 1212 Add WD POC Excav				4,643	
STS COR 1214 Add WD T CO Liceav				1,121	
STS COR 1217 Slurry Backfill Fiber				1,745	
STS COR 1219 MRY DB Confl w 36 FM				25,001	
STS COR 1233 Ext RR Ties Confl Sewe				440	
STS COR 1253 EXTRE Thes Com Sewe				65,000	
STS COR 1251 Sharoti Trak Slab				3,329	
STS COR 1262 12" WD Blowout				10,039	
STS COR 1266 Shallow Fiber DB				3,266	
STS COR 1200 Shallow Fiber DB					
STS COR 1200 FH Install NE 4th Brya				3,501 11,648	
STS COR 1277 Addi Parking Strip STS COR 1275 Golden State Repair				932	
•					
STS COR 1276 Install Culvert 4th Br				(3,527)	
STS COR 1278 MRY Vault Cables				25,000	
STS COR 1284 Conc Obstrt AWSS				3,020 375	
STS COR 1285 Unkn Utl Confl TD					
STS COR 1286 Unkn DB Confl TD				31,870	
STS COR 1288 Unkn DB Confl TD				1,817	
STS COR 1290 Traf Sig Box Confl				10,000	
STS COR 1295 CI Offset Conflict				83,014	
STS COR 1296 PVC DB Sewer Conflict				3,170	
STS COR 1309 Brick Sewer Conflict				20,532	

Connecting people. Connecting communities.

varded NTE Amount bstantial Completion	\$839,676,400 6/29/2020				\$878,920,54 6/29/202
	UMS	стѕ	YBM	STS	COST REPORT NOTES
STS COR 1310 Concrete Kicker		010		1,237	NOTED
STS COR 1314 Unkn Stl CI Conflict				7,129	
STS COR 1319 48" Sewer MH Confl				3,168	
STS COR 1323 Utl Confl AWSS FH				10,981	
STS COR 1325 Tide Flex Confl DB				2,968	
STS COR 1328 Invest Swr Lateral				1,629	
STS COR 1331 Brick Wall Conflict				1,454	
STS COR 1333 Changes to Marquee				1,748	
STS COR 1351 Tele Volt Power				0	
STS COR 1364 Culvert Confl Trk Drn				1,001	
STS COR 1372 Conc Blkt AWSS Confl				1,432	
STS COR 1372 Conc Birt AW33 Conin STS COR 1381 Poly Drain Confl MRY				558	
STS COR 1393 AWSS Restraint Req				5,001	
STS COR 1402 Subsurface Slab				732	
STS COR 1402 Subsultace Stab				398	
STS COR 1434 Unknown Duct Bank Com STS COR 1445 Unkwn Fiber Pave Reno				6,000	
STS COR 1445 Official Fiber Fave Reno					
STS COR 1440 FGE Valit Fave Reno STS COR 1492 Pave Reno 4th Brannan				(1) 1	
STS COR 1492 Pave Reno SW 4th Brann				1	
				2,501	
STS COR 1510 Sta Canopy Column Slee STS COR 1541 VCP Steel Casing				2,001	
5				-	
STS COR 1544 ATCS Sgnl Recmmndtion				1	
STS COR 1545 ATCS Signal Recommenda				1	
STS COR 1562 Curved Unistruts				1 001	
STS COR 1593 ATT MH 4th Brannan				4,001	
STS COR 1615 Public Safety Comms				1	
STS COR 1622 Exist Pull Box Ramp				501	
STS COR 1634 Sewer Confl Light Pole				1,000	
STS COR 164 DSC 8" AWSS Lat Conf 78				2,039	
STS COR 1689 Sump Pit Cover Redesig				1,001 1	
STS COR 1694 Plinth Confl w CB Scup				1	
STS COR 1700 Reject O&M Submittals				1	
STS COR 1709 SFFD Phones				25,001	
STS COR 1712 In-Service Drawings STS COR 1720 Walkway Tunnel Inserts				20,001 8,500	

Connecting people. Connecting communities.

Awarded NTE Amount Substantial Completion	\$839,676,400 6/29/2020				\$878,920,542 6/29/2020
	UMS	CTS	YBM	STS	COST REPORT NOTES
STS COR 1739 Delete (4) gas line ca		010		(1)	NOTED
STS COR 1759 Platform IvI High OH &				1	
STS COR 1765 Add'I Electrical Labo				1	
STS COR 1782 ALL Access Cntrl & Int				0	
STS COR 1789 Utility Conflicts w/WD				0	
STS COR 1792 Damaged MH 1892 Mod to				0	
STS COR 1804 Structural Support Det				0	
STS COR 1812 GEN Added Costs SFMTA				747,783	
STS COR 1816 Trackway Info for PAV				0	
STS COR 1870 PA Zones for PAV Softw				0	
STS COR 1873 PAV Headend Train Mvmt				0	
STS COR 1874 PAV Headend Train Mvmt				0	
STS COR 1876 OCC Facility Sys Cutov				0	
STS COR 1928 OCS Support Mounting				0	
STS COR 211 SW conf AWSS 4th/Freelo				2,281	
STS COR 220 DSC Relocate MRY DB&VIt				0	
STS COR 297 TC for Track Work at 4t				90,150	
STS COR 367 DSC Conf w/ CP and FM				20,392	
STS COR 371 Conflicts w/ 12" AWSS				12,682	
STS COR 392 Util at 4th-Town SW MH				6,623	
STS COR 401 AWSS Layout 4th/King				107,063	
STS COR 404 Contam Soil in MRY DB				4,681	
STS COR 406 Addtl TC at 4th/King				200,760	
STS COR 416 Conc DB/wall/lines conf				40,892	
STS COR 447 Added Exc for SFWD POC				14,712	
STS COR 454 Addtl Conflicts w/ 8" W				101,775	
STS COR 455 Conflicts w/ 8" WD Line				5,000	
STS COR 456 Conflicts w/ MRY Poles				10,000	
STS COR 475 Removal of Fiber Optic				551	
STS COR 484 New WD & AWSS Alignment				26,087	
STS COR 488 Tunnel Track Alignment				11,282	
STS COR 500 Tunnel Monuments				1,613	
STS COR 518 Wayside Signals				(1)	
STS COR 530 Tunnel Track Machine				10,032	
STS COR 533 Conc wall confl util				19,140	

Connecting people. Connecting communities.

#### Contract Modification/Trend Log - Contract 1300 Stations

Awarded NTE Amount Substantial Completion	\$839,676,400 6/29/2020				\$878,920,542 6/29/2020
	UMS	CTS	YBM	STS	COST REPORT NOTES
STS COR 536 Util in Conf w 36" FM	01413	013		33,144	NOTES
STS COR 559 Temporary Trolley Pole				2,945	
STS COR 567 Loct of Plinth Breaks				5,000	
STS COR 584 Debris confl w/ culvert				3,138	
STS COR 604 Duct Bank in conf. w se				(6,940)	
STS COR 615 Sump Pump Pit Cover				5,327	
STS COR 621 Additional WD Exc. per				13,147	
STS COR 623 Unkn Con Structure				1,483	
STS COR 632 Omit Unist & add Anr Bt				1,090	
STS COR 633 Ligting Arrrests Signal				(1)	
STS COR 641 SW delay due to conf ut				5,013	
STS COR 644 Wod Pier Cnf w AWSS				6,629	
STS COR 657 Tunnel Ca Bsn Dsn Chang				1,750	
STS COR 666 Ukn Con Vlt/con N36"				5,059	
STS COR 675 Dct bnk & 3" Gas Line				8,785	
STS COR 682 Shtdown #1 Rail Mods				4,716	
STS COR 683 Gas Ln & unkn Duct Bank				10,196	
STS COR 694 Tr Rts in con/car pipes				411	
STS COR 699 Dct Bnk in Cnf w 36"FM				11,909	
STS COR 702 Brk Cs Bsn cnct w N Cuv				691	
STS COR 703 Tunl Wakway Expn jnts				193	
STS COR 737 Dct Bnk infc w AT&T Rem				1,228	
STS COR 751 Db in coflct 36" FM& MH				37,575	
STS COR 787 AT&T Dct Bnk InCw N 36"				17,500	
STS COR 788 Add Basin & Culvert				14,422	
STS COR 807 Tunnel Invret Slab				51,725	
STS COR 813 Permissive Signal				5,001	
STS COR 826 DSC Swr Cap & I Beams				7,500	
STS COR 834 Thales ATCS TC Pwr Dist				(1)	
STS COR 849 brk Pen incof w 78" Swr				243	
STS COR 852 Caltrans Encrocmnt Prmt				(1)	
STS COR 865 Sd Swr Mnhl & 15" Sw Ln				7,501	
STS COR 873 Ex L3 DcBnk Incn Pv Ren				6,048	
STS COR 874 Inter Loc of MRY Dc Bk				10,000	
STS COR 890 Ex Pll Box Incon Crb Rm				1,501	

Connecting people. Connecting communities.

#### Contract Modification/Trend Log - Contract 1300 Stations

Awarded NTE Amount Substantial Completion	\$839,676,400 6/29/2020				\$878,920,542 6/29/2020
	UMS	CTS	YBM	STS	COST REPORT NOTES
STS COR 893 Abnd Wtr Ser @St 175+21	01013	013		341	NOTES
STS COR 909 PGE Gas Interruption				29,350	
STS COR 911 E SW Conf w 48" SW				4,816	
STS COR 920 Hoist Beam Supports CP5				(966)	
STS COR 926 E TS conduits conf w pa				5,000	
STS COR 927 E Gas Conf w N CB				1,500	
STS COR 929 MH Conf w SW Grout				7,149	
STS COR 930 SW Cracks Conf w Grout				2,500	
STS COR 931 Tree Removal				2,300 1,499	
STS COR 934 Revised Curb/Gutter				250	
STS COR 942 Radio Sys Prelim Design				230	
STS COR 945 Confl Sewer Bulkheads				2,501	
STS COR 954 Culvert Field Investiga				10,053	
STS COR 954 Culvert Heid Investiga STS COR 958 Trk Pave Change				(50,951)	
STS COR 962 4th/King Incomp Hrdwr				17,224	
STS COR 965 DB conf w 8" WL and Sle				51,447	
STS COR 970 16" WL Installation				38,111	
STS COR 974 Fldng frm Brkn Wtr Mn				9,305	
STS COR 976 Ex Unkwn Mnhl & Dct Bnk				12,881	
STS COR 979 (N) CB in Conf w/ (E) V				1,820	
STS COR 98 DSC MRY MH Conf w N CB				94,983	
STS COR 995 E 3" Asbs Conduit Cnflt				498	
STS COR 996 Prtl WI Cnflct w/ slab				2,053	
STS COR 999 E 18" Steel Pipe Confli				2,000	
STS Existing Fuel & Transite in MRY				7,051	
STS PCC 052 Deletion of ARS Pt II				(93,893)	
STS PCC 114 Stdpipe & Cond @ Portal				196,715	
STS PCC 206 Replace CCTV equipment				(157,632)	
STS PCC 223 4th and King Advnc Wrk				16,366	
STS PCC 265 Phone Encl Blue Light				49,761	
STS PCC 311 Vetag Infrastructure				38,794	
STS PCC 313 Pave Reno Weekend				192,426	
STS PCC 319 4th Bran Pave Reno Wknd				53,179	
STS PCC 326 Train Control Cab As-Bu				35,718	
STS PCC 359 4th Bryant Pave Wkend				0	
or or oo oog till bryant i ave vikellu	I			U	

Connecting people. Connecting communities.

Awarded NTE Amount Substantial Completion	\$839,676,400 6/29/2020				\$878,920,542 6/29/2020
	UMS	стѕ	YBM	STS	COST REPORT NOTES
STS PCC 396 Additional Tunnel Light				214,800	
STS PCC 422 ATCS Switch Machine				0	
STS Track Switch Machine Change				73,769	
STS-FACO #48 Work Related St Lght				1,026	
UMS COR 102 Cap on 12 inch Water	26,281				
UMS COR 1074 Traffic Signal Footing	(5,052)				
UMS COR 1089 6-inch Fire Line	892				
UMS COR 1102 New 8" WD Tie-In	46,961				
UMS COR 1167 South Headwall Repair	32,501				
UMS COR 1190 Mtr Pedestal at Mrkt S	5,001				
UMS COR 1229 Granite Base Footing	1,001				
UMS COR 1299 E PG&E Vault at Ellis	15,587				
UMS COR 1301 Wtrprfing under 71 Ell	25,000				
UMS COR 1335 Scaffold @ NW Crnr Ell	2,500				
UMS COR 1353 Unknwn WD at Ellis	232				
UMS COR 1356 Unknwn Void at Ellis	523				
UMS COR 1366 Broken WD at Macy's	1,501				
UMS COR 1416 Brkrm Domestic Water	2,501				
UMS COR 1460 Removal of CB on UD302	401				
UMS COR 1479 Incorr Sewer Laterals	2,501				
UMS COR 1530 E Brick at Stairs 3&4	1,731				
UMS COR 1645 Unkwn Steel Beam	251				
UMS COR 1657 Elev 3 & 4 Delay	5,001				
UMS COR 1672 Missing Branch Selecto	0				
UMS COR 1677 Damper Opening Curb	2,501				
UMS COR 1684 Incompatible Door	501				
UMS COR 1705 Review of MEP Cordnatn	1,001				
UMS COR 1711 RFI Response Conflict	2,501				
UMS COR 1753 Stair Framing Conflict	0				
UMS COR 1790 Asssit SFFD w Repair W	363				
UMS COR 1799 RFI 3862 Defective Con	0				
UMS COR 1800 Omitted Sply Fan & Fir	0				
UMS COR 1893 All Sta Martinez Steel	0				
UMS COR 1910 GEN Schindler Claim	3,326,593				
UMS COR 307 Elevator Site Hazmat	8,581				

Connecting people. Connecting communities.

varded NTE Amount bstantial Completion	\$839,676,400 6/29/2020				\$878,920,542 6/29/202
		070	VDM	070	COST REPORT
UMS COR 391 AT&T Duct Bank Conflict	UMS 2,728	CTS	YBM	STS	NOTES
UMS COR 403 Waterproofing at BART UMS COR 492 Jet Grout at N.Headwall	31,643 25,001				
UMS COR 492 Steel Shape Inside Pile	12,501				
UMS COR 636 Bi-Fold Door Tube Steel	12,456				
UMS COR 660 Added Grommets at Booth					
UMS COR 747 NDSC Unidnfied Con Pile	1,627				
	3,591				
UMS COR 817 Odor at N. Concourse	50,000				
UMS FACO #31 NDSC Incomplete PGE DB	82,972				
UMS PCC 118 Elevator Overhead Hoist	105,823				
UMS PCC 225 Add Two S.S Enclosures	0				
UMS PCC 273 N Entrce Cncrs Lvl HVAC	0				
UMS PCC 299 South Concourse Opening	5,199				
UMS PCC 437 Fire Rated Shaft atCN09	11,746				
UMS PCC 449 EVS FCP Control Panels	5,659				
UMS PCC 48.1 Sewer Line Conflict	70,157				
UMS PCC 484 CN03B OH Coil Grille Su	2,500				
UMS PCC 487 USG Topping SlabGL14&15	0				
UMS PCC 495 Reroute Spklers BART En	0				
UMS PCC 511 Concourse Utility Chase	11,271				
UMS PCC 528 Add Data Outlets for Su	0				
UMS PCC 561 Add Struts for Curved M	50,000				
UMS-FACO #30 NDSC Inadequate CDF	180,785				
USG COR 1109 Plaza Conc Strs Rein	1,646				
USG COR 1117 Steel Bracing	981				
USG COR 259 Lead Paint on Columns	43,728				
USG COR 274 Shear Wall at Grid 10	34,473				
USG COR 293 Water on N.Concourse	916				
USG COR 767 St Cas Column Conflict	20,281				
USG COR 777 Rvisd Bm Angle to Ceili	15,001				
USG COR 805 Fotngs 16A As Built Dim	2,803				
USG COR 808 Dimensions at Escalator	1,690				
USG COR 882 HSS Beam Termination	655				
USG COR 975 N Cncrs Invert Slab Slp	(903)				
USG COR 998 Class 1 Hazardous Soil	100,000				

Connecting people. Connecting communities.

warded NTE Amount Ibstantial Completion	\$839,676,400 6/29/2020				\$878,920,54 6/29/202
	UMS	СТЅ	YBM	STS	COST REPORT NOTES
USG PCC 108 Con Wok chges du to DSC	225,512	013		313	NOTES
USG PCC 109 Rein Dtls for Struc Con	72,077				
USG PCC 128 Dowls of Rbar Conn Dtls	85,095				
USG PCC 157 Plaza Level Vent Shaft	0				
YBM COR 1146 Traction Power Neg.	Ū		24,468		
YBM COR 1151 Steel Pipe & Steel Bea			147,793		
YBM COR 1155 Live AT&T Cable			10,000		
YBM COR 1156 FP Deluge Panel Con.			0		
YBM COR 1334 Added Reinforcing Type			13,449		
YBM COR 1348 Added Rebar Dowels int			1,979		
YBM COR 1349 DSC Confl w/(E) TS Box			2,001		
YBM COR 1454 Changes to Heat Recove			6,001		
YBM COR 1458 (E) 24" Conflict w/SSFM			30,000		
YBM COR 1537 Special Traffic Permit			7,500		
YBM COR 1540 Comm Conduit Conflict			7,501		
YBM COR 157 1-in Gas service break			11,992		
YBM COR 1578 Added Drain Rock aroun			51		
YBM COR 1618 Instrum & Cntrl for HV			0		
YBM COR 1626 Added Beams at Skyligh			145,000		
YBM COR 1640 Topping Slab Design De			13,783		
YBM COR 1681 Stop Wk Notice Tractio			51		
YBM COR 1687 Confirm SCADA Output P			20,275		
YBM COR 1715 Oversized CMU Support			51		
YBM COR 1721 Concourse LvI Wall Fin			16,543		
YBM COR 1740 Conflict w/Traffic Sig			3,750		
YBM COR 1779 Access Pnl @ SFFD Emer			37,500		
YBM COR 1783 Stop Work - Install Tr			250		
YBM COR 1813 Relocate CC LvI SC222			0		
YBM COR 1897 Change Glass Guardrail			12,500		
YBM COR 1906 GEN Best Construction			891,792		
YBM COR 1915 Chg Roof Slab Closure			0		
YBM COR 1916 DMI Delay Claim Notice			3,565,379		
YBM COR 1925 Cut back CMU wall			0		
YBM COR 1930 Runnel Gap at Escalato			0 0		
YBM COR 1933 F9 Mixture Mounting			0		

Connecting people. Connecting communities.

Awarded NTE Amount Substantial Completion	\$839,676,400 6/29/2020				\$878,920,542 6/29/2020
	UMS	стѕ	YBM	STS	COST REPORT NOTES
YBM COR 390 Chip Mezzanine Headwall		010	30,003	010	NOTEO
YBM COR 691 Add Gurdrl to Str 5&6			22,501		
YBM COR 939 Broken Water Dept. Line			37,411		
YBM COR 949 Escalator Raceways			(1)		
YBM COR 955 Form saver-Coupler Mods			152,953		
YBM COR 960 N & S Head WI Rbr Chng			32,014		
YBM PCC 187R4 Escala. 1-4 HVAC chang			50,000		
YBM PCC 268 Rstroom Fclty Wall Revs		1,574	00,000		
YBM PCC 305R1 Signage Revisions		.,	0		
YBM PCC 362 Rev. to Platform Displa			2,500		
YBM PCC 427 Sound Attenuator Changes			0		
YBM PCC 510 Type F1A and F1B Light			18,959		
YBM PCC 516 Moisture Vapor Treatmen			0		
YBM PCC 540 Relocation of Roof Drai			55,184		
YBM PCC 544 Aux Comm Rm cable tray			22,000		
YBM PCC 59R Pavers Basis of Design			3,758		
Proposed Contract Change (PCC)			0,100		
CTS PCC 119 Pltform Lvl Wall Art In		(1)			
CTS PCC 458 Upsize Main Breaker Tri		250			
CTS PCC 471 Additional 120 VAC Powe		3,500			
CTS PCC 486 Structural Slab Changes		5,000			
CTS PCC 521 Add Vapor Barrier		14,845			
CTS PCC 529 Add Disconnect Switches		2,500			
CTS PCC 556 Station Agent Booth Rev		25,000			
CTS PCC 558 Maintenance Hatch Rebar		7,500			
CTS PCC 564 Mods to Underplatform W		15,000			
CTS PCC 567 Weld Rebar Dowel to I-B		2,500			
CTS PCC 574 Delete Door at INT Level		1,500			
CTS PCC 574 R1 Door and Access Pane		1,500			
CTS PCC 578 Plaza Lvl Framing Beams		500			
CTS PCC 581 Additional Power to Pan		2,000			
CTS PCC 583 Revise Cable Tray		250			
CTS PCC 589 Sequence of Operation R		0			
CTS PCC 593 Station Benches Change		500			
CTS PCC 596 Re-route DCW Lines		1,000			

Connecting people. Connecting communities.

Awarded NTE Amount Substantial Completion	\$839,676,400 6/29/2020				\$878,920,542 6/29/2020
	UMS	CTS	YBM	STS	COST REPORT NOTES
CTS PCC 607 Add Service Line & Meter		15,000			
CTS PCC 608 Reinforcing and Waterpr		Ó			
CTS PCC 611 CTS Escalator 3 & 4 Sup		0			
CTS PCC 614 Reverse Airflow Switch		0			
GEN PCC 421R1 Delete SFFD Fire Tele				(158,500)	
GEN PCC 522R2 Provide 4-Way FDCs			7,500		
GEN PCC 610 Replc Phn Cabinet Racks			0		
STS PCC 160 ATCS Change Reverse Run				37,500	
STS PCC 248 Restab Trac Pwr Ductban				10,000	
STS PCC 250 Add 2" TP Riser Conduits				10,000	
STS PCC 264 Track Drainage Mod				(7,500)	
STS PCC 276 Traffic Signal Changes				2,500	
STS PCC 306 Adv Track Slab Excav				2,500	
STS PCC 308 Crossover Rail Bonding				1,500	
STS PCC 459 Plinth Conflict at CTS				15,000	
STS PCC 461 Track Slab Mod PGE 5807				1,000	
STS PCC 481 NL Drainage and Bulkhea				15,000	
STS PCC 546 OCS Wood Trough				(1,500)	
STS PCC 551 4th Brannan Refuge Area				25,000	
STS PCC 552 ATCS Clarification				18,283	
STS PCC 572 MRY MH 1892 Roof Mod				25,000	
STS PCC 573 4th Townsend Handrails				1,500	
UMS MRY Duct Bank-West	27,491				
UMS PCC 181 Plaza ADA Enhancements	37,500				
UMS PCC 221 Slab Interaction	3,750				
UMS PCC 225 Add Two S.S. Enclosures	2,933				
UMS PCC 272 PG&E Vaults on Ellis St	1,000				
UMS PCC 292 USG Mechanical Room	15,000				
UMS PCC 295 Geary Bulb Out	12,500				
UMS PCC 296 Water Meter on Ellis St.	(1,001)				
UMS PCC 303 USG Ramp Island	5,000				
UMS PCC 317 Sidewalk on Geary St.	(10,001)				
UMS PCC 329 AWSS and Slurry Wall OFA	4,709				
UMS PCC 344 PG&E Streetlights	2,501				
UMS PCC 354 Signals at Geary	2,500				

Connecting people. Connecting communities.

Awarded NTE Amount Substantial Completion	\$839,676,400 6/29/2020				\$878,920,542 6/29/2020
	UMS	CTS	YBM	STS	COST REPORT NOTES
UMS PCC 370 CMU Wall Deck	11,927	013		515	NOTES
UMS PCC 374 Deck at Platform Strut	20,001				
UMS PCC 385 WD Kill Holes at OFA	11,228				
UMS PCC 392 Water Services on Stktn	2,500				
UMS PCC 398 R1 Escalator Equipment	10,000				
UMS PCC 413 Traffic Signals	5,000				
UMS PCC 428 Bart Ceiling	(10,001)				
UMS PCC 431 Deletion of Deck	(5,001)				
UMS PCC 434 GEN Swithgear Nameplate	2,546				
UMS PCC 454 Elevator 3 Emergency Do	0				
UMS PCC 462 Beam 95 Connection Deta	15,455				
UMS PCC 465 R1 WL for Florist Booth	10,000				
UMS PCC 480 TS on PGE Poles	5,000				
UMS PCC 519 Add CN05A Exit Sign	5,000				
UMS PCC 555 Acceleration	25,000				
UMS PCC 562 Revisions to Door CN12B	5,000				
UMS PCC 568 Sawcut CMU Walls Under	2,500				
UMS PCC 597 Add Wall Access Panel	0				
UMS PCC 600 Dtls fr Runnel & Cnt St	0				
UMS-PCC 466 Remove Equipment and Mat	5,000				
USG PCC 111 Conc Cemo & Rev Con Dtl	5,001				
USG PCC 123 South Wall Ground Beams	5,000				
USG PCC 147 Geary Streetlight	12,500				
USG PCC 155 16-D Footing Demoltion	0				
USG PCC 156 CMU Footings	3,503				
USG PCC 158 Elev. Pit CDF Backfill	6,035				
USG PCC 199R-1 Delete Bm and Plntrs	(18,051)				
USG PCC 89 E. Light Pole Foundation	1,250				
YBM PCC 152R1 Elevator 1 & 2 changes	,		50,001		
YBM PCC 301 Remove directional door			(5,771)		
YBM PCC 455 Upsized UPS Feeder and			10,000		
YBM PCC 534 AWSS Material Available			(14,250)		
YBM PCC 536 Access Control Systems			160,000		
YBM PCC 545R2 Conflict btw Plaza			25,000		
YBM PCC 560 Elevator Ledge Beveling			12,500		

Connecting people. Connecting communities.

Awarded NTE Amount Substantial Completion	\$839,676,400 6/29/2020				\$878,920,542 6/29/2020
	UMS	стѕ	YBM	STS	COST REPORT NOTES
YBM PCC 565 Provide Unistrut Suppor		010	5,000	010	
YBM PCC 570 Concourse Door Openings			20,000		
YBM PCC 577 Spot Acceleration			25,000		
YBM PCC 579 Vent Shaft Roof Curb He			5,000		
YBM PCC 590 Relocation of MCC-JF			12,500		
YBM PCC 591 ECP Access Panel and Ro			20,000		
YBM PCC 594 Mitigation of Water Int			150,000		
YBM PCC 602 Add 3-way light switchi			0		
YBM PCC 605 Reloc Undercar Deluge B			0		
YBM PCC 612 Rev. at Elevators 3 & 4			0		
Approved	7,744,337	42,839,633	3,241,425	(14,581,253)	
Contract Modification					
CMod # 14 YBM COR 036, 078			58,526		
CMod #017 CTS CORs 001 053 & 069		54,322			
CMod #018 CTS PCC 012		60,248			
CMod #021 STS CORs 48/52/114/233/252				18,221	
CMod #025 - Various CORs			59,113		
CMod #026 YBM COR 072			84,509		
CMod #027 UMS PCC 092	0				
CMod #028 CTS PCC 017.1		97,743			
CMod #029 STS PCC 009.1				(143,668)	
CMod #033 CTS Various CORs		56,422			
CMod #034 CTS Various CORs		19,334			
CMod #035 STS PCC 077				11,147	
CMod #037 CTS Various CORs		8,886			
CMod #038 STS Various CORs				52,553	
CMod #039 UMS Various CORs	23,271				
CMod #040 YBM Analytical Soil Test			3,655		
CMod #049 STS DSC CORs				136,728	
CMod #050 STS DSC CORs				67,036	
CMod #053 STS DSC CORs				17,035	
CMod #081 Various DSC CORs & PCCs			57,886		
CMod #082 YBM COR 385			21,170		
CMod #083 YBM Various Changes			27,270		
CMod #084 YBM Various Changes			12,156		

## central osubway

Connecting people. Connecting communities.

## Contract Modification/Trend Log - Contract 1300 Stations

varded NTE Amount ostantial Completion	\$839,676,400 6/29/2020				\$878,920,54 6/29/202
	UMS	стѕ	YBM	STS	COST REPORT NOTES
CMod #085 YBM COR 086 Existing AT&T	01415	010	156,831	515	NOTED
CMod #086 YBM COR 1106			1,897		
CMod #1 BART Elevator Option 1 @ Pow	90,000		1,007		
Cmod #10 YBM PCC 042	,		64,287		
CMod #101 YBM COR 75 Slurry Wall			22,423		
CMod #102 STS PCC 410 ATCS Ext Cable			,0	125,412	
CMod #103 UMS PCC 345 Lead Paint	221,766			120,112	
CMod #104 CTS Soil CMod Suppl CMOD19	,,,,,,,,,,,,,,,,,,,,,,,,,,,,,,,,,,,	1,621,173			
CMod #105 UMS Schedule Recovery	732,979	1,021,170			
CMod #106 CTS COR 1080 Acceleration	102,010	970,131			
CMod #107 YBM PCC 446 COR 1425		070,101	1,500,787		
CMod #108 STS Various Changes			1,000,101	50,400	
CMod #109 YBM 109 Various CORs			33,471	00,400	
CMod #11 UMS PCC 002	12,997		00,111		
CMod #110 UMS COR 251 770 779 781	118,911				
CMod #112 UMS Various Changes	337,401				
CMod #113 STS Various Changes	001,101			103,369	
CMod #114 YBM Various CORs			99,028	100,000	
CMod #115 CTS Various Force Accounts		25,026	00,020		
CMod #116 UMS COR 034/CCC 004 Type B	627,081	20,020			
CMod #117 YBM Various PCCs	021,001		111,027		
CMOD #118 YBM Various PCCs & CORs			421,616		
CMod #12 STS Traffic Control			121,010	1,032,302	
CMod #13 CTS COR 006		57,707		1,002,002	
CMod #15 YBM COR 196		01,101	3,178		
CMod #16 UMS COR 184	8,261		0,170		
CMod #19 CTS COR 007, 026	0,201	2,274,225			
CMod #20 YBM PCC 047 and 45		2,21 1,220	364,562		
CMod #22 UMS PCC 045, 046	16,198		001,002		
CMod #23 UMS PCC 058	63,838				
CMod #3 CTS Work Safely Ard Power Po	30,000	25,956			
CMod #30 YBM Various CORs		,	334,165		
CMod #31 UMS COR 595	53,701				
CMod #32 YBM Various PCCs	30,101		92,934		
CMod #36 YBM Conflict with Waterline			14,484		

## central o subway

Connecting people. Connecting communities.

## Contract Modification/Trend Log - Contract 1300 Stations

Awarded NTE Amount Substantial Completion	\$839,676,400 6/29/2020				\$878,920,542 6/29/2020
	UMS	CTS	YBM	STS	COST REPORT NOTES
CMod #4 CTS-Force Account Change Or		130,000		010	
CMod #41 YBM Class 2 Conta. Material		,	40,250		
CMod #42 UMS Addl. Service Conduits	36,873		10,200		
CMod #43 UMS D85 Structural Pile	65,188				
CMod #44 UMS Grade 50 Steel	572,884				
CMod #46 YBM/CTS/UMS S.walk Hatches			35,489		
CMod #47 UMS Roof Deck Schedule	76,124		00,.00		
CMod #48 UMS Undgrnd. Storage Tanks	97,817				
CMod #5 YBM Deletion of Comp Groutin			(1,833,869)		
CMod #51 YBM Various CORs and PCCs			24,875		
CMod #52 YBM Undgrnd. Storage Tanks			167,393		
CMod #54 UMS USG Underpinning	732,157		,		
CMod #55 YBM Archeological Discovery	- , -		102,734		
CMod #56 YBM Contaminated Material			106,923		
CMod #57 STS Crossover Materials			,	21,245	
CMod #58 STS DSC CORs				90,081	
CMod #59 CTS DSC CORs		66,592			
CMod #6 CTS Plaza Constr Supt Servi		75,000			
CMod #60 UMS USG Two Fuel Tanks	61,312	-			
CMod #61 YBM Various CORs			207,181		
CMod #62 UMS Wales and Waterproofing	277,714				
CMod #63 CTS DSC CORs		38,025			
CMod #64 STS DSC CORs and SFWD				52,570	
CMod #65 UMS Various CORs and PCCs	10,320				
CMod #66 STS Sewer Notching				66,949	
CMod #67 UMS Solar/Low-e Coating	23,290				
CMod #68 STS Various CORs				59,555	
CMod #69 UMS Various CORs	49,682				
CMod #70 YBM Various CORs			178,079		
CMod #71 UMS Haz and Asbestos Abate	81,907				
CMod #72 YBM COR 249. 566			74,694		
CMod #74 UMS PCC 39 12" Wtrln Reloc	336,236				
CMod #75 UMS COR 060 New 8" Wtr Line	58,672				
Cmod #76 YBM COR 806 Gardril credits			(9,611)		
CMod #77 STS Various Changes				56,629	

19 of 20

## central osubway

Connecting people. Connecting communities.

### Contract Modification/Trend Log - Contract 1300 Stations

Awarded NTE Amount Substantial Completion	\$839,676,400 6/29/2020				\$878,920,542 6/29/2020
	UMS	стѕ	YBM	STS	COST REPORT NOTES
CMod #78 STS Various DSC CORs		010		191,175	NOTED
CMod #79 STS PCC 014 Traffic Signal				242,427	
CMod #80 STS Add'I Work to DSCs CORs				111,701	
CMod #87 CTS Var Slurry Wall Changes		3,596,000		,	
CMod #88 STS Various COR Misc Work		_,,		38,346	
CMod #89 YBM CORs 390,485 & 848			85,095	,	
CMod #9 YBM COR 10,15,16,18,20,25			126,663		
CMod #90 CTS DRB Reimbursement		1,296,364	0,000		
CMod #91 YBM PCC 069		.,	84,537		
CMod #92 CTS PCC 233 & 26		1,126,478	0.,001		
Cmod #93 STS Coordinate of ATCS Work		.,0,0		(18,036,709)	
Cmod #94 UMS Various Changes	46,057			(,,,	
CMod #95 UMS Bart Elv Opt 2 Add Cost	400,000				
Cmod #96 UMS Comp Grout Quantities	775,000				
CMod #97 STS COR 322 Tunnel Cleaning	,			399,000	
CMod #98 YBM PCC 76 AWSS SSFM			163,113		
Cmod #99 UMS Various Changes	996,584		,		
CMod 073 - PCC 066 PB	,			96,516	
CMOD 24 STS PCC 23				108,053	
Cmod#119: UMS: Various Changes PCC 110, 124, 127	131,687				
Cmod#120: UMS: PCC 122R1 - UMS 1 1/2 inch Drain F					
Cmod#121: YBM: Various Changes COR 825, 1359, 16		DR1	142,904		
CMod#7 STS FACOs 016, 017 &COR 009			,	80,170	
CMod#8 STS PCC 006 ATT MH, PB&Trench				225,208	
CTS CMod #122 Schedule Delay Costs		31,240,000		•	
STS CMod 045 PCC 008 Tunnel Lowering				107,285	
Grand Total	12,944,798	43,996,912	9,648,382	(13,484,841)	

#### 7.6 BUDGET REVISIONS: REPORT SORTED BY CONSTRUCTION PACKAGES & SOFT COSTS

		Report Period: October 2							
			September 2019			October 2019			
Group by Contract & SCC	CATEGORY ITEM	September 2019 Base	September 2019 Allocated Contingency	September 2019 Base + Allocated Contingency (YOE)	October 2019 Base	October 2019 Allocated Contingency	October 2019 Base + Allocated Contingency (YOE)	BUDGET TRANSFERS [October 2019] vs. [September 2019]	Cost Report Notes
110-50	CONSTRUCTION CONTRACT PACKAGES	1,202,647,293	(16,120,851)	1,191,368,392	1,202,647,293	(16,120,851)	1,191,368,392	0	
1250	UTILITY RELOCATION PACKAGE #1 Contract 1250 Form B Credit	12,134,906 (2,275,419)		12,134,906 (2,275,419)	12,134,906 (2,275,419)		12,134,906 (2,275,419)	0	
1251	UTILITY RELOCATION PACKAGE #2 Contract 1251 Form B Credit	20,744,696		20,744,696 (7,618,412)	20,744,696		20,744,696 (7,618,412)	0	
1252	GUIDEWAY TUNNEL Contract 1252 Form B Credit	233,511,253 (254,050)	0	233,511,253 (254,050)	233,511,253 (254,050)	0	233,511,253 (254,050)	0	32
1300	CN1300 STATIONS TOTAL	878,920,542	(17,280,851)	861,639,691	878,920,542	(17,280,851)	861,639,691	0	33
1253: UMS	UNION SQUARE/MARKET STREET STATION [UMS]	301,774,927	12,255,663	314,030,590	301,774,927	12,255,663	314,030,590	0	
011/13	UMS 1253 Form B Credit	(528,370)		(528,370)	(528,370)		(528,370)	0	
1254: CTS	CHINA TOWN STATION [CTS] CTS 1254 Form B Credit	290,407,443 (451,703)	(32,839,633)	257,567,810 (451,703)	290,407,443 (451,703)	(32,839,633)	257,567,810 (451,703)	0	
1255: YBM	YERBA BUENA/ MOSCONE STATION [YBM] YBM 1255 Form B Credit	161,330,425 (100,000)	1,758,576	163,089,001	161,330,425 (100,000)	1,758,576	163,089,001 (100,000)	0	
1256: STS	SURFACE TRACKWORK & SYSTEMS [STS] STS 1256 SFPUC SEWER MAIN CREDIT	125,407,747 (2,925,296)	1,544,543	(100,000) 126,952,290 (2,925,296)	125,407,747 (2,925,296)	1,544,543	126,952,290	0	
OTHER	STS 1256 Form B Credit OTHER CONSTRUCTION TOTAL	(1,000,000) 77,331,096	1,160,000	(1,000,000) 78,491,096	(1,000,000) 77,331,096	1,160,000	(1,000,000) 78,491,096	0 0	
40.06	PUBLIC ART PROGRAM	8,175,555	1,160,000	9,335,555	8,175,555	1,160,000	9,335,555	0	
40.08	CN1300 JOB READINESS PROGRAM - OUTREACH	1,060,000	.,,	1,060,000	1,060,000	.,,	1,060,000	0	33
40.02	MISC. CONSTR CONTRCT WK (TRACTION POWER FOR 1251)	258,202		258,202	258,202		258,202	0	
40.01	CONTRACT 1300 SOIL PROCESS	500,000		500,000	500,000		500,000	0	34
50.01	THALES T&S ATCS	487,972		487,972	487,972		487,972	0	
50.01	CN1266-2 Advanced Train Control System (ATCS) - Implementation	14,611,285		14,611,285	14,611,285		14,611,285	0	34a
50.01	CN1266-1 Advanced Train Control System (ATCS) - Equipment	3,425,424		3,425,424	3,425,424		3,425,424	0	34a
50.06	MTA FARE COLLECTION EQUIPMENT	5,400,000		5,400,000	5,400,000		5,400,000	0	
50.06	BART FARE COLLECTION EQUIPMENT	700,000		700,000	700,000		700,000	0	

#### 7.6 BUDGET REVISIONS: REPORT SORTED BY CONSTRUCTION PACKAGES & SOFT COSTS

		Report Period: October 2019								
			September 2019	,		October 2019				
Group by Contract & SCC	CATEGORY ITEM	September 2019 Base	September 2019 Allocated Contingency	September 2019 Base + Allocated Contingency (YOE)	October 2019 Base	October 2019 Allocated Contingency	October 2019 Base + Allocated Contingency (YOE)	BUDGET TRANSFERS [October 2019] vs. [September 2019]	Cost Report Notes	
40.02	JOB ORDER CONTRACTS (JOCS) -	447.055		117.055	117.055		447.055			
40.00	CONSTRUCTION AON RISK INSURANCE	117,255		117,255	117,255		117,255	0	246	
40.08 40.02	PUBLIC AGENCIES UTILITY	25,094,436		25,094,436	25,094,436		25,094,436	0	34b	
40.02 40.08	COORDINATION	2 742 245		2 712 245	2 712 215		2 712 215	0		
40.00	DEPARTMENT OF PARKING AND	3,713,215		3,713,215	3,713,215		3,713,215	0		
40.02	TRAFFIC (DPT)	1,200,000		1,200,000	1,200,000		1,200,000	0		
50.03	UNION SQUARE/ MARKET STREET STATION POWER FEED	2,959,826		2,959,826	2,959,826		2,959,826	0		
50.03	UNION SQUARE/ MARKET STREET STATIONS PERMANENT POWER	(2,350,000)		(2,350,000)	(2,350,000)		(2,350,000)	0		
50.03	CHINATOWN STATION POWER FEED	2,959,826		2,959,826	2,959,826		2,959,826	0		
50.03	CHINATOWN STATION PERMANENT POWER	(2,350,000)		(2,350,000)	(2,350,000)		(2,350,000)	0		
50.03	YERBA BUENA/ MOSCONE STATION [YBM] POWER FEED	3,125,222		3,125,222	3,125,222		3,125,222	0		
50.03	YERBA BUENA/ MOSCONE STATION [YBM] PERMANENT POWER	(2,368,540)		(2,368,540)	(2,368,540)		(2,368,540)	0		
50.03	SURFACE STATION POWER FEED	11,839		11,839	11,839		11,839	0		
50.04	COMMUNICATION CONNECTION COSTS	5,757,629		5,757,629	5,757,629		5,757,629	0		
50.05	CSP Radio Design	641,950		641,950	641,950		641,950	0	34c	
50.05	CSP Radio Cable	377,788		377,788	377,788		377,788	0	34c	
50.05	CSP Radio Design Procurement	3,822,212		3,822,212	3,822,212		3,822,212	0	34c	
60	ROW, LAND, EXISTING IMPROVEMENTS	32,246,321	0	32,246,321	32,246,321	0	32,246,321	0		
60.01	PURCHASE OR LEASE OF REAL ESTATE	30,065,810	0	30,065,810	30,065,810	0	30,065,810	0	35	
60.02	RELOCATION OF EXISTING HOUSEHOLDS	2,180,511	0	2,180,511	2,180,511	0	2,180,511	0		
70	VEHICLES	16,800,000	0	16,800,000	16,800,000	0	16,800,000	0		
70.01	LIGHT RAIL	16,800,000	0	16,800,000	16,800,000	0		0	36	
80	PROFESSIONAL SERVICES	329,644,196	1,358,422	<b>331,002,618</b>	329,644,196	1,358,422	<b>331,002,618</b>	0		
80.01	PRELIMINARY ENGINEERING	46,202,674	.,000,111	46,202,674	46,202,674	.,000,122	46,202,674	0		
80.02	FINAL DESIGN	61,318,331		61,318,331	61,318,331		61,318,331	0		
80.03	PROJECT MANAGEMENT FOR DESIGN & CONSTRUCTION	89,244,281	0	89,244,281	89,244,281	0	89,244,281	0	36a	

#### 7.6 BUDGET REVISIONS: REPORT SORTED BY CONSTRUCTION PACKAGES & SOFT COSTS

			C					Report Period	: October 2019
			September 2019			October 2019			
Group by Contract & SCC	CATEGORY ITEM	September 2019 Base	September 2019 Allocated Contingency	September 2019 Base + Allocated Contingency (YOE)	October 2019 Base	October 2019 Allocated Contingency	October 2019 Base + Allocated Contingency (YOE)	BUDGET TRANSFERS [October 2019] vs. [September 2019]	Cost Report Notes
80.04	CONSTRUCTION ADMINISTRATION & MANAGEMENT	109,991,299	0	109,991,299	109,991,299	0	109,991,299	0	36a
80.05	INSURANCES	6,800,000		6,800,000	6,800,000		6,800,000	0	
80.06	LEGAL: PERMITS. REVIEW FEES BY OTHER AGENCIES	8,212,604		8,212,604	8,212,604		8,212,604	0	
80.07	SURVEYS, TESTING, INVESTIGATION. INSPECTION	933,100		933,100	933,100		933,100	0	
80.08	START-UP	6,941,907	1,358,422	8,300,329	6,941,907	1,358,422	8,300,329	0	
	ALL SCC CATEGORIES 10 TO 80	1,581,337,810	(14,762,429)	1,571,417,331	1,581,337,810	(14,762,429)	1,571,417,331	0	37
90	UNALLOCATED CONTINGENCIES			6,882,672			6,882,672	0	38
	TOTAL PROJECT COST 10 TO 100			1,578,300,003			1,578,300,003		
	TOTAL CONTINGENCY			(7,879,757)			(7,879,757)		
				25,000,000			25,000,000		
	BELOW OR ABOVE MINIMUM			(32,879,757)			(32,879,757)		

## central csubway

COST STATUS BY CATEGORY	SCC CODES	Sum of Supplemental 2013 Budget	BUDGET September 2019	BUDGET TRANSFERS	BUDGET October 2019	Sum of October 2019	Remaining Budget (Column H- Column I)	October 2019 EAC	October 2019 Contingency	Cost Report Notes
		А	В	С	D	E	F	G	Н	
GUIDEWAY & TRACK										
ELEMENTS	SCC 010	282,227,872	284,261,448	-	284,261,448	279,080,932	5,180,517	284,446,879	0	39
STATIONS, STOPS,										
TERMINALS, INTERMODAL	SCC 020	573,099,645	541,663,144	-	541,663,144	508,626,449	33,036,695	564,793,411	(17,280,851)	39
SITEWORK & SPECIAL										
CONDITIONS	SCC 040	235,514,097	264,806,024	-	264,806,024	263,904,221	901,803	270,926,680	1,160,000	39
SYSTEMS	SCC 050	90,774,397	100,637,776	-	100,637,776	45,075,146	55,562,630	101,183,382		39
ROW, LAND, EXISTING										
IMPROVEMENTS	SCC 060	37,511,799	32,246,321	-	32,246,321	30,648,969	1,597,352	32,246,321		
VEHICLES	SCC 070	26,385,653	16,800,000	-	16,800,000	11,929,247	4,870,753	16,800,000	0	
PRELIM ENGINEERING	SCC 080.01	46,202,673	46,202,674	-	46,202,674	46,202,675	(1)	46,202,674		
FINAL DESIGN	SCC 080.02	61,137,604	61,318,331	-	61,318,331	61,199,308	119,023	61,318,331		
PM FOR DESIGN &										
CONSTRUCTION	SCC 080.03 - 080.04		199,235,580	-	199,235,580	184,830,232	14,405,348	199,235,580	0	39
OTHER PROF SRVCS	SCC 080.05 - 080.08	24,416,118	24,246,033	-	24,246,033	12,833,619	11,412,414	22,887,611	1,358,422	
UNALLOC CONTINGENCY	SCC 090	3,883,480	6,882,669	-	6,882,669		6,882,669		6,882,672	39
Grand Total		1,578,300,000	1,578,300,000	0	1,578,300,000	1,444,330,796	133,969,204	1,600,040,869	(7,879,757)	



Report Period: October 2019 7.8 BUDGET and EXPENDITURE REPORT SORTED BY SCC DETAILS

Connecting people. Connecting communities.

SFMTA

SCC DESCRIPTION	October 2019 BUDGET	October 2019 CTD
010 - GUIDEWAY & TRACK ELEMENTS	284,261,448	279,080,932
020 - STATIONS, STOPS, TERMINALS, INTERMODAL	541,663,144	508,626,449
040 - SITEWORK & SPECIAL CONDITIONS	264,806,024	263,904,221
050 - SYSTEMS	100,637,776	45,075,146
070 - VEHICLES (number)	16,800,000	11,929,247
080 - PROFESSIONAL SERVICES (applies to Cats. 10-50)	331,002,618	305,065,833
090 - UNALLOCATED CONTINGENCY	6,882,669	
Grand Total	1,578,300,000	1,444,330,796

	October 2019	October 2019
SCC DESCRIPTION	BUDGET	СТD
010.02-Guideway: At grade semi-exclusive (allows cross-traffic)	2,860,000	2,720,000
010.06-Guideway: Underground cut & cover	69,816,407	66,664,532
010.07-Guideway: Underground tunnel	200,374,315	198,587,605
010.09-Track: Direct fixation	6,761,089	6,659,158
010.12-Track: Special (switches, turnouts)	4,449,637	4,449,637
020.01-At-grade station, stop, shelter, mall, terminal, platform	7,602,857	5,062,089
020.02-Aerial station, stop, shelter, mall, terminal, platform	1,544,543	0
020.03-Underground station, stop, shelter, mall, terminal, platform	510,203,852	485,997,654
020.07-Elevators, escalators	22,311,892	17,566,706
040.01-Demolition, Clearing, Earthwork	12,754,615	12,495,015
040.02-Site Utilities, Utility Relocation	68,753,443	77,077,986
040.03-Haz. mat'l, contam'd soil removal/mitigation, ground water treatments	9,423,125	9,116,330
040.04-Environmental mitigation, e.g. wetlands, historic/archeologic, parks	1,122,899	1,077,806
040.05-Site structures including retaining walls, sound walls	2,706,431	2,706,431
040.06-Pedestrian / bike access and accommodation, landscaping	9,790,995	4,734,250
040.07-Automobile, bus, van accessways including roads, parking lots	6,579,099	6,292,429
040.08-Temporary Facilities and other indirect costs during construction	153,675,418	150,403,973
050.01-Train control and signals	28,291,363	7,639,057
050.02-Traffic signals and crossing protection	12,804,956	11,962,700
050.03-Traction power supply: substations	21,465,073	17,373,682
050.04-Traction power distribution: catenary and third rail	12,441,113	2,590,464
050.05-Communications	16,920,685	4,020,874
050.06-Fare collection system and equipment	6,100,000	627,988
050.07-Central Control	2,614,586	860,381
060.01-Purchase or lease of real estate	30,065,810	28,239,539
060.02-Relocation of existing households and businesses	2,180,511	2,409,430
070.01-Light Rail	16,800,000	11,929,247
080.01-Preliminary Engineering	46,202,674	46,202,675
080.02-Final Design	61,318,331	61,199,308
080.03-Project Management for Design and Construction	82,244,281	78,429,597
080.04-Construction Administration & Management	116,991,299	106,400,635
080.05-Professional Liability and other Non-Construction Insurance	6,800,000	6,340,196
080.06-Legal; Permits; Review Fees by other agencies, cities, etc.	8,212,604	5,605,986
080.07-Surveys, Testing, Investigation, Inspection	933,100	887,437
080.08-Start up	8,300,329	(
090.00-Unallocated Contingency	6,882,669	
Grand Total	1,578,300,000	1,444,330,796

central
subway

Connecting people. Connecting communities. SFMTA Municipal Transportation Agency

					T		
[A] Cost Account Description	[B]	[C]	[D]	[E]	<b>[F]</b>	[G]	COCT
	October 2019 Budget (YOE)	PRIOR MONTH Total	PRIOR MONTH Monthly	CURRENT Monthly	CURRENT Total	VARIANCE (B - F)	COST REPOR NOTES
TOTAL PRELIMINARY ENGINEERING	46,542,061	46,542,061	0	0	46,542,061	0	40
11 - SFMTA PROJECT MANAGEMENT	8,800,164	8,253,957	0	0	8,253,957	546,208	41
12 - SFMTA FROJECT MANAGEMENT 12 - SFMTA ENGINEERING SERVICES	11,425,594	11,425,594	0	0	11,425,594	0	41
	921,906	802,883	0	0	802,883	119,023	42
16 - DEPARTMENT OF PARKING AND TRAFFIC (DPT) 21 - ARTS COMMISSION	1,500,570	1,500,570	0	0	1,500,570	0	42
22 - FIRE DEPARTMENT	33,825	33,825	0	0	33,825	0	43
22 - FIRE DEPARTMENT 23 - CITY ATTORNEY'S OFFICE	,	,	0	0	,	0	+
23 - CITT ATTORNETS OFFICE 24 - RISK MANAGEMENT	1,234,754	1,234,754	-	-	1,234,754	~	
	0	0	0	0	0	0	──
26 - PLANNING	99,604	99,604	0	0	99,604	0	╂───
27 - DEPARTMENT OF PUBLIC HEALTH (DPH)	4,420	4,420	0	0	4,420	0	-
29 - CITY AUDITOR	336,735	336,735	0	0	336,735	0	44
32 - DPW - IDC ENGINEERING (HYDRAULIC)	3,336,432	3,336,432	0	0	3,336,432	0	4
34 - DPW - IDC CONSTRUCTION (CAPTITAL)	17,462	17,462	0	0	17,462	0	
36 - DPW - BSM INFRASTRUCTURE (MAPPING)	76,549	76,549	0	0	76,549	0	-
39 - DPW - PCS SITE ASSESSMENT & REMEDIATION (SAR)	13,993	13,993	0	0	13,993	0	──
51 - 821 HOWARD STREET	1,005,653	1,005,653	0	0	1,005,653	0	<u> </u>
55 - 651 BRANNAN	2,294,910	2,294,910	0	0	2,294,910	0	
63 - CENTRAL SUBWAY PARTNERSHIP - AECOM-EPC JV CONTRACT 149	26,793,234	26,793,234	0	0	26,793,234	0	46
66 - ANIL VERMA	395,204	395,204	0	0	395,204	0	47
67 - HILL INTERNATIONAL CONTRACT 156	6,716,294	6,716,294	0	0	6,716,294	0	48
68 - ARTHUR GALLAGER & CO. CS 164	6,800,000	6,340,196	0	0	6,340,196	459,804	
71 - TUNNEL/UTILITIES - CONTRACT # CONTRACT 155-1	5,469,336	5,469,336	0	0	5,469,336	0	49
72 - STATIONS - CONTRACT # CONTRACT 155-2	26,220,609	26,220,609	0	0	26,220,609	0	50
73 - SYSTEMS/INTEGRATION - CONTRACT 155-3	11,432,312	11,432,312	0	0	11,432,312	0	51
331 - BAY AREA RAPID TRANSIT (BART)	146,427	146,427	0	0	146,427	0	
332 - SAN FRANCISCO COUNTY TRANSPORTATION AUTHORITY (SFCTA)	0	0	0	0	0	0	
TOTAL FINAL DESIGN	115,075,988	113,950,952	0	0	113,950,952	1,125,035	
11 - SFMTA PROJECT MANAGEMENT	16,500,000	15,048,302	93,366	498,036	15,546,338	953,662	
1.3.011.01.080.03 - CM:SFMTA LABOR-PROJECT MANAGEMENT	16,500,000	15,048,302	93,366	498,036	15,546,338	953,662	1
12 - SFMTA ENGINEERING SERVICES	2,923,582	2,761,882	8,151	41,180	2,803,063	120,519	
1.3.012.02.080.04 - CM: SFMTA LABOR-ENGINEERING CONTRACT 1252	123,582	57,648	0	41,180	57,648	65,934	+
1.3.012.06.080.04 - CM: SFMTA LABOR-ENGINEERING CONTRACT 1252	2,800,000	2,704,234	8,151	41,180	2,745,415	54,585	
13 - SFMTA CONSTRUCTION MANAGEMENT	25,432,035	21,144,601	125,763	563,955	21,708,556	3,723,479	+
1.3.013.01.080.04 - CM:SFMTA LABOR-CONSTR. MANAGEM	25,432,035	21,144,601	125,763	563,955	21,708,556	3,723,479	──
16 - DEPARTMENT OF PARKING AND TRAFFIC (DPT)	3,659,313	2,597,033	2,793	24,240	21,708,556	1,654,030	
1.3.016.01.080.04 - DPT CONTRACT 1300 SUPPORT UMS			,	,			
1.3.016.01.080.04 - DPT CONTRACT 1300 SUPPORT UMS 1.3.016.01.080.04 - DPT CONTRACT 1300 SUPPORT CTS	299,600 274,900	305,382 128,097	1,733 1,060	5,125 4,180	310,508 132,277	(10,908) 142,623	1
1.3.016.01.080.04 - DPT CONTRACT 1300 SUPPORT CTS 1.3.016.01.080.04 - DPT CONTRACT 1300 SUPPORT YBM	274,900 238,400	207,781	1,060	4,180 2,486	210,268	28,132	
1.3.016.01.080.04 - DPT CONTRACT 1300 SUPPORT TBM 1.3.016.01.080.04 - DPT CONTRACT 1300 SUPPORT STS	238,400 876,876	268,032	0	2,480	268,948	607,928	
1.3.016.02.040.08 - DPT: FIELD OPS TUNNEL [B84]	870,870	1,464	0	910	208,948	(1,464)	
1.3.016.02.040.08 - DPT: FIELD OPS TUNNEL [B86]	0	204,261	0	0	204,261	(204,261)	
1.3.016.06.040.02 - DPT: FIELD OF'S TONNEL [B80] 1.3.016.06.040.02 - DPT:DPT TRAFFIC SHOP CONTRACT 1300	1,200,000	204,201	0	0	204,201	1,200,000	
1.5.010.00.070.02 - DI LDI I INALLIC SHOL CONTRACT 1500	Page 1 of 9		0	0	0	1,200,000	I

[A] Cost Account Description	[B]	[C]	[D]	[E]	<b>[F]</b>	[G]	COST
	October 2019 Budget (YOE)	PRIOR MONTH Total	PRIOR MONTH Monthly	CURRENT Monthly	CURRENT Total	VARIANCE (B - F)	REPOR NOTES
1.3.016.08.040.08 - DPT:PCOS:2UTL [68A]	400,728	400,728	0	0	400,728	0	
1.3.016.08.040.08 - DPT:SSD CN:2UTL	0	108,020	0	0	108,020	(108,020)	)
1.3.016.08.080.04 - DPT:SSD [1326]	252,536	252,536	0	0	252,536	0	
1.3.016.08.080.04 - DPT:SSD [13BN]	23,302	23,302	0	0	23,302	0	
1.3.016.08.080.04 - DPT:SSD [13CN]	963	963	0	0	963	0	
1.3.016.08.080.04 - DPT:SSD [B85]	92,008	92,008	0	0	92,008	0	
1.3.016.03.040.08 - PCOS:1300/UMS [68CPT544132W.CPT544132W]	0	161,753	0	1,653	163,405	(163,405)	)
1.3.016.05.040.08 - PCOS:1300/YBM [68CPT544132Y.CPT544132Y]	0	197,657	0	9,880	207,537	(207,537)	)
1.3.016.09.040.08 - PCOS:1300/STS [68CPT544132Z.CPT544132Z]	0	245,049	0	0	245,049	(245,049)	)
17 - MOTIVE POWER	2,195	0	0	0	0	2,195	
1.3.017.07.040.02 - PWR:SFMTA-MOTIVE POWER-UTL.REL	2,195	0	0	0	0	2,195	
18 - SFMTA OPERATIONS	400,000	102,905	0	1,596	104,500	235,063	
1.3.018.04.040.02 - OPS:SUPPORT TO CONTRACT 1300/CTS	100,000	35,154	0	1,596	36,749	63,251	
1.3.018.06.080.07 - OPS:SUPPORT TO CONTRACT 1300 - UMS O/L	50,255	53,069	0	0	53,069	(2,814)	)
1.3.018.06.080.07 - OPS:SUPPORT TO CONTRACT 1300/UMS	249,745	14,681	0	0	14,681	235,063	
19 - OTHER SFMTA	1,000,000	945,836	0	0	945,836	54,164	
1.3.019.07.080.07 - OTH.MTA SFMTA-SURVEY; TSTG [6840]	1,800	1,720	0	0	1,720	80	1
1.3.019.08.040.08 - OTH.MTA 1251 MATERIALS	150,000	126,149	0	0	126,149	23,851	
1.3.019.08.080.04 - CM: OPERATION SUPPORT CONTRACT 1251	0	0	0	0	0	0	
1.3.019.08.080.07 - OTH.MTA OPERATION SUPPORT DURI	848,200	817,966	0	0	817,966	30,234	
21 - ARTS COMMISSION	12,010,886	5,569,958	18,324	15,595	5,585,553	6,425,333	
1.3.021.01.040.06 - ARTS:CTYCO-ARTS COMMISSION CONSTRUCTION COSTS	3,769,932	0	0	0	0	3,769,932	
1.3.021.01.080.03 - ARTS:CTYCO-ARTS COMMISSION [1227]	1,719,387	388,167	0	0	388,167	1,331,220	52
1.3.021.01.080.04 - ARTS:CTYCO-ARTS COMMISSION [PWE335MPFUNA.CPT5441227]	21,000	12,465	0	0	12,465	8,535	
1.3.021.06.080.03 - ARTS:CTYCO-ARTS COMMISSION PM [285MC.132J]	834,264	840,974	6,710	4,335	845,309	(11,045)	)
1.3.021.01.080.03 - ARTS:CTYCO-ARTS COMMISSION [PWA335MPFUNA.CPT5441327]	10,149	11,093	1,888	0	11,093	(944)	)
1.3.021.01.080.03 - ARTS:CTYCO-ARTS COMMISSION [PWE335MPFUNA.CPT5441327]	4,439	4,439	0	0	4,439	0	
1.3.021.06.040.06 - ARTS:CTYCO-ARTS COMMISSION [68CPT5441327.CPT5441327]	1,393,660	1,393,660	0	0	1,393,660	0	
1.3.021.06.040.06 - ARTS:CTYCO-ARTS COMMISSION [285MCPFUNA.CPT5441327]	3,011,963	2,919,160	9,726	11,260	2,930,420	81,543	
1.3.021.01.080.03 - ARTS:CTYCO-ARTS COMMISSION [132J]	86,091	0	0	0	0	86,091	
1.3.021.97.040.06 - ARTS:ARTS COMMISSION ALLOC CO	1,160,000	0			0	1,160,000	
23 - CITY ATTORNEY'S OFFICE	2,171,781	2,125,634	0	0	2,125,634	46,147	
1.3.023.01.080.06 - ATTY:CN LEGAL-CITY ATTORNEY OF	2,171,781	2,125,634	0	0	2,125,634	46,147	
25 - PUBLIC UTILITIES COMMISSION SEWER	(2,925,296)	0	0	0	0	(2,925,296)	)
1.3.025.09.040.02 - STS.1256: SITE UTILITIES SFPUC SEWER MAIN	(2,925,296)	0			0	(2,925,296)	)
26 - PLANNING	137,062	26,697	0	0	26,697	110,365	1
1.3.026.01.080.06 - CM:CTYCO-PLANNING DEPARTMENT	137,062	26,697	0	0	26,697	110,365	1
28 - PUBLIC UTILITIES COMMISSION WATER	4,242,012	4,125,759	0	290	4,126,049	115,963	
1.3.028.02.040.02 - CM:CTYCO-PUBLIC UTIL COMM. (PUC)	0	4,745		0	4,745	(4,745)	
1.3.028.02.040.08 - PUC: FIELD OPERATIONS TUNNEL	398,400	510,208		0	510,208	(111,808)	
1.3.028.02.080.04 - PUC:MTA CSP CN1252 [470465]	105,000	91,587	0	0	91,587	13,413	1
1.3.028.03.040.02 - PUC:CDD CONTRACT 1300/UMS SUPPORT	606,354	632,056	0	0	632,056	(25,702)	
1.3.028.03.080.04 - PUC:CMB CONTRACT 1300/UMS INSPECTION	230,000	34,508	Ű	0	34,508	195,492	1
1.3.028.04.040.02 - PUC:CDD CONTRACT 1300/CTS SUPPORT	271,755	201,959		0	201,959	69,796	
1.3.028.04.080.04 - PUC:CMB CONTRACT 1300/CTS INSPECTION	115,000	55,773		0	55,773	59,227	
	Page 2 of 9	55,115	0	0	55,115	57,221	

		ACTUAL COSTS					1
[A] Cost Account Description	[B]	[C]	[D]	[E]	[F]	[G]	0007
	October 2019 Budget (YOE)	PRIOR MONTH Total	PRIOR MONTH Monthly	CURRENT Monthly	CURRENT Total	VARIANCE (B - F)	COST REPORT NOTES
1.3.028.05.040.02 - PUC:CDD CONTRACT 1300/YBM SUPPORT	450,282	492,495	0	290	492,784	(42,502)	1
1.3.028.05.080.04 - PUC:CMB CONTRACT 1300/YBM INSPECTION	184,000	98,643	0	0	98,643	85,357	
1.3.028.06.040.02 - PUC:CMB CONTRACT 1300/SFWD AWSS MATERIAL	225,079	249,247	0	0	249,247	(24,168)	1
1.3.028.07.040.02 - PUC:PUC CDD WATER CONNECTION CONTRACT 1250	248,035	291,501	0	0	291,501	(43,466)	(
1.3.028.07.080.04 - PUC:PUC CMB INSPECTION CONTRACT 1250	74,468	113,844	0	0	113,844	(39,376)	(
1.3.028.08.040.02 - PUC:PUC CDD WATER CONNECTION CONTRACT 1251 [445]	340,310	318,130	0	0	318,130	22,180	
1.3.028.08.080.04 - PUC:PUC CMB INSPECTION CONTRACT 1251	266,252	289,424	0	0	289,424	(23,172)	)
1.3.028.09.040.02 - PUC:CMB CONTRACT 1300/STS SUPPORT	520,077	484,348	0	0	484,348	35,729	
1.3.028.09.080.04 - PUC:CMB CONTRACT 1300/STS INSPECTION	207,000	257,294	0	0	257,294	(50,294)	i i i i i i i i i i i i i i i i i i i
32 - DPW - IDC ENGINEERING (HYDRAULIC)	1,150,459	545,439	2,870	360	545,799	674,676	
1.3.032.01.080.04 - CM:DPW:1424J-BUREAU OF ENGINEERING (BOE) [AB12]	(285,405)	(285,405)	0	0	(285,405)	0.00	
1.3.032.03.080.04 - DPW IDC HYDRAULIC CN1300 UMS SUPPORT	297,938	123,406	2,186	360	123,766	174,172	
1.3.032.04.080.04 - DPW IDC HYDRAULIC CN1300 CTS SUPPORT	295,639	22,125	0	0	22,125	273,514	
1.3.032.05.080.04 - DPW IDC HYDRAULIC CN1300 YBM SUPPORT	301,882	57,666	685	0	57,666	244,216	
1.3.032.06.080.04 -1424J-BOE LABOR [PWE1X5MPFUNA.CPT544112B112]	85,275	85,275	0	0	85,275	0	53
1.3.032.06.080.04-1424J-BOE LABOR [PWE1X5MPFUNA.CPT544112C112]	109,658	109,658	0	0	109,658	0	54
1.3.032.06.080.04 -1424J-BOE LABOR [PWE1X5MPFUNA.CPT544112D112]	15,791	15,791	0	0	15,791	0	55
1.3.032.06.080.04 -1424J-BOE LABOR [PWE1X5MPFUNA.CPT544112E112]	11,193	11,193	0	0	11,193	0	56
1.3.032.06.080.04 -1424J-BOE LABOR [PWE1X5MPFUNA.CPT544112F112]	107,798	107,798	0	0	107,798	0	57
1.3.032.06.080.04 -1424J-BOE LABOR [PWE1X5MPFUNA.CPT544112G112]	21,690	47,917	0	0	47,917	(26,227)	58
1.3.032.08.080.04 - DPW.HYRDDPW-BOE IDC ENG SVC DC	9,000	0	0	0	0	9,000	
1.3.032.09.080.04 - DPW IDC HYDRAULIC CN1300 STS SUPPOR	180,000	250,016	0	0	250,016	(70,016)	
34 - DPW - IDC CONSTRUCTION (CAPITAL)	6,703,969	6,345,071	0	0	6,345,071	358,898	
1.3.034.01.080.04 - DPW:BCM LABOR [2113]	2,140,142	2,140,142	0	0	2,140,142	0	
1.3.034.02.080.04 - DPW:CONSTR:1252 CM [CD12]	1,207,603	1,207,603	0	0	1,207,603	0	
1.3.034.02.080.04 - DPW:CONSTR:1252 CM [13AC12]	138,397	138,397	0	0	138,397	0	
1.3.034.06.080.04 - DPW:SITE ASSESSMENT & REMEDIATION (SAR) [132112]	506,858	506,858	0	0	506,858	0	
1.3.034.06.080.04 - DPW:CONSTR:1300 CM [13CP12]	2,710,969	2,352,071	0	0	2,352,071	358,898	
36 - DPW - BSM INFRASTRUCTURE (MAPPING)	465,562	158,741	0	0	158,741	306,821	
1.3.036.01.080.04 - DPW:MPPG:DPW-BUREAU OF ST USE	367,129	32,680	0	0	32,680	334,449	
1.3.036.02.080.04 - DPW:MPPG:1300-DPW-BUREAU OF ST USE [13CG12]	50,000	33,084	0	0	33,084	16,916	
1.3.036.02.080.06 - DPW:MPPG:DPW-BUREAU OF ST USE [13CF]	48,433	92,977	0	0	92,977	(44,544)	
37 - DPW - PCS MATERIAL TESTING LABORATORY	83,100	0	0	0	0	83,100	
1.3.037.01.080.07 - DPW.MTL.LABDPW-MATERIAL TESTIN	83,100	0	0	0	0	83,100	
39 - DPW - PCS SITE ASSESSMENT & REMEDIATION (SAR)	613,853	438,455	0	0	438,455	175,398	
1.3.039.01.080.04 - DPW:SITE ASSESSMENT & REMEDIATION (SAR) [2213]	92,459	92,459	0	0	92,459	0	
1.3.039.01.080.04 - DPW:SITE ASSESSMENT & REMEDIATION (SAR) [2250]	78,400	78,400	0	0	78,400	0	
1.3.039.01.080.04 -DPW:SITE ASSESSMENT & REMEDIATION (SAR) [2257]	151,515	151,515	0	0	151,515	0	
1.3.039.01.080.04 - DPW:SITE ASSESSMENT & REMEDIATION (SAR) [2313]	24,343	24,343	0	0	24,343	0	
1.3.039.01.080.04 - DPW:SITE ASSESSMENT & REMEDIATION	58,757	10,109	0	0	10,109	48,648	
1.3.039.01.080.04 - DPW:SITE ASSESSMENT & REMEDIATION (SAR) [CE13]	31,367	31,367	0	0	31,367	0	
1.3.039.01.080.04 - DPW:SITE ASSESSMENT & REMEDIATION (SAR) [CH13]	100,000	8,621	0	0	8,621	91,379	
1.3.039.01.080.04 - DPW:SITE ASSESSMENT & REMEDIATION (SAR)	17,000	0	0	0	0	17,000	
1.3.039.02.080.04 - DPW: SITE ASSESSMENT & REMEDIATION (SAR) – CN1252 [13CE11]	18,632	16,880	0	0	16,880	1,753	
1.3.039.02.080.04 - DPW: SITE ASSESSMENT & REMEDIATION (SAR) - CN1300 [13CH11]	41,379	24,761	0	0	24,761	16,618	I

central subway

Connecting people. Connecting communities.

	ACTUAL COSTS						
[A] Cost Account Description	[B]	[C]	[D]	[E]	<b>[F]</b>	[G]	COCT
	October 2019 Budget (YOE)	PRIOR MONTH Total	PRIOR MONTH Monthly	CURRENT Monthly	CURRENT Total	VARIANCE (B - F)	COST REPOR NOTES
46 - MACY'S WEST - SFPUC SEWER WORK	258,202	258,202	0	0	258,202	0	
1.3.046.08.040.02 - MCY.SWRC. CONTRACT: MACY'S-SEW	258,202	258,202	0	0	258,202	0	
51 - 821 HOWARD STREET	770,843	635,863	0	903	636,766	134,077	
1.3.051.01.080.03 - ODC.HWRD:ODCs - 821 HOWARD STR	696,753	601,635	0	903	602,538	94,215	
1.3.051.02.080.04 - ODC.HWRD:ODCs - TUNNEL CONTRACT 1252	10,000	1,056	0	0	1,056	8,944	
1.3.051.06.080.04 - ODC.HWRD:ODCs - STATION CONTRACT 1300	55,000	22,250	0	0	22,250	32,750	
1.3.051.06.080.04 - ODC.HWRD:W/MTA INST WTR SVC @ STS&YBM TRAILER	9,090	10,923	0	0	10,923	(1,833)	
55 - 651 BRANNAN	10,348	10,348	0	0	10,348	0	
1.3.055.01.080.03 - CM:ODCs - 651 BRANNAN STREET	10,348	10,348	0	0	10,348	0	59
63 - CENTRAL SUBWAY PARTNERSHIP - AECOM-EPC JV CONTRACT 149	65,720,187	57,971,922	1,198,779	1,198,779	59,170,702	6,549,486	
1.3.063.01.080.03 - CM:PM:AECOM.CS149 OM-EPC JV CS149-PM	5,017,804	5,017,804	0	0	5,017,804	0	60
1.3.063.01.080.04 - CM:AECOM.CS149OM-EPC JV CS-149 [3B]	1,969,213	1,969,213	0	0	1,969,213	(0)	
1.3.063.01.080.04 - CM:AECOM.CS149OM-EPC JV CS-149 [3E]	6,386,250	6,386,250	0	0	6,386,250	(0)	
1.3.063.01.080.03 - CM:AECOM.CS149OM-EPC JV CS-149 [3E][PM]	1,596,563	1,596,563	0	0	1,596,563	0	
1.3.063.01.080.04 - CM:AECOM.CS149OM-EPC JV CS-149 [3F]	4,101,465	4,101,466	0	0	4,101,466	(0)	
1.3.063.01.080.03 - CM:AECOM.CS149OM-EPC JV CS-149 [3F][PM]	1,025,366	1,025,366	0	0	1,025,366	0	
1.3.063.01.080.04 - CM:AECOM.CS149OM-EPC JV CS-149 [3G]	5,167,381	5,167,381	0	0	5,167,381	(0)	
1.3.063.01.080.03 - CM:AECOM.CS149OM-EPC JV CS-149 [3G][PM]	1,291,845	1,291,845	0	0	1,291,845	(0)	
1.3.063.01.080.04 - CM:AECOM.CS149OM-EPC JV CS-149 [3H]	4,380,849	4,380,849	0	0	4,380,849	(0)	
1.3.063.01.080.03 - CM:AECOM.CS149OM-EPC JV CS-149 [3H][PM]	1,095,212	1,095,212	0	0	1,095,212	(0)	
1.3.063.01.080.04 - CM:AECOM.CS149OM-EPC JV CS-149 [3i]	7,310,184	11,322,163	959,023	959,023	12,281,186	(4,971,002)	
1.3.063.01.080.03 - CM:AECOM.CS149OM-EPC JV CS-149 [3i][PM]	2,590,785	2,830,541	239,756	239,756	3,070,297	(479,512)	
1.3.063.01.080.04 - CM:AECOM.CS149OM-EPC JV CS-149 [3j]	7,000,000	0	0	0	0	7,000,000	
1.3.063.01.080.03 - CM:AECOM.CS149OM-EPC JV CS-149 [3j][PM]	2,000,000	0	0	0	0	2,000,000	
1.3.063.01.080.04 - CM:AECOM.CS149OM-EPC JV CS-149 [9B]	11,042	11,042	0	0	11,042	0	
1.3.063.01.080.04 - CM:AECOM.CS149OM-EPC JV CS-149 [9D]	515,694	515,694	0	0	515,694	(0)	
1.3.063.01.080.04 - CM:AECOM.CS149OM-EPC JV CS-149 [9E]	523,943	523,943	0	0	523,943	0	
1.3.063.01.080.04 - CM:AECOM.CS149OM-EPC JV CS-149 [9F]	461,196	461,196	0	0	461,196	0	
1.3.063.01.080.04 - CM:AECOM.CS149OM-EPC JV CS-149 [9G]	501,912	501,912	0	0	501,912	0	
1.3.063.01.080.04 - CM:AECOM.CS149OM-EPC JV CS-149 [9H]	1,219,093	1,219,093	0	0	1,219,093	(0)	
1.3.063.01.080.04 - CM:AECOM.CS149OM-EPC JV CS-149 [9i]	2,974,444	2,974,444		0	2,974,444	0	
1.3.063.01.080.04 - CM:AECOM.CS149OM-EPC JV CS-149 [9j]	3,000,000	0	0	0	0	3,000,000	
1.3.063.01.080.04 - FD:CM:EPC JV CS49-PM [123A]	5,579,945	5,579,945	0	0	5,579,945	0	
64 - CN1300 JOB READINESS PROGRAM	1,060,000	956,145	0	0	956,145	103,855	61
1.3.064.06.040.08 - CN1300 JOB READINESS PROGRAM	1,060,000	956,145	0	0	956,145	103,855	
67 - HILL INTERNATIONAL CONTRACT 156	3,031,391	3,015,631	0	(104,709)	2,910,922	120,469	
1.3.067.01.080.03 - HILL.CS156:HILL INTL. CS-156 [1336]	920,426	920,426	0	0	920,426	0	
1.3.067.01.080.03 - HILL.CS156:HILL INTL. CS-156 [1337]	533,148	533,148	0	0	533,148	0	
1.3.067.01.080.03 - HILL.CS156:HILL INTL. [1330]	127,261	127,261	0	0	127,261	0	
1.3.067.01.080.03 - HILL INTERNATIONAL CS156 AWP 2016 [68CPT5441340.CPT5441340]	883,631	883,631	0	0	883,631	(0)	
1.3.067.01.080.03 - HILL INTERNATIONAL CS156 AWP 2017 [68CPT5441346.CPT5441346]	566,925	551,166	0	(104,709)	446,457	120,468	
69 - BAYLAND SOIL PROCESS CONTRACT 175	500,000	255,144	0	0	255,144	244,856	62
1.3.069.06.040.01 - BAYLAND.CS175:BAYLAND SOIL PROCESS [133K]	500,000	255,144	0	0	255,144	244,856	
71 - TUNNEL/UTILITIES - CONTRACT # CONTRACT 155-1	2,158,846	2,098,874	0	0	2,098,874	59,972	
1.3.071.01.080.04 - CM: CS155.1 DESIGN SUPPORT DURING CM [1232]	0	(87,201)	0	0	(87,201)	87,201	63

	ACTUAL COSTS						
[A] Cost Account Description	[B]	[C]	[D]	[E]	[F]	[G]	0007
	October 2019 Budget (YOE)	PRIOR MONTH Total	PRIOR MONTH Monthly	CURRENT Monthly	CURRENT Total	VARIANCE (B - F)	COST REPOR NOTE
1.3.071.02.080.04 - CM: CS155.1 DESIGN SUPPORT DURING CM [1332]	2,158,846	2,186,076	0	0	2,186,076	(27,230)	)
72 - STATIONS - CONTRACT # CONTRACT 155-2	14,612,416	17,933,398	(660,753)	534,029	18,467,427	(3,855,011)	)
1.3.072.01.080.04 - CM: CS155.2 DESIGN SUPPORT DURING CM [1233]	51,351	58,332	0	433	58,765	(7,414)	64
1.3.072.01.080.04 - CM: CS155.2 DESIGN SUPPORT DURING CM [1333]	14,561,065	17,875,066	(660,753)	533,595	18,408,661	(3,847,596)	)
73 - SYSTEMS/INTEGRATION - CONTRACT 155-3	4,828,269	4,522,787	46,966	126,011	4,648,798	179,471	
1.3.073.01.080.04 - CM: CS155.3 DESIGN SUPPORT DURING CM [1236]	90,000	89,791	0	0	89,791	209	1
1.3.073.01.080.04 - CM: CS155.3 DESIGN SUPPORT DURING CM [1334]	4,738,269	4,432,997	46,966	126,011	4,559,008	179,261	
81 - UTILITIES RELOCATION #1 (PORTAL & MOS) - CONTRACT 1250	11,968,150	11,968,150	0	0	11,968,150	0	1
1.3.081.07.040.01 - UR1.CONTRACT 1250:SITEWORK: DEMOLIT	167,458	167,458	0	0	167,458	0	1
1.3.081.07.040.02 - UR1.CONTRACT 1250:SITEWORK: UTILITI	10,099,341	10,099,341	0	0	10,099,341	0	
1.3.081.07.040.03 - UR1.CONTRACT 1250:SITEWORK:HAZMAT	453,321	453,321	0	0	453,321	0	
1.3.081.07.040.08 - UR1.CONTRACT 1250:SITEWORK:TEMPORAR	1,248,030	1,248,030	0	0	1,248,030	0	
82 - UTILITIES RELOCATION #2 (UMS) - CONTRACT 1251	20,669,081	20,669,081	0	0	20,669,081	(0)	65
1.3.082.08.040.01 - UR2.CONTRACT 1251:SITEWORK: DEMOLIT	752,240	752,240	0	0	752,240	0	1
1.3.082.08.040.02 - UR2.CONTRACT 1251:SITEWORK:UTILITI	10,202,543	10,202,543	0	0	10,202,543	(0)	,
1.3.082.08.040.03 - UR2.CONTRACT 1251:SITEWORK:HAZMAT	172,712	172,712	0	0	172,712	0	
1.3.082.08.040.05 - UR2.CONTRACT 1251:SITEWORK: STRUCTU	2,706,431	2,706,431	0	0	2,706,431	0	
1.3.082.08.040.06 - UR2.CONTRACT 1251:SITEWORK:PEDESTRA	319,317	319,317	0	0	319,317	0	
1.3.082.08.040.07 - UR2.CONTRACT 1251:SITEWORK:AUTO/BUS	190,362	190,362	0	0	190,362	0	
1.3.082.08.040.08 - UR2.CONTRACT 1251:SITEWORK:TEMP FAC	6,325,476	6,325,476	0	0	6,325,476	0	
GUIDEWAY TUNNELS TOTAL	233,511,253	233,511,253	0	0	233,511,253	0	1
83 - GUIDEWAY TUNNELS - CONTRACT # 1252 BASE	233,584,015	233,584,015	0	0	233,584,015	0	66
1.3.083.02.010.06 - CONTRACT 1252:GUIDEWAY:UNDERGRN'D CUT	60,446,425	60,446,425	0	0	60,446,425	0	1
1.3.083.02.010.07 - CONTRACT 1252:GUIDEWAY:UNDERGROUND	105,423,090	105,423,090	0	0	105,423,090	0	
1.3.083.02.020.03 - CONTRACT 1252: STATIONS: UNDERGROUND	21,685,000	21,685,000	0	0	21,685,000	0	
1.3.083.02.040.01 - CONTRACT 1252:SITEWORK:DEMO CLEARING	2,440,000	2,440,000	0	0	2,440,000	0	
1.3.083.02.040.02 - CONTRACT 1252:SITEWORK:UTILITIES & RE	10,895,000	10,895,000	0	0	10,895,000	0	
1.3.083.02.040.03 - CONTRACT 1252:SITEWORK:HAZMAT&MITIGAT	200,000	200,000	0	0	200,000	0	
1.3.083.02.040.04 - CONTRACT 1252:SITEWORK:ENVIRON. MITIG	300,000	300,000	0	0	300,000	0	
1.3.083.02.040.06 - CONTRACT 1252:SITEWORK:PED/BIKE ACCES	50,000	50,000	0	0	50,000	0	
1.3.083.02.040.07 - CONTRACT 1252:SITEWORK:AUTO/BUS ACCES	1,345,000	1,345,000	0	0	1,345,000	0	
1.3.083.02.040.08 - CONTRACT 1252:SITEWORK:TEMP FACILITIE	30,799,500	30,799,500	0	0	30,799,500	0	
83 - GUIDEWAY TUNNELS - CONTRACT # 1252 CMODs	(72,762)	(72,762)	0	0	(72,762)	0	67
1.3.083.83.010.06 - CONTRACT 1252: CONTRACT MOD	112,251	112,251	0	0	112,251	0	
1.3.083.83.010.07 - CONTRACT 1252: CONTRACT MOD	1,810,094	1,810,094	0	0	1,810,094	0	
1.3.083.83.020.03 - CONTRACT 1252: CONTRACT MOD	1,004,156	1,004,156	0	0	1,004,156	0	
1.3.083.83.040.02 - CONTRACT 1252: CONTRACT MOD	1,035,588	1,035,588	0	0	1,035,588	(0)	)
1.3.083.83.040.03 - CONTRACT 1252: CONTRACT MOD	453,475	453,475	0	0	453,475	0	
1.3.083.83.040.08 - CONTRACT 1252: CONTRACT MOD	(4,488,326)	(4,488,326)	0	0	(4,488,326)	0	
1.3.083.93.010.07 - CONTRACT 1252: TUNNEL ALLOC CONTING	0	0	0	0	0	0	68
CONTRACT 1300 - STATIONS, TRACKWORK AND SYSTEMS TOTAL	861,639,691	777,155,930	42,090,128	12,983,298	790,139,228	71,500,463	69
84 - UNION SQUARE/MARKET STREET STATION (UMS) - WORK PACKAGE 1253	294,030,590	271,432,306	3,064,531	6,225,486	277,657,792	16,372,798	21
1.3.084.03.020.03 - UMS.1253: UNDERGROUD STATION	253,081,452	235,296,646	2,293,432	5,544,960	240,841,606	12,239,846	Γ
1.3.084.03.020.07 - UMS.1253: ELEVATORS ESCALATOR	9,465,694	7,958,224	735,207	564,317	8,522,541	943,153	
1.3.084.03.040.01 - UMS.1253: DEMOLITION CLEARING	6,071,588	6,071,588	0	0	6,071,588	0	1
	0,071,500	0,071,000	0	0	0,071,500	0	

	ACTUAL COSTS			T			
[A] Cost Account Description	[B]	[C]	[D]	[E]	[F]	[G]	COST
	October 2019 Budget (YOE)	PRIOR MONTH Total	PRIOR MONTH Monthly	CURRENT Monthly	CURRENT Total	VARIANCE (B - F)	REPOR NOTES
1.3.084.03.040.02 - UMS.1253: SITE UTILITIES UTIL	4,360,395	3,913,988	0	0	3,913,988	446,407	
1.3.084.03.040.03 - UMS.1253: HAZARDOUS MATERIALS	550,000	418,318	0	4,875	423,193	126,807	
1.3.084.03.040.04 - UMS.1253: ENVIRONMENTAL MITIGA	244,500	244,500	0	0	244,500	0	
1.3.084.03.040.06 - UMS.1253: PEDESTRIAN/BIKE	18,969	16,501	0	0	16,501	2,468	
1.3.084.03.040.07 - UMS.1253: AUTOMOBILE BUS ACCE	1,158,410	1,048,634	0	20,000	1,068,634	89,776	
1.3.084.03.040.08 - UMS.1253: TEMPORARY FACILITIES	11,139,701	10,494,589	0	0	10,494,589	645,112	
1.3.084.03.050.02 - UMS.1253: TRAFFIC SIGNALS AND	4,773,076	4,773,076	0	0	4,773,076	0	
1.3.084.03.050.03 - UMS.1253: TRACTION POWER SUPPL	1,815,534	814,034	14,250	37,500	851,534	964,000	
1.3.084.03.050.04 - UMS.1253: TRACTION POWER DISTR	216,957	67,178	0	0	67,178	149,779	
1.3.084.03.050.05 - UMS.1253: COMMUNICATIONS	1,134,314	315,030	21,642	53,834	368,864	765,450	
84 - UNION SQUARE/MARKET STREET STATION (UMS) CMODs	7,744,337	6,815,241	(150,000)	(250,000)	6,565,241	1,179,096	
1.3.084.84.020.03 - CMOD:UMS.1253: UNDERGROUD STATION	1,832,330	1,809,040	0	0	1,809,040	23,290	
1.3.084.84.020.07 - CMOD:UMS.1253: ELEVATORS, ESCALATORS	490,000	340,000	(150,000)	(250,000)	90,000	400,000	
1.3.084.84.040.01 - CMOD:UMS.1253: DEMOLITION CLEARING	944,987	944,987	0	0	944,987	0	
1.3.084.84.040.02 - CMOD:UMS.1253: SITE UTILITIES UTIL	3,270,038	2,514,233	0	0	2,514,233	755,805	
1.3.084.84.040.03 - CMOD:UMS.1253: HAZARDOUS MATERIALS	349,730	349,730	0	0	349,730	0	
1.3.084.84.040.08 - CMOD:UMS.1253: TEMPORARY FACILITIES	809,103	809,102	0	0	809,102	1	
1.3.084.84.050.05 - CMOD:UMS.1253: COMMUNICATIONS	48,149	48,149	0	0	48,149	0	
1.3.084.94.020.03 - UMS.1253: AC: ALLOC CONTING	12,255,663	0	0	0	0	12,255,663	41
85 - CHINATOWN STATION (CTS) - WORK PACKAGE 1254	247,567,810	215,880,524	5,280,429	3,294,128	219,174,652	28,393,158	
1.3.085.04.010.07 - CTS.1254: GUIDEWAY: UNDERGROUND TUNNEL	76,417,579	76,417,579	0	0	76,417,579	0	
1.3.085.04.020.03 - CTS.1254: UNDERGROUND STATION	133,001,053	106,936,501	3,723,591	3,051,236	109,987,737	23,013,316	
1.3.085.04.020.07 - CTS.1254: ELEVATORS ESCALATOR	6,812,856	4,410,399	1,436,144	0	4,410,399	2,402,457	
1.3.085.04.040.01 - CTS.1254: DEMOLITION CLEARING	400,000	400,000	0	0	400,000	0	
1.3.085.04.040.02 - CTS.1254: SITE UTILITIES UTIL	6,001,718	5,225,465	41,377	0	5,225,465	776,253	
1.3.085.04.040.03 - CTS.1254: HAZARDOUS MATERIALS	350,000	239,354	0	47,389	286,743	63,257	
1.3.085.04.040.04 - CTS.1254: ENVIRONMENTAL MITIGA	325,665	298,574	0	0	298,574	27,091	
1.3.085.04.040.06 - CTS.1254: PEDESTRIAN/BIKE	15,000	0	0	0	0	15,000	
1.3.085.04.040.07 - CTS.1254: AUTOMOBILE BUS ACCE	225,677	93,631	42,754	0	93,631	132,046	
1.3.085.04.040.08 - CTS.1254: TEMPORARY FACILITIES	16,571,322	16,561,190	(287)	0	16,561,190	10,132	
1.3.085.04.050.02 - CTS.1254: TRAFFIC SIGNALS AND	1,599,593	1,556,505	1,800	0	1,556,505	43,088	
1.3.085.04.050.03 - CTS.1254: TRACTION POWER SUPPL	4,063,927	3,174,827	22,500	73,750	3,248,577	815,350	
1.3.085.04.050.04 - CTS.1254: TRACTION POWER DISTRIBUTION	124,481	94,490	12,550	0	94,490	29,991	
1.3.085.04.050.05 - CTS.1254: COMMUNICATIONS	1,658,938	472,008	0	121,753	593,761	1,065,177	
85 - CHINATOWN STATION (CTS) CMODs	42,839,633	42,257,535	31,240,000	0	42,257,535	582,099	71
1.3.085.85.020.03 - CMOD:CTS.1254: UNDERGROUND STATION	1,201,478	1,126,478	0	0	1,126,478	75,000	
1.3.085.85.040.01 - CMOD:CTS.1254: POWER POLE	155,956	148,212	0	0	148,212	7,744	
1.3.085.85.040.02 - CMOD:CTS.1254: SITE UTILITIES UTIL	4,022,598	3,996,251	0	0	3,996,251	26,347	
1.3.085.85.040.03 - CMOD:CTS.1254: HAZARDOUS MATERIALS	3,895,399	3,895,396	0	0	3,895,396	3	
1.3.085.85.040.08 - CMOD:CTS.1254: TEMPORARY FACILITIES	33,564,202	33,091,198	31,240,000	0	33,091,198	473,004	_
1.3.085.95.020.03 - CTS.1254: AC: ALLOC CONTING	(32,839,633)	0	0	0	0	(32,839,633)	) 72
86 - YERBA BUENA MOSCONE STATION (YBM) - WORK PACKAGE 1255	158,089,000	144,379,334	1,598,459	2,732,515	147,111,849	10,977,151	—
1.3.086.05.020.03 - YBM.1255: UNDERGROUND STATION	118,405,840	109,418,137	1,383,147	1,307,563	110,725,700	7,680,140	
1.3.086.05.020.07 - YBM.1255: ELEVATORS ESCALATOR	5,333,287	4,334,027	0	41,343	4,375,370	957,917	
1.3.086.05.040.01 - YBM.1255: DEMOLITION CLEARING	657,000	657,000	0	0	657,000	0	I

		ACTUAL COSTS				T	
[A] Cost Account Description	[B]	[C]	[D]	[E]	[F]	[G]	COST
	October 2019 Budget (YOE)	PRIOR MONTH Total	PRIOR MONTH Monthly	CURRENT Monthly	CURRENT Total	VARIANCE (B - F)	REPOR NOTES
1.3.086.05.040.02 - YBM.1255: SITE UTILITIES UTIL	7,163,278	7,158,151	4,000	0	7,158,151	5,127	
1.3.086.05.040.03 - YBM.1255: HAZARDOUS MATERIALS	2,629,439	2,607,197	28,030	(94,340)	2,512,857	116,582	73
1.3.086.05.040.04 - YBM.1255: ENVIRONMENTAL MITIGA	100,000	100,000	22,677	(17,002)	82,998	17,002	
1.3.086.05.040.06 - YBM.1255: PEDESTRIAN/BIKE	16,665	1	0	0	1	16,664	
1.3.086.05.040.07 - YBM.1255: AUTOMOBILE BUS ACCE	1,542,725	1,493,031	12,418	22,347	1,515,378	27,347	
1.3.086.05.040.08 - YBM.1255: TEMPORARY FACILITIES	15,564,753	13,213,647	80,232	1,416,229	14,629,876	934,877	
1.3.086.05.050.02 - YBM.1255: TRAFFIC SIGNALS AND	1,726,492	1,723,992	0	0	1,723,992	2,500	
1.3.086.05.050.03 - YBM.1255: TRACTION POWER SUPPL	3,708,425	2,726,724	0	0	2,726,724	981,701	
1.3.086.05.050.05 - YBM.1255: COMMUNICATIONS	1,241,096	947,427	67,955	56,375	1,003,802	237,294	
86 - YERBA BUENA MOSCONE STATION (YBM) CMODs	3,241,425	2,514,790	75,293	165,318	2,680,108	561,317	
1.3.086.86.020.03 - CMOD:YBM.1255: UNDERGROUND STATION	(1,182,064)	(1,324,968)	0	142,904	(1,182,064)	0	
1.3.086.86.020.07 - CMOD:YBM.1255: ELEVATORS ESCALATOR	210,055	168,396	0	0	168,396	41,659	
1.3.086.86.040.01 - CMOD:YBM.1255: DEMOLITION CLEARING	266,386	259,386	0	0	259,386	7,000	73
1.3.086.86.040.02 - CMOD:YBM.1255: SITE UTILITIES UTIL	3,570,282	3,060,334	75,293	8,427	3,068,761	501,521	
1.3.086.86.040.03 - CMOD:YBM.1255: HAZARDOUS MATERIALS	150,828	150,828	0	0	150,828	0	
1.3.086.86.040.04 - CMOD:YBM.1255: ENVIRONMENTAL MITIGA	102,734	102,734	0	0	102,734	0	
1.3.086.86.040.06 - CMOD:YBM.1255: PEDESTRIAN/BIKE	35,489	10,365	0	13,987	24,352	11,137	
1.3.086.86.040.08 - CMOD:YBM.1255: TEMPORARY FACILITIES	87,715	87,715	0	0	87,715	0	
1.3.086.96.020.03 - YBM.1255: AC: ALLOC CONTING	1,758,576	0	0	0	0	1,758,576	74
87 - SURFACE TRACKWORK AND SYSTEMS -WORK PACKAGE 1256	139,989,000	91,045,418	981,416	787,547	91,832,965	48,156,035	
1.3.087.09.010.02 - STS.1256: GUIDEWAY: AT-GRADE SEMI-EXCLUSIVE (ALLOWS CROSS	2,860,000	2,720,000	16,250	0	2,720,000	140,000	
1.3.087.09.010.06 - STS.1256: GUIDEWAY: UNDERGROUND CUT & CVR	9,257,731	6,095,856	201,180	10,000	6,105,856	3,151,875	
1.3.087.09.010.07 - STS.1256: GUIDEWAY: UNDERGROUN	16,723,552	14,954,256	156,058	(17,414)	14,936,842	1,786,710	
1.3.087.09.010.09 - STS.1256: TRACK DIRECT FIXATION	6,761,089	6,659,158	15,000	0	6,659,158	101,932	
1.3.087.09.010.12 - STS.1256: TRACK: SPECIAL	4,449,637	4,449,637	0	0	4,449,637	0	
1.3.087.09.020.01 - STS.1256: AT-GRADE STATION	7,602,857	4,585,963	183,541	476,126	5,062,089	2,540,768	
1.3.087.09.040.02 - STS.1256: SITE UTILITIES, UTILITY RELOCA	17,464,046	14,655,379	0	0	14,655,379	2,808,667	
1.3.087.09.040.03 - STS.1256: HAZARDOUS MATERIALS	200,000	199,856	36,852	0	199,856	144	73
1.3.087.09.040.04 - STS.1256: ENVIRONMENTAL MITIGATION	50,000	49,000	0	0	49,000	1,000	73
1.3.087.09.040.07 - STS.1256: AUTOMOBILE BUS ACCE	2,116,925	2,031,924	0	47,500	2,079,424	37,501	
1.3.087.09.040.08 - STS.1256: TEMPORARY FACILITIES	13,896,832	11,963,454	0	0	11,963,454	1,933,377	
1.3.087.09.050.01 - STS.1256: TRAIN CONTROL AND SIGNALS	27,543,451	7,575,753	0	0	7,575,753	19,967,698	
1.3.087.09.050.02 - STS.1256: TRAFFIC SIGNALS AND	4,463,368	3,689,127	0	0	3,689,127	774,241	
1.3.087.09.050.03 - STS.1256: TRACTION POWER SUPPL	9,889,014	6,602,382		72,166	6,674,548	3,214,466	
1.3.087.09.050.04 - STS.1256: TRACTION POWER DISTRIBUTION	6,099,675	2,136,412	51,577	41,850	2,178,262	3,921,413	
1.3.087.09.050.05 - STS.1256: COMMUNICATIONS	7,996,237	1,816,880	139,162	157,319	1,974,199	6,022,038	
1.3.087.09.050.07 - STS.1256: CENTRAL CONTROL	2,614,586	860,381	0	0	860,381	1,754,205	
87 - SURFACE TRACKWORK AND SYSTEMS (STS) CMODs	(14,581,253)	2,830,782	0	28,304	2,859,086	(17,440,339)	/
1.3.087.89.040.01 - CMOD:STS.1256: DEMOLITION, CLEARING, EARTHWORK	399,000	399,000	0	0	399,000	0	1
1.3.087.89.040.02 - CMOD:STS.1256: SITE UTILITIES, UTILITY RELOCA	1,482,322	1,328,566	0	15,000	1,343,566	138,756	
1.3.087.89.040.03 - CMOD:STS.1256: HAZARDOUS MATERIALS	18,221	18,219	0	0	18,219	2	
1.3.087.89.040.08 - CMOD:STS.1256: TEMPORARY FACILITIES	1,053,547	864,997	0	0	864,997	188,550	
1.3.087.89.050.01 - CMOD:STS.1256: TRAIN CONTROL	(17,776,769)	0	0	13,304	13,304	(17,790,073)	)
1.3.087.89.050.02 - CMOD:STS.1256: TRAFFIC SIGNALS AND	242,427	220,000	0	0	220,000	22,427	
1.3.087.99.020.01 - STS.1256: AC: ALLOC CONTING	1,544,543	0	0	0	0	1,544,543	75

ACTUAL COSTS					Γ		
[A] Cost Account Description	[B] October 2019	[C]	[D]	[E]	[F]	[G]	COST
	Budget (YOE)	PRIOR MONTH Total	PRIOR MONTH Monthly	CURRENT Monthly	CURRENT Total	VARIANCE (B - F)	REPORT NOTES
88 - STATIONS CONTRACT 1300	2,435,063	837,914	8,651	37,972	875,886	1,559,177	1
1.3.088.06.080.04 - CN1300 CONSTRUCTION TRAILER [68CPT5441316.CPT5441316]	80,000	0	0	0	0	80,000	
1.3.088.06.080.04 - DT-CN1300 COMMUNICATIONS INSTALL [68CPT5441317.CPT5441317]	1,430,594	354,818	0	0	354,818	1,075,776	
1.3.088.06.080.04 - MTA Communications - Business Liaison to support CN1300 CON[68CPT5441	420,000	117,686	8,651	37,972	155,658	264,342	
1.3.088.06.080.04 - IT-CN1300 Installation [68CPT5441319.CPT5441319]	448,371	365,410	0	0	365,410	82,961	
1.3.088.06.080.04 - CN1300 Installation Mainteanance [68CPT5441320.CPT5441320]	25,000	0	0	0	0	25,000	
1.3.088.06.080.04 - DT Support - Stations [68CPT544135.CPT5441325]	31,098	0	0	0	0	31,098	
142 - LEGAL/PERMITS	2,014,204	0	0	0	0	2,014,204	
1.3.142.01.080.06 - LGL.PRMTSF:LEGAL; PERMITS	2,014,204	0	0	0	0	2,014,204	
144 - STARTUP	8,300,329	0	0	0	0	8,300,329	1
1.3.144.01.080.08 - STRT: STARTUP (SFMTA Transit)	6,941,907	0	0	0	0	6,941,907	1
1.3.144.97.080.08 - STRTA: AC STARTUP ALLOC CONTIN	1,358,422	0			0	1,358,422	
151 - TEMPORARY LICENSE AGREEMENT	17,000	0	0	0	0	17,000	
1.3.151.01.080.06 - TEMP.LICPORARY LICENSE AGREEME	17,000	0	0	0	0	17,000	1
170 - COMMUNICATIONS CONNECTIONS	10,599,579	32.098	0	0	32.098	10.567,482	-
1.3.170.01.050.04 - COMM.CONNN:COMMUNICATION CONN	5,757,629	0	0	0	0	5,757,629	
1.3.170.01.050.05 - CSP Radio Design	641,950	32,098	0	0	32,098	609,853	
1.3.170.01.050.05 - CSP Radio Cable	377,788	02,000	0	0	0	377,788	
1.3.170.01.050.05 - CSP Radio Procurement	3,822,212	0	0	0	0	3,822,212	
181 - AON RISK INSURANCE CS 163	25,119,436	25,119,206	0	0	25,119,206	230	-
1.3.181.01.040.08 - AON.CS163 AON RISK INS.	25,094,436	25,094,206	0	0	25,094,206	230	
1.3.181.01.080.03 - AON.CS171 AON RISK INS. STUDY	25,000	25,000	0	0	25,000	200	
191 - FARE COLLECTION CONTRACTOR	5,400,000	152.852	0	0	152,852	5,247,148	
1.3.191.01.050.06 - FARE.CONSUL:FARE COLLECTION	5,400,000	152,852	0	0	152,852	5,247,148	
192 - THALES T&S CENTRAL CONTROL	18,524,681	50,000	0	0	50,000	18,474,681	
1.3.192.01.050.01 - THALES T&S ATCS	487,972	50,000	0	0	50,000	437,972	+
1.3.192.01.050.01 - CN1266-2 Advanced Train Control System (ATCS) - Implementation	14,611,285	50,000	0	0	50,000	14,611,285	
1.3.192.01.050.01 - CN1266-1 Advanced Train Control System (ATCS) - Equipment	3,425,424	0	0	0	0	3,425,424	
202 - JOC2-022.0	63,938	0	0	0	0	63,938	+
1.3.202.01.040.02 - JOC2-022:15&22 POTHOLING UTIL1 LGHT FNDS	63,938	0	0	0	0	63,938	+
203 - JOC2-029.0	53,317	0	0	0	0	53,317	-
1.3.203.07.040.02 - JOC0292-029: RELOCATE VAULTS-S	,	0	0	0	0	,	+
	53,317	2,750,096	0	÷	2,872,200	53,317	
302 - PG&E	1,988,173	3,759,086	-	113,214	3,872,299	(1,884,126)	<u> </u>
1.3.302.03.050.03 - PGE PERMANENT POWER UMS	(2,350,000)	0	0	0	0	(2,350,000)	)
1.3.302.03.050.03 - PGE POWER FEED UMS	2,959,826	1,294,573	0	8,505	1,303,077	1,656,749	
1.3.302.04.050.03 - PGE PERMANENT POWER CTS	(2,350,000)	0	0	0	0	(2,350,000)	1
1.3.302.04.050.03 - PGE POWER FEED CTS	2,959,826	0	0	0	0	2,959,826	
1.3.302.05.050.03 - PGE PERMANENT POWER YBM	(2,368,540)	0	0	104 700	0	(2,368,540)	1
1.3.302.05.050.03 - PGE POWER FEED YBM	3,125,222	2,464,513	0	104,709	2,569,222	556,000	
1.3.302.09.050.03 - PGE POWER FEED STS	11,839	0	0	0	0	11,839	╉────
331 - BAY AREA RAPID TRANSIT (BART)	951,356	471,063	0	0	471,063	480,293	───
1.3.331.01.080.04 - CM:SFMTA LABOR-ENG SVCS-IRP/BART/SF	50,000	33,152	0	0	33,152	16,848	I

333 - AMERICAN PUBLIC TRANSP. ASSOCIATION (APTA) CS-APTA       14         1.3.333.01.080.03 - APTA:APTA - IRP [2G]       4         1.3.333.01.080.03 - APTA:APTA - IRP [2C]       10         334 - BART FARE COLLECTION SYSTEM       70         1.3.334.01.050.06 - BART:BART FARE COLLECTION EQP       70         1.3.340.10.080.04 - EWD: MAYORS OFFICE ECON DEV       11         401 - ECONOMIC AND WORKFORCE DEVELOPMENT (EWD)       11         1.3.401.01.080.04 - EWD: MAYORS OFFICE ECON DEV       11         402 - DEPARTMENT OF TECHNOLOGY       24         1.3.402.08.050.04 - DT:2UTL:COMM.CONNECTIONS       116         1.3.402.08.050.04 - DT:2UTL:COMM.CONNECTIONS       116         1.3.402.08.050.04 - DT:2UTL:COMM.CONNECTIONS       120         1.3.402.04.00.02 - FORMB CONTRACT 1252 UTILITY REIMBUR       122         491 - FORM B - REIMBURSEMENT       (12,222         1.3.491.03.040.02 - FORMB - CONTRACT 1252 UTILITY REIMBUR       (22         1.3.491.03.040.02 - FORMB - CONTRACT 1300 UTILITY REIMBURSEMENT       (34)         1.3.491.05.040.02 - FORMB - CONTRACT 1250 UTILITY REIMBURSEMENT       (16         1.3.491.05.040.02 - FORMB - CONTRACT 1250 UTILITY REIMBUR       (2,27         1.3.491.05.040.02 - FORMB - CONTRACT 1250 UTILITY REIMBUR       (2,27         1.3.491.05.040.02 - FORMB - CONTRACT 1250 UTILITY REIMBUR       (2,26 <th>000         475,           000         17,0           000         17,1           000         17,1           000         171,1           010         171,2           011         1,204,1           0150         1,204,0           0500         0000           0         0000           0         1,205,3           0000         0           0000         0           0000         0           0000         0           0000         0           0000         0           0000         0</th> <th>111           112           154           158           36           36           36           36           37           381           0</th> <th>0         0</th> <th>62,112 31,054 31,058 475,136 475,136 17,600 17,600 250,534 179,179 71,354 1,204,081 1,204,081 0 0 0 0 0 0 0 0 0 0 0 0 0</th> <th>[G] VARIANCE (B - F) 463,445 84,388 15,446 68,942 224,864 224,864 224,864 0 0 (12,423) 4,261 0 0 (12,227,954) (254,050) (528,370) (451,703) (100,000) 0 (2,275,419) (7,618,412) (1,000,000) 118,559,785</th> <th>COST REPORT NOTES</th>	000         475,           000         17,0           000         17,1           000         17,1           000         171,1           010         171,2           011         1,204,1           0150         1,204,0           0500         0000           0         0000           0         1,205,3           0000         0           0000         0           0000         0           0000         0           0000         0           0000         0           0000         0	111           112           154           158           36           36           36           36           37           381           0	0         0	62,112 31,054 31,058 475,136 475,136 17,600 17,600 250,534 179,179 71,354 1,204,081 1,204,081 0 0 0 0 0 0 0 0 0 0 0 0 0	[G] VARIANCE (B - F) 463,445 84,388 15,446 68,942 224,864 224,864 224,864 0 0 (12,423) 4,261 0 0 (12,227,954) (254,050) (528,370) (451,703) (100,000) 0 (2,275,419) (7,618,412) (1,000,000) 118,559,785	COST REPORT NOTES	
Budget (YOE)           1.3.331.01.080.06 - CM: BAY AREA RAPID TRANSIT (BART) [122A]         90           333 - AMERICAN PUBLIC TRANSP. ASSOCIATION (APTA) CS-APTA         14           1.3.333.01.080.03 - APTA:APTA - IRP [2G]         16           1.3.333.01.080.03 - APTA:APTA - IRP [2C]         10           334 - BART FARE COLLECTION SYSTEM         70           1.3.334.01.080.06 - BARTBART FARE COLLECTION EQP         77           401 - ECONOMIC AND WORKFORCE DEVELOPMENT (EWD)         11           1.3.401.01.080.04 - EWD: MAYORS OFFICE ECON DEV         11           402 - DEPARTMENT OF TECHNOLOGY         24           1.3.402.08.050.04 - DT:1UTL-COMM. CONNECTIONS         11           1.3.402.08.050.04 - DT:2UTL-COMM. CONNECTION (DBI)         1.22           1.3.402.08.050.04 - DT:2UTL-COMM. CONNECTION (DBI)         1.22           1.3.401.01.08.06 - DPT OF BUILDING INSPECTION (DBI)         1.22           1.3.401.03.00.02 - FORMB - CONTRACT 1300 UTILITY REIMBURSEMENT         (12.22           1.3.491.02.040.02 - FORMB - CONTRACT 1300 UTILITY REIMBURSEMENT         (12.22           1.3.491.03.040.02 - FORMB - CONTRACT 1300 UTILITY REIMBURSEMENT         (14.3491.05.040.02 - FORMB - CONTRACT 1300 UTILITY REIMBURSEMENT           1.3.491.04.040.02 - FORMB - CONTRACT 1300 UTILITY REIMBURSEMENT         (14.491.07.040.2 - FORMB - CONTRACT 1300 UTILITY REIMBURSEMENT           1.3.491.05.040.02 - FO	MONTH Total           356         437,           600         62,           600         31,           900         475,           900         475,           900         475,           900         475,           900         17,           900         17,           900         17,           901         17,           902         171           903         1,204,           900         0           919         1120           900         1,225,330,7	MONTH Monthl           111           112           113           114           115           115           116           117           117           1181           1111           1111	y         Monthly           0         0 </th <th>Total           437,911           62,112           31,054           31,058           475,136           475,136           17,600           17,600           250,534           179,179           71,354           1,204,081           1,204,081           0<th>(B - F) 463,445 84,388 15,446 68,942 224,864 224,864 224,864 0 0 (12,423) 4,261 0 (12,227,954) (254,050) (528,370) (451,703) (100,000) 0 (2,275,419) (7,618,412) (1,000,000) 118,559,786</th><th>REPORT NOTES</th></th>	Total           437,911           62,112           31,054           31,058           475,136           475,136           17,600           17,600           250,534           179,179           71,354           1,204,081           1,204,081           0 <th>(B - F) 463,445 84,388 15,446 68,942 224,864 224,864 224,864 0 0 (12,423) 4,261 0 (12,227,954) (254,050) (528,370) (451,703) (100,000) 0 (2,275,419) (7,618,412) (1,000,000) 118,559,786</th> <th>REPORT NOTES</th>	(B - F) 463,445 84,388 15,446 68,942 224,864 224,864 224,864 0 0 (12,423) 4,261 0 (12,227,954) (254,050) (528,370) (451,703) (100,000) 0 (2,275,419) (7,618,412) (1,000,000) 118,559,786	REPORT NOTES	
333 - AMERICAN PUBLIC TRANSP. ASSOCIATION (APTA) CS-APTA       14         1.3.333.01.080.03 - APTA:APTA - IRP [2G]       4         1.3.333.01.080.03 - APTA:APTA - IRP [2C]       10         334 - BART FARE COLLECTION SYSTEM       70         1.3.334.01.050.06 - BART:BART FARE COLLECTION EQP       70         401 - ECONOMIC AND WORKFORCE DEVELOPMENT (EWD)       11         1.3.401.01.080.04 - EWD: MAYORS OFFICE ECON DEV       11         402 - DEPARTMENT OF TECHNOLOGY       24         1.3.402.07.050.04 - DT:1UTL:COMM. CONNECTIONS       116         1.3.402.08.050.04 - DT:2UTL:COMM.CONNECTIONS       116         1.3.402.08.050.04 - DT:2UTL:COMM.CONNECTIONS       120         1.3.402.08.050.04 - DT:2UTL:COMM.CONNECTIONS       122         1.3.401.080.06 - POT OF BUILDING INSPECTION       122         1.3.401.080.06 - POT RMB - CONTRACT 1252 UTILITY REIMBUR       (227         1.3.491.05.040.02 - FORMB - UMS:CONTRACT 1300 UTILITY REIMBURS	300         62,           300         62,           31,0         31,0           31,0         31,0           31,0         31,0           31,0         31,0           31,0         31,0           31,0         31,0           31,0         31,0           31,0         475,           300         475,           300         17,0           301         1,204,0           315         71,7           303         300           300         000           319         310,000           311         310,000           312         310,000           313         310,000           314         310,000           315         310,000           315         310,000           3164         1,225,330,7	112         154         158         36         36         36         379         354         179         354         0	0 0 0 0	62,112 31,054 31,058 475,136 475,136 17,600 17,600 250,534 179,179 71,354 1,204,081 1,204,081 0 0 0 0 0 0 0 0 0 0 0 0 0	84,388 15,446 68,942 224,864 224,864 0 0 (12,423) 4,261 0 (12,227,954) (254,050) (528,370) (451,703) (100,000) 0 (2,275,419) (7,618,412) (1,000,000) 118,559,786	77 78 79 80 81 82	
1.3.333.01.080.03 - APTA:APTA - IRP [2G]       4         1.3.333.01.080.03 - APTA:APTA - IRP [2C]       10         334 - BART FARE COLLECTION SYSTEM       77         1.3.334.01.050.06 - BART:BART FARE COLLECTION EQP       70         401 - ECONOMIC AND WORKFORCE DEVELOPMENT (EWD)       11         1.3.401.01.080.04 - EWD: MAYORS OFFICE ECON DEV       11         402 - DEPARTMENT OF TECHNOLOGY       24         1.3.402.07.050.04 - DT:UTL:COMM.CONNECTIONS       16         1.3.402.07.050.04 - DT:UTL:COMM.CONNECTIONS       12         404 - DEPARTMENT OF BUILDING INSPECTION (DBI)       1,20         1.3.404.01.080.06 - DPT OF BUILDING INSPECTION       1,22         1.3.404.01.080.06 - DPT OF BUILDING INSPECTION       1,22         1.3.491.02.040.02 - FORMB - CONTRACT 1300 UTILITY REIMBUR       (22,21         1.3.491.03.040.02 - FORMB - CONTRACT 1300 UTILITY REIMBURSEMENT       (44         1.3.491.04.040.02 - FORMB - CONTRACT 1300 UTILITY REIMBURSEMENT       (45         1.3.491.04.040.02 - FORMB - CONTRACT 1300 UTILITY REIMBUR       (2,27         1.3.491.07.040.02 - FORMB - CONTRACT 1300 UTILITY REIMBUR       (2,27         1.3.491.07.040.02 - FORMB - CONTRACT 1250 UTILITY REIMBUR       (2,27         1.3.491.07.040.02 - FORMB - CONTRACT 1250 UTILITY REIMBUR       (2,27         1.3.491.07.040.02 - FORMB - CONTRACT 1250 UTILITY REIMBURSEMENT <td>31,0           31,0           31,0           31,0           31,0           31,0           31,0           31,0           31,0           31,0           31,0           31,0           31,0           31,0           31,0           31,0           31,0           31,0           31,0           300           31,7           356           317,1           356           350           300           3</td> <td>054       058       0</td> <td>0 0 0 0 0 0</td> <td>31,054 31,058 475,136 475,136 17,600 250,534 179,179 71,354 1,204,081 1,204,081 0 0 0 0 0 0 0 0 0 0 0 0 0 0 0 0 0 0</td> <td>15,446 68,942 224,864 224,864 0 0 (8,163) (12,423) 4,261 0 (12,227,954) (254,050) (528,370) (451,703) (100,000) 0 (2,275,419) (7,618,412) (1,000,000) <b>118,559,786</b></td> <td>77 78 79 80 81 82</td>	31,0           31,0           31,0           31,0           31,0           31,0           31,0           31,0           31,0           31,0           31,0           31,0           31,0           31,0           31,0           31,0           31,0           31,0           31,0           300           31,7           356           317,1           356           350           300           3	054       058       0	0 0 0 0	31,054 31,058 475,136 475,136 17,600 250,534 179,179 71,354 1,204,081 1,204,081 0 0 0 0 0 0 0 0 0 0 0 0 0 0 0 0 0 0	15,446 68,942 224,864 224,864 0 0 (8,163) (12,423) 4,261 0 (12,227,954) (254,050) (528,370) (451,703) (100,000) 0 (2,275,419) (7,618,412) (1,000,000) <b>118,559,786</b>	77 78 79 80 81 82	
1.3.333.01.080.03 - APTA: APTA - IRP [2C]       10         334 - BART FARE COLLECTION SYSTEM       70         1.3.333.01.050.06 - BART:BART FARE COLLECTION EQP       70         401 - ECONOMIC AND WORKFORCE DEVELOPMENT (EWD)       11         1.3.401.01.050.04 - BWD: MAYORS OFFICE ECON DEV       11         402 - DEPARTMENT OF TECHNOLOGY       24         1.3.402.07.050.04 - DT:1UTL:COMM. CONNECTIONS       116         1.3.402.08.050.04 - DT:2UTL:COMM.CONNECTIONS       116         1.3.402.08.050.04 - DT:2UTL:COMM.CONNECTION (DBI)       1,20         1.3.401.03.040.02 - FORMB - CONTRACT 1252 UTILITY REIMBUR       (25         1.3.491.02.040.02 - FORMB - CONTRACT 1300 UTILITY REIMBURSEMENT       (45         1.3.491.03.040.02 - FORMB - CONTRACT 120 UTILITY REIMBUR       (27         1.3.491.03.040.02 - FORMB - CONTRACT 120 UTILITY REIMBUR       (27         1.3.491.03.040.02 - FORMB - CONTRACT 120 UTILITY REIMBUR       (27         1.3.491.03.040.02 - FORMB - CONTRACT 120 UTILITY REIMBUR	000         31,0           000         31,0           000         475,           000         475,           000         475,           000         17,0           000         17,1           000         17,1           056         179,1           15         71,2           081         1,204,0           050)         1000           0000         0           0199         1120           0000         1,225,330,7	358       36       36       36       36       36       360       379       354       381       0 <td>0 0 0 0 0 0</td> <td>31,058 475,136 475,136 17,600 250,534 179,179 71,354 1,204,081 1,204,081 0 0 0 0 0 0 0 0 0 0 0 0 0 0 0 0 0 0</td> <td>68,942 224,864 224,864 0 0 (8,163) (12,423) 4,261 0 (12,227,954) (254,050) (528,370) (451,703) (100,000) 0 (2,275,419) (7,618,412) (1,000,000) <b>118,559,786</b></td> <td>77 78 79 80 81 82</td>	0 0 0 0	31,058 475,136 475,136 17,600 250,534 179,179 71,354 1,204,081 1,204,081 0 0 0 0 0 0 0 0 0 0 0 0 0 0 0 0 0 0	68,942 224,864 224,864 0 0 (8,163) (12,423) 4,261 0 (12,227,954) (254,050) (528,370) (451,703) (100,000) 0 (2,275,419) (7,618,412) (1,000,000) <b>118,559,786</b>	77 78 79 80 81 82	
334 - BART FARE COLLECTION SYSTEM         70           1.3.334.01.050.06 - BART:BART FARE COLLECTION EQP         70           401 - ECONOMIC AND WORKFORCE DEVELOPMENT (EWD)         1           1.3.401.01.080.04 - EWD: MAYORS OFFICE ECON DEV         1           402 - DEPARTMENT OF TECHNOLOGY         24           1.3.402.08.050.04 - DT: JUTL:COMM. CONNECTIONS         16           1.3.402.08.050.04 - DT: 2UTL:COMM.CONNECTIONS         1           1.3.402.08.050.04 - DT: 2UTL:COMM.CONNECTIONS         1           1.3.404.01.080.06 - DPT OF BUILDING INSPECTION (DBI)         1.20           1.3.404.01.080.06 - DPT OF BUILDING INSPECTION         1.21           404 - DEPARTMENT OF BUILDING INSPECTION         1.22           1.3.491.02.040.02 - FORMB - CONTRACT 1252 UTILITY REIMBUR         (222           1.3.491.03.040.02 - FORMB - UMS:CONTRACT 1300 UTILITY REIMBURSEMENT         (45           1.3.491.03.040.02 - FORMB - CONTRACT 1300 UTILITY REIMBURSEMENT         (45           1.3.491.05.040.02 - FORMB - CONTRACT 1300 UTILITY REIMBUR         (2,27           1.3.491.06.040.02 - FORMB - CONTRACT 1300 UTILITY REIMBURSEMENT         (10           1.3.491.08.040.02 - FORMB - CONTRACT 1250 UTILITY REIMBUR         (2,27           1.3.491.09.040.02 - FORMB - CONTRACT 1250 UTILITY REIMBUR         (2,27           1.3.491.09.040.02 - FORMB - CONTRACT 1260 UTILITY REIMBUR         (2,27 </td <td>000         475,           000         475,           000         475,           000         17,           000         17,           000         17,           000         17,           000         17,           000         17,           000         17,           056         179,           057         71,           0581         1,204,           0500         0000           0         0000           0         119           1120         000           064         1,225,330,7</td> <td>36       36       36       36       36       360       370       334       379       354       381       0&lt;</td> <td>0         0           0         0</td> <td>475,136 475,136 17,600 250,534 179,179 71,354 1,204,081 1,204,081 0 0 0 0 0 0 0 0 0 0 0 0 0 0 0 0 0 0</td> <td>224,864 224,864 0 0 (8,163) (12,423) 4,261 0 0 (12,227,954) (254,050) (528,370) (451,703) (100,000) 0 (2,275,419) (7,618,412) (1,000,000) <b>118,559,786</b></td> <td>77 78 79 80 81 82</td>	000         475,           000         475,           000         475,           000         17,           000         17,           000         17,           000         17,           000         17,           000         17,           000         17,           056         179,           057         71,           0581         1,204,           0500         0000           0         0000           0         119           1120         000           064         1,225,330,7	36       36       36       36       36       360       370       334       379       354       381       0<	0         0           0         0	475,136 475,136 17,600 250,534 179,179 71,354 1,204,081 1,204,081 0 0 0 0 0 0 0 0 0 0 0 0 0 0 0 0 0 0	224,864 224,864 0 0 (8,163) (12,423) 4,261 0 0 (12,227,954) (254,050) (528,370) (451,703) (100,000) 0 (2,275,419) (7,618,412) (1,000,000) <b>118,559,786</b>	77 78 79 80 81 82	
1.3.334.01.050.06 - BART:BART FARE COLLECTION EQP       70         401 - ECONOMIC AND WORKFORCE DEVELOPMENT (EWD)       11         1.3.401.01.080.04 - EWD: MAYORS OFFICE ECON DEV       11         402 - DEPARTMENT OF TECHNOLOGY       22         1.3.402.07.050.04 - DT: UTL:COMM. CONNECTIONS       16         1.3.402.07.050.04 - DT: 2UTL:COMM. CONNECTIONS       16         1.3.402.07.050.04 - DT: 2UTL:COMM. CONNECTIONS       77         404 - DEPARTMENT OF BUILDING INSPECTION (DBI)       1.22         1.3.404.01.080.06 - DPT OF BUILDING INSPECTION       1.22         1.3.409.10.080.06 - DPT OF BUILDING INSPECTION       1.22         1.3.491.03.040.02 - FORMB - CONTRACT 1252 UTILITY REIMBUR       (25         1.3.491.03.040.02 - FORMB - CONTRACT 1300 UTILITY REIMBURSEMENT       (45         1.3.491.05.040.02 - FORMB - CONTRACT 1300 UTILITY REIMBURSEMENT       (45         1.3.491.05.040.02 - FORMB - CONTRACT 1250 UTILITY REIMBUR       (2,27         1.3.491.05.040.02 - FORMB - CONTRACT 1250 UTILITY REIMBUR       (2,27         1.3.491.05.040.02 - FORMB - CONTRACT 1250 UTILITY REIMBUR       (2,27         1.3.491.07.040.02 - FORMB - CONTRACT 1250 UTILITY REIMBUR       (2,27         1.3.491.07.040.02 - FORMB - CONTRACT 1250 UTILITY REIMBUR       (2,27         1.4.091.01.070.01 - LRVS: LIGHT RAIL VEHICLES REP[34B]       1,360,82         1.4.091.01	000         475,           000         17,0           000         17,0           000         17,0           071         250,1           175         171,2           15         71,3           15         71,3           15         71,3           1,204,0         1,204,0           1000         0           1000         0           119         120           000         0           1419         1,225,330,7	36       500       500       534       779       354       981       0	0 0 0 0 9 16,034,749	475,136 17,600 17,600 250,534 179,179 71,354 1,204,081 1,204,081 0 0 0 0 0 0 0 0 0 0 0 0 0	224,864 0 0 (8,163) (12,423) 4,261 0 0 (12,227,954) (254,050) (528,370) (451,703) (100,000) 0 (2,275,419) (7,618,412) (1,000,000) <b>118,559,786</b>	77 78 79 80 81 82	
401 - ECONOMIC AND WORKFORCE DEVELOPMENT (EWD)         1           1.3.401.01.080.04 - EWD: MAYORS OFFICE ECON DEV         1           402 - DEPARTMENT OF TECHNOLOGY         24           1.3.402.07.050.04 - DT:1UTLCOMM. CONNECTIONS         16           1.3.402.07.050.04 - DT:2UTL:COMM.CONNECTIONS         7           404 - DEPARTMENT OF BUILDING INSPECTION (DBI)         1.20           1.3.404.01.080.06 - DPT OF BUILDING INSPECTION         1.22           1.3.404.01.080.06 - DPT OF BUILDING INSPECTION         1.22           1.3.491.02.040.02 - FORMB - CONTRACT 1252 UTILITY REIMBUR         (25           1.3.491.03.040.02 - FORMB - UMS:CONTRACT 1300 UTILITY REIMBURSEMENT         (45           1.3.491.05.040.02 - FORMB - US:CONTRACT 1300 UTILITY REIMBURSEMENT         (45           1.3.491.05.040.02 - FORMB - CONTRACT 1300 UTILITY REIMBURSEMENT         (45           1.3.491.05.040.02 - FORMB - CONTRACT 1200 UTILITY REIMBUR         (2,27           1.3.491.05.040.02 - FORMB - CONTRACT 1200 UTILITY REIMBUR         (2,27           1.3.491.05.040.02 - FORMB - CONTRACT 1200 UTILITY REIMBUR         (2,27           1.3.491.05.040.02 - FORMB - CONTRACT 1200 UTILITY REIMBUR         (2,27           1.3.491.06.040.02 - FORMB - CONTRACT 1200 UTILITY REIMBUR         (2,27           1.3.491.00.040.02 - FORMB - CONTRACT 1200 UTILITY REIMBUR         (2,27           1.3.491.07.010 - LRVS: LIGHT	500         17,0           500         17,0           500         17,0           571         250,1           575         179,1           515         71,2           581         1,204,0           581         1,204,0           550         500           5700         0000           0         0000           0         0000           0         0000           0         0000           0         0000           0         0000           0         0000	500           500           534           534           554           581           0      0	0         0           0         0           0         0           0         0           0         0           0         0           0         0           0         0           0         0           0         0           0         0           0         0           0         0           0         0           9         16,034,749	17,600 17,600 250,534 179,179 71,354 1,204,081 1,204,081 0 0 0 0 0 0 0 0 0 0 0 0 0	0 (8,163) (12,423) 4,261 0 (12,227,954) (254,050) (528,370) (451,703) (100,000) 0 (2,275,419) (7,618,412) (1,000,000) <b>118,559,786</b>	77 78 79 80 81 82	
1.3.401.01.080.04 - EWD: MAYORS OFFICE ECON DEV       1         402 - DEPARTMENT OF TECHNOLOGY       24         1.3.402.07.050.04 - DT:1UTL:COMM. CONNECTIONS       16         1.3.402.08.050.04 - DT:2UTL:COMM.CONNECTIONS       7         404 - DEPARTMENT OF BUILDING INSPECTION (DBI)       1,20         1.3.404.01.080.06 - DPT OF BUILDING INSPECTION (DBI)       1,20         1.3.404.01.080.06 - DPT OF BUILDING INSPECTION (DBI)       1,20         1.3.401.02.00.02 - FORMB - CONTRACT 1252 UTILITY REIMBUR       (25         1.3.491.03.040.02 - FORMB - UMS:CONTRACT 1300 UTILITY REIMBURSEMENT       (45         1.3.491.03.040.02 - FORMB - UMS:CONTRACT 1300 UTILITY REIMBURSEMENT       (45         1.3.491.05.040.02 - FORMB - CONTRACT 1200 UTILITY REIMBURSEMENT       (16         1.3.491.05.040.02 - FORMB - CONTRACT 1200 UTILITY REIMBUR       (2,27         1.3.491.07.040.02 - FORMB - CONTRACT 1200 UTILITY REIMBUR       (2,27         1.3.491.07.040.02 - FORMB - CONTRACT 1200 UTILITY REIMBUR       (2,27         1.3.491.07.040.02 - FORMB - CONTRACT 1200 UTILITY REIMBUR       (2,27         1.3.491.07.040.02 - FORMB - CONTRACT 1200 UTILITY REIMBUR       (2,27         1.3.491.07.040.02 - FORMB - CONTRACT 1200 UTILITY REIMBUR       (2,27         1.3.491.07.040.02 - FORMB - CONTRACT 1200 UTILITY REIMBUR       (2,27         1.3.491.07.040.02 - FORMB - CONTRACT 1200 UTILITY REIMBUR	000         17,0           171         250,1           171         250,1           175         179,1           15         71,1           15         71,1           15         71,2           15         71,2           15         71,3           120,0         1,204,0           1000         0           1000         0           119         1000           119         120,000           119         1,225,330,7	500         534         79         354         881         0      0	0 9 16,034,749	17,600 250,534 179,179 71,354 1,204,081 1,204,081 0 0 0 0 0 0 0 0 0 0 0 0 0 0 0 0 0 0	(8,163) (12,423) 4,261 0 (12,227,954) (254,050) (528,370) (451,703) (100,000) 0 (2,275,419) (7,618,412) (1,000,000) <b>118,559,786</b>	77 78 79 80 81 82	
402 - DEPARTMENT OF TECHNOLOGY         24           1.3.402.07.050.04 - DT:1UTL:COMM. CONNECTIONS         116           1.3.402.08.050.04 - DT:2UTL:COMM.CONNECTIONS         7           404 - DEPARTMENT OF BUILDING INSPECTION (DBI)         1,20           1.3.402.08.050.04 - DT:2UTL:COMM.CONNECTION (DBI)         1,22           1.3.401.080.06 - DPT OF BUILDING INSPECTION (DBI)         1,22           1.3.491.02.040.02 - FORMB - CONTRACT 1252 UTILITY REIMBUR         (25           1.3.491.03.040.02 - FORMB - UMS:CONTRACT 1300 UTILITY REIMBURSEMENT         (45           1.3.491.04.040.02 - FORMB - CONTRACT 1300 UTILITY REIMBURSEMENT         (45           1.3.491.05.040.02 - FORMB - CONTRACT 1300 UTILITY REIMBURSEMENT         (16           1.3.491.05.040.02 - FORMB - CONTRACT 1300 UTILITY REIMBUR         (2,27           1.3.491.07.040.02 - FORMB - CONTRACT 1250 UTILITY REIMBUR         (2,27           1.3.491.09.040.02 - FORMB - CONTRACT 1250 UTILITY REIMBUR         (2,27           1.3.491.09.040.02 - FORMB - CONTRACT 1250 UTILITY REIMBUR         (2,27           1.3.491.09.040.02 - FORMB - CONTRACT 1250 UTILITY REIMBUR         (2,27           1.3.491.09.040.02 - FORMB - CONTRACT 1250 UTILITY REIMBUR         (2,27           1.3.491.09.040.02 - FORMB - CONTRACT 1250 UTILITY REIMBUR         (2,27           1.3.491.09.040.02 - FORMB - CONTRACT 1250 UTILITY REIMBUR         (3,08	i71         250,1           i75         179,1           i55         71,2           i515         71,3           i81         1,204,1           i554         1000           i700         1000           000         0           i19         1120           i19         1120           i19         1120           i100         11225,330,7	334       779       554       381       0 </td <td>0 0 0 0 0 0 0 0 0 0 0 0 0 0 0 0 0 0 9 16,034,749</td> <td>250,534 179,179 71,354 1,204,081 1,204,081 0 0 0 0 0 0 0 0 0 0 0 0 0</td> <td>(8,163) (12,423) 4,261 0 (12,227,954) (254,050) (528,370) (451,703) (100,000) 0 (2,275,419) (7,618,412) (1,000,000) <b>118,559,786</b></td> <td>77 78 79 80 81 82</td>	0 0 0 0 0 0 0 0 0 0 0 0 0 0 0 0 0 0 9 16,034,749	250,534 179,179 71,354 1,204,081 1,204,081 0 0 0 0 0 0 0 0 0 0 0 0 0	(8,163) (12,423) 4,261 0 (12,227,954) (254,050) (528,370) (451,703) (100,000) 0 (2,275,419) (7,618,412) (1,000,000) <b>118,559,786</b>	77 78 79 80 81 82	
402 - DEPARTMENT OF TECHNOLOGY         24           1.3.402.07.050.04 - DT:1UTL:COMM. CONNECTIONS         116           1.3.402.08.050.04 - DT:2UTL:COMM.CONNECTIONS         7           404 - DEPARTMENT OF BUILDING INSPECTION (DBI)         1,20           1.3.402.08.050.04 - DT:2UTL:COMM.CONNECTION (DBI)         1,22           1.3.401.080.06 - DPT OF BUILDING INSPECTION (DBI)         1,22           1.3.491.02.040.02 - FORMB - CONTRACT 1252 UTILITY REIMBUR         (25           1.3.491.03.040.02 - FORMB - UMS:CONTRACT 1300 UTILITY REIMBURSEMENT         (45           1.3.491.04.040.02 - FORMB - CONTRACT 1300 UTILITY REIMBURSEMENT         (45           1.3.491.05.040.02 - FORMB - CONTRACT 1300 UTILITY REIMBURSEMENT         (16           1.3.491.05.040.02 - FORMB - CONTRACT 1300 UTILITY REIMBUR         (2,27           1.3.491.07.040.02 - FORMB - CONTRACT 1250 UTILITY REIMBUR         (2,27           1.3.491.09.040.02 - FORMB - CONTRACT 1250 UTILITY REIMBUR         (2,27           1.3.491.09.040.02 - FORMB - CONTRACT 1250 UTILITY REIMBUR         (2,27           1.3.491.09.040.02 - FORMB - CONTRACT 1250 UTILITY REIMBUR         (2,27           1.3.491.09.040.02 - FORMB - CONTRACT 1250 UTILITY REIMBUR         (2,27           1.3.491.09.040.02 - FORMB - CONTRACT 1250 UTILITY REIMBUR         (2,27           1.3.491.09.040.02 - FORMB - CONTRACT 1250 UTILITY REIMBUR         (3,08	371       250,1         3756       179,1         315       71,2         3181       1,204,0         3191       1,204,0         3100       000         000       0         3199       3000         3199 <td>334       779       554       381       0   <!--</td--><td>0 0 0 0 0 0 0 0 0 0 0 0 0 0 0 9 16,034,749</td><td>250,534 179,179 71,354 1,204,081 1,204,081 0 0 0 0 0 0 0 0 0 0 0 0 0 0 0 0 0 0</td><td>(12,423) 4,261 0 (12,227,954) (254,050) (528,370) (451,703) (100,000) 0 (2,275,419) (7,618,412) (1,000,000) <b>118,559,786</b></td><td>77 78 79 80 81 82</td></td>	334       779       554       381       0 </td <td>0 0 0 0 0 0 0 0 0 0 0 0 0 0 0 9 16,034,749</td> <td>250,534 179,179 71,354 1,204,081 1,204,081 0 0 0 0 0 0 0 0 0 0 0 0 0 0 0 0 0 0</td> <td>(12,423) 4,261 0 (12,227,954) (254,050) (528,370) (451,703) (100,000) 0 (2,275,419) (7,618,412) (1,000,000) <b>118,559,786</b></td> <td>77 78 79 80 81 82</td>	0 0 0 0 0 0 0 0 0 0 0 0 0 0 0 9 16,034,749	250,534 179,179 71,354 1,204,081 1,204,081 0 0 0 0 0 0 0 0 0 0 0 0 0 0 0 0 0 0	(12,423) 4,261 0 (12,227,954) (254,050) (528,370) (451,703) (100,000) 0 (2,275,419) (7,618,412) (1,000,000) <b>118,559,786</b>	77 78 79 80 81 82	
1.3.402.07.050.04 - DT:1UTL:COMM. CONNECTIONS       16         1.3.402.08.050.04 - DT:2UTL:COMM.CONNECTIONS       7         404 - DEPARTMENT OF BUILDING INSPECTION (DBI)       1,20         1.3.402.08.050.06 - DPT OF BUILDING INSPECTION       1,20         404 - DEPARTMENT OF BUILDING INSPECTION (DBI)       1,20         1.3.401.080.06 - DPT OF BUILDING INSPECTION       1,20         491 - FORM B - REIMBURSEMENT       (12,22         1.3.491.03.040.02 - FORMB - CONTRACT 1252 UTILITY REIMBUR       (25         1.3.491.03.040.02 - FORMB - CONTRACT 1300 UTILITY REIMBURSEMENT       (34)         1.3.491.05.040.02 - FORMB - CONTRACT 1300 UTILITY REIMBURSEMENT       (45         1.3.491.05.040.02 - FORMB - CONTRACT 1200 UTILITY REIMBUR       (2,27         1.3.491.07.040.02 - FORMB - CONTRACT 1250 UTILITY REIMBUR       (2,27         1.3.491.07.040.02 - FORMB - CONTRACT 1250 UTILITY REIMBUR       (2,27         1.3.491.07.040.02 - FORMB - CONTRACT 1250 UTILITY REIMBUR       (2,27         1.3.491.07.040.02 - FORMB - CONTRACT 1300 UTILITY REIMBUR       (2,27         1.3.491.07.040.02 - FORMB - CONTRACT 1250 UTILITY REIMBUR       (2,27         1.3.491.07.010.02 - FORMB - STS:CONTRACT 1300 UTILITY REIMBUR       (2,27         1.3.491.07.010.1 - LRVS: LIGHT RAIL VEHICLES RFP [34B]       1,32         1.4.091.01.070.01 - LRVS: LIGHT RAIL VEHICLES PROJECT MGT [68E]       32	756         179,           155         71,           155         71,           155         71,           156         1,204,           101         1,204,           1050         1,204,           1000         1,204,           1000         1,204,           1000         1,204,           1000         1,204,           1000         1,204,           1000         1,204,           1000         1,204,	79       554       081       0	0 0 0 0 0 0 0 0 0 0 0 9 16,034,749	179,179 71,354 1,204,081 1,204,081 0 0 0 0 0 0 0 0 0 0 0 0 0 0 0 0 0 0	(12,423) 4,261 0 (12,227,954) (254,050) (528,370) (451,703) (100,000) 0 (2,275,419) (7,618,412) (1,000,000) <b>118,559,786</b>	77 78 79 80 81 82	
1.3.402.08.050.04 - DT:2UTL:COMM.CONNECTIONS       7         404 - DEPARTMENT OF BUILDING INSPECTION (DBI)       1,20         1.3.404.01.080.06 - DPT OF BUILDING INSPECTION       1,20         491 - FORM B - REIMBURSEMENT       (12,22         1.3.491.02.040.02 - FORMB - CONTRACT 1252 UTILITY REIMBUR       (25         1.3.491.03.040.02 - FORMB - UMS:CONTRACT 1300 UTILITY REIMBURSEMENT       (51         1.3.491.04.040.02 - FORMB - CTS:CONTRACT 1300 UTILITY REIMBURSEMENT       (45         1.3.491.05.040.02 - FORMB - CONTRACT 1250 UTILITY REIMBURSEMENT       (45         1.3.491.06.040.02 - FORMB - CONTRACT 1250 UTILITY REIMBURSEMENT       (10         1.3.491.07.040.02 - FORMB - CONTRACT 1250 UTILITY REIMBUR       (2,27         1.3.491.07.040.02 - FORMB - CONTRACT 1250 UTILITY REIMBUR       (2,27         1.3.491.08.040.02 - FORMB - CONTRACT 1250 UTILITY REIMBUR       (2,27         1.3.491.09.040.02 - FORMB - CONTRACT 1250 UTILITY REIMBUR       (2,27         1.3.491.09.040.02 - FORMB - CONTRACT 1250 UTILITY REIMBUR       (2,27         1.3.491.09.040.02 - FORMB - STS:CONTRACT 1300 UTILITY REIMBUR       (2,27         1.3.491.09.040.02 - FORMB - STS:CONTRACT 1300 UTILITY REIMBURSEMENT       (1,00         1.4.091.01.070.01 - LRVS: LIGHT RAIL VEHICLES RFP [34B]       1,32         1.4.091.01.070.01 - LRVS: LIGHT RAIL VEHICLES PROJECT MGT [68E]       82         1.4.091.01.070.	ii15       71,:         i81       1,204,0         i81       1,204,0         i554       550         i700       000         000       0         119       112         119       125,330,7	354       381       0       23	0 0 0 0 0 0 0 0 0 0 0 9 16,034,749	71,354 1,204,081 1,204,081 0 0 0 0 0 0 0 0 0 0 0 0 0	4,261 0 0 (12,227,954) (254,050) (528,370) (451,703) (100,000) 0 (2,275,419) (7,618,412) (1,000,000) <b>118,559,786</b>	77 78 79 80 81 82	
404 - DEPARTMENT OF BUILDING INSPECTION (DBI)       1,20         1.3.404.01.080.06 - DPT OF BUILDING INSPECTION       1,20         491 - FORM B - REIMBURSEMENT       (12,22         1.3.491.02.040.02 - FORMB - CONTRACT 1252 UTILITY REIMBUR       (25         1.3.491.03.040.02 - FORMB - UMS:CONTRACT 1300 UTILITY REIMBURSEMENT       (52         1.3.491.05.040.02 - FORMB - UMS:CONTRACT 1300 UTILITY REIMBURSEMENT       (45         1.3.491.05.040.02 - FORMB - CONTRACT 1300 UTILITY REIMBURSEMENT       (10         1.3.491.05.040.02 - FORMB - CONTRACT 1250 UTILITY REIMBURSEMENT       (11         1.3.491.05.040.02 - FORMB - CONTRACT 1250 UTILITY REIMBUR       (2,27         1.3.491.05.040.02 - FORMB - CONTRACT 1250 UTILITY REIMBUR       (2,27         1.3.491.05.040.02 - FORMB - CONTRACT 1250 UTILITY REIMBUR       (2,27         1.3.491.09.040.02 - FORMB - CONTRACT 1250 UTILITY REIMBUR       (2,27         1.3.491.09.040.02 - FORMB - CONTRACT 1250 UTILITY REIMBUR       (2,27         1.3.491.09.040.02 - FORMB - CONTRACT 1250 UTILITY REIMBUR       (2,27         1.3.491.09.040.02 - FORMB - CONTRACT 1250 UTILITY REIMBUR       (2,27         1.3.491.09.040.02 - FORMB - CONTRACT 1250 UTILITY REIMBURSEMENT       (1,00         1.3.491.09.040.02 - FORMB - CONTRACT 1250 UTILITY REIMBURSEMENT       (1,00         1.4.091.01.070.01 - LRVS: LIGHT RAIL VEHICLES RFP [34B]       1,32         1.4	081       1,204,0         081       1,204,0         081       1,204,0         0550	081       081       0       23	9 16,034,749	1,204,081 1,204,081 0 0 0 0 0 0 0 0 0 0 0 0 0	0 0 (12,227,954) (254,050) (528,370) (451,703) (100,000) 0 (2,275,419) (7,618,412) (1,000,000) <b>118,559,786</b>	77 78 79 80 81 82	
1.3.404.01.080.06 - DPT OF BUILDING INSPECTION       1,20         491 - FORM B - REIMBURSEMENT       (12,22         1.3.491.02.040.02 - FORMB - CONTRACT 1252 UTILITY REIMBUR       (25         1.3.491.03.040.02 - FORMB - UMS:CONTRACT 1300 UTILITY REIMBURSEMENT       (52         1.3.491.03.040.02 - FORMB - CTS:CONTRACT 1300 UTILITY REIMBURSEMENT       (45         1.3.491.05.040.02 - FORMB - CTS:CONTRACT 1300 UTILITY REIMBURSEMENT       (45         1.3.491.05.040.02 - FORMB - CONTRACT 1300 UTILITY REIMBURSEMENT       (10         1.3.491.05.040.02 - FORMB - CONTRACT 1250 UTILITY REIMBURSEMENT       (10         1.3.491.05.040.02 - FORMB - CONTRACT 1250 UTILITY REIMBUR       (2,27         1.3.491.05.040.02 - FORMB - CONTRACT 1251 UTILITY REIMBUR       (2,27         1.3.491.09.040.02 - FORMB - CONTRACT 1250 UTILITY REIMBUR       (2,27         1.3.491.09.040.02 - FORMB - CONTRACT 1300 UTILITY REIMBUR       (2,27         1.3.491.09.040.02 - FORMB - CONTRACT 1300 UTILITY REIMBURSEMENT       (1,00         1.3.491.09.040.02 - FORMB - STS:CONTRACT 1300 UTILITY REIMBURSEMENT       (1,00         1.3.491.09.040.02 - FORMB - CONTRACT 1300 UTILITY REIMBURSEMENT       (1,00         1.4.091.01.070.01 - LRVS: LIGHT RAIL VEHICLES RFP [34B]       1,32         1.4.091.01.070.01 - LRVS: LIGHT RAIL VEHICLES PROJECT MGT [68E]       82         1.4.091.01.070.01 - LRVS: LIGHT RAIL VEHICLES PROJECT MGT [68E]       26<	81       1,204,0         1,204,0       1,204,0         1,550       1,700         1,700       1,700         1,700       1,700         1,700       1,700         1,700       1,700         1,700       1,700         1,700       1,700         1,700       1,700         1,700       1,700         1,700       1,700         1,700       1,700         1,700       1,700         1,700       1,700	081       0       0       0       0       0       0       0       0       0       0       0       0       0       0       0       0       0       23	0 0 0 0 0 9 16,034,749	1,204,081 0 0 0 0 0 0 0 0 0 0 0 0 0 0 0 0 0 0	(12,227,954) (254,050) (528,370) (451,703) (100,000) 0 (2,275,419) (7,618,412) (1,000,000) <b>118,559,786</b>	77 78 79 80 81 82	
491 - FORM B - REIMBURSEMENT       (12,22         1.3.491.02.040.02 - FORMB - CONTRACT 1252 UTILITY REIMBUR       (25         1.3.491.03.040.02 - FORMB - UMS:CONTRACT 1300 UTILITY REIMBURSEMENT       (35         1.3.491.04.040.02 - FORMB - CTS:CONTRACT 1300 UTILITY REIMBURSEMENT       (45         1.3.491.05.040.02 - FORMB - CTS:CONTRACT 1300 UTILITY REIMBURSEMENT       (10         1.3.491.05.040.02 - FORMB - CONTRACT 1300 UTILITY REIMBURSEMENT       (10         1.3.491.06.040.02 - FORMB - CONTRACT 1250 UTILITY REIMBUR       (2,27         1.3.491.07.040.02 - FORMB - CONTRACT 1250 UTILITY REIMBUR       (2,27         1.3.491.08.040.02 - FORMB - CONTRACT 1251 UTILITY REIMBUR       (7,61         1.3.491.09.040.02 - FORMB - CONTRACT 1251 UTILITY REIMBUR       (7,61         1.3.491.09.040.02 - FORMB - STS:CONTRACT 1300 UTILITY REIMBURSEMENT       (1,00         1.3.491.09.040.02 - FORMB - CONTRACT 1251 UTILITY REIMBURSEMENT       (1,00         1.3.491.09.040.02 - FORMB - CONTRACT 1251 UTILITY REIMBURSEMENT       (1,00         1.4.091.01.070.01 - LRVS: LIGHT RAIL VEHICLES RFP [34B]       1,32         1.4.091.01.070.01 - LRVS: LIGHT RAIL VEHICLES PROJECT MGT [68E]       82         1.4.091.01.070.01 - LRVS: LRV PROCUREMENT ODC       22         1.4.091.01.070.01 - LRVS: LRV PROCUREMENT       40         1.5.015.01.060.01 - RE: EASEMENT ACQUISIT       40         1.5.015.01.060	54)       550)       770)       703)       900)       0       119)       112)       900)       664       1,225,330,7	0 0 0 0 0 0 0 23 42,935,03	0 0 0 9 16,034,749	0 0 0 0 0 0 0 0 0 0 0 0 0 0 0 0 0 0 0	(12,227,954) (254,050) (528,370) (451,703) (100,000) 0 (2,275,419) (7,618,412) (1,000,000) <b>118,559,786</b>	77 78 79 80 81 82	
1.3.491.02.040.02 - FORMB - CONTRACT 1252 UTILITY REIMBUR       (25         1.3.491.03.040.02 - FORMB - UMS:CONTRACT 1300 UTILITY REIMBURSEMENT       (52         1.3.491.04.040.02 - FORMB - CTS:CONTRACT 1300 UTILITY REIMBURSEMENT       (45         1.3.491.05.040.02 - FORMB - YBM:CONTRACT 1300 UTILITY REIMBURSEMENT       (10         1.3.491.06.040.02 - FORMB - CONTRACT 1300 UTILITY REIMBURSEMENT       (10         1.3.491.06.040.02 - FORMB - CONTRACT 1250 UTILITY REIMBUR       (2,27         1.3.491.07.040.02 - FORMB - CONTRACT 1250 UTILITY REIMBUR       (2,27         1.3.491.09.040.02 - FORMB - CONTRACT 1250 UTILITY REIMBUR       (7,61         1.3.491.09.040.02 - FORMB - CONTRACT 1251 UTILITY REIMBUR       (7,61         1.3.491.09.040.02 - FORMB - STS:CONTRACT 1300 UTILITY REIMBURSEMENT       (1,00         1.3.491.09.040.02 - FORMB - STS:CONTRACT 1300 UTILITY REIMBURSEMENT       (1,00         1.4.091.01.070.01 - LRVS: LIGHT RAIL VEHICLES RFP [34B]       (1,32         1.4.091.01.070.01 - LRVS: LIGHT RAIL VEHICLES PROJECT MGT [68E]       82         1.4.091.01.070.01 - LRVS: LRV PROCUREMENT ODC       22         1.4.091.01.070.01 - LRVS: LRV PROCUREMENT       14,62         1.5.015.01.060.01 - RE: EASEMENT ACQUISIT       40         1.5.015.01.060.01 - RE: REAL EST SITE ACQ       15,95         1.5.015.01.060.01 - RE: REAL ESTATE       76         1.5.015.01.060.01 - RE: R	50) 770) 703) 703) 703) 703) 703) 703) 703) 703) 703) 704 705 705 705 705 705 705 705 705	0 0 0 0 0 0 23 42,935,03	9 16,034,749	0 0 0 0 0 0 0 1,241,365,472	(254,050) (528,370) (451,703) (100,000) 0 (2,275,419) (7,618,412) (1,000,000) <b>118,559,786</b>	77 78 79 80 81 82	
1.3.491.03.040.02 - FORMB - UMS:CONTRACT 1300 UTILITY REIMBURSEMENT       (52         1.3.491.04.040.02 - FORMB - CTS:CONTRACT 1300 UTILITY REIMBURSEMENT       (45         1.3.491.05.040.02 - FORMB - YBM:CONTRACT 1300 UTILITY REIMBURSEMENT       (10         1.3.491.06.040.02 - FORMB - CONTRACT 1300 UTILITY REIMBURSEMENT       (10         1.3.491.06.040.02 - FORMB - CONTRACT 1250 UTILITY REIMBUR       (2,27         1.3.491.07.040.02 - FORMB - CONTRACT 1250 UTILITY REIMBUR       (2,27         1.3.491.09.040.02 - FORMB - CONTRACT 1251 UTILITY REIMBUR       (7,61         1.3.491.09.040.02 - FORMB - STS:CONTRACT 1300 UTILITY REIMBURSEMENT       (1,00         1.3.491.09.040.02 - FORMB - STS:CONTRACT 1300 UTILITY REIMBURSEMENT       (1,00         1.4.091.01.070.01 - LRVS: LIGHT RAIL VEHICLES RFP [34B]       1,32         1.4.091.01.070.01 - LRVS: LIGHT RAIL VEHICLES PROJECT MGT [68E]       82         1.4.091.01.070.01 - LRVS: LIGHT RAIL VEHICLES PROJECT MGT [68E]       82         1.4.091.01.070.01 - LRVS: LRV PROCUREMENT ODC       22         1.4.091.01.070.01 - LRVS: LRV PROCUREMENT       14,62 <b>TOTAL VEHICLES</b> 16,88         1.5.015.01.060.01 - RE: EASEMENT ACQUISIT       40         1.5.015.01.060.01 - RE: REAL EST SITE ACQ       15,95         1.5.015.01.060.01 - RE: REAL ESTATE       76         1.5.015.01.060.01 - RE: REAL ESTATE       76	<ul> <li>370)</li> <li>3000)</li> <li>000)</li> <li>119)</li> <li>112)</li> <li>112)<!--</td--><td></td><td>, ,</td><td>, , , ,</td><td>(528,370) (451,703) (100,000) 0 (2,275,419) (7,618,412) (1,000,000) <b>118,559,786</b></td><td>77 78 79 80 81 82</td></li></ul>		, ,	, , , ,	(528,370) (451,703) (100,000) 0 (2,275,419) (7,618,412) (1,000,000) <b>118,559,786</b>	77 78 79 80 81 82	
1.3.491.04.040.02 - FORMB - CTS:CONTRACT 1300 UTILITY REIMBURSEMENT       (45         1.3.491.05.040.02 - FORMB - YBM:CONTRACT 1300 UTILITY REIMBURSEMENT       (10         1.3.491.06.040.02 - FORMB - CONTRACT 1200 UTILITY REIMBUR       (2,27         1.3.491.07.040.02 - FORMB - CONTRACT 1250 UTILITY REIMBUR       (2,27         1.3.491.08.040.02 - FORMB - CONTRACT 1251 UTILITY REIMBUR       (7,61         1.3.491.09.040.02 - FORMB - CONTRACT 1251 UTILITY REIMBUR       (7,61         1.3.491.09.040.02 - FORMB - STS:CONTRACT 1300 UTILITY REIMBURSEMENT       (1,00         TOTAL CONSTRUCTION PHASE         1.4.091.01.070.01 - LRVS: LIGHT RAIL VEHICLES RFP [34B]       1,32         1.4.091.01.070.01 - LRVS: LIGHT RAIL VEHICLES PROJECT MGT [68E]       82         1.4.091.01.070.01 - LRVS: LIGHT RAIL VEHICLES PROJECT MGT [68E]       82         1.4.091.01.070.01 - LRVS: LIGHT RAIL VEHICLES PROJECT MGT [68E]       82         1.4.091.01.070.01 - LRVS: LRV PROCUREMENT ODC       2         1.4.091.01.070.01 - LRVS: LRV PROCUREMENT       14,62         1.5.015.01.060.01 - RE: EASEMENT ACQUISIT       44         1.5.015.01.060.01 - RE: REAL EST SITE ACQ       15,95         1.5.015.01.060.01 - RE: REAL ESTATE       76         1.5.015.01.060.01 - RE: REAL ESTATE       76         1.5.015.01.060.01 - RE: DEPT OF TRANSPOR       2,68	703) 7000) 7000) 7000) 7000 700		, ,	, , , ,	(451,703) (100,000) 0 (2,275,419) (7,618,412) (1,000,000) <b>118,559,786</b>	78 79 80 81 82	
1.3.491.05.040.02 - FORMB - YBM:CONTRACT 1300 UTILITY REIMBURSEMENT       (10         1.3.491.06.040.02 - FORMB - CONTRACT 1300 UTILITY REIMBUR       (2,27         1.3.491.07.040.02 - FORMB - CONTRACT 1250 UTILITY REIMBUR       (2,27         1.3.491.08.040.02 - FORMB - CONTRACT 1251 UTILITY REIMBUR       (7,61         1.3.491.09.040.02 - FORMB - STS:CONTRACT 1300 UTILITY REIMBURSEMENT       (1,00         TOTAL CONSTRUCTION PHASE         1.3.491.07.040.02 - FORMB - STS:CONTRACT 1300 UTILITY REIMBURSEMENT       (1,00         INTACT 1300 UTILITY REIMBUR         INTACT 1300 UTILITY REIMBURSEMENT         (1,00         INTACT 1300 UTILITY REIMBURSEMENT         INTACT 1300 UTILITY REIMBURSEMENT         INTACT 1300 UTILITY REIMBURSEMENT         (1,00         INTACT 1300 UTILITY REIMBURSEMENT         INTACT 1300 UTILITY REIMBURSEMENT         INTACT INTACT 1300 UTILITY REIMBURSEMENT         INTACT CONSTRUCTION PHASE         INTACT INTACT 1300 UTILITY REIMBURSEMENT         INTACT CONSTRUCTION PHASE         INTACT INTACT CONSTRUCTION PHASE         INTACT INTACT INTACT INTACT INTACT CONSTRUCTION PHASE         INTACT INTACT PROCUREMENT ODC <td colspan<="" td=""><td>000) 0 19) 12) 000 664 1,225,330,7</td><td></td><td>, ,</td><td>, , , ,</td><td>(100,000) 0 (2,275,419) (7,618,412) (1,000,000) 118,559,786</td><td>79 80 81 82</td></td>	<td>000) 0 19) 12) 000 664 1,225,330,7</td> <td></td> <td>, ,</td> <td>, , , ,</td> <td>(100,000) 0 (2,275,419) (7,618,412) (1,000,000) 118,559,786</td> <td>79 80 81 82</td>	000) 0 19) 12) 000 664 1,225,330,7		, ,	, , , ,	(100,000) 0 (2,275,419) (7,618,412) (1,000,000) 118,559,786	79 80 81 82
1.3.491.06.040.02 - FORMB - CONTRACT 1300 UTILITY REIMBUR       (2,27         1.3.491.07.040.02 - FORMB - CONTRACT 1250 UTILITY REIMBUR       (2,27         1.3.491.08.040.02 - FORMB - CONTRACT 1251 UTILITY REIMBUR       (7,61         1.3.491.09.040.02 - FORMB - STS:CONTRACT 1300 UTILITY REIMBURSEMENT       (1,00         TOTAL CONSTRUCTION PHASE         1.3.491.07.01 - LRVS: LIGHT RAIL VEHICLES RFP [34B]       1,32         1.4.091.01.070.01 - LRVS: LIGHT RAIL VEHICLES PROJECT MGT [68E]       82         1.4.091.01.070.01 - LRVS: LIGHT RAIL VEHICLES PROJECT MGT [68E]       82         1.4.091.01.070.01 - LRVS: LIGHT RAIL VEHICLES PROJECT MGT [68E]       82         1.4.091.01.070.01 - LRVS: LIGHT RAIL VEHICLES PROJECT MGT [68E]       82         1.4.091.01.070.01 - LRVS: LRV PROCUREMENT ODC       2         1.4.091.01.070.01 - LRVS: LRV PROCUREMENT       14,62         1.5.015.01.060.01 - RE: EASEMENT ACQUISIT       44         1.5.015.01.060.01 - RE: REAL EST SITE ACQ       15,95         1.5.015.01.060.01 - RE: REAL EST ATE       76         1.5.015.01.060.01 - RE: REAL EST ATE       76         1.5.015.01.060.01 - RE: REAL ESTATE       76         1.5.015.01.060.01 - RE: DEPT OF TRANSPOR       2,68	0 19) 12) 000 664 1,225,330,7		, ,	, , , ,	0 (2,275,419) (7,618,412) (1,000,000) 118,559,786	80 81 82	
1.3.491.07.040.02 - FORMB - CONTRACT 1250 UTILITY REIMBUR       (2,27         1.3.491.08.040.02 - FORMB - CONTRACT 1251 UTILITY REIMBUR       (7,61         1.3.491.09.040.02 - FORMB - STS:CONTRACT 1300 UTILITY REIMBURSEMENT       (1,00         TOTAL CONSTRUCTION PHASE       1,360,85         1.4.091.01.070.01 - LRVS: LIGHT RAIL VEHICLES RFP [34B]       1,32         1.4.091.01.070.01 - LRVS: LIGHT RAIL VEHICLES RFP [34B]       1,32         1.4.091.01.070.01 - LRVS: LIGHT RAIL VEHICLES PROJECT MGT [68E]       82         1.4.091.01.070.01 - LRVS: LIGHT RAIL VEHICLES PROJECT MGT [68E]       82         1.4.091.01.070.01 - LRVS: LIGHT RAIL VEHICLES PROJECT MGT [68E]       82         1.4.091.01.070.01 - LRVS: LRV PROCUREMENT ODC       2         1.4.091.01.070.01 - LRVS: LRV PROCUREMENT       14,62 <b>TOTAL VEHICLES</b> 16,8         1.5.015.01.060.01 - RE: EASEMENT ACQUISIT       44         1.5.015.01.060.01 - RE: REAL EST SITE ACQ       15,95         1.5.015.01.060.01 - RE: REAL ESTATE       76         1.5.015.01.060.01 - RE: REAL ESTATE       76         1.5.015.01.060.01 - RE: REC & PARK MOU       6,98         1.5.015.01.060.01 - RE: DEPT OF TRANSPOR       2,68	112)       000)       364       1,225,330,7		, ,	, , , ,	(7,618,412) (1,000,000) 118,559,786	81 82	
1.3.491.08.040.02 - FORMB - CONTRACT 1251 UTILITY REIMBUR       (7,61         1.3.491.09.040.02 - FORMB - STS:CONTRACT 1300 UTILITY REIMBURSEMENT       (1,00         TOTAL CONSTRUCTION PHASE         1.4.091.01.070.01 - LRVS: LIGHT RAIL VEHICLES RFP [34B]       1,32         1.4.091.01.070.01 - LRVS: LIGHT RAIL VEHICLES PROJECT MGT [68E]       82         1.4.091.01.070.01 - LRVS: LIGHT RAIL VEHICLES PROJECT MGT [68E]       82         1.4.091.01.070.01 - LRVS: LRV PROCUREMENT ODC       2         1.4.091.01.070.01 - LRVS: LRV PROCUREMENT       14,62         TOTAL VEHICLES         1.4.091.01.070.01 - LRVS: LRV PROCUREMENT       44         1.5.015.01.060.01 - RE: EASEMENT ACQUISIT       44         1.5.015.01.060.01 - RE: REAL EST SITE ACQ       15,95         1.5.015.01.060.01 - RE: REAL EST ATE       76         1.5.015.01.060.01 - RE: REAL ESTATE       76         1.5.015.01.060.01 - RE: REAL ESTATE       76         1.5.015.01.060.01 - RE: REAL ESTATE       76         1.5.015.01.060.01 - RE: DEPT OF TRANSPOR       2,68	112)       000)       364       1,225,330,7		, ,	, , , ,	(7,618,412) (1,000,000) 118,559,786	82	
1.3.491.09.040.02 - FORMB - STS:CONTRACT 1300 UTILITY REIMBURSEMENT         (1,00           TOTAL CONSTRUCTION PHASE         1,360,85           1.4.091.01.070.01 - LRVS: LIGHT RAIL VEHICLES RFP [34B]         1,32           1.4.091.01.070.01 - LRVS: LIGHT RAIL VEHICLES RFP [34B]         1,32           1.4.091.01.070.01 - LRVS: LIGHT RAIL VEHICLES PROJECT MGT [68E]         82           1.4.091.01.070.01 - LRVS: LRV PROCUREMENT ODC         22           1.4.091.01.070.01 - LRVS: LRV PROCUREMENT         14,62 <b>TOTAL VEHICLES</b> 16,8           1.5.015.01.060.01 - RE: EASEMENT ACQUISIT         44           1.5.015.01.060.01 - RE: REAL EST SITE ACQ         15,95           1.5.015.01.060.01 - RE: REAL ESTATE         76           1.5.015.01.060.01 - RE: DEPT OF TRANSPOR         2,68	000) 864 1,225,330,7		, ,	, , , ,	(1,000,000) 118,559,786	-	
TOTAL CONSTRUCTION PHASE         1,360,85           1.4.091.01.070.01 - LRVS: LIGHT RAIL VEHICLES RFP [34B]         1,32           1.4.091.01.070.01 - LRVS: LIGHT RAIL VEHICLES PROJECT MGT [68E]         82           1.4.091.01.070.01 - LRVS: LIGHT RAIL VEHICLES PROJECT MGT [68E]         82           1.4.091.01.070.01 - LRVS: LRV PROCUREMENT ODC         2           1.4.091.01.070.01 - LRVS: LRV PROCUREMENT         14,62 <b>TOTAL VEHICLES</b> 16,8           1.5.015.01.060.01 - RE: EASEMENT ACQUISIT         44           1.5.015.01.060.01 - RE: REAL EST SITE ACQ         15,95           1.5.015.01.060.01 - RE: REAL EST ATE         76           1.5.015.01.060.01 - RE: REAL ESTATE         76           1.5.015.01.060.01 - RE: REC & PARK MOU         6,98           1.5.015.01.060.01 - RE: DEPT OF TRANSPOR         2,68	1,225,330,7		, ,	, , , ,	118,559,786		
1.4.091.01.070.01 - LRVS: LIGHT RAIL VEHICLES RFP [34B]       1,32         1.4.091.01.070.01 - LRVS: LIGHT RAIL VEHICLES PROJECT MGT [68E]       82         1.4.091.01.070.01 - LRVS: LRV PROCUREMENT ODC       22         1.4.091.01.070.01 - LRVS: LRV PROCUREMENT ODC       24         1.4.091.01.070.01 - LRVS: LRV PROCUREMENT       14,62         TOTAL VEHICLES         1.4.091.01.070.01 - LRVS: LRV PROCUREMENT ODC         1.4.091.01.070.01 - REVS: LRV PROCUREMENT       14,62         TOTAL VEHICLES         1.5.015.01.060.01 - RE: EASEMENT ACQUISIT         1.5.015.01.060.01 - RE: REAL EST SITE ACQ       15,95         1.5.015.01.060.01 - RE: REAL EST ATE       76         1.5.015.01.060.01 - RE: REAL ESTATE       76         1.5.015.01.060.01 - RE: REC & PARK MOU       6,98         1.5.015.01.060.01 - RE:-DEPT OF TRANSPOR       2,68			, ,	, , , ,			
1.4.091.01.070.01 - LRVS: LIGHT RAIL VEHICLES PROJECT MGT [68E]       82         1.4.091.01.070.01 - LRVS: LRV PROCUREMENT ODC       2         1.4.091.01.070.01 - LRVS: LRV PROCUREMENT ODC       2         1.4.091.01.070.01 - LRVS: LRV PROCUREMENT       14,62         TOTAL VEHICLES         1.4.091.01.070.01 - LRVS: LRV PROCUREMENT         TOTAL VEHICLES         1.4.091.01.070.01 - LRVS: LRV PROCUREMENT         TOTAL VEHICLES         1.5.015.01.060.01 - RE: EASEMENT ACQUISIT         1.5.015.01.060.01 - RE: REAL EST SITE ACQ       15.95         1.5.015.01.060.01 - RE: REAL EST ATE       76         1.5.015.01.060.01 - RE: REC & PARK MOU       6,98         1.5.015.01.060.01 - RE: -DEPT OF TRANSPOR       2,68		15	0 0	1,319,773	4,350		
1.4.091.01.070.01 - LRVS: LRV PROCUREMENT ODC     2       1.4.091.01.070.01 - LRVS: LRV PROCUREMENT     14,62       TOTAL VEHICLES       1.5.015.01.060.01 - RE: EASEMENT ACQUISIT       1.5.015.01.060.01 - RE: REAL EST SITE ACQ     15,95       1.5.015.01.060.01 - RE: REAL EST ATE     76       1.5.015.01.060.01 - RE: REC & PARK MOU     6,98       1.5.015.01.060.01 - RE: -DEPT OF TRANSPOR     2,68	828.0	009	0 0	828,009	0		
1.4.091.01.070.01 - LRVS: LRV PROCUREMENT         14,62           TOTAL VEHICLES         16,8           1.5.015.01.060.01 - RE: EASEMENT ACQUISIT         40           1.5.015.01.060.01 - RE: REAL EST SITE ACQ         15,95           1.5.015.01.060.01 - RE: REAL EST ATE         76           1.5.015.01.060.01 - RE: REC & PARK MOU         6,98           1.5.015.01.060.01 - RE: -DEPT OF TRANSPOR         2,68	000		0 0	0	25,000		
TOTAL VEHICLES         16,8           1.5.015.01.060.01 - RE: EASEMENT ACQUISIT         40           1.5.015.01.060.01 - RE: REAL EST SITE ACQ         15,95           1.5.015.01.060.01 - RE: REAL ESTATE         76           1.5.015.01.060.01 - RE: REC & PARK MOU         6,98           1.5.015.01.060.01 - RE:-DEPT OF TRANSPOR         2,68		-	0 0	9,781,465	4,841,403		
1.5.015.01.060.01 - RE: EASEMENT ACQUISIT         40           1.5.015.01.060.01 - RE: REAL EST SITE ACQ         15.95           1.5.015.01.060.01 - RE: REAL ESTATE         76           1.5.015.01.060.01 - RE: REC & PARK MOU         6,98           1.5.015.01.060.01 - RE:-DEPT OF TRANSPOR         2,68	, , , ,		0 0	, ,	4,870,753		
1.5.015.01.060.01 - RE: REAL EST SITE ACQ       15,95         1.5.015.01.060.01 - RE: REAL ESTATE       76         1.5.015.01.060.01 - RE: REC & PARK MOU       6,98         1.5.015.01.060.01 - RE: -DEPT OF TRANSPOR       2,68	, ,		0 0	, ,	77.061		
1.5.015.01.060.01 - RE: REAL ESTATE       76         1.5.015.01.060.01 - RE: REC & PARK MOU       6,98         1.5.015.01.060.01 - RE: -DEPT OF TRANSPOR       2,68			0 0	14,224,616	1,730,522		
1.5.015.01.060.01 - RE: REC & PARK MOU       6,98         1.5.015.01.060.01 - RE:-DEPT OF TRANSPOR       2,68			0 0	766,272	1,750,522		
1.5.015.01.060.01 - RE:-DEPT OF TRANSPOR 2,68	,		0 0	6,987,624	0		
			0 0	2,686,000	0		
1.5.015.01.060.01 - RE:-LICENSES FEES 40	000 2,000,000 381,3		0 0	381,311	18,689		
1.5.023.01.060.01 - ATTY:REAL ES 2,76			0 0	2,764,872	10,009		
1.5.101.01.060.02 - RES.RELO: RELOCATION COST 1.27			0 0	1,289,701	(14,501)		
	1,119,7		0 0	1,119,729	(214,418)		
TOTAL ROW, LAND, EXISTING IMPROVEMENTS 32,1	, , , ,		0 (	1 1	1,597,353		
	410 50,545,0			50,545,005	1,057,000		
90 - CONTINGENCY 24,19	.14	0	0 0	0	24,195,114		
1.7.500.91.090.00 - UNALLOCATED CONTINGENCY 6,88		-	~ 0	0	6,882,669	84	
TOTAL ALLOCATED CONTINGENCY 17,31	69				17,312,445	54	
				1			
TOTAL PROJECT COST 1,578,3					<b>1</b>		

7.1 P	rogram Project Budget
1	The Central Subway Project (CSP) (SFMTA Capital Program CPT 544) is defined in the FTA-SFMTA October 2012 Full Funding Grant Agreement with a budget of \$1.578 billion.
2	The TBM Retrieval Shaft Relocation (SFMTA Capital Program CPT 690) is one of four capital projects that is related to CSP. These projects are reported for background information as needed outside of the main body of the Project Monthly Progress Report.
3	The Chinatown Plaza (CPT 718) is for Chinatown Station enhancement capital project. The project has funding outside of the Central Subway Project. The construction is carried out in Contract 1300 Contract Modifications.
4	CPT 665 is a Real Estate project to relocation in compliance with California regulations for business relocations but outside of the Central Subway Project as defined by the FTA FFGA.
5	CPT 705 is an SFMTA capital improvement between the Agency and community stakeholders outside of the Central Subway Project.
6	Utility company reimbursements (Form B) result in funds received for work carried out on behalf of utilities concurrent to CSP work to achieve efficiencies.
7	PG&E Power Feed reimbursement funds are the refunds from PG&E when completion of Stations construction and switch to permanent power.
8	BART Elevator funds are reimbursements for work carried out on behalf of BART to install BART Powell Street Station elevator.
9	The Tutor Perini - CAD Files funds are the result of payments by the contractor for project documentation not included in the contract.
10	SFPUC Sewer Main funds are reimbursements for work carried out on behalf of San Francisco PUC (includes 10% construction contingency).
11	Traffic Effectiveness Project funded Contract Modification #40 for Culvert, Street & Sidewalk Restoration in North Beach are reimbursements for work carried out in Contract 1252 on behalf of SFMTA SSD.
12	SFPUC 24" Water Main funds are reimbursements for work carried out in Contract 1252 Contract Modification #41 on behalf of San Francisco PUC (includes construction management cost).
13	SFPUC North Beach 24" Water Main Additional Work funds are reimbursements for work carried out in Contract 1252 Contract Modification #48 on behalf of San Francisco PUC (includes construction management cost).
14	CN1300 Contract Modification #6 is funded by Chinatown Plaza (CPT 718) project.
15	Traffic Effectiveness Project funded Contract Modification #51 for support for North Beach Restoration, OCS and Streetlighting which are reimbursements for work carried out in Contract 1252.
16	Public Works' funds are for reimbursements for work carried out on behalf of Public Works MOU for Water Line above YBM Station.
17	SFWD funded Contract Modification #60 for 8' water line at the intersection of Fourth and Jessie Street which are reimbursements for work carried out in Contract 1252.

7.4 (	Contingency Management Trend Report
	In Oct 2014 Report, updated Contract 1250 contract cost to segregate contract amount and contract modification amount. Note that
	September 2013 Supplemental Authorized Contingency "column f" did not include completed contract.
18	
	In Oct 2014 Report, updated Contract 1251 contract cost to segregate contract amount and contract modification amount. Note that
	September 2013 Supplemental Authorized Contingency "column f" did not include completed contract.
19	
	Contract 1252 Original Contract Value "column a" and Original Contingency "column f" did not match September 2013 Supplemental
	due to Supplemental were used the revised value to reflect Contract Modifications #3-#18. Reduced Contract 1252 contingency to
	reflect CMod #20 for retrieval shaft relocation cost \$5.15M funded by CPT690, CMod #40 for Culvert, Street & Sidewalk Restoration
	cost \$694,651 funded by Traffic Effectiveness Project (TEP), and CMod #41 for install 24" Water Main in North Beach cost \$328,860 funded by SFPUC. In August 2015 report, release \$15M CN1252 Tunnel assigned contingency to program unallocated
	contingency. In March 2106 report, reduced Contract 1252 contingency by \$377,435 cost to reflect certification of five CMODS.
	CMod#49, #52 and #53 total \$221,967 are funded by CPS. CMod#51 Support for North Beach Restoration, OCS and Streetlighting
	cost of \$155,468 is being funded by TEP. Released \$155,468 CN1252 allocated contingency to program's unallocated contingency.
	In May 2016 report, reduced Contract 1252 contingency by \$185,913 cost to reflect certification of two CMODS. In July 2016 report,
	increased Contract 1252 contingency by \$15,259 cost to reflect certification of one CMOD. In October 2016 report, increased
	Contract 1252 contingency by \$319,658 to reflect certification of three credit CMODs. In March 2018 report, increased Contract 1252
	contingency by \$131,715 cost to reflect certification of two CMODS.
20	
	BART Elevator scope and SFPUC Sewer Main scope is in Contract 1300; effort will be funded by BART. In January 2015 Report,
	corrected Station Contract value to match awarded amount. In March 2019, \$18,036,709 was taken out of original contract of
	\$879,676,400 due to ATCS no longer being done by Tutor hence new revised budget of \$861,639,691. In August 2019, used new
	methodology to report on the potential changes to our contract cost. See backup via SCC codes. The budget number in cell m14
21	has also been updated to reflect the true cost.
	In March 2016 Report, lowered Contract 1300 Stations CTS contingency by \$75,000 because Contract Modification #6 was funded
22	by Project CPT718. In Nov 2016 report, reversed moving contingency.
	In December 2017 Report, \$1,060,000 Job Readiness Budget is shown as an approved change in Column "b". In March 2019
	report, \$18,036,709 taken out of Tutor contract (STS package) and put into unallocated contingency. We then used the same
	amount from unallocated contingency, \$18,036,709 and moved to its own line for the ATCS (advanced train control system) contract.
	As of March 2019, Tutor has not given us credit for the \$18,036,709 that is still sitting on the STS AL-14 bid item. That bid item should not be \$25M but instead be \$7,054,078 to reflect amount we have previously paid out. We will continue to monitor the STS-
	AL bid item to make sure Tutor corrects the amount. In August 2019, we are showing the \$4,841,950 from unallocated program
23	contingency being moved to SCC 50 Systems category.
20	In December 2017 Report, there is a change in Column "f" and Column "h" to reflect reporting to include CN1250 and CN1251. Prior
24	to this, Column "f" and Column "h" reporting excluded CN1250 and CN1251.
<u> </u>	

	In April 2015 report, real estate budget stated in RAMP Rev5 is \$36.7M, including \$1M contingency. The cost workbook ROW &
	contingency budget reflects this with \$36,511,799 and \$1,000,000 respectively. Revised cost book ROW budget & contingency to be
	\$37,511,799. The \$4,265,478 Caltrans lease savings is allocated to ROW allocated contingency. In February 2017, released
25	\$5,265,478 from completed phase Real Estate assigned contingency to program unallocated contingency.
	In Dec 2014 Report, redistributed LRV budget to reflect recent firm bid cost per vehicle (\$3,327,250/unit) from vehicle procurement
	contract award. (SFMTA Board meeting 15JUL14, calendar item #11). Vehicle line item total budget remains unchanged,
	redistributed fund by reducing base amount to \$13,309,000, column "c" and increased allocated contingency column "h", by same
	amount. In Dec 2018 Report, increased LRV budget by \$3,491,000 to reflect final costs of vehicles (\$4,200,000/unit) for vehicle
	procurement contract to \$16,800,000. Reduced LRV contract and transferred the \$9,585,653 from LRV contingency to
26	unprogrammed contingency.
	In July 2018 Report, increased SCC 80 Professional Services category budget by \$2,263,498 due to additional costs related to
	CN1300 stations; cost was transferred from program unallocated contingency. In August 2019 report, we are realigned and adjusted
26a	the allocated contingency for Professional Services and moved to approved changes column.
	In Oct 2014 Report, made two corrections: i) revised Professional Services, Original Contract Value "column a" from \$310,518,041 to
	\$310,618,041, ii) revised Original Cogency. "column f" unallocated contingency from \$3,883,481 to \$3,845,945. In April 2015 report,
	used \$500K program contingency for CS-175 Bayland Soil Process contract. In August 2015 Report, added \$15M from Contract
	1252. In March 2016 Report, the \$155,468 costs funded by other project offset credits added to program's unallocated contingency.
	In August 2016 Report, used \$15M to UMS contingency and \$5M to CTS contingency. In February 2017, increased \$5,265,478 from
	real estate contingency to program unallocated contingency and used \$1M for CN1300 Job Readiness Program contract. In July
	2018 report, used \$2,263,498 to increase SCC 80 Professional Services category regarding matters related to stations from program
	unallocated contingency. In August 2019 report, used \$4,841,950 to increased SCC 50 Systems category regarding matters related
07	to CSP Radio from program unallocated contingency.
27	
00	The total Central Subway Project budget of \$1.578 billion, based on the October 2012 FFGA with the FTA, is the primary MPR
	report reference.
	Estimate at Completion is shown at Column "e".
	Estimate at Completion vs. Budget variance is shown at Column "k".
7.5 C	ontract Modification/Trend Log - Contract 1300 Stations
	Reported all trend cost for Contractor Change Order Requests and Proposed Contract Change and applied probability to forecasted
	trends. In April 2016 Report, reviewed probability formula and adjusted cost. In May 2017, updated probability formula and adjusted
	cost.
7.6 B	udget Revisions: Report Sorted by Construction Packages

32	In Dec 2014 Report, reduced CN1252 allocated contingency by \$28K to execute Contract Modification #46, see Report 7.5 Detail Contingency Usage Report. In August 2015 report, release \$15M CN1252 Tunnel assigned contingency to program unallocated contingency. In March 2016 report, five contract modifications certified totaling \$377,435 of which \$155,468 is using another source of funding. Released \$155,648 from CN1252 Tunnel assigned contingency to program unallocated contingency. In May 2016 Report, reduced CN1252 allocated contingency by \$186K to execute Contract Modification #54 and #55, see Report 7.5 Detail Contingency Usage Report. In October 2016 Report, increased CN1252 allocated contingency by \$139,658 to execute three contract modifications (#57, #58 and #59), see Report 7.5 Detail Contingency Usage Report. In March 2018 Report, increased CN1252 allocated contingency by \$131,715 to execute two contract modifications (#61 and #62), see Report 7.5 Detail Contingency Usage Report. In December 2018 Report, released CN1252 allocated contingency usage Report. In December 2018 Report, released CN1252 allocated contingency of \$966,431 to program unallocated contingency.
	In February 2017 report, initiated budget from program unallocated contingencies for CN1300 Job Readiness Program. CN1300 Job
22	Readiness Program budget was part of CN1300 base value, a deduction contract modification will lower CN1300 contract value.
33	In April 2015, initiated budget from program unallocated contingencies for CS-175 Bayland Soil Process contract, refer to Note 20.
	In April 2015, initiated budget from program unanocated contingencies for CS-175 Bayland Soli Process contract, refer to Note 20.
34	
	In March 2019, initiated transfer due to budget being withdrawn from Tutor contract (STS package) to fund the Advanced Train
3/2	Control System contract amount of \$18,036,709. CN1266-2 Advanced Train Control System (ATCS) Implementation for \$14,611,285 and CN1266-1 Advanced Train Control System (ATCS) Equipment for \$3,425,424.
Jta	In December 2018, initiated budget from program unallocated contingencies for AON Risk Insurance, refer to Note 20.
34b	
	In February 2017, released completed phase real estate assigned contingency \$5,265,478 to program unallocated contingency.
35	
	In Dec 2014 Report, redistributed LRV budget to reflect recent firm bid cost per vehicle (\$3,327,250/unit) from vehicle procurement
	contract award. (SFMTA Board meeting 15JUL14, calendar item #11). Vehicle line item total budget remains unchanged, redistributed fund by reducing base amount to \$13,309,000 and increased allocated contingency by same amount. In December
	2018 Report, adjusted budget from \$13,309,000 to \$16,800,000 from allocated contingency. Took the remaining allocated
	contingency of \$9,585,653 and moved it to program unallocated contingency.
	In August 2019 Report, utilized the contingency of \$16,862,657 from 80.03 Project Management budget and 80.04 Construction
	Management budget and redistributed funds to align with AECOM budget to reflect true costs plus additional \$12,000,000 in 2019
36a	annual work plan.
309	annual work plan.

### Connecting people. Connecting communities.

37	In October 2016 report, 1252 program contingency increased by \$319,658 due to execution of three contract modifications as credit offsets. In November 2016 report, took away \$75,000 funding from program's unallocated contingency and moved to CTS allocated contingency. In February 2017 report, initiated budget from program unallocated contingencies for CN1300 Job Readiness Program. CN1300 Job Readiness Program budget was part of CN1300 base value, a deduction contract modification will lower CN1300 contract value. Also released \$5,265,478 assigned real estate contingency to program unallocated contingency. In June 2017, initiated budget from Contract value (true final administrative close out cost) to program unallocated contingency, a deduction contract modification that lowered CN1251's contract value by \$125,501. In March 2018 report, 1252 program contingency increased by \$131,715 due to execution of two contract modifications as credit offsets. In July 2018, increased SCC category Professional Services in 80.04 Construction Management by \$2,263,498 by reducing program unallocated contingency. In August 2019, increased SCC category Other Construction in 50.05 CSP Radio by \$4,841,950 by reducing program unallocated contingency.
38	In April 2015 report, program contingency decreased by \$500,000. In August 2015 report, release \$15M CN1252 Tunnel assigned contingency to program unallocated contingency. In March 2016 report, released \$155,468 from Contract 1252 Tunnel assigned contingency and \$75,000 from Contract 1300 Stations assigned contingency totaling \$230,956. In August 2016, released a total of \$20M unassigned contingency to assigned contingency; \$15M to CN1300 UMS station and \$5M to CTS station. In February 2017 report, initiated budget from program unallocated contingencies for CN1300 Job Readiness Program. CN1300 Job Readiness Program budget was part of CN1300 base value, a deduction contract modification will lower CN1300 contract value. Also released \$5,265,478 assigned real estate contingency to program unallocated contingency. In July 2017, increased program unallocated contract value. In July 2018, reduced program unallocated contingency by \$2,263,498 to fund additional costs for SCC category Professional Services in 80.04 Construction Managment. In December 2018, reallocated CN1252 budget of 2,402,247 (due to closeout cmod reduction of 1,435,816 and contingency release of 966,430) and LRV budget contingency of 9,585,653 and released a total of 11,987,900 to unprogrammed contingency. In August 2019, reducted program contingency by \$4,841,950 to fund additional costs for SCC category Other Construction in 50.05 to fund CSP Radio related services.
<b>7.7</b> B	In March 2017, added new columns for "Supplemental 2013 Budget" and "Remaining Budget". In April, added new column for "Contingency". In May 2017, added new column for "Report Note". In May 2017, breakdown the combined SCC codes 10 to 50 into individual row for 10, 20, 40, 50 categories. Assigned SCC code to all CN1300 potential changes. Contract 1300 Station assigned contingency SCC are 20.01 and 20.03. The budget transfer is using assigned contingency to process contract modifications. In June 2017, adjusted and realigned SCC codes. In July 2018, the budget transfer is using SCC 90 program unallocated contingency to process an increase in budget for category SCC 80.03-90.04 PM For Design & Construction. In March 2019, added \$18,036,709 from taking out the ATCS from Tutor contract. The budget transfer was used to create a stand alone line for ATCS work in 50.01 under Thales.
	etail Monthly Expenditure Report
Phase	e 1 Preliminary Engineering
40	In February 2017, line item budget was adjusted to line-up expenditures. Famis cost for Preliminary Engineering (PE) is \$48,210,903.71. Cost Report for Preliminary Engineering (PE) is \$46,542,060. Some Design cost reported in Famis were moved to Design Phase.
<b>D</b> 1	

Phase 2 Design Phase

41 Famis cost adjustment to transfer Project Management cost from July 2013 to Phase 3 Construction Phase.

# central csubway

	Famis Phase 1 PE Index Code: 357906.CPT5441112 cost is \$10,222,939
42	\$8,949,300 is reported in Cost Report Phase 1 PE and the balance of \$1,273,639 is reported in Phase 2 Design.
	1.2.021.01.080.03 - FD:CTYCO-ARTS COMMISSION [357909ART001.CPT5441227]:
	FAMIS: \$1,425,167
	Cost Report: \$1,425,167 cost is reported in Phase 2 Design, 1.2.021.01.080.03
	Cost Transfer: Remaining cost is reported in Phase 3 Construction, 1.3.021.01.080.03 - ARTS:CTYCO-ARTS COMMISSION
43	[357909ART001.CPT5441227]
	In December 2016 Report, Central Subway Project has re-activated CSA Audit Work Order to perform overhead audit for three
44	consultant forms.
	1.2.055.01.080.02 - FD:ODCs - 651 BRANNAN STREET [35CPT5441241.CPT5441241]:
	FAMIS: \$2,294,910
	Cost Report: \$2,294,910 1.2.055.01.080.02
	Cost Transfer: Future costs to be allocated to 1.3.055.01.080.02 - FD:ODCs - 651 BRANNAN STREET
45	[35CPT5441241.CPT5441241]
	1.2.063.01.080.03 - AECOM.CS149 OM-EPC JV CS149-PM [68CPT544133D.CPT544133D]:
	FAMIS: \$4,698,167
	Cost Report: \$4,698,167 on 1.2.063.01.080.03
46	Cost Transfer: Future costs to 1.3.063.01.080.03 - AECOM.CS149 OM-EPC JV CS149-PM [68CPT544133D.CPT544133D]
	AVA Cost \$395,204 is reported in Phase 2 Final Design 1.2.066.01.080.03
	In January 2017 Report, remove variance amount of (\$920,555) that was incorrectly reported in August 2016.
	1.2.071.01.080.02 - FD:FINAL DESIGN-DP1 [35CPT5441232.CPT5441232]:
	FAMIS: \$5,608,147
	Cost Report: \$5,469,336
49	Cost Transfer: \$138,811 to 1.3.071.01.080.04 - FD:FINAL DESIGN-DP1 [35CPT5441232.CPT5441232]
	1.2.072.01.080.02 - FD:FINAL DESIGN-DP2 [35CPT5441233.CPT5441233]:
	FAMIS: \$26,268,511
	COST REPORT: \$26,220,609
50	COST TRANSFER: \$47,902 to 1.3.072.01.080.04 - FD:FINAL DESIGN-DP2 [35CPT5441233.CPT5441233]
	1.2.073.01.080.02 - FD:FINAL DESIGN-DP3 [35CPT5441236.CPT5441236]:
	FAMIS: \$11,502,372
	COST REPORT: \$11,432,312
	COST TRANSFER: \$70,060 to 1.3.073.01.080.04 - CM: DP3 [35CPT5441236.CPT5441236]
Phase	e 3 Construction Phase
	1.3.021.01.080.03 - ARTS:CTYCO-ARTS COMMISSION [357909ART001.CPT5441227]:
	FAMIS: \$1,525,982
	Cost Report: \$1,425,167 1.2.021.01.080.03
	Cost Transfer: any future costs to 1.3.021.01.080.03
	In January 2017 Report, revised SCC Code from 1.2.032.02.080.02 -1424J-BOE LABOR [PWE1X5MPFUNA.CPT544112B112] to
	1.3.032.06.080.04 to correct incorrect SCC assignment for DPW support to construction phase.
53	

In January 2017 Report, revised SCC Code from 1.2.032.02.080.02 -1424J-BOE LABOR [PWE1X5MPFUNA.CPT544112C112]         1.3.032.06.080.04 to correct incorrect SCC assignment for DPW support to construction phase.         54         54         1         55         1         55         1         56         1         57
55       1.3.032.06.080.04 to correct incorrect SCC assignment for DPW support to construction phase.         55       In January 2017 Report, revised SCC Code from 1.2.032.02.080.02 -1424J-BOE LABOR [PWE1X5MPFUNA.CPT544112E112]         1.3.032.06.080.04 to correct incorrect SCC assignment for DPW support to construction phase.         56         In January 2017 Report, revised SCC Code from 1.2.032.02.080.02 -1424J-BOE LABOR [PWE1X5MPFUNA.CPT544112E112]         1.3.032.06.080.04 to correct incorrect SCC assignment for DPW support to construction phase.         57
1.3.032.06.080.04 to correct incorrect SCC assignment for DPW support to construction phase.         56         In January 2017 Report, revised SCC Code from 1.2.032.02.080.02 -1424J-BOE LABOR [PWE1X5MPFUNA.CPT544112F112]         1.3.032.06.080.04 to correct incorrect SCC assignment for DPW support to construction phase.         57
In January 2017 Report, revised SCC Code from 1.2.032.02.080.02 -1424J-BOE LABOR [PWE1X5MPFUNA.CPT544112F112] 1.3.032.06.080.04 to correct incorrect SCC assignment for DPW support to construction phase. 57
In January 2017 Report, revised SCC Code from 1.2.032.02.080.02 -1424J-BOE LABOR [PWE1X5MPFUNA.CPT544112G112] 1.3.032.06.080.04 to correct incorrect SCC assignment for DPW support to construction phase. 58
1.3.055.01.080.02 - FD:ODCs - 651 BRANNAN STREET [35CPT5441241.CPT5441241]: FAMIS: \$2,294,910
Cost Report: \$2,294,910 1.2.055.01.080.02 - FD:ODCs - 651 BRANNAN STREET [35CPT5441241.CPT5441241] 59 Cost Transfer: Future costs to be allocated to 1.3.055.01.080.02
1.3.063.01.080.03 - AECOM.CS149 OM-EPC JV CS149-PM [68CPT544133D.CPT544133D]: FAMIS: \$4,698,167 Cost Report: \$4,698,167 on 1.2.063.01.080.03
60 Cost Transfer: Future costs to 1.3.063.01.080.03 - AECOM.CS149 OM-EPC JV CS149-PM [68CPT544133D.CPT544133D]
In February 2017, transferred \$1,060,000 from programs unallocated contingency to initiate CN1300 JOB READINESS contract 61 (cost account code 1.3.064.06.040.08). A deductive Construction Modification to CN1300 will process.
62 Used \$500K program contingency for CS-175 Bayland Soil Process contract. Refer to Report Notes #20.
1.3.071.01.080.04 - FD:FINAL DESIGN-DP1 [35CPT5441232.CPT5441232]: FAMIS: \$5,608,147 Cost Report: \$5,469,336
63 Cost Transfer: \$138,811 to 1.3.071.01.080.04 - FD:FINAL DESIGN-DP1 [35CPT5441232.CPT5441232]
1.3.072.01.080.04 - FD:FINAL DESIGN-DP2 [35CPT5441233.CPT5441233]: FAMIS: \$26,268,511 COST REPORT: \$26,220,609
64 COST TRANSFER: \$47,902 to 1.3.072.01.080.04 - FD:FINAL DESIGN-DP2 [35CPT5441233.CPT5441233]
Contract 1251 Final cost is \$20,794,582. 65
In March 2016, July 2016 and October 2016, contract 1252 modifications budget and actuals have been realigned and adjusted
66 reflect actuals costs. In March 2016, July 2016 and October 2016, contract 1252 modifications budget and actuals have been realigned and adjusted
67 reflect actuals costs.

# central cubway

#### Connecting people. Connecting communities.

68 Revised Contract 1252 allocated contingency SCC code from 040.08 to 010.07.

In July 2015 Report, used Contract 1300 Contractor schedule to report budget and actual cost. The Standard Cost Categories (SCC) allocation changed from previous reports. In August 2015 Report, adjusted some of Contract 1300 Contractor SCC assignment to match most of previous SCC assignment. In March 2016, \$75,000 Cmod#6 subtracted from CN1300 Stations contingency (using CPT718 funding) and transferred to Program contingency; this lead to the total CN1300 Station budget being 69 lowered.

70 Revised Contract 1300/UMS allocated contingency SCC code from 040.08 to 020.03.

71 In March 2016 Report, reduced Contract 1252 contingency by \$377,435 cost to reflect certification of five CMODS.

72 Revised Contract 1300/CTS allocated contingency SCC code from 040.08 to 020.03.

73 Negative Current or Prior Monthly expenditure is due to replenish allowance expenses by approved Contract Modifications.

74 Revised Contract 1300/YBM allocated contingency SCC code from 040.08 to 020.03.

75 Revised Contract 1300/STS allocated contingency SCC code from 040.08 to 020.01.

In August 2019 Report, reallocated and aligned SCC 80 Professional Services category budget by \$2,956,812 due to additional 75a costs; cost was transferred from construction management allocated contingency.

76 Revised Form B Reimbursements SCC code from 900.01 to 040.02

77 Revised Form B Reimbursements SCC code from 900.01 to 040.02

78 Revised Form B Reimbursements SCC code from 900.01 to 040.02

79 Revised Form B Reimbursements SCC code from 900.01 to 040.02

80 Revised Form B Reimbursements SCC code from 900.01 to 040.02

81 Revised Form B Reimbursements SCC code from 900.01 to 040.02

82 Revised Form B Reimbursements SCC code from 900.01 to 040.02

83 Revised Form B Reimbursements SCC code from 900.01 to 040.02

Increase Program contingency \$1,023,508. Refer to Report Notes #11 and #12. In April 2015 report, program contingency decreased by \$500,000. Refer to Report Notes #20. In August 2015 report, release \$15M CN1252 Tunnel assigned contingency to program unallocated contingency. In March 2016 report, program unallocated contingency increased by \$230,468. In August 2016, released \$20M to CN1300 Construction assigned contingency from program unallocated contingency. In February 2017, used \$1,060,000 for CN1300 Job Readiness Program from unallocated contingency, refer to Note 30. Also, released \$5,265,478 assigned real estate contingency to program unallocated contingency, refer to Note 27. In July 2018 report, used \$2,263,498 to fund SCC 80 Professional Services category regarding matters related to stations from program unallocated contingency. In December 2018, moved \$11,987,900 from CN1252 and LRV contingency to program unallocated contingency. In March 2019, added \$18,036,709 from taking out the ATCS from Tutor contract. The budget transfer was used to create a stand alone line for ATCS work in 50.01 under Thales. In August 2019, used \$4,841,950 from program unallocated contingency to create CSP Radio Design, CSP Radio Cable, and CSP Radio Procurement in SCC 50 Systems category. Waiting for a contract modification to readjust the borrowed contingency from unprogramed contingency.



# Appendix B

# **DETAIL SCHEDULE REPORTS**

#### **SCHEDULE HIGHLIGHTS**

The Master Project Schedule (MPS) below includes progress through October 2019. The October 2019 Schedule Update submittal from Contract 1300 Contractor was not submitted as the CN1300 Contractor has not provided the updated corrections to their June 2017, through July 2018 Schedule Updates. The Contract 1300 schedule represented in this report is based on the SFMTA October 2019 Schedule Update.

The MPS shows a forecast Revenue Service Date of Summer 2021 based on a revised assessment of the overall schedule and the current project conditions. The revised schedule will be evaluated with the FTA during a risk schedule and cost workshop in October. Based on the workshop, the Program will revise the Master Project Schedule to reflect the new schedule.

The controlling critical (longest) path of the MPS runs through the electrical activities within the tunnel which are impacting the TPC's Startup and Testing and subsequently the rail activation process. The latest schedule shows the longest path running through the Surface, Tracks and Systems (STS).

SFMTA continues to meet with Contractor to discuss all schedule concerns and comments. TPC has not been able to correctly staff the project which could potentially delay the project. In order to achieve the Baseline work productivity, TPC needs to increase the number of crews assigned to electrical work, allowing concurrent work within the tunnel and stations in order to make this completion date possible. It also requires that the front end portion of ATCS Startup and Testing is performed concurrently with TPC's Startup and Testing followed by ATCS software testing in coordination with SFMTA Operations.

Contract 1300 Contractor submitted fifty-four (54) Schedule Updates from December 2014 to July 2019. SFMTA rejected twenty-eight (28) Schedule Updates from January 2016 to April 2016 and June 2016 to July 2018 due to multiple and repetitive issues that vary from incorrect working sequences to unrealistic forecasted completion dates to artificially steering the schedule longest path through certain portions of the project. SFMTA approved as noted December 2014 through December 2015, and May 2016 Schedule Updates. Contractor has been directed to provide a Revised Schedule as required by the overall settlement agreement to maintain the forecasted project completion.

#### Contract 1300 - WP1253 UMS / WP1254R CTS / WP1255 YBM / WP1256 STS:

The Contractor, Tutor Perini Corporation's (TPC) baseline schedule is incorporated into the master program schedule. The preliminary SFMTA Contract 1300 October 2019 schedule is used within the October Report. The SFMTA Contract 1300 October 2019 schedule is based on the approved baseline schedule logic with adjustments made as mentioned above. The SFMTA will continue to use the SFMTA Contract 1300 schedule update as a forecasting tool going forward until the Contract 1300 Contractor submits an acceptable schedule that addresses all of SFMTA scheduling concerns.

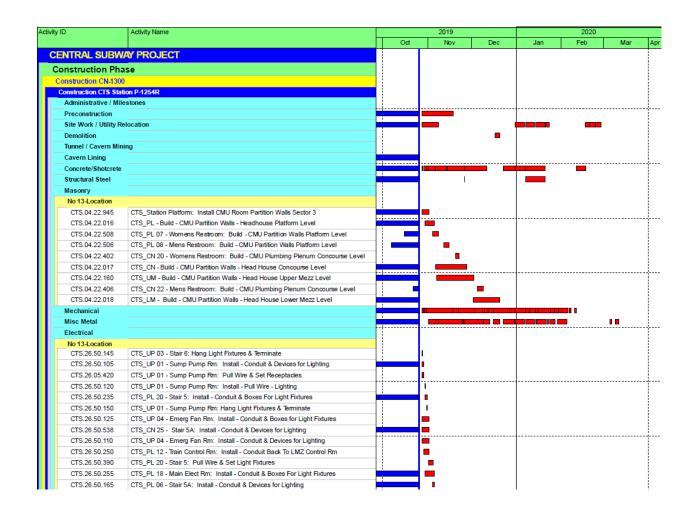
### Work Package P-1254R (CTS) has performed the following work this month:

- Continued installing stair 5
- Continued electrical switchgear installation on the concrete pads and HVAC ductwork installation at Headhouse Platform level
- Continued Emergency Ventilation fan installation on the Concrete pads at Headhouse Under Platform level
- Continued CMU wall curb installation on the Headhouse Underplatform Level, Platform Level, Lower Mezanine and Upper mezzanine Levels.
- Continued shotcrete for slurry walls, installing drain mat and waterproofing for Intermediate, Lower Mezzanine, and Upper Mezzanine levels at Headhouse
- Continued rebar installation, formwork, and concrete for North/South Cavern Headwalls
- Continued removing temp wales and bracing at Headhouse
- Continued construction of South wall for PCC 50 Chinatown Plaza
- Continued street work (minor), ongoing monitoring and surveying

#### Work Package P-1254R (CTS) will perform the following work next month:

- Continue installing GFRC panels at North and South Platform Caverns
- Continue installing Escalator 1 & 2 at North Platform Cavern
- Continue electrical switchgear installation at Headhouse Platform level
- Continue shotcrete for slurry walls, install drain mat and waterproofing for Concourse, Intermediate, Lower Mezzanine and Upper Mezzanine levels at Headhouse
- Begin stair 2 construction
- Begin installing traction power equipment at Traction Power room at Platform level
- Complete rebar installation, formwork, and concrete for North/South Cavern Headwalls
- Begin Arch closure composite wall and GFRC panel installation at Concourse level
- Continue CMU wall construction at all levels of Headhouse
- Continue construction of PCC 50 Chinatown Plaza

Data Date: October 31, 2019



### Work Package P-1253 (UMS) has performed the following work this month:

- Platform Station: Continued construction of stairs and elevators. Continued installation of glass enclosure around elevators and escalators. Continued to install overhead plumbing, fire protection piping, and overhead fixture and electrical. Continued installation of unistrut grid for ceiling panels and LED Artwork on Concourse Level. Continued installation of ceiling panels. Began installation of light fixtures and controls. Continued installation of floor drains on Concourse level. Continued installation of Curved Metal Panel on Platform Strut Level. Began installation of frames for doors on all Levels. Began preparation for installation of terrazzo on Platform level
- North Concourse: Continued construction of stairs and elevators. Continued installation of overhead plumbing, fire protection piping, and overhead fixture

and electrical. Continued cement plaster finish in various rooms. Began installation of glass wall panels

- South Concourse: Continued installation of overhead electrical, ceiling panels, and crystallized glass at ticket vending machine. Continued installation of unistrut for ceiling panels and LED artwork. Began installation of glass wall panels. Began installation of terrazzo flooring
- Street/Surface: Continued waterproofing and installation of precast architectural concrete elements for USG terrace level. Continued installation of USG Roof level exhaust vent. Continued installation of the rustic terrazzo sidewalk on the corner of Geary and Stockton Streets. Began installation of granite curb and ramp, and preparation of sidewalk for bricks on Market and Ellis Streets

#### Work Package P-1253 (UMS) will perform the following work next month:

- Platform Station: Continue construction of stairs and elevators. Continue installation of glass enclosure around elevators. Continue installation of escalators. Continue installation of glass enclosure for escalators. Continue to install overhead plumbing, fire protection piping, and overhead fixture and electrical. Continue installation of unistrut grid for ceiling panels and LED Artwork on Concourse Level. Continue installation of ceiling panels. Continue installation of light fixtures and controls. Continue installation of Curved Metal Panel on Platform Strut Level. Continue installation of frames and begin installation of doors on all Levels. Continue preparation for installation of terrazzo on Platform Level and begin installation of terrazzo. Complete installation of floor drains on Concourse level
- North Concourse: Continue construction of stairs and elevators. Continue installation of overhead plumbing, fire protection piping, and overhead fixture and electrical. Continue cement plaster finish in various rooms. Continue installation of glass wall panels. Prepare for and obtain green tag for main electrical room. South Concourse: Continued installation of overhead electrical. Continued installation of unistrut for ceiling panels and LED artwork. Continued installation of ceiling panels. Began installation of glass wall panels. Began installation of terrazzo flooring. Continue installation of glass at ticket vending machine. Complete installation of terrazzo flooring
- Street/Surface: Continue waterproofing and installation of precast architectural concrete elements for USG terrace level. Continue installation of USG Roof level exhaust vent. Complete installation of the rustic terrazzo

sidewalk on the corner of Geary and Stockton Streets. Continue installation of granite curb, brick sidewalk, and pedestrian ramps on Market Street and Ellis Streets. Begin and complete installation of mast arm north of Market Street. Begin installation of permanent historic streetlights foundation and poles

ity ID	Activity Name		2019			2020		
		Oct	Nov	Dec	Jan	Feb	Mar	
CENTRAL SUBW	AY PROJECT							
Construction Pha	se							
Construction CN-1300								
Construction UMS Stat								
Administrative / Mile								
Preconstruction								
Engineering & Procu	rement							
Site Work / Utility Re	location			-				
Drilled Shafts		-	1					
Concrete/Shotcrete								
Structural Steel								
Masonry Mechanical			-					
Union Square Gara		1		_				
·	eo otprint (Between Headwalls)	1						
UMS.21.13.0445	UMS_MZ_05 Install Clean Agent Cylinders -For Comm Equip Rms		1					
UMS.21.13.0455	UMS_MZ_07 Install Clean Agent Cylinders -For Gap Breaker Rm	- i	1					
UMS.21.13.465	UMS_MZ_Install Pre-Action Sprinkler Cabinet - Pre-Action Rm		1					
UMS.22.11.0210	UMS_MZ_Install Sewage Ejector Pump	. i	1					
UMS.23.74.0855	UMS_MZ_Install Refrigerant Piping - FCU#7 to Branch Selector Unit #7		1					
UMS.23.74.0885	UMS_MZ_Install Refrigerant Piping - FCU#8 to Branch Selector Unit #8		1					
UMS.23.34.0275	UMS_CN_Install HVAC Aux Comm Rm Supply Fan SF-007		1					
UMS.23.34.285	UMS_CN_Install HVAC Elec Closet Supply Fan SF-004		1					
UMS.23.34.0295	UMS_CN_21 - Install HVAC Elec Closet Supply Fan SF-006	- i	1					
UMS.21.13.0485	UMS_MZ_05 Install Pre-Action Fire Suppression System Piping & Detectors - Comm							
UMS.23.74.0475	UMS_CN_Install Fan Coil Unit #12		1					
UMS.23.34.0305	UMS_CN_Install HVAC Elec Closet Supply Fan SF-005		1					
UMS.21.12.0255	UMS_CN_Install DSP & TSP Risers in Chase - Down To Mezz Lvl - Concourse Secto							
UMS.23.31.0445	UMS_PSL_Install HVAC - Supply Duct & Risers Sector 5							
UMS.21.12.0385	UMS_PL_Instal DSP Drops & FHCs -Platform Sectors 4&5							
UMS.23.31.0455	UMS_PL_Install HVAC - Misc Duct Sector 3	11	1					
UMS.23.31.0465	UMS_PL_Install HVAC - Supply Duct Sector & Riser Sector 5							
UMS.23.74.0865	UMS_CN_Install Refrigerant Piping - FCU#12 to Branch Selector Unit #12							
UMS.21.12.0215	UMS_CN_Install DSP Drops & FHCs - Concourse Sector 3	- i	1					
UMS.21.12.0355	UMS_PL_Install TSP & DSP Mains Under Platform - Platform Sector 3							
UMS.21.12.0375	UMS_PL_Install Deluge Control Panel - Platform Sector 3	11						
UMS.21.13.0635	UMS_PSL_Install 4" Sprinkler Mains - For Platform Section 5	11						
UMS.21.13.0555	UMS_PL_Install Pre-Action Sprinkler Cabinets - For Train Control & Aux Comm Rm	11	-					
UMS.21.13.0585	UMS_PL_Install Pre-Action Fire Suppression System Piping & Detectors - Train Cont	11						
UMS.21.12.0415	UMS_PL_Install Deluge Control Panel - Platform Sectors 4&5							
UMS.21.13.0565	UMS_PL_Install Clean Agent Cylinders For Train Control Rm		• • • • • • • • • • • • • • • • • • • •		+			

#### Work Package P-1255 (YBM) has performed the following work this month:

- Continued installing Elevators 1 and 2
- Continued installing steel for Elevators 3 and 4
- Began installation of Headhouse Roof
- Continued installing roof at Vent Shaft
- Began installing duct work for Vent Shaft
- Continued installing sound dampers at Station Mezzanine
- Completed installing waterproofing and ceramic tile in restrooms, locker rooms, and janitor room
- Began installing station agent booth at Headhouse Concourse
- Continued installing finished floor in Station Concourse

- Began installing terrazzo finish in Station Platform
- Continued installing metal wall panels in Station Invert level

#### Work Package P-1255 (YBM) will perform the following work next month:

- Continue installing steel for Elevators 3 and 4
- Begin placing terrazzo at Stairs 2 and 3.
- Pour sidewalk along Clementina
- Continue installation of Headhouse Roof
- Continue installation of Headhouse Vent Shaft
- Continue placing concrete floor at Headhouse Mezzanine
- Begin installing restroom fixtures at Headhouse Concourse
- Continue installing finished floor in Headhouse Concourse
- Continue installing Station Agent Booth at Headhouse Concourse
- Begin installing toilets and lockers in Headhouse Concourse
- Begin installing doors in Headhouse Concourse
- Begin installing artwork at Headhouse Concourse
- Continue installing metal wall and ceiling in Station Concourse
- Begin installing doors in Station Concourse

ty ID	Activity Name		2019		2020			
		Oct	Nov	Dec	Jan	Feb	Mar	
ENTRAL SUBW	AY PROJECT							
Construction Pha	ISE							
Construction CN-1300								
Construction YBM Stat	tion P-1255							
Preconstruction								
Excavation & Suppo	vrt							
Concrete/Shotcrete								
Electrical								
HeadHouse								
YBM.26.24.1280	YBM_MZ 301 - Aux Elect Rm: Terminations - Elect Panel LCP3							
YBM.26.24.1260	YBM_MZ 301 - Aux Elect Rm: Terminations - Elect Panel E3P							
YBM.26.24.0380	YBM_MZ 301 - Aux Elect Rm: Energize Panels		1					
YBM.26.24.1620	YBM_IV 301 -Main Electrical Rm: Terminations - Elect Panel DP (Recpt)	:						
YBM.26.11.1090	YBM_IV301 - Main Elect Rm: Energize Main Substation SG1 & SG2							
YBM.26.11.1100	YBM_IV301 - Main Elect Rm: Energize Substation DS1 & DS2							
YBM.26.11.1160	YBM_IV301 - Main Elect Rm: Energize 5Kv Switchgear							
YBM.26.24.1630	YBM_IV 301 -Main Electrical Rm: Energize - Panelboards							
YBM.34.21.1215	YBM_IV 302 - Traction Power Rm: Energize A/C TPSS Equipment							
YBM.26.24.1610	YBM_MZ 306 -Staging Rm: Energize - 4.16kv MCC-TV							
YBM.34.21.1225	YBM_IV 302 - Traction Power Rm: Energize DC TPSS Equipment							
YBM.26.24.1530	YBM_CN_302 -Station Agent Booth: Instal -Elect Panel E2P2 (Booth, TVMs, Fare G				•			
No 13-Location								
YBM.34.22.0350	YBM_UP_Install: Elect: Pull Negative Feeder Cable, Coil & Protect(Traction Power)		•					
YBM.26.24.1180	YBM_PL 106 - Aux Elect Rm: Terminations - Panelboard LCP-1N (Lighting Control)							
YBM.26.24.1430	YBM_PL 207 - Aux Elect Rm: Terminations - Panelboard LCP-1S	L.						
YBM.34.22.0320	YBM_PL 001_Terminate NB Cable Positive Feeder Box PS05 (From PB-02)			•				
YBM.34.22.0300	YBM_PL 001_Terminate SB Cable - Positive Feeder Box PS06 (From PB-01)							
YBM.34.22.0280	YBM_PL 001_Terminate SB Cable - Positive Feeder Box PS02 to PS06			•				
YBM.34.22.0310	YBM_PL 001_Terminate NB Cable - Positive Feeder Box PS01 (From PB-02)							
YBM.34.22.0290	YBM_PL 001_Terminate NB Cable - Positive Feeder Box PS01 to PS04	L.i						
YBM.26.24.0230	YBM_CN320 - Energize - Aux Electric Room Panels			1				
YBM.26.24.1570	YBM_PL 106 - Energize Aux Elect Rm Panelboards			I				
YBM.26.11.0961	YBM_PL 207 - Aux Elect Rm: Energize Panelboards			1				
YBM.34.22.0250	YBM_PL 001_Terminate SB Cable - Positive Feeder Box PS03 (From PB-01)							
Electrical - Transpor	rtation							
Conveyances								
HeadHouse YBM.14.31.147	Escalator #1,2 Finish from Platform to Concourse Level	1						
YBM.14.31.147 YBM.14.31.137			1'					
	Electrical/ Terminate Escalator #1,2 from Platform to Concourse Level							
YBM.14.31.167	Assemble/ Install Escalator #3,4 from Concourse to SurfaceLevel		<b></b>		<b> </b>			

### Work Package P-1256 (STS) has performed the following work this month:

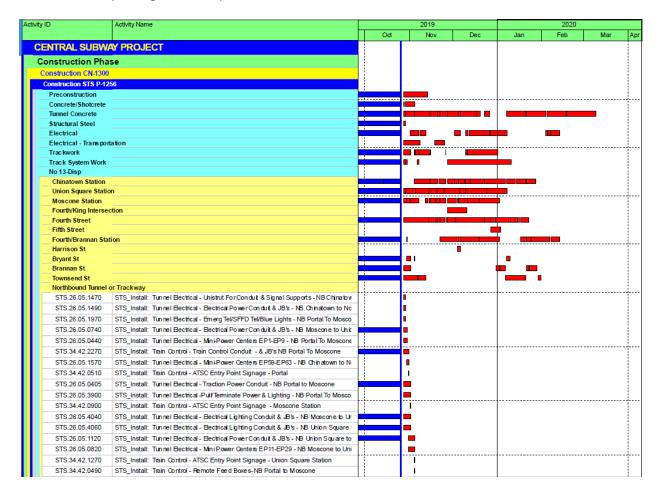
- Continued traction power conduit and other electrical conduit installation inside tunnel
- Continued tunnel lighting installation
- Continued walkway installation inside tunnel
- Completed track installation in tunnel
- Continued track installation on 4<sup>th</sup> Street
- Continued 4<sup>th</sup>/Brannan platform construction
- Completed 4<sup>th</sup>/Brannan pavement renovation
- Continued pulling traction power cables on 4<sup>th</sup> Street

### Work Package P-1256 (STS) will perform the following work next month:

Continue 4<sup>th</sup>/Brannan platform construction

- Start artwork installation at 4<sup>th</sup>/Brannan station
- Continue traction power conduit and other electrical conduit installation inside tunnel
- Continue tunnel lighting installation

- Start OCS hanger installation inside tunnel
- Continue walkway installation inside tunnel
- Continue track installation on 4<sup>th</sup> Street
- Continue pulling traction power cables on 4<sup>th</sup> Street

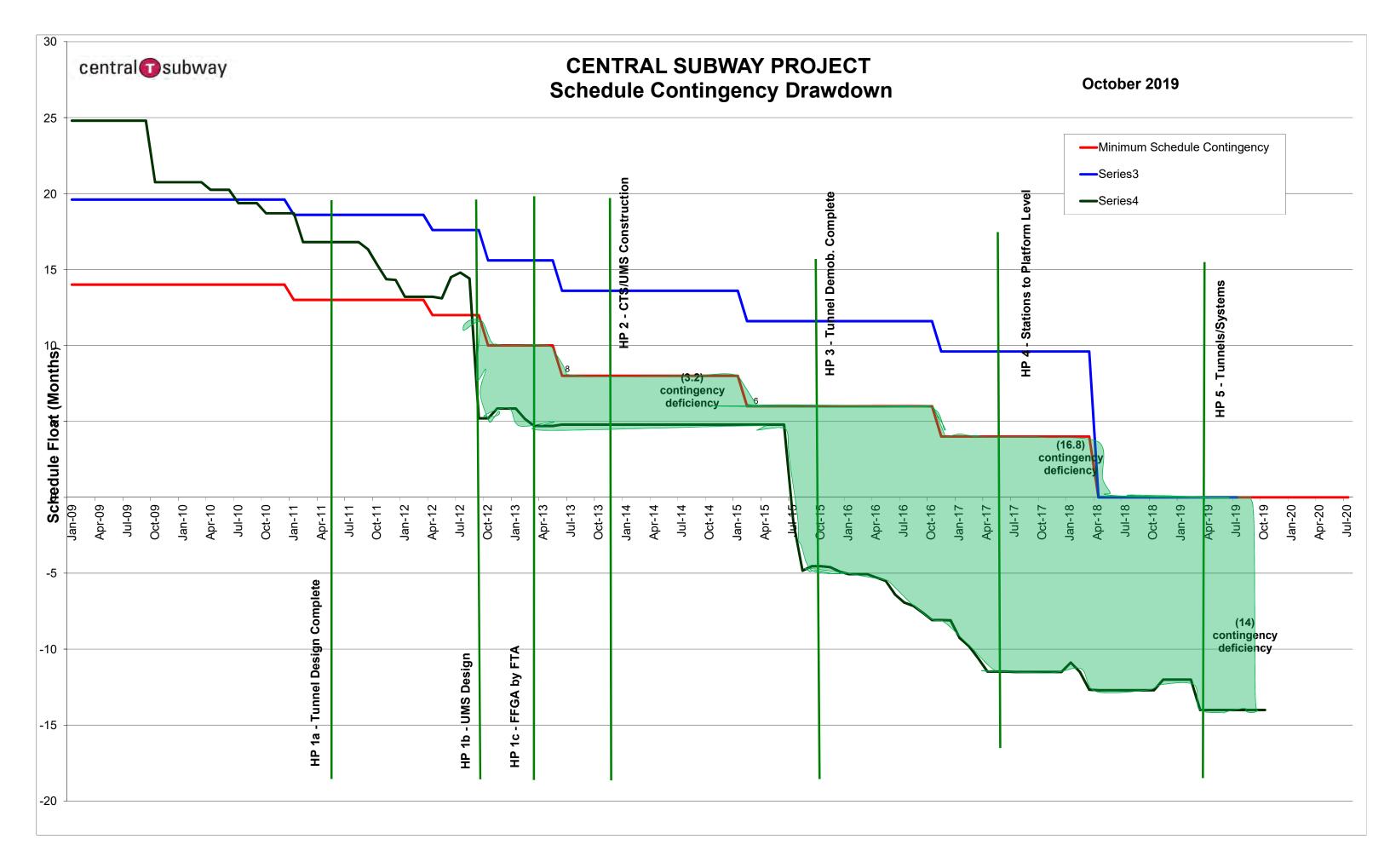


#### **SCHEDULE REVISIONS**

The SFMTA Contract 1300 October 2019 schedule update was added this period to the Central Subway Project Master Schedule.


#### LIST OF SCHEDULE REPORTS

- 1.1. Schedule Contingency Drawdown
- 1.2. Master Summary Schedule
- 1.3. Program Critical Path Schedule
- 1.4. Construction Contract Summary Schedule
- 1.5. Detail Schedule for Remaining Work



vity ID	Activity Name	Original Duration	Start	Finish					20	)20		4
				04.0- 04	Q3		Q4	Q1	Q2	Q3	Q4	
CENTRAL	L SUBWAY PROJECT	4777	03-Jun-03 A	24-Sep-21		1						Γ
Program	Level Milestones	4958	03-Jun-03 A	29-Jul-21		1				1 I I I I I I I I I I I I I I I I I I I		T
PJD1000	Central Subway Project Start	0	03-Jun-03 A			1						
MS0004A	Tunnel Excavation Complete - Project Milestone #4A	0		05-Sep-14 A								
MS0019	Baseline Finish Date: 12-26-2018	0		29-Jul-21*	_	1						
MS0009	CSP Revenue Service Date	0		29-Jul-21*								
Prelimina	ary Engineering Phase	2661	03-Jun-03 A	07-Jan-10 A								
Final Des	sign	1811	08-Jan-10 A	17-Jun-13 A								
Light Rai	il Vehicles	2571	15-Apr-13 A	28-Apr-20		1			Light Rail V	/ehicles		
Real Esta	ite	3130	01-Aug-08 A	02-Jan-14 A		1						
Construc	tion Phase	3058	04-Jan-10 A	24-Sep-21								-
Construct	tion Support and Costs	3547	04-Jan-10 A	24-Sep-21		1						+
Construct	tion Utility Contract #1- MOS & Portal CN-1250	505	04-Jan-10 A	23-May-11 A		1 1 1 1						
Construct	tion Utility Contract #2 - UMS CN-1251	643	12-Jan-11 A	15-Oct-12 A	_	1						
Construct	tion Tunnels CN-1252	1518	08-Jun-11 A	28-Oct-19		1	Constructi	on Tunnels CN-12	52			
Construct	tion STS P-1256 ATCS	1715	20-May-14 A	12-Oct-20							Construction	S
Construct	tion STS P-XXXX Radio	195	27-Aug-19 A	09-Jul-20	-	1				Construction S	STS P-XXXX Radi	2
Construct	tion CN-1300	1916	03-Jun-13 A	21-Oct-20		-					Constructi	yn (
CN-1300	Milestone	1916	17-Jun-13 A	21-Oct-20	<b></b>	1 1 1					CN-1300 N	ile
Construct	tion UMS Station P-1253	1853	17-Jun-13 A	24-Jul-20	<u> </u>	1 1 1				Constructio	on UMS Station P	12
Construct	tion CTS Station P-1254R	1853	17-Jun-13 A	24-Jul-20						Constructio	on CTS Station P-	25
Construct	tion YBM Station P-1255	1853	10-Jun-13 A	24-Jul-20	<b></b>	1				Constructio	on YBM Station P	12
Construct	tion STS P-1256	1853	03-Jun-13 A	24-Jul-20		1				Constructio	on STS P-1256	
Project Sta	art Up	371	23-Jul-20	29-Jul-21		1						-
Unallocat	ted Contingency	440	28-Oct-19	29-Jul-21			•					+
 CO1.700	Cost Activity Unallocated Contingency (LOE) - 1.7.500.99.090.00 - Contingency	440	28-Oct-19	29-Jul-21						1 1 1		

SFMTA Central Subway Project	1
Master Project Schedule	1
Summary Schedule - October 2019	ł
	1



#### Required Revenue Service Date: 26-Dec-18 Data Date: 26-Oct-19

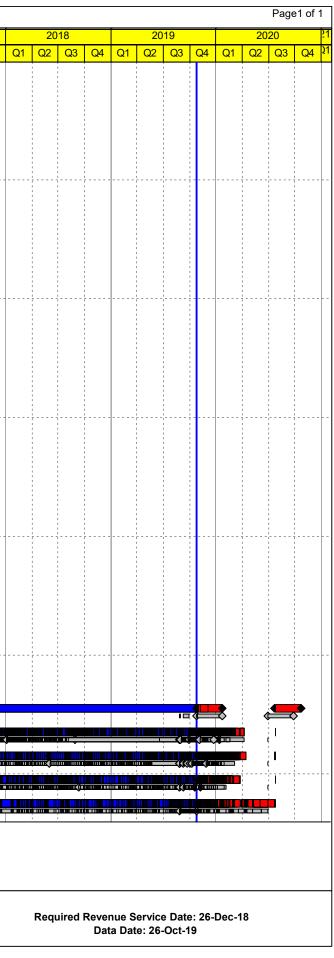
/ity ID	Activity Name	Original Start	Finish	Total Float					2020					2021		2
		Duration			Q3	Q4	Q1	Q2	Q3		Q4	Q1	Q2	Q3	Q4	
rogram Leve	el Milestones	0 29-Jul-21	29-Jul-21	-293				1								
IS0019	Baseline Finish Date: 12-26-2018	0	29-Jul-21*	-293										Baseline	e Finish Date: 12	2 <b>-26-20</b>
N- 1300 Mile	stone	0 23-Jul-20	23-Jul-20	-427	1			1					1			
/IS-10	Substantial Completion - 1,700 Calendar Days (SP-4.B) { 10-Feb-18 }	0	23-Jul-20*	-427	1				Subs	tantial Co	mpletion - 1,700	) Calendar Da	iys (SP-4.B) {10	-Feb-18 }		
onstruction	STS P-1256	292 06-May-19 A	23-Jul-20	-305	1											
TS.26.05.0785	STS_Install: Tunnel Electrical - Traction Power Connection Boxes/OCS Risers NB12 T	7 06-May-19 A	06-Apr-20	-298				STS_Instal	II: Tunnel Elect	rical - Trac	ction Power Co	nnection Box	es/OCS Risers N	IB12 To NB18 - N	B Union Square	To Ch
TS.34.42.0390	STS Install: Train Control - Train Control Cable Loop System NB Portal To Moscone	4 13-May-19 A	17-Apr-20	-298				STS_Ins	tall: Train Cont	rol - Train	Control Cable	Loop System	NB Portal To Mo	scone		
TS.34.23.0460	STS_Install: Tunnel Electrical - OCS Catenary Hangers - NB Portal To Moscone	5 30-Sep-19 A	03-Dec-19	-298		🗖 🔳 ST\$_lns	stall: Tunnel	Electrical - O	CS Catenary H	angers - N	NB Portal To Mo	scone				
TS.26.05.0440	STS Install: Tunnel Electrical - Mini-Power Centers EP1-EP9 - NB Portal To Moscone	3 28-Oct-19	30-Oct-19	-298		STS_Install: 1	Funnel Electr	ical - Mini-Pov	wer Centers EP	1-EP9 - NI	B Portal To Mos	scone				
TS.26.05.0820	STS Install: Tunnel Electrical - Mini Power Centers EP11-EP29 - NB Moscone to Unior	3 31-Oct-19	04-Nov-19	-298		STS_Install:	Tunnel Elect	rical - Mini Po	wer Centers El	P11-EP29	- NB Mosconet	to Union Squa	re			
TS.26.05.3910	STS Install: Tunnel Electrical - Pull/Terminate Power & Lighting - NB Moscone to Unio	5 05-Nov-19	12-Nov-19	-298		STS_Install	: Tunnel Elec	ctrical - Pull/Te	erminate Powe	r & Lightin	ng - NB Moscon	e to Union Sq	uare			
S.26.05.3920	STS Install: Tunnel Electrical - Pull & Terminate Power & Lighting - NB Union Square to	5 13-Nov-19	19-Nov-19	-298	1	STS_Insta	ill: Tunnel Ele	ectrical - Pull a	& Terminate Po	wer & Lig	hting - NB Unio	n Square to C	hinatown			
S.34.23.1800	STS Install: Tunnel Electrical - OCS Catenary Hangers - In NB Portal	3 20-Nov-19	22-Nov-19	-298	1	STS_Insta	all: Tunnel El	ectrical - OCS	S Catenary Har	ngers - In N	NB Portal		1 1 1			
rs.34.23.0850	STS Install: Tunnel Electrical - OCS Catenary Hangers - NB Moscone to Union Square	5 04-Dec-19	10-Dec-19	-298	8	STS_li	nstall: Tunne	el Electrical - C	OCS Catenary	Hangers -	NB Moscone to	o Union Squar	e			
S.34.23.1940	STS Install: Tunnel Electrical - OCS Steady Arm Assemblies - NB Moscone to Union 5	7 11-Dec-19	19-Dec-19	-298		STS_	Install: Tuni	nel Electrical	- OCS Steady A	rm Asser	mblies - NB Mo	scone to Unio	n Square			
S.34.23.1850	STS Install: Tunnel Electrical - OCS Wires. Spacers, Insulators - NB Moscone to Unio	14 20-Dec-19	09-Jan-20	-298			STS_Install:	Tunnel Electri	cal - OCS Wire	s. Spacers	s, Insulators - N	B Moscone t	o Union Square			
S.34.23.1870	STS_Install: Tunnel Electrical - OCS Wires. Spacers, Insulators - NB Union Square to (	12 10-Jan-20	27-Jan-20	-298			STS Insta	all: Tunnel Ele	ctrical - OCS W	/ires. Spa	cers, Insulators	s - NB Union S	Square to Chinate	own		
S.34.22.2900	STS Install: Tunnel Electrical - Pull/Terminate Traction Power Cable - PFCB NB03 To N	8 20-Jan-20	29-Jan-20	-298	1		STS_Insta	all: Tunnel Ele	ectrical - Pull/Te	rminate T	raction Power	Cable - PFCB	NB03 To NB01 -	MOS To Portal P	ull Box	
S.34.22.3090	STS_Install: Tunnel Electrical - Pull/Terminate OCS Riser Cable - PFCB NB03 To NB01	2 30-Jan-20	31-Jan-20	-298	1		STS Inst	all: Tunnel Ele	ectrical - Pull/Te	erminate C	OCS Riser Cabl	e - PFCB NBC	3 To NB01 - MO	S To Portal Pull B	lox	
S.34.22.2880	STS Install: Tunnel Electrical - Pull/Terminate Traction Power Cable - PS-04 To PFCB I	2 03-Feb-20	04-Feb-20	-298	8		STS Ins	tall: Tunnel El	lectrical - Pull/1	erminate	Traction Power	Cable - PS-04	4 To PFCB NB11	- UMS South Pla	atform	
S.34.22.2890	STS Install: Tunnel Electrical - Pull/Terminate Traction Power Cable - PFCB NB11To N	8 05-Feb-20	14-Feb-20	-298			STS Ir	nstall: Tunnel	Electrical - Pul	l/Terminat	e Traction Pow	er Cable - PFC	B NB11To NB04	- UMS To MOS (	(Ckt FO-12)	
TS.34.22.2910	STS_Install: Tunnel Electrical - Pull/Terminate Traction Power Cable - PS-05 To PFCB I	1 17-Feb-20	17-Feb-20	-298			STS I	nstall: Tunnel	l Electrical - Pu	II/Terminat	te Traction Pow	ver Cable - PS	-05 To PFCB NB	10 - UMS South	Platform	
TS.34.22.2920	STS Install: Tunnel Electrical - Pull/Terminate Traction Power Cable - PFCB NB10 To N	7 18-Feb-20	26-Feb-20	-298			STS	Install: Tunn	el Electrical - F	ull/Termin	nate Traction Po	ower Cable - F	FCB NB10 To N	BOG - UMS To MC	DS (Ckt WA -11)	
TS.34.22.3070	STS_Install: Tunnel Electrical - Pull/Terminate OCS Riser Cable - PS-04 To PFCB NB11	1 27-Feb-20	27-Feb-20	-298			I STS	Install: Tunn	nel Electrical - F	Pull/Termir	nate OCS Riser	Cable - PS-04	4 To PFCB NB11	- UMS South Pla	atform	
TS.34.22.3080	STS_Install: Tunnel Electrical - Pull/Terminate OCS Riser Cable - PFCB NB05 To NB04	3 28-Feb-20	03-Mar-20	-298	1			-		1			1	- UMS To MOS (	1	
S.34.22.3100	STS_Install: Tunnel Electrical - Pull/Terminate OCS Riser Cable - PS-05 To PFCB NB1(	1 04-Mar-20	04-Mar-20	-298										- UMS South P		
S.34.22.3110	STS_Install: Tunnel Electrical - Pull/Terminate OCS Riser Cable - PFCB NB10 To NB06	1 05-Mar-20	05-Mar-20	-298	8		-	-		1			1	- UMS To MOS (	1	
S.34.22.2860	STS_Install: Tunnel Electrical - Pull/Terminate Traction Power Cable - PFCB NB18 To N	15 06-Mar-20	26-Mar-20	-298				-						To NB12 - CTS		
S.34.22.2870	STS_Install: Tunnel Electrical - Pull/Terminate Traction Power Cable - PFCB NB10 To F	2 27-Mar-20	30-Mar-20	-298				-						2 To PS-01 - UM		
S.34.22.2850	STS_Install: Tunnel Electrical - Pull/Terminate Traction Power Cable - PS-10 To PFCB I	2 07-Apr-20	08-Apr-20	-298	1		-	. –		1			1	PFCB NB18 - CT	1	
S.34.22.3040	STS_Install: Tunnel Electrical - Pull/Terminate OCS Riser Cable - PS-10 To PFCB NB1	1 09-Apr-20	09-Apr-20	-298										B NB18 - CTS So		
S.34.22.3040	STS_Install: Tunnel Electrical - Pull/Terminate OCS Riser Cable - PSCB NB18 To NB12	3 10-Apr-20	14-Apr-20	-298	1			-					1	TO NB12 - CTS T	1	
S.34.22.3050	STS_Install: Tunnel Electrical - Pull/Terminate OCS Riser Cable - PFCB NB16 to NB12 STS_Install: Tunnel Electrical - Pull/Terminate OCS Riser Cable - PFCB NB12 To PS-01	1 15-Apr-20	15-Apr-20	-298	8									To PS-01 - UMS		
TS.34.22.2840	STS_INStall: Tunnel Electrical - Pull/Terminate COS Riser Cable - PFCB NB12 TO F STS Install: Tunnel Electrical - Pull/Terminate Traction Power Cable - PFCB NB19 To F	2 15-Apr-20	16-Apr-20	-298					1	1			:	B19 To PS-06 - 0	1	rth Li
TS.34.22.3030	STS_Install. Tunnel Electrical - Pull/Terminate OCS Riser Cable - PFCB NB19 To PS-06	1 17-Apr-20	17-Apr-20	-298										To PS-06 - China		-
IS.34.22.3030	STS_Install: Train Control - Train Control Cable Loop System NB Moscone to Union Sc	•	06-May-20	-298					1	1			1	to Union Square		
IS.34.42.0770	STS_Install: Train Control - Train Control Cable Loop System NB Union Square to Chir STS_Install: Train Control - Train Control Cable Loop System NB Union Square to Chir	13 20-Apr-20 14 20-Apr-20	06-iway-20 07-May-20	-298	1			i	i i	i i			i.	uare to Chinatov	i	
TS.34.42.1150			-	-298	1			-	- i					wn to North Limit		
	STS_Install: Train Control - Train Control Cable Loop System NB Chinatown to North L Startup & Testing - Tunnel & ATSC Systems	2 08-May-20	11-May-20	-298	1				1		ing - Tunnel & A		1			
FS.34.42.425		53 12-May-20	23-Jul-20		1				Otarti						• 8 8	
oject Start I		371 23-Jul-20	29-Jul-21	-426										Contification / D	Dougras Act	ditic -
TU1010	S&S Certification / Pre-Revenue Activities	206 23-Jul-20	19-May-21	-293									5&3	Certification / Pr	1	nes
UF0018	Muni Float	49 20-May-21	29-Jul-21	-293				1					-	Muni Flo	Jai	

	SFMTA Central Subway Project	Require
	Master Project Schedule	
	Longest Path - October 2019Undate	1

#### ed Revenue Serive Date 26-Dec-18 Data Date 26-Oct-19

tivity Name	Original	Start	Finish		20	)12			20	013			2	014			2	015				201	6			20	17	
	Duration			Q1	Q2	Q3	Q4	Q1	Q2	Q3	Q4	Q1	Q2	Q3	Q4	Q1	Q2	Q3	Q4	4 G	21 (	Q2	Q3	Q4	Q1	Q2	Q3	Q4
CENTRAL SUBWAY PROJECT	2444	08-Jun-11 A	21-Oct-20		1					1 1 1	1							1							1		1	
Construction Phase	2444	08-Jun-11 A	21-Oct-20		1						1											1			1			
Construction Tunnels CN-1252	1518	08-Jun-11 A	15-May-15 A		1			1			1			1	-			1			1							
1252 Tunnel Contract BIH	1518	08-Jun-11 A	15-May-15 A		5 5 5 5			1			: : :		: : :	: : :	:		8	1	5 5 5 5		1	1	1		1		8	
Contract Milestones	1437	08-Jun-11 A	15-May-15 A	*	8		8	1			1 1 1 1		\$	<b>*</b> *	-		**	1	1 1 1		1		1		1		8	
General Conditions	1480	01-Aug-11 A	15-May-15 A																			· <del>1</del> -						
4th & Bryant St TBM Launch Box Construction	686	30-Mar-12 A	02-Jun-14 A				<b>F</b>							1 1 1 1	:		1	1 1 1	5 5 5 5		1	1	1 1 1 1		1		5 5 5 5	
Moscone Station Headwalls	430	14-May-12 A	20-Sep-13 A	_							*		1 1 1 1	1 1 1 1	: : :		1 1 1	1	: : :		1		1		1		8	
UMS Station Headwalls	425	24-Jul-12 A	22-Nov-13 A	-	1 1 1			1			1 1 1 1		1 1 1 1	1 1 1 1	: : :		1	1	: : :		1	1	1		: ; ; ;		1	
UMS - Remove Geary to Ellis OCS	5	24-Jul-12 A	26-Jul-12 A	_	1 1 1	ļ		1			1 1 1 1		: : :	1 1 1 1	: : :		1	1 1 1	: : :		1		1		1		8	
UMS - Setup Traffic Control for Headwall Construction	1	30-Jul-12 A	30-Jul-12 A								:  : :			- <del> </del>				- +	· -¦ ·			· + + - + + + + + + + + + + + + +	· ;					
North Headwall	237	27-Feb-13 A	22-Nov-13 A		1 1 1								: : :	1 1 1 1	: : :		1	1 1 1	-		1		1		1		1	
South Headwall	404	31-Jul-12 A	22-Nov-13 A		1 1 1 1		-						: : :	1 1 1 1	:		1	1	: : :		1		1		1		8	
4th St and Market Compensation Grouting	707	28-Jan-13 A	30-Apr-15 A		1 1 1													1					1		1		1	
Southbound Tunneling	451	27-Apr-13 A	13-Oct-14 A	_	1 1 1			1										1	-		1		1		1		1	
Ellis St Compensation Grouting	561	31-Jul-12 A	09-May-14 A			1						P	8										• • • • • • •					
Green St Compensation Grouting	320	05-Aug-13 A	30-Jun-14 A	_	1			1							1						1		1				1	
Retrieval Shaft	1070	31-Oct-11 A	20-Mar-15 A							-								1				1	1		1			
Cross Passage 1-5	339	22-Mar-14 A	16-Apr-15 A	-	1			1				Γ	1														1	
Cross Passage 1	79	14-Jun-14 A	13-Sep-14 A		1								1		5						1		1					
Cross Passage 2	105	10-May-14 A	09-Sep-14 A										1									· <del> </del> -						
Cross Passage 3	127	31-Mar-14 A	28-Aug-14 A		1			1			1		1		1		1		1			-	1				1	
Cross Passage 4	114	22-Mar-14 A	31-Jul-14 A		1			1		1 1 1	1		-		1		1	1	1		1	1	1		1			
Cross Passage 5	277	31-May-14 A	16-Apr-15 A		1 1 1			1			: : :							1	1		1		1				5	
Portal Structure	196	02-Sep-14 A	15-Apr-15 A		1			1			1								1		1	1	1		1		1	
Contract Close Out	307	03-Mar-14 A	15-May-15 A		 						; ; ; ;								·			·	·					
Construction CN-1300	1916	03-Jun-13 A	21-Oct-20		5 5 5			1			1 1 1 1		1 1 1 1	1 1 1 1	: : :			1	: : :		1		1		1		1	
CN- 1300 Milestone	1916	17-Jun-13 A	21-Oct-20		5 5 5			1				 <b>?</b>	: : :	; •	-		1 1 1	1 1 				1	1		1			_
Construction UMS Station P-1253	1853	17-Jun-13 A	24-Jul-20	_	1 1 1 1			8 8 8 8	ļ			<b>`</b>							~	<mark> </mark>    <b> </b>								
Construction CTS Station P-1254R	1853	17-Jun-13 A	24-Jul-20	-	2 2 2 2			1 1 1 1	I																			
Construction YBM Station P-1255	1853	10-Jun-13 A	24-Jul-20						•••••																			
Construction STS P-1256	1853	03-Jun-13 A	24-Jul-20	_	1 1 1				Π																			
					:				a	الاستعمي	-			الله کمی ب								لللب سســــــــ	- <b>11 - 11</b>					

SFMTA Central Subway Project	
Master Project Schedule	
Contracts Summary Schedule- October 2019 Update	



ID				Tin int	1 <b>7</b> 1					0000			Page
'ID	Activity Name	Original Duration	Start	Finish	Total Float	Q3	Q4	Q1	Q2	2020	Q3	Q4	202 <sup>-</sup> Q1
	WAY PROJECT	3794	04-Jan-10 A	05-May-22	311	43	Q4	QI		1	QO	Q4	
						1				1 1 1			
ght Rail Vehic	cles		29-Aug-16 A		22	1			;	1 1 1			
onstruction P	Phase	3794	04-Jan-10 A	05-May-22	311					1			
onstruction Supp	port and Costs	5314	04-Jan-10 A	05-May-22	435	1				1	1		
onstruction STS	P-1256 ATCS	1032	16-May-16 A	12-Oct-20	-11					<b>_</b>			
onstruction CN-1	300	1853	09-Jan-14 A	24-Jul-20	63			· · · · · · · · · · · · · · · · · · ·					
CN-1300 Milestone	9	90	26-Oct-19	23-Jan-20	-245	1							
Construction UMS	Station P-1253	1772	09-Jan-14 A	23-Jul-20	64	1				1			
Preconstruction		15	27-Aug-18 A	04-Nov-19	-113	: 							
Engineering & Pro	ocurement	60	25-Nov-19	23-Jan-20	-245					1	1		
Site Work / Utility	Relocation	58	05-Feb-18 A	31-Dec-19	-148								
Drilled Shafts		1	11-Sep-17 A	28-Oct-19	254					-			
Masonry			25-Jun-18 A		-184								
Mechanical			06-Mar-17 A		-213								
Surface Level			05-Mar-18 A		-197	1							
All Levels			08-Jan-20	23-Jan-20	-203								
Concourse Level			06-Mar-17 A		-213	1							
UMS.22.11.0220			14-May-18 A		-130	1	UMS CN Instal						
UMS.23.34.0275			26-Aug-19 A		-160					F 007			
UMS.22.11.0160			28-Oct-19	29-Oct-19	-152			II HVAC Aux Comm		F-007			
UMS.23.34.285			26-Aug-19 A		-169	<b>!</b>	<b></b> <del>-</del> +-	I Floor Hydrants Co					
			0					II HVAC Elec Closet	1	1			
UMS.23.34.0295			28-Aug-19 A		-169		<b></b>	Install HVAC Elec Clo	set Supply Fan S	SF-006			
UMS.23.74.0475			06-Mar-19 A		-156			Ill Fan Coil Unit #12					
UMS.23.34.0305			30-Aug-19 A		-169	0		III HVAC Elec Closet		1			
UMS.23.74.0865			13-Mar-19 A		-156			all Refrigerant Piping			nit #12		
UMS.21.12.0215			22-Mar-19 A		-189			all DSP Drops & FHC		1	1		
UMS.22.13.0120			06-Mar-17 A		-182			Connect Surface Drai		8" Sewer Latera	l.		
UMS.23.74.0535			27-Feb-19 A		-178			tall Fan Coil Unit #18	1	1	1		
UMS.23.31.0150		5	05-Nov-19	12-Nov-19	-172			nstall HVAC - Misc D	1	1	1		
UMS.23.74.0945			13-Nov-17 A		-185		UMS_CN_I	nstall Refrigerant Ra	k Piping - ACCU	's to Chase @ A	V16		
UMS.23.74.0755	5 UMS_CN_Install Refrigerant Piping - ACCU #1 to Branch Selector Unit #12		05-Mar-18 A		-162	1		nstall Refrigerant Pip		o Branch Select	orUnit#12		
UMS.22.11.0150	0 UMS_CN09_Install DCW - Sector 2	2	08-May-17 A	18-Nov-19	-163		UMS_CNC	9_Install DCW - Se	tor 2	1	1		
UMS.23.31.0315	5 UMS_CN_Install HVAC Supply Main Plenum For Outside Air - SF-002	10	11-Mar-19 A	18-Nov-19	-182		UMS_CN_	Install HVAC Supply	Main Plenum Fo	r Outside Air - S	F-002		
UMS.21.12.0245	5 UMS_CN_Install DSP Drops & FHCs - Concourse Sector 4	6	11-Mar-19 A	20-Nov-19	-177		UMS_CN	Install DSP Drops &	FHCs - Concour	se Sector 4	1		
UMS.23.31.0235	5 UMS_CN_Install HVAC Exhaust Main EXF-001 to Exhaust Air Plenum	4	19-Jun-18 A	22-Nov-19	-216		UMS_CN	Install HVAC Exhau	st Main EXF-001	to Exhaust Air	Plenum		
UMS.21.12.0275	5 UMS_CN_Install DSP Drops & FHCs - Concourse Sector 5	4	04-Mar-19 A	03-Dec-19	-179		UMS_	CN_Install DSP Drop	s & FHCs - Conc	ourse Sector 5			
UMS.21.12.0285	5 UMS_CN_Install DSP Drops & FHCs - Concourse Sector 6	4	11-Mar-19 A	09-Dec-19	-179		📕 🗖 имз	_CN_Install DSP Dro	ps & FHCs - Cor	ncourse Śector 6	6		
UMS.21.12.0205	5 UMS_CN_Install DSP Drop & FHC - Concourse Sector 2	3	22-Mar-19 A	11-Dec-19	-205			6_CN_Install DSP Dr	p & FHC - Cond	ourse Sector 2	1		
UMS.23.31.9995	5 UMS_CN_Startup & Test HVAC Supply Fan SF-001	5	01-Jan-20	07-Jan-20	-210			UMS_CN_Startup		1	1		
UMS.23.31.9996	6 UMS_CN_Startup & Test HVAC Exhaust Fan EF-001	5	01-Jan-20	07-Jan-20	-210			UMS_CN_Startup	1		1		
UMS.23.31.9997	7 UMS_CN_Startup & Test HVAC Exhaust Fan EF-002	5	02-Jan-20	08-Jan-20	-211			UMS CN Startup					
UMS.23.73.9990	0 UMS_CN_Startup & Test Air Cooled Condensing Units #1-4	5	08-Jan-20	14-Jan-20	-220	1		UMS_CN_Start					
UMS.23.31.9990	DT UMS_CN_Test HVAC - Concourse Level	7	15-Jan-20	23-Jan-20	-220						1		
UMS.23.31.9990			04-Mar-20	12-Mar-20	-206				JMS CN Balano		urse Level		
Intermediate Stru		228	11-Mar-19 A	03-Mar-20	-206			, 📕 I					
Mezzanine Level			05-Mar-18 A		-204								
Platform Strut Le			05-Mar-18 A		-204			■ I ■		, , , ,			
Platform Level			28-Oct-19	13-Feb-20	-204					1	1		
Under Platform L	evel		03-May-19 A		-178					, ; ;	1		
		.20							1	1	1		
				A Central Sub		ect							
			Ма	aster Project S	Schedule				Re	1	e Serive Date 26- Date: 26-Oct-19	Dec-18	

											Page
' ID	Activity Name	Original Start Duration	Finish	Total Float Q3		Q4	Q1	Q2	2020 Q3	Q4	202 <sup>-</sup> Q1
No 13-Level		24 09-Jul-18 A	16-Jan-20	-198				G(2			
Electrical		462 10-Jul-17 A	06-Apr-20	-227					· · · · · · · · · · · · · · · · · · ·	J	
Electrical - Transporta	ation	311 29-Mar-18 A	08-Jan-20	-188							
Architectual Finishes		523 03-Jan-17 A	16-Mar-20	-208							
Conveyances		272 03-Dec-18 A		-176							
Stairs		290 06-Aug-18 A		-197							
Startup & Testing			06-Apr-20	-220	·					J	
No 13-Disp		1744 09-Jan-14 A	•	64						1	
Construction CTS Stati	ion P-1254R	1705 22-Apr-14 A		63	i					1	
Preconstruction		15 27-Aug-18 A		-123						1 1 1	
Site Work / Utility Rele	ocation	300 31-Dec-18 A		168						1	
Concrete/Shotcrete		157 24-May-19 A		-200						, J	
Structural Steel			20-Jan-20	-192							
Masonry		82 26-Jul-19 A		-218							
Mechanical		322 05-Mar-18 A		-188						1	
Entrance Roof Level		26 30-Sep-19 A		-200			<b>1</b>			1	
Surface Level		174 28-May-18 A		-187						, ,	
Upper Mezz Level		185 28-May-18 A		-189							
Lower Mezz Level		108 06-May-19 A	29-Jan-20	-187						1	
Concourse Level		271 03-Sep-18 A	11-Feb-20	-206						1	
Platform Level		320 06-Aug-18 A	11-Feb-20	-188				; ; ; ;		: : : :	
CTS.21.22.530	CTS_Platform - Aux Communication & TCU/TCS Install - Clean Agent Panel - 1 ea	1 28-Oct-19	28-Oct-19	-139		CTS_Platform -	Aux Communication	& TCU/TCS Install - Cl	ean Agent Panel - 1 ea		
CTS.23.31.614	CTS_PL 03 - Aux Elect Rm: Install - HVAC: Ductwork	2 04-Nov-19	05-Nov-19	-181		CTS_PL 03 - A	Aux Elect Rm: Instal	- HVAC: Ductwork		1	
CTS.23.31.581	CTS_PL 03 - Aux Elect Rm: Install - HVAC: Diffusers & Grilles	1 06-Nov-19	06-Nov-19	-181		CTS_PL 03 - A	Aux Elect Rm: Insta	I - HVAC: Diffusers & G	rilles	1	
CTS.23.31.585	CTS_PL 12 - Train Control Rm: Install - HVAC: Diffusers & Grilles	1 06-Nov-19	06-Nov-19	-164		CTS_PL 12 - 1	Train Control Rm: In	stall - HVAC: Diffusers &	& Grilles	1 1 1	
CTS.23.31.612	CTS_PL 17 - Corridor: Install - HVAC: Ductwork	2 03-Oct-19 A	07-Nov-19	-179		CTS_PL 17 - 0	Corridor: Install - HV	AC: Ductwork		1	
CTS.23.31.467	CTS_PL 21 - Aux Elect Rm: Install - HVAC: Ductwork	5 16-Oct-19 A	08-Nov-19	-196	_	CTS_PL 21 -	Aux Elect Rm: Insta	II - HVAC: Ductwork			
CTS.23.23.130	CTS_Install: HVAC: Refrigerant Piping -Platform Level - Sector 3	3 13-Aug-18 A	09-Nov-19	-233		CTS_Install:	HVAC: Refrigerant I	Piping -Platform Level -	Sector 3	1 1 1	
CTS.23.31.575	CTS_PL 17 - Corridor: Install - HVAC: Diffusers & Grilles	2 08-Nov-19	12-Nov-19	-179		CTS_PL 17	- Corridor: Install - H	VAC: Diffusers & Grilles	5		
CTS.23.31.589	CTS_PL 21 - Aux Elect Rm: Install - HVAC: Diffusers & Grilles	1 12-Nov-19	12-Nov-19	-196		CTS_PL 21	-Aux Elect Rm: Inst	all - HVAC: Diffusers &	Grilles		
CTS.23.31.666	CTS_PL 18 - Main Elect Rm: Install - HVAC: Ductwork	9 15-Jul-19 A	12-Nov-19	-211		CTS_PL 18	- Main Elect Rm: In:	stall - HVAC: Ductwork		1 1 1	
CTS.23.31.700	CTS_PL 15 - Traction Power Rm: Install - HVAC: Ductwork	9 26-Jul-19 A	12-Nov-19	-231		CTS_PL 15	- Traction Power Rm	Install - HVAC: Ductw	rork		
CTS.23.31.584	CTS_PL 09 - Aux Comm Rm: Install - HVAC: Diffusers & Grilles	2 08-Nov-19	12-Nov-19	-164		CTS PL 09	- Aux Comm Rm: In	stall - HVAC: Diffusers	& Grilles	1	
CTS.23.31.570	CTS_PL 15 - Traction Power Rm: Install - HVAC: Diffusers & Grilles	1 13-Nov-19	13-Nov-19	-155	1			: Install - HVAC: Diffus	1		
CTS.23.36.140	CTS_PL 03 Install: HVAC: Air Terminal Units North Platform	4 07-Nov-19	13-Nov-19	-181	•			erminal Units North Plat			
CTS.23.36.150	CTS_PL 09 - Aux Comm Rm: Install: HVAC: Air Terminal Units	4 04-Feb-19 A	13-Nov-19	-155				stall: HVAC: Air Termina		1	
CTS.23.31.627	CTS PL 04 - Stair 4: Install - HVAC: Ductwork	5 12-Nov-19	18-Nov-19	-170		• • • • • • • • • • • <del>• •</del> • • • • • •	4 - Stair 4: Install - H		· · · · · · · · · · · · · · · · · · ·		
CTS.23.36.130	CTS_Install: HVAC: Air Terminal Units Headhouse Platform Level	5 27-Sep-19 A	19-Nov-19	-159		_		al Units Headhouse Pla	tform Level	1 1 1	
CTS.23.31.582	CTS_PL 04 - Stair 4: Install - HVAC: Diffusers & Grilles	2 19-Nov-19	20-Nov-19	-170		. –		WAC: Diffusers & Grille	1	1	
CTS.21.13.515	CTS PL 08 - Mens Restroom: Rough In - Overhead Sprinkler Laterals\Nozzels	2 02-Sep-19 A	25-Nov-19	-209					Sprinkler Laterals\Nozzel		
CTS.21.13.512	CTS PL 07 - Womens Restroom: Rough In - Overhead Sprinkler Laterals/Nozzels		25-Nov-19	-203	1				ead Sprinkler Laterals/Noz	1	
CTS.23.31.412	CTS PL 19 - Sewage Ejector Rm: Install - HVAC: Ductwork		26-Nov-19	-189				Rm: Install - HVAC: D			
CTS.23.31.587	CTS PL 19 - Sewage Ejector Rm: Install - HVAC: Diffusers & Grilles		27-Nov-19	-189	•		0,	r Rm: Install - HVAC: D			
CTS.22.13.082	CTS PL 19 - Sewage Ejector Rm: Install - Water Heater (1 each) - Sector 3		27-Nov-19	-175	I¦		0,	:	ater (1 each) - Sector 3	1 1	
CTS.22.11.100	CTS PL Install: Domestic Water - Platform Level	10 06-Aug-18 A		-167				Vater - Platform Level		1	
CTS.22.13.152	CTS PL 19 - Sewage Ejector Rm: Install - Sewer Ejector Pump { SE-2 } - Sector 3	2 18-Feb-19 A		-134		- T		1	Ejector Pump { SE-2 } - Se	rtor 3	
CTS.22.13.533	CTS PL 19 - Sewage Ejector Rm: Set & Hook up - Sewer Ejector Float Control { SE- 2 } - Sec		05-Dec-19	-134					- Sewer Ejector Float Cor		
CTS.23.31.611	CTS_PL 02 - Fire Equip Rm: Install - HVAC: Ductwork	3 10-Dec-19	12-Dec-19	-200		- T		Rm: Install - HVAC: Du			
CTS.23.31.580	CTS PL 02 - Fire Equip Rm: Install - HVAC: Diffusers & Grilles	1 13-Dec-19	12-Dec-19	-200	0			Rm: Install - HVAC: Du	1	1	
CTS.21.22.520	CTS PL 15 - Main Electrical Rm: Install - Clean Agent Panel - 1 ea	2 18-Dec-19	19-Dec-19	-200	•			rtrical Rm: Install - HVAC: Dif		1 1	
CTS.21.22.520	CTS PL 15 - Traction Power Rm: Install - Clean Agent Panel - 1 ea	2 18-Dec-19	19-Dec-19	-144	•		—		-	1 1 1	
013.21.22.310						• ст	S_PL 15 - Iraction F	ower Rm: Install - Clea	in Agent Panel - 1 ea	1	<u> </u>
		SFMTA	Central Sub	way Project							
			ster Project S						d Revenue Serive Date 2	( D., 10	

ID	Activity Name	Original Start	Finish	Total							2020			2021
		Duration		Float	Q3		Q4	Q1		Q2		Q3	Q4	Q1
CTS.23.31.572	CTS_PL 08 - Mens Restroom: Install - HVAC: Ductwork	2 07-Oct-19 A	20-Dec-19	-226			I	CTS PL 08 - M	lens Restr	oom: Install - HVA	AC: Ductwo	ork		
CTS.23.31.510	CTS_PL 07 - Womens Restroom: Instal - HVAC: Ductwork	2 21-Oct-19 A	20-Dec-19	-220			1	CTS PL 07 - W	lomens Re	estroom: Insta <b>l</b> - I	HVAC: Du	ctwork		
CTS.23.31.834	CTS_PL - Install - HVAC: Ductwork Shaft Risers Upper Mezz to Platform Level	10 30-Sep-19 A	26-Dec-19	-183				_				per Mezz to Platfor	m Level	
CTS.21.13.548	CTS_Platform - Aux Communication & TCU/TCS Install - Preaction Sprinkler Piping	2 05-Aug-19 A	14-Jan-20	-191		,	_					S Install - Preaction		
CTS.21.13.550	CTS Platform - Aux Communication & TCU/TCS Install - Preaction Sprinkler Panel - 1 ea	2 13-Jan-20	14-Jan-20	-191			_				1	1	n Sprinkler Panel - 1 ea	
CTS.23.31.846	CTS PL 07 - Womens Restroom: Instal - HVAC: Diffusers & Griles	1 22-Jan-20	22-Jan-20	-220			<b>V</b>	+	i			/AC: Diffusers & Gril	· •	
CTS.23.31.850	CTS PL 08 - Mens Restroom: Install - HVAC Diffusers & Grilles	1 29-Jan-20	29-Jan-20	-226				. –				C Diffusers & Grilles		
CTS.22.40.530	CTS PL 07 - Womens Restroom: Set & Hook up - Sink & Cabinet	2 22-Oct-18 A	31-Jan-20	-220				_				ook up - Sink & Cab		
CTS.22.40.532	CTS PL 07 - Womens Restroom: Set & Hook up - Water Closet	1 25-Oct-18 A	03-Feb-20	-220								look up - Water Clo		
CTS.22.40.535	CTS PL 08 - Mens Restroom: Set & Hook up - Sink & Cabinet	2 22-Oct-18 A		-226				-				ok up - Sink & Cabir		
CTS.22.40.537	CTS PL 08 - Mens Restroom: Set & Hook up - Water Closet	1 22-Oct-18 A	10-Feb-20	-226	an			+	<del></del>		<del>i</del>	ook up - Water Close		
CTS.22.40.534	CTS PL 08 - Mens Restroom: Set & Hook up - Urinal	1 22-Oct-18 A	11-Feb-20	-226		-				- Mens Restroom				
Under Platform Level		266 05-Mar-18 A		-190					15_PL 00			ook up - Onnai		
Misc Metal		154 27-May-19 A		-203					10		1			
Electrical			09-Mar-20	-207							1	1		
Electrical - Transporta	ajon	71 07-Oct-19 A		-221										
Platform Level		71 07-Oct-19 A		-221							1			
CTS.34.21.125	CTS Station Platform: Install - Traction Power PS07 @ SB Track - Sector 3	3 31-Oct-19	04-Nov-19	-193			CTS Statio	Diatform: Inst	tall Tracti	on Power PS07 @		Sector 2		
CTS.34.21.183	CTS PL Station Platform: Install - Traction Power Box PS02 @ SB Track - Sector 2	3 01-Nov-19	06-Nov-19	-195	0							SB Track - Sector 2		
CTS.34.21.122	CTS PL Station Platform: Install - Traction Power Box PSO1 @ SB Track - Sector 2	3 01-Nov-19	06-Nov-19	-200	٥		_					SB Track - Sector 2		
CTS.34.21.122	CTS Station Platform: Install - Traction Power PS06 @ NB Track - Sector 1	4 01-Nov-19	07-Nov-19	-196			<u></u>							
CTS.34.21.203	CTS Station Platform: Install - Traction Power PS08 @ SB Track - Sector 3	3 05-Nov-19	07-Nov-19	-190						ion Power PS06 (	-			
							_			ion Power PS08	- ,	1		
CTS.34.21.128	CTS_Station Platform: Install - Traction Power PS05 @ SB Track - Sector 1	5 01-Nov-19	08-Nov-19	-202						tion Power PS05	-			
CTS.34.21.115	CTS_PL 15 - Traction Power Rm: Install - Ceiling Mounted Pull Box #2	4 06-Nov-19	12-Nov-19	-189	•					nstall - Ceiling Mo				
CTS.34.21.116	CTS_PL 15 - Traction Power Rm: Install - Ceiling Mounted Pull Box #1	4 06-Nov-19	12-Nov-19	-227				+		nstall - Ceiling Mo				
CTS.34.21.133	CTS_PL 15 - Traction Power Rm: Install - Auxiliary Panel K02	5 21-Oct-19 A	19-Nov-19	-197	•		_			Install - Auxiliary				
CTS.34.21.143	CTS_PL 15 - Traction Power Rm: Install - Annuciator Panel K01	5 21-Oct-19 A	19-Nov-19	-197						Install - Annuciat		1		
CTS.34.21.153	CTS_PL 15 - Traction Power Rm: Install - Supervisory Panel SV01	5 21-Oct-19 A	19-Nov-19	-197						Install - Supervise				
CTS.34.21.112	CTS_PL 15 - Traction Power Rm: Install - Positive Feeder Cable Tray & Conduit To PB01 & PB02	5 13-Nov-19	19-Nov-19	-194								le Tray & Conduit To	PB01 & PB02	
CTS.34.21.114	CTS_PL 15 - Traction Power Rm: Install - Negative Feeder Cable Tray	5 13-Nov-19	19-Nov-19	-195			CTS_PL	15 - Traction Po	ower Rm;	Install - Negative	Feeder Ca	able Tray		
CTS.34.21.163	CTS_PL 15 - Traction Power Rm: Install - Supervisory Control Cable Tray	5 20-Nov-19	26-Nov-19	-197			CTS_F	L 15 - Traction	Power Rn	n: Install - Superv	isory Contr	ol Cable Tray		
CTS.34.21.120	CTS_PL 15 - Traction Power Rm: Set & Assemble - DC Switchgear	15 21-Oct-19 A	05-Dec-19	-231	_		CTS	PL 15 - Tractic	on Power	Rm: Set & Assem	nble - DC S	witchgear		
CTS.34.22.270	CTS_PL 15 - Traction Power Rm: Pull - Traction Power Cables To PB02 To (PS01 & PS02)	2 06-Dec-19	09-Dec-19	-204			СТ	S PL 15 - Tracti	tion Powe	r Rm: Pull - Tractio	on Power C	ables To PB02 To	(PS01 & PS02)	
CTS.34.21.113	CTS_PL 15 - Traction Power Rm: Install - DC Control Cable Tray	5 10-Dec-19	16-Dec-19	-211		-	Ξ (	TS PL 15 - Tra	action Pow	ver Rm: Install - D	C Control C	Cable Tray	, ,	
CTS.34.22.121	CTS_PL 15 - Traction Power Rm: Pull - Traction Power Cables To PB01 To (PS03 & PS04)	2 17-Dec-19	18-Dec-19	-211			I,	TS PL 15 - Tra	action Pov	wer Rm: Pull - Trad	ction Powe	r Cables To PB01 To	o (PS03 & PS04)	
CTS.34.21.925	CTS PL 15 - Traction Power Rm: Pull & Terminate - Supervisory Control Cable	15 27-Nov-19	19-Dec-19	-197		· · · · · · · · ·		+				upervisory Control C		
CTS.34.21.119	CTS PL 15 - Traction Power Rm: Set & Assemble - AC Switchgear	15 07-Oct-19 A	27-Dec-19	-231						Power Rm: Set & A	1			
CTS.34.21.223	CTS PL 15 - Traction Power Rm: Install Conduit Between AC & DC Switchgear	2 30-Dec-19	31-Dec-19	-216			-		1		1	etween AC & DC S	witchgear	
CTS.34.21.213	CTS PL 15 - Traction Power Rm: Terminations - DC Switchgear	10 19-Dec-19	02-Jan-20	-211				<u> </u>		Power Rm: Termi	i i		linengeen	
CTS.34.21.233	CTS PL 15 - Traction Power Rm: Pull & Terminate Power Cable Between AC & DC Switchgear	2 01-Jan-20	02-Jan-20	-216				. –				-	en AC & DC Switchgear	
CTS.34.21.127	CTS PL 15 - Traction Power Rm: Install - AC Control Cable Tray	5 30-Dec-19	03-Jan-20	-231				<u>+</u> <del>-</del>		Power Rm: Insta	<del>-</del>			
CTS.34.21.243	CTS PL 15 - Traction Power Rm: Pull & Terminate AC Control Cable	14 06-Jan-20	23-Jan-20	-231							1	ninate AC Control Ca	blo	
Architectual Finishes		257 25-Feb-19 A		-198		:				action Power Rm. I				
Conveyances		108 31-May-19 A		179							1			
Startup & Testing		30 04-Mar-20		-226		<u> </u>			:		1			
• •			14-Apr-20									4		
No 13-Disp Construction YBM Stat	tion P 1255	1705 22-Apr-14 A		63	I						d	-		
			23-Jul-20	64							1			
Preconstruction		15 27-Aug-18 A		-123				<b></b>			1			
Concrete/Shotcrete		517 12-Dec-17 A		-172							1			
Electrical		226 04-Mar-19 A	14-Jan-20	-208	0 0			• •						
		SFMT	A Central Sub	oway Proie										
			ster Project		-					Dequi	irad Davar	ue Serive Date 26-	Dec-18	

D Activity Name	Original Start	Finish	Total						2020			20
	Duration		Float	Q3		Q4	Q1	Q2		Q3	Q4	(
lectrical - Transportation	160 28-May-19 A	24-Dec-19	-193					1				
Platform Level	14 05-Dec-19	24-Dec-19	-187					5 5 5	1			
Under Platform Level	150 28-May-19 A	18-Dec-19	-201					8	1			
YBM.34.21.1095 YBM_IV 302 - Traction Power Rm: Set & Assemble - DC Switchgear	15 03-Jun-19 A	12-Nov-19	-212		1	YBM_IV 30	2 - Traction Power Rn	: Set & Assembl	e - DC Świtc	hgear	, , ,	
YBM.34.21.1185 YBM_IV 302 - Traction Power Rm: Install - AC Control Cable Tray	5 05-Nov-19	12-Nov-19	-197			YBM_IV 30	2 - Traction Power Rn	: Insta <b>l</b> - AC Cor	ntrol Cable Ti	iay	1 1 1	
YBM.34.21.1085 YBM_IV 302 - Traction Power Rm: Instal - Supervisory Panel SV01	5 28-May-19 A	12-Nov-19	-201			YBM_IV 30	2 - Traction Power Rn	: Insta <b>l</b> - Superv	isory Panel \$	SV01	1	
YBM.34.21.1175 YBM_IV 302 - Traction Power Rm: Instal Conduit Between AC & DC Switchgear	2 13-Nov-19	14-Nov-19	-186			YBM_IV 30	2 - Traction Power Rr	n: Instal Conduit	Between AC	C & DC Switchgea	ar	
YBM.34.21.1195 YBM_IV 302 - Traction Power Rm: Pul & Terminate Power Cable Between AC & DC Switchgear	2 15-Nov-19	18-Nov-19	-186	0			02 - Traction Power R	m: Pu <b>l</b> & Termina	ite Power Ca	able Between AC	& DC Switchgear	
YBM.34.21.1145 YBM_IV 302 - Traction Power Rm: Instal - DC Control Cable Tray	5 13-Nov-19	19-Nov-19	-192				02 - Traction Power F	m: Instal - DC C	ontrol Cable	Tray		
YBM.34.21.1125 YBM_IV 302 - Traction Power Rm: Instal - Negative Feeder Cable Tray	5 19-Nov-19	25-Nov-19	-196			YBM_IV	302 - Traction Power	Rm: Insta <b>l</b> - Neg	ative Feede	r Cable Tray	- 	
YBM.34.21.1105 YBM_IV 302 - Traction Power Rm: Instal - Supervisory Control Cable Tray	4 20-Nov-19	25-Nov-19	-206			YBM_IV	302 - Traction Power	Rm: Install - Sup	ervisory Cor	ntrol Cable Tray	· · · · · · · · · · · · · · · · · · ·	
YBM.34.22.0330 YBM_IV 302 - Traction Power Rm: Pull - Traction Power Cables Pullbox B-01 To PS03	2 25-Nov-19	26-Nov-19	-199	_	_	_	302 - Traction Power				1 To PS03	
YBM.34.21.1165 YBM_IV 302 - Traction Power Rm: Terminations - DC Switchgear	10 13-Nov-19	26-Nov-19	-187				302 - Traction Power	1				
YBM.34.21.1235 YBM_IV 302 - Traction Power Rm: Pull Wire - DC Control	5 20-Nov-19	26-Nov-19	-192		_	—	302 - Traction Power			5		
YBM.34.22.0340 YBM IV 302 - Traction Power Rm: Pull - Traction Power Cables Pullbox B02 To PS05	2 27-Nov-19	02-Dec-19	-199	-		_	V 302 - Traction Pow	1		Cables Pullbox B(	D2 To PS05	
YBM.34.22.0360 YBM IV 302 - Traction Power Rm: Pull - Traction Power Cables Pullbox B-01 To PS06	2 03-Dec-19	04-Dec-19	-199				IV 302 - Traction Pow	÷				
YBM.34.21.1255 YBM IV 302 - Traction Power Rm: Pull Cable - Negative Feeder	5 26-Nov-19	04-Dec-19	-196				IV 302 - Traction Pow					
YBM.34.21.1205 YBM IV 302 - Traction Power Rm: Pul & Terminate AC Control Cable	15 13-Nov-19	05-Dec-19	-197	1			IV 302 - Traction Pov		-,		1	
YBM.34.21.1245 YBM IV 302 - Traction Power Rm: Terminate - DC Control	5 27-Nov-19	05-Dec-19	-192		:		IV 302 - Traction Pov				1 1 1	
YBM.34.22.0370 YBM IV 302 - Traction Power Rm: Pull - Traction Power Cables PS06 to PS02	2 05-Dec-19	06-Dec-19	-199		<b>中</b>		IV 302 - Traction Pov	1			602	
YBM.34.22.0380 YBM IV 302 - Traction Power Rm: Pull - Traction Power Cables Pullbox B02 To PS01	2 00 Dec 19	10-Dec-19	-199		<mark>.</mark>		IV 302 - Traction Po	*				
YBM.34.21.1265 YBM IV 302 - Traction Power Rm: Terminations - Negative Feeder (By 1256)	5 05-Dec-19	11-Dec-19	-196		•	_	_1V 302 - Traction Po 1_IV 302 - Traction Po					
YBM.34.22.0390     YBM IV 302 - Traction Power Rm: Pull - Traction Power Cables PS01 to PS04	2 11-Dec-19	12-Dec-19	-190				-	1		· •	1	
		12-Dec-19 18-Dec-19			D		1_IV 302 - Traction Po					
	15 26-Nov-19		-206 -206				M_IV 302 - Traction	Power Rm: Pull&	Ierminate -	Supervisory Cont	rol Cable	
	303 20-Aug-18 A				<u> </u>				·			
tartup & Testing	40 29-Jan-20	24-Mar-20	-211		;			1	1	_	1 1 1	
lo 13-Disp	1598 10-Jul-14 A	23-Jul-20	64			n		- 	1	_		
onstruction STS P-1256	1687 13-Jan-14 A		64			_		1	1			
Preconstruction	15 27-Aug-18 A		-120						, , ,			
Concrete/Shotcrete	5 29-Oct-19	04-Nov-19	-159						·		, , , ,	
unnel Concrete	412 22-Jan-18 A		-200					5 5 5	1		1 1 1	
Platform Level STS.21.12.410 STS Install NB Tunnel Walkway Deluge Piping - Tunnel Portal	412 22-Jan-18 A 3 27-May-19 A		-200 -182		<u> </u>		T					
						_	Tunnel Walkway Delu					
STS.03.30.137S STS_F/R/P SB Tunnel Walkway 2nd Lift & Wire Duct Union Square to China Town 2,422 LF	10 07-May-19 A		-183		<u> </u>	_	Tunnel Walkway 2nd	1			- 1	
STS.21.12.330 STS_Install SB Tunnel Walkway Deluge Piping - Moscone to Union Square - 1,950 LF	7 02-Aug-18 A		-180		·····		Tunnel Walkway Del				LF	
STS.21.12.400 STS_Install NB Tunnel Walkway Deluge Piping - Chinatown Station to North Limit	3 26-Aug-19 A		-166	٥		_	Tunnel Walkway Del	0 1 0	atown Statio	n to North Limit		
STS.22.15.530 STS_Install Ground Hydrants 4th/Brannan Station	3 22-Jan-18 A	30-Oct-19	-126			_	ound Hydrants 4th/Bra	1	1		1 1 1	
STS.21.12.350 STS_Install SB Tunnel Walkway Deluge Piping - Chinatown Station to North Limit	3 28-Oct-19	30-Oct-19	-170	0		-	Tunnel Walkway Del			on to North Limit	1	
STS.05.52.180 STS_Install Handrails - Chinatown Station / Tunnel Interface	3 28-Oct-19	30-Oct-19	-164	0		_	ndrails - Chinatown St	1	1			
STS.05.52.190 STS_Install Handrails - Chinatown Crossover / Tunnel Interface	3 28-Oct-19	30-Oct-19	-164	<u> </u>			ndrails - Chinatown (	+				
STS.05.52.0130 STS_Install NB Tunnel Walkway Handrails - Chinatown Station to North Limit	3 28-Oct-19	30-Oct-19	-164	0		STS_Install NE	Tunne Walkway Har	drails - Chinatow	n Station to	North Limit		
STS.05.52.0170 STS_Install SB Tunnel Walkway Handrails - Chinatown Station to North Limit	3 28-Oct-19	30-Oct-19	-164	0		_	Tunne Walkway Har					
STS.07.80.0220 STS_Install NB Tunnel Walkway ARS Fire Blanket - Tunnel Portal	3 28-Oct-19	31-Oct-19	-182	•		STS_Install N	3 Tunnel Walkway AR	S Fire Blanket - T	unnel Portal	I	1 1 1	
STS.07.80.0210 STS_Install NB Tunnel Walkway ARS Fire Blanket - Chinatown Station to North Limit	3 29-Oct-19	01-Nov-19	-166			STS_Install N	3 Tunnel Walkway AR	\$ Fire Blanket - C	hinatown St	ation to North Lin	nit	
STS.05.52.0135 STS_Install NB Tunnel Walkway Handrails - Tunnel Portal NB	5 28-Oct-19	01-Nov-19	-166			STS_Install N	3 Tunne I Walkway Ha	ndrails - Tunnel F	Portal NB		1 1 	
STS.21.12.320 STS_Install SB Tunnel Walkway Deluge Piping - Union Square to China Town 2,422 LF	8 30-Jul-19 A	04-Nov-19	-178			STS_Install	B Tunnel Walkway De	luge Piping - Unic	on Square to	o China Town 2,4	22 LF	
STS.07.80.0260 STS_Install SB Tunnel Walkway ARS Fire Blanket - Chinatown Station to North Limit	3 31-Oct-19	04-Nov-19	-170	•	- <b>-</b> -	STS_Install	B Tunnel Walkway Al	S Fire Blanket - 0	Chinatown S	station to North Li	mit	
STS.22.16.590 STS_Install SB Tunnel Walkway ARS Fire Blanket Metal Cover - Tunnel Portal	3 26-Sep-19 A	05-Nov-19	-182			STS_Install	B Tunnel Walkway A	S Fire Blanket M	letal Cover	-Tunnel Portal		
STS.05.52.0120 STS_Install NB Tunnel Walkway Handrails - Portal to Moscone 1,300 LF	7 28-Oct-19	05-Nov-19	-168				B Tunnel Walkway H	1			• 1 1	
STS.07.80.0200 STS_Install NB Tunnel Walkway ARS Fire Blanket - Portal to Moscone 1,300 LF	5 31-Oct-19	07-Nov-19	-169				NB Tunnel Walkway A	1	1		-	
I	CENT	A Central Sub	way Droin	ct								

SFMTA Central Subway Project	
Master Project Schedule	Require
One Month Back & Remaining Work - October 2019 Update	

D	Activity Name	Original Start	Finish	Total			2020
		Duration		Float	Q3	Q4	Q1 Q2 Q3 Q4
STS.07.80.0240	STS_Install SB Tunne Walkway ARS Fire Blanket - Moscone to Union Square - 1,950 LF	7 29-Oct-19	07-Nov-19	-180		STS Install	SB Tunnel Walkway ARS Fire Blanket - Moscone to Union Square - 1,950 LF
STS.05.52.0150	STS_Install SB Tunne Walkway Handrails - Moscone to Union Square - 1,950 LF	10 28-Oct-19	08-Nov-19	-171			II SB Tunne Walkway Handrails - Moscone to Union Square - 1,950 LF
STS.05.52.0100	STS_Install_NB Tunne I Walkway Handrails - Union Square to China Town 2,422 LF	12 28-Oct-19	13-Nov-19	-173			all NB Tunne Walkway Handrails - Union Square to China Town 2,422 LF
STS.05.52.0140	STS_Install_SB Tunne Walkway Handrails - Union Square to China Town 2,422 LF	12 29-Oct-19	14-Nov-19	-174			all SB Tunnel Walkway Handrails - Union Square to China Town 2,422 LF
STS.21.12.360	STS Install SB Tunnel Walkway Deluge Piping - Tunnel Portal	3 26-Apr-18 A	15-Nov-19	-198			all SB Tunne Walkway Deluge Piping - Tunnel Portal
STS.07.80.0230	STS Install SB Tunnel Walkway ARS Fire Blanket - Union Square to China Town 2,422 LF	8 04-Nov-19	15-Nov-19	-178		<mark>.</mark> <u></u>	all SB Tunnel Walkway ARS Fire Blanket - Union Square to China Town 2,422 LF
STS.05.52.260	STS Install "In-Between" Car Barrier - 4th/Brannan Station	10 05-Nov-19	19-Nov-19	-139			stall "In-Between" Car Barrier - 4th/Brannan Station
STS.07.80.0270	STS Install SB Tunnel Walkway ARS Fire Blanket - Tunnel Portal	3 15-Nov-19	20-Nov-19	-198	1		stall SB Tunnel Walkway ARS Fire Blanket - Tunnel Portal
STS.05.52.200	STS Install Handrails - Union Square Station / Tunnel Interface	3 19-Nov-19	21-Nov-19	-179			stall Handrails - Union Square Station / Tunnel Interface
STS.05.52.210	STS Install Handrails - Moscone Station / Tunnel Interface	3 19-Nov-19	21-Nov-19	-179			stall Handrails - Moscone Station / Tunnel Interface
STS.05.52.0180	STS Install SB Tunnel Walkway Handrails - Tunnel Portal SB	5 15-Nov-19	21-Nov-19	-186	· · · · · · · · · · · · · · · · · · ·	· · · · <mark>·</mark> · · · · <u>· ·</u> · · · · · · · <del>· ·</del> · ·	stall SB Tunnel Walkway Handrails - Tunnel Portal SB
STS.07.80.0250	STS Install SB Tunnel Walkway ARS Fire Blanket - Portal to Moscone 1,300 LF	5 20-Nov-19	27-Nov-19	-198			Install SB Tunnel Walkway ARS Fire Blanket - Portal to Moscone 1,300 LF
STS.07.80.0190	STS Install NB Tunnel Walkway ARS Fire Blanket - Moscone to Union Square - 1,950 LF	7 19-Nov-19	27-Nov-19	-183			Install NB Tunnel Walkway ARS Fire Blanket - Moscone to Union Square - 1,950 LF
STS.21.12.370	STS Install NB Tunnel Walkway Deluge Piping - Union Square to China Town 2,422 LF	8 26-Apr-19 A	03-Dec-19	-193			Install NB Tunnel Walkway Deluge Piping - Union Square to China Town 2,422 LF
STS.05.52.0110	STS Install NB Tunnel Walkway Handrails - Moscone to Union Square - 1,950 LF	10 19-Nov-19	04-Dec-19	-186	1		Install NB Tunnel Walkway Handrails - Moscone to Union Square - 1,950 LF
STS.05.52.0160	STS Install SB Tunnel Walkway Handrails - Portal to Moscone 1,300 LF	7 22-Nov-19	04-Dec-19 04-Dec-19	-186		<mark>.</mark> <u></u>	<del>-</del>
STS.05.50.530	STS Install Sump Pumps Cover & Ladder - Passage #5	3 17-Jul-18 A	04-Dec-19 06-Dec-19	-188	<b>.</b>		Install SB Tunnel Walkway Handrails - Portal to Moscone 1,300 LF
STS.07.80.0180	STS_Install_Sump rumps cover & Ladder - rassage #5	8 04-Dec-19	13-Dec-19	-193	1		Install Sump Pumps Cover & Ladder - Passage #5
	STS_Install_NB_Tunnel Walkway ARS Fire Blanket Action Square to Unita Town 2,422 LP						TS_Install NB Tunnel Walkway ARS Fire Blanket - Union Square to China Town 2,422 LF
STS.22.16.580		7 06-Dec-19	17-Dec-19	-198			TS_Install_SB Tunnel Walkway ARS Fire Blanket Metal Cover - Moscone to Union Square - 1,950 LF
STS.22.16.610	STS_Install SB Tunnel Walkway ARS Fire Blanket Metal Cover - Chinatown Station to North Limit	3 03-Oct-19 A	20-Dec-19	-198		· · · · · · · · · · · · · · · · · · ·	\$TS_Install SB Tunne Walkway ARS Fire Blanket Metal Cover - Chinatown Station to North Limit
STS.22.14.520	STS_Install Sump Pumps Cross Passage #5	3 23-Dec-19	26-Dec-19	-201	1	•	STS_Install Sump Pumps Cross Passage #5
STS.09.30.230	STS_Install Accent Tiles - 4th/Brannan Station	10 07-Jan-20	20-Jan-20	-200	1		STS_Install Accent Tiles - 4th/Brannan Station
STS.05.52.220	STS_Install Handrails & Gates - 4th/Brannan Station	10 20-Jan-20	31-Jan-20	-189	1		STS_Install Handrails & Gates - 4th/Brannan Station
STS.09.30.250	STS_Install Directional Tiles - 4th/Brannan Station	10 21-Jan-20	03-Feb-20	-200	_		STS_Install Directional Tiles - 4th/Brannan Station
STS.09.62.240	STS_Install Tactile Warning Strip - 4th/Brannan Station	10 07-Oct-19 A	17-Feb-20	-200			STS_Install Tactile Warning Strip - 4th/Brannan Station
Structural Steel		15 03-Sep-18 A		-193			
Electrical		108 12-Aug-19 A		-198			
Electrical - Transport	tation	21 28-Oct-19	25-Nov-19	-195			
Trac kwork		556 19-Jun-17 A	17-Dec-19	221	1		
Platform Level		556 19-Jun-17 A	17-Dec-19	221		<u>.</u>	
STS.32.13.870	STS_R/F/P Phase 2 4th Street 12" Base Slab -At Brannan St Intersection	10 19-Jun-17 A			1		e 2 4th Street 12" Base Slab - At Brannan St Intersection
STS.32.13.1540	STS_R/F/P Phase 1 4th Street Sidewalks - At Bryant St Intersection	5 22-Aug-17 A		-126		· ·	hase 1 4th Street Sidewalks - At Bryant St Intersection
STS.34.11.0530	STS_Install: Trackwork - Through Brannan St Intersection	5 28-Oct-19	01-Nov-19	-189	•		Trackwork - Through Brannan St Intersection
STS.34.11.0575	STS_ F/R/P Trackway Pavement - King To Townsend St	5 08-Feb-19 A	04-Nov-19	-175		STS_ F/R/F	P Trackway Pavement - King To Townsend St
STS.34.11.0600	STS_ F/R/P Trackway Pavement - Bluxome St To Brannan	5 10-Jun-19 A	07-Nov-19	-175		STS_ F/R/I	P Trackway Pavement - Bluxome St To Brannan
STS.32.13.1510	STS_R/F/P Phase 1 4th Street Curbs & Gutters - At Bryant St Intersection	5 18-Aug-17 A	14-Nov-19	-152			P Phase 1 4th Street Curbs & Gutters - At Bryant St Intersection
STS.34.11.0610	STS_ F/R/P Trackway Pavement - Through Brannan St Intersection	5 07-Nov-19	15-Nov-19	-175	•	STS_ F/I	R/P Trackway Pavement - Through Brannan St Intersection
STS.32.13.1330	STS_R/F/P Phase 1 4th Street 2" A/C Wearing Surface - At Brannan St Intersection	1 22-Jan-18 A	15-Nov-19	-138	<u>:</u>	STS_R/F	P Phase 1 4th Street 2"A/C Wearing Surface - At Brannan St Intersection
STS.34.11.0640	STS_ F/R/P Trackway Pavement - Freelon St To Bryant St	5 10-Jun-19 A	15-Nov-19	-175		STS_ F/I	R/P Trackway Pavement - Freelon St To Bryant St
STS.34.11.0260	STS_ Prepare Trackway Subgrade - Through Brannan St Intersection	5 27-Nov-19	05-Dec-19	220		STS	Prepare Trackway Subgrade - Through Brannan St Intersection
STS.34.11.0440	STS_ F/R/P Trackway Slab - Bluxome St To Brannan	10 14-Dec-17 A	10-Dec-19	220		ST	\$_ F/R/P Trackway Slab - Bluxome St To Brannan
STS.32.13.960	STS_R/F/P Phase 2 4th Street 2" A/C Wearing Surface - At Brannan St Intersection	1 20-Jun-17 A	10-Dec-19	-152			S_R/F/P Phase 2 4th Street 2"A/C Wearing Surface - At Brannan St Intersection
STS.34.11.0450	STS_ F/R/P Trackway Slab - Through Brannan St Intersection	5 11-Dec-19	17-Dec-19	220		<b></b>	TS F/R/P Trackway Slab - Through Brannan St Intersection
No 13-Disp		1687 13-Jan-14 A	23-Jul-20	64			
Inallocated Cont		440 28-Oct-19	29-Jul-21	-293	1		

SFMTA Central Subway Project	
Master Project Schedule	Requir
One Month Back & Remaining Work - October 2019 Update	



# Appendix C

# PROJECT SCOPE AND FUNDING OVERVIEW

## **Project Overview**

The Central Subway Project will construct a modern, efficient light-rail line that will improve public transit in San Francisco. This new 1.7-mile extension of Muni's T Third Line will provide direct connections to major retail, sporting and cultural venues while efficiently transporting people to jobs, educational opportunities and other amenities throughout the city.

The Central Subway Project is Phase 2 of the San Francisco Municipal Transportation Agency's (SFMTA) Third Street Light Rail Transit Project. Phase 1 of the project constructed a 5.1-mile light -rail line along the densely populated 3rd Street corridor. It began revenue service in April 2007, restoring light-rail service to a high transit-ridership area of San Francisco for the first time in 50 years.

The Central Subway Project will extend the T Third Line from the 4th Street Caltrain Station to Chinatown, providing a direct, rapid transit link from the Bayshore and Mission Bay areas to So-Ma, Union Square and downtown.

Four new stations will be built along the 1.7-mile project alignment—an above-ground station at 4<sup>th</sup> and Brannan streets and three underground stations at Moscone Center, Union Square and Chinatown.

The Central Subway will run through the burgeoning technology and digital-media hub in SoMa, where dozens of companies have taken up residence along the 4th Street corridor. Increased



## Project Overview - continued

transit options will attract new employers – the Central Subway makes travel more convenient throughout the corridor and improves connections to downtown, local and regional rail and the Muni bus system.

The Central Subway Project will contribute to San Francisco's economic competitiveness and help secure the city's status of a regional, national and global hub. It will provide a pollution-free transit option that will reduce the environmental impact of transportation in the city, save natural resources, reduce traffic congestion and improve public transit for thousands of San Franciscans.

## **Funding Overview**

The Central Subway Project is funded by the federal government, the State of California, the Metropolitan Transportation Commission, the San Francisco County Transportation Authority (SFCTA) and the City and County of San Francisco.

The majority of funding for the Central Subway Project is expected to be provided by the Federal Transit Administration's (FTA) New Starts program, with a total commitment over the life of the project of \$942.2 million. To date, \$41 million in Department of Transportation Congestion Mitigation and Air Quality Improvement Program funds have been committed and expended.

With the addition in the December 2013 MPR of work to relocate the retrieval site for two tunnel boring machines (TBMs), the SFMTA's baseline budget for the Central Subway Project is \$1.588 billion. In total, about half of the Third Street Light Rail Transit Project's funding is from federal sources, with the remaining half from state and local sources. This is in line with the expectations of the FTA for New Starts-financed programs.

The table below summarizes the local, state and federal fund sources for both phases of the T Third Line including with the addition of the retrieval shaft to the Phase 2 totals.

	T Third (Phase 1)	Central Subway (Phase 2 + Retrieval Shaft Relocation)	Total (Phase 1 + Phase 2 + Retrieval Shaft Relocation)	Percentage of Total	
Federal	\$123.380	\$983.225	\$1,106.605	49.5%	
State	\$160.700	\$471.100	\$631.800	28.2%	
Local	\$364.380	\$133.675	\$498.055	22.3%	
Total	\$648.460	\$1,588.000	\$2,236.460	100.0%	

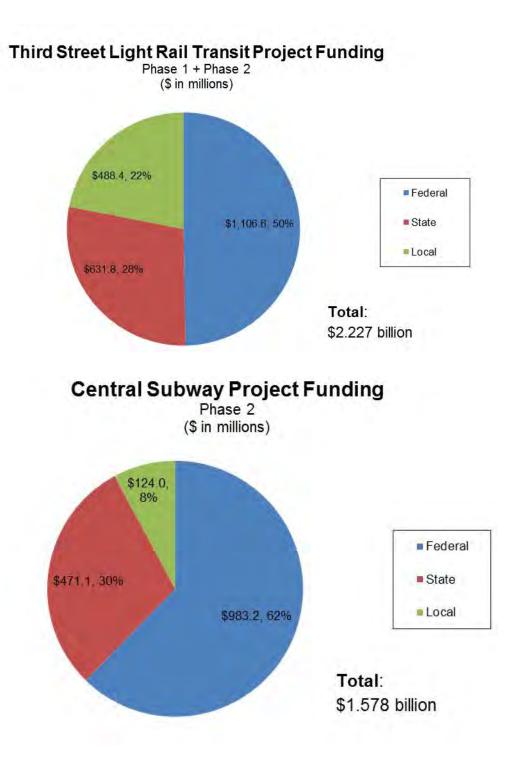
All amounts in millions of dollars

The six charts that follow summarize use of fund sources by phase and with the addition of the retrieval shaft relocation additional budget and funding:

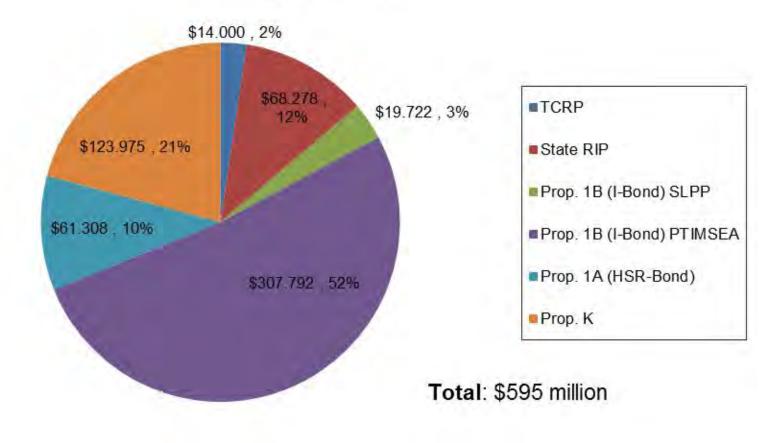
• Phase 1 + Phase 2 of the T Third Line federal, state and local funding percentages previous to the addition of the retrieval shaft relocation budget and funding in December 2013.

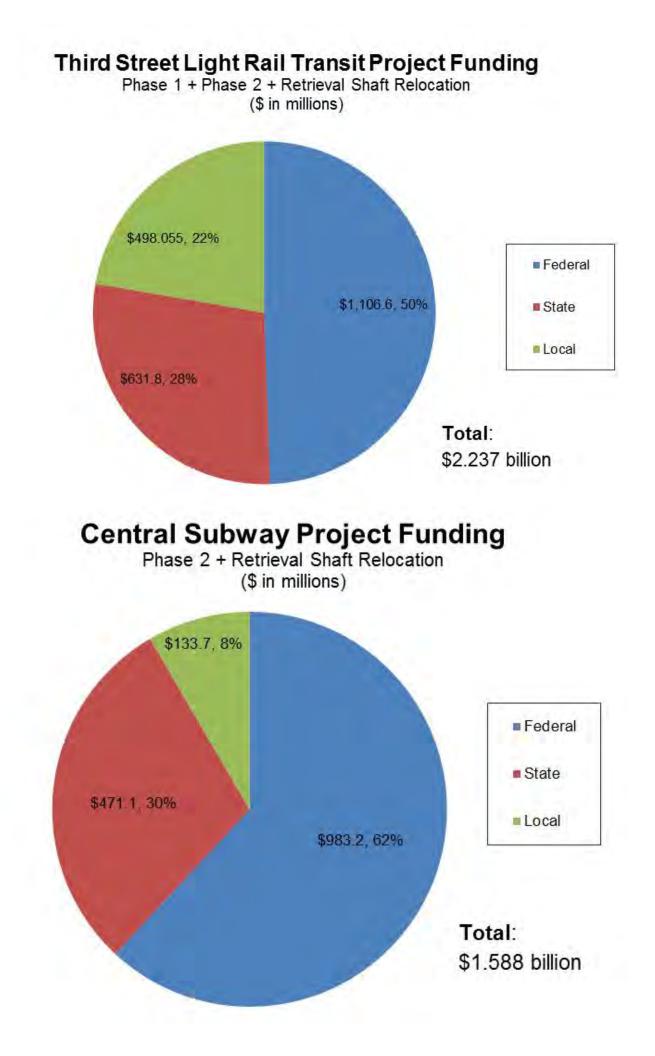
# Funding Overview - continued

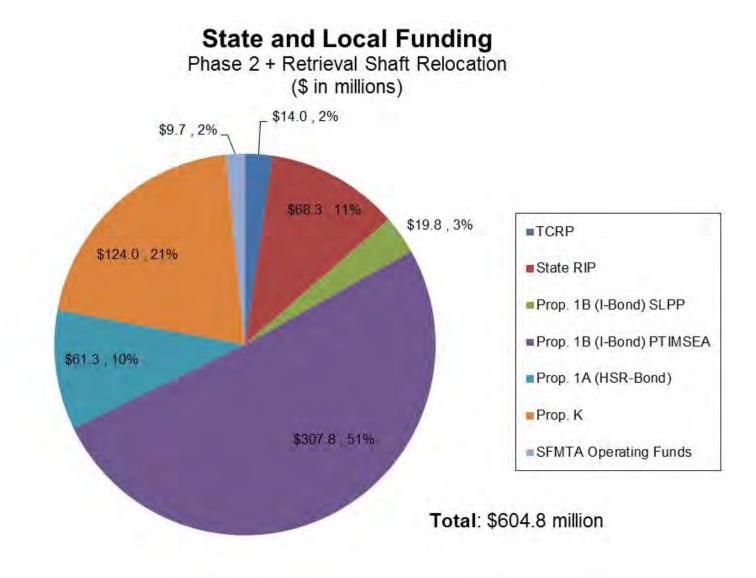
- Phase 2 Central Subway Project only total funding source percentages previous to the addition of the retrieval shaft relocation budget and funding.
- Phase 2 Central Subway Project only detail of the six State and Local funding sources previous to the addition of the retrieval shaft relocation.
- The next three charts that follow are the above three data sets above with the retrieval shaft relocation budget and funding added to the overall presentation.



State and Local Funding Phase 2 (\$ in millions)









# Appendix D

## **COMPLETED CONTRACTS**

# **Moscone Station and Portal Utility Relocation**

## Contract 1250

Contractor: Synergy Project Management, Inc.

Budget/Expenditures				
Category	Amount			
Original Budget	\$11,227,316			
Expenditures Final	\$11,968,150			
Utility Reimbursements	(\$2,275,419)			
Final Program Cost	\$9,692,731			
Budget Impact (Underrun)	(\$1,534,585)			

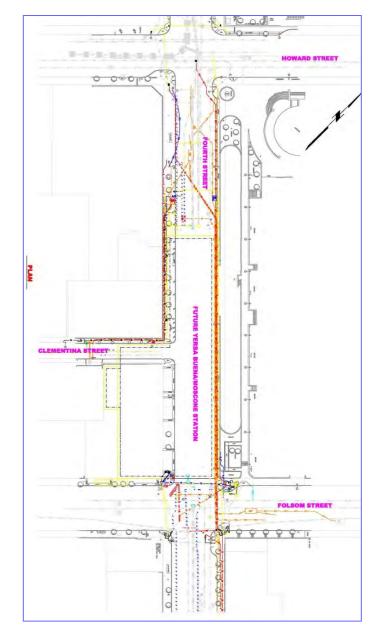
Contract Details				
Contract Awarded: No	ovember 17, 2009			
Notice to Proceed:	January 4, 2010			
Substantial Completion:	June 23, 2011			
Contract Award Value:	\$ 9,273,939			
Modifications Final :	\$ 2,694,211			
Final Contract Value:	\$11,968,150			

## Status

- Work complete
- Project closeout administration and documentation
- Final Completion Date: June 23, 2011

## Description

This project relocates utilities within the footprint of the proposed Yerba Buena/Moscone Station and the 4th Street Portal where the tunnel boring machines will descend underground. Also included is installation of building protections and monitoring of buildings adjacent to utility trenches.



# **Union Square/Market Street Station Utility Relocation**

### Contract 1251

Contractor: Synergy Project Management, Inc.

Budget/Expenditures				
Category	Amount			
Original Budget	\$22,199,847			
Expenditures Final	\$20,669,081			
Utility Reimbursements	(7,413,510)			
Final Program Costs	\$13,176,169			
Budget Impact (Underrun)	(\$9,023,678)			


Contract Details	
Contract Awarded:	December 7, 2010
Notice to Proceed:	January 12, 2011
Substantial Completion:	August 16, 2012
Contract Award Value:	\$16,832,550
Modifications Final:	\$3,836,531
Final Contract Value:	\$20,669,081

## Status

- Final completion on October 15, 2012
- Completed punch list work
- Project Final Acceptance on November 15, 2013
- Completed final construction contract administrative closeout in June 2017

## Description

This project relocates utilities for the Union Square/Market Street Station and temporarily reroutes existing trolley coach lines around the construction.



### Contract 1277 Contractor: MH Construction

## Work Description

Demolish and clear the former Pagoda Theater for use the site to recover the tunnel boring machines when tunnels are completed in 2015. Locate and supply contractor facilities and installations. Obtain permits and approvals and coordinate work with City agencies and utility companies. Furnish and install signs and distribute notices to the local community prior to commencing with construction, cleanup and remove of debris from the site.

- Contract funded by SFMTA Operating funds
- Work was substantially completed September 24, 2013
- Completed administrative closeout in June 2016

Budget/Expenditures			
Category	Amount		
Current Budget	\$648,976		
Expenditures to Date	\$648,976		

Contract Details	
Contract Awarded:	June 12, 2013
Notice to Proceed:	July 15, 2013
Substantial Completion:	Sept. 24, 2013
Contract Award Value:	\$498,995
Modifications to Date:	\$149,981
Current Contract Value:	\$648,976



## Contract 1252 Contractor: Barnard Impregilo Healy Joint Venture

### **Description of Work**

1.5-mile twin bore tunnels from Hwy I-80 to North Beach using two tunnel boring machines (TBMs). Contractor procurement and installation of the TBMs; construction of the TBM launch box and retrieval shaft excavation support; Yerba Buena/Moscone Station and Union Square/Market Street Station end walls; tunnel excavation and installation of precast segmental lining, the 4th Street portal transition to the surface and cross passages. Throughout, settlement monitoring and protection of existing utilities, buildings and BART tunnels.

#### Status

- Final Completion Date: May 15, 2015
- Completed administrative closeout in November 2018

Budget/Expenditures			
Category Amount			
Current Budget	\$239,973,354		
Other Project Budget	\$5,150,000		
Other Offset Credits	\$1,312,101		
Expenditures Final	\$233,511,253		

<b>Contract</b>	Details

Contract Awarded:	June 28, 2011
Notice to Proceed 1:	January 27, 2012
Notice to Proceed 2:	March 14, 2012
Partial NTP 3:	April 12, 2012
Notice to Proceed 3:	October 15, 2012
Substantial Completion:	April 15, 2015
Contract Award Value:	\$233,584,015
Modifications to Date:	\$6,389,339
Final Contract Value:	\$239,973,354





# Appendix E

## **SBE PARTICIPATION**

**Quarterly Report** 

Current Report: July 2019 - September 2019

# central subway

#### Connecting people. Connecting communities.

#### **PROGRAM SUPPORT CONTRACTS – SBE PARTICIPATION**

Appendix E presents the Central Subway Program Small Business Enterprise or SBE goals and the actual SBE participation achieved to date – as of September 30, 2019.<sup>1</sup>

#### CS Program SBE Summary Table for Professional Services and Construction Contracts

The summary compares the dollar value of the Base Contracts, the SBE Contract Goals, the percent and dollar value expended to date and the SBE actual participation to date.

Appendix E - Monthly Progress Report - Reported Quarterly in 2019 CS Program SBE Summary Table for Professional Services and Construction Contracts

				Α	В	С	D	E	F	G
	Contract No.	Contractor	Services/Segment	Contract Amount	SFMTA SBE Contract Goal	Contract Expenditur e to Date (Est)	SBE Actual to Date	SBE Contract \$s <u>= A * B</u>	SBE Amount to Date '= C * D	Contractor's SBE Goal (in Bid)
4	Project Pro	fessional Services	Contracts	millions		millions		millions	millions	
1	149	CS Partnership	Project Management	\$97.72	30%	\$85.75	32.4%	\$29.31	\$27.77	31.4%
2	156	Hill International	Project Controls Task 1	\$17.11	26%	\$10.12	29.3%	\$4.45	\$2.96	26.0%
3	155-1	PB Telemon	Tunnels Design	\$7.94	30%	\$7.90	30.2%	\$2.38	\$2.39	31.6%
4	155-2	CS Design Group	Stations Design	\$47.90	30%	\$43.70	31.6%	\$14.37	\$13.81	36.4%
5	155-3	HNTB, Inc B&C	Systems, Track & Surface Station Design	\$17.23	30%	\$15.99	25.3%	\$5.17	\$4.05	30.0%
	Subtotal Professional Services		\$187.90		\$163.46		\$55.69	\$50.97		
в	Project Co	nstruction Contra	cts	millions		millions		millions	millions	
1	1250	Synergy Inc	Utility Relocation 1	\$11.97	20%	\$11.97	97.2%	\$2.39	\$11.63	96.4%
2	1251	Synergy Inc	Utility Relocation 2	\$20.70	20%	\$20.70	87.4%	\$4.14	\$18.10	94.9%
3	1252	він	Tunnels and Portal - in Construction	\$239.97	6%	239.97	5.8%	\$14.40	\$13.88	6.1%
4	1277	MH Construction	Pagoda Demolition	\$0.65	100%	\$0.65	100.0%	\$0.65	\$0.65	100.0%
5	1300	Tutor-Perini	Stations/Track/Systems - in Construction	878.92	20%	<b>\$777.16</b>	21.6%	\$175.78	\$167.76	25.5%
	Subtotal Construction Contracts		\$1,152.21		\$1,050.45		\$197.36	\$212.01		
	Contract	Contractor	Services/Segment	Base Contract	SFMTA Goal	Expenditur es	SBE Actual	= A * B	= C * D	Bid Goal
				Α	В	С	D	E	F	G

#### SBE Summary Table Notes and Sources:

a) Column A is the base contract amount awarded. Column B is the Agency SBE goal percent for each contract awarded.

The SFMTA SBE Contract Goals are also on the Central Subway web site under the listing of on-going contracts – see "**Closed and Awarded Contracts**" at this link: <u>http://centralsubwaysf.com/content/closed-and-awarded-contracts</u>

 b) Column C shows each contract's current amount expended to date (estimated) including accruals. Column D is the actual SBE percent level of each contract based on payments to date.
 Column E is the expected SBE dollar amount when the contract amount is completed and the SFMTA SBE goal achieved using this calculation: Columns A \* B = Column E, the SBE Expected \$ Amount.

Column F is the actual SBE dollar amount out of the total contract expenditure to date:

Columns C \* D = Column F, the SBE Expended \$ Amount.

The source of the SBE Actual percent to date and dollar amounts are Progress Payment

<sup>&</sup>lt;sup>1</sup> An SBE is a for-profit, small business concern with a three (3) year average gross revenue not exceeding \$14 million or \$12 million, depending on the scope of work to be performed, that is certified under any of the following programs: the State of California's Small Business Program with the Department of General Services ("State Program"), the City and County of San Francisco's LBE Program ("City Program"), or the California Unified Certification Program ("Federal DBE program").

# central cost subway

#### Connecting people. Connecting communities.

Applications and Contractor's monthly submittals that may include the current estimated accruals. The BIH SBE percent is from the contractor's progress payment #40, Form 6.

- c) Column G, the Contractor's SBE Goal in the submitted bid, is background information that is not calculated in the table. The table source of the Contractor's SBE Goals is from the SFMTA Contract Compliance Office. A Contractor's SBE goal in the bid is one source used by SFMTA Contract Compliance to assess and propose the Agency's SBE goal for a contract.
- d) The three constructions contracts shown in **bold type**, **1250**, **1251** and **1277**, with gray background, are completed contracts. Little to no changes will be shown in future reports.
- e) The SBE Hill International Actual to Date SBE participation is 29.3% for the overall SFMTA contract. The Hill International data is for the Central Subway Task 1 portion of the Hill International contract to provide SFMTA Project Controls services and systems.
- f) The SBE SFMTA goal for Contract 1300 Tutor-Perini is 20% SBE with a provision of 50% for trucking.

The 1300 Tutor-Perini SBE percent Actual is based on the SBE data provided in Progress Payment #70, September 2019, SFMTA SBE FORM No. 6.

g) The SBE SFMTA goal for Contract 1277 MH Construction was based on an SBE set-aside.

#### **SBE Participation Details**

The two tables that follow present the Central Subway's professional services and construction contract amounts, expenditures and SBE levels with additional details.

#### Active Professional Services Contracts - SBE Participation Details

	As of:	9/30/2019
Contract:	Project Management and Construction management	
Contract No.	CS-149 Central Subway Partnership*	
Status:	On-going	
	Base Contract Value	\$97,715,988
	Approved Change Orders	-0-
	Current Contract Value	\$97,715,988
	Expended to Date (est.)	85,749,939
	% Expended	87.8%
	SBE SFMTA Goal	30.0%
	SBE Participation	32.4%
		and all a financial and

Contract:	Project Controls Cost and Schedule Support	
Contract No.	CS 156 Hill International Task 1*	
Status:	On-going	
	Base Contract Value	\$17,112,873
	Approved Change Orders	-0-
	Current Contract Value	\$17,112,873
	Expended to Date (est.)	\$10,115,598
	% Expended	59.1%
	SBE SFMTA Goal	26.0%
	SBE Participation	29.3%

Contract:	Design Package 1 for CNs 125	0, 1251 and 1252
Contract:	Tunnels	
Contract No.	CS-155-1 PB / Telemon*	
Status:	Design is completed. Construction support ongoing	
	Base Contract Value	\$5,795,000
	Approved Change Orders (7)	\$2,145,159
	Current Contract Value	\$7,940,159
	Expended to Date (est.)	\$7,904,713
	% Expended	99.6%
	SBE SFMTA Goal	30.0%
	SBE Participation	30.2%

Contract:	Design Package 2 for 1253 UM Stations.	S, 1254 CTS, 1255 YBM
Contract No.	CS-155-2 Central Subway Design Group*	
Status:	Design is completed. Construction support ongoing	
	Base Contract Value	\$39,949,948
	Approved Change Orders (4)	\$7,950,658
	Current Contract Value	\$47,900,606
	Expended to Date (est.)	\$43,696,867
	% Expended	91.2%
	SBE SFMTA Goal	30.0%
	SBE Participation	31.6%

Contract:	DP 3 Systems, Track work, Surface station.	
Contract No.	CS-155-3 HNTB-B&C*	
Status:	Design is completed. Construction support ongoing	
	Base Contract Value	\$16,864,250
	Approved Change Orders (9)	\$368,002
	Current Contract Value	\$17,232,252
	Expended to Date (est.)	15,989,965
	% Expended	92.8%
	SBE SFMTA Goal	30.0%
	SBE Participation	25.3%

\* denotes accrual

# central central

#### Connecting people. Connecting communities.

#### **Active and Completed Construction Contracts - SBE Participation Details**

	-	
	Data as of:	9/30/2019
Contract:	Synergy Inc Utility Relocation	1 YBM & Launch Box
Contract No.	1250	
Status:	Contract is completed and closed out	
	Base Contract Value	\$9,273,939
	Approved Change Orders	\$2,694,211
	Final Contract Value	\$11,968,150
	% Expended	100%
	SBE SFMTA Goal	20%
	SBE Participation To Date	97.2%
	-	-
Contract:	Synergy Inc Utility Relocation	2 UMS
Contract No.	1251	
Status:	us: Contract is completed and closed out	
	Base Contract Value	\$16,832,550
	Approved Change Orders	3,836,531
	Final Contract Value	\$20,699,081
	% Expended	100%
	SBE SFMTA Goal	20.0%
	SBE Participation To Date	87.4%

Contract:	Pagoda Palace Demolition / MH Construction		
Contract No.	1277		

Status: Contract is completed and closed out

1	
Base Contract Value	\$498,995
Approved Change Orders	\$149,981
Final Contract Value	\$648,976
% Expended	100%
SBE SFMTA Goal	100%
SBE Participation To Date	100%

Contract:	Tunnels Barnard/Impregilo/Haley 1252	
Contract No.		
Status:	Contract is completed and closed out	
	Base Contract Value	\$233,584,015
	Approved Change Orders	\$6,389,339
	Current Contract Value	\$239,973,354
	Expended to Date (est.)	\$239,973,354
	% Expended	100%
	SBE SFMTA Goal	6.0%
	SBE Participation To Date	5.8%

Contract:	Stations and Systems / Tutor Perini	
Contract No.	1300	
Status:	On-going	
	Base Contract Value	\$839,676,400
	Approved Change Orders	\$39,244,142
	Current Contract Value	\$878,920,542
	Expended to Date (est.)	\$777,155,930
	% Expended	88.4%
	SBE SFMTA Goal	20.0%
	SBE Participation To Date	21.6%

Photos on the next page:

(top to bottom) September 2019: At Chinatown Station, rebar and utility conduits can be seen being installed as part of construction to build the last section of the platform. Mechanical elements of escalators at south end of the Union Square Market Street Station are being installed. At Yerba Buena/Moscone station, steel has been added indicating the shape of the eventual roof for the station entrance and plaza at 4<sup>th</sup> Street and Clementina Alley. Sections of alternating red and dark gray tinted topping slabs have been poured along the surface alignment between Bluxome and Bryant at Surface, Track, and Systems.

# central <br/> subway

Central Subway Project Office 530 Bush Street, Suite 400 San Francisco, CA 94108 Email: central.subway@sfmta.com





#### www.centralsubwaysf.com



www.twitter.com/central\_subway



www.facebook.com/centralsubway



www.centralsubwayblog.com



www.youtube.com/municentralsubwaysf



www.flickr.com/municentralsubway

This document is published by the SFMTA and the City and County of San Francisco as a service to individuals and agencies interested in the Central Subway Project. Funding for the Central Subway is made possible through funds provided by the Federal Transit Administration, the State of California, the Metropolitan Transportation Commission and the San Francisco County Transportation Authority.





