# TNCs & Congestion



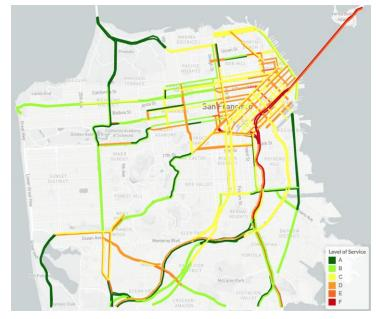
SAN FRANCISCO COUNTY TRANSPORTATION AUTHORITY

November 6, 2018

## TNCs & Congestion

- Do TNCs affect roadway congestion in San Francisco?
- Report Contents
  - Measures of congestion
  - Factors that affect congestion
  - Data for quantifying changes in congestion
  - Methods for linking changes in congestion to factors
  - Contributions of factors to changes in SF congestion

#### 2009 PM PEAK LEVEL-OF-SERVICE



2017 PM PEAK LEVEL-OF-SERVICE



## Factors that Affect Congestion

- How could TNCs decrease congestion?
  - Increased vehicle occupancy
  - Mode shift to transit due to easier access (first/last mile)
  - Mode shift away from auto due to reduced auto ownership
- How could TNCs increase congestion?
  - Add "dead head" or out-of-service vehicle miles
  - Mode shift away from transit and non-motorized modes
  - **Disrupt traffic flow** due to pickups and drop-offs
- Background traffic and roadway performance
  - Network changes (increases or decreases in roadway capacity)
  - Population changes
  - Employment changes
- Other

#### Data

#### Congestion (INRIX)

- Nov / Dec 2010 & 2016
- 1400 "TMCs" (segments) in SF
- Speeds, imputed volumes

#### TNCs

- Nov / Dec 2016
- In-service and out-of-service volumes
- Pick up and drop off locations

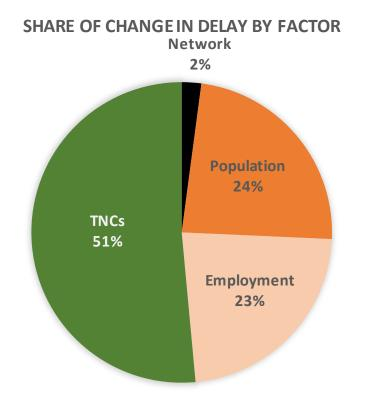
### Background traffic (CHAMP)

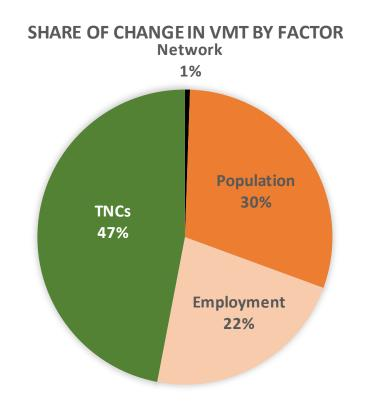
- 2010, 2016 (adjusted from 2015)
- All streets in SF
- Volumes, imputed speeds

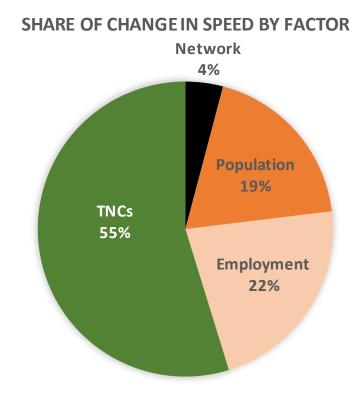
#### TNCs Pickup/Dropoff per Mile



### Causes of Changes in Congestion (2010-2016)

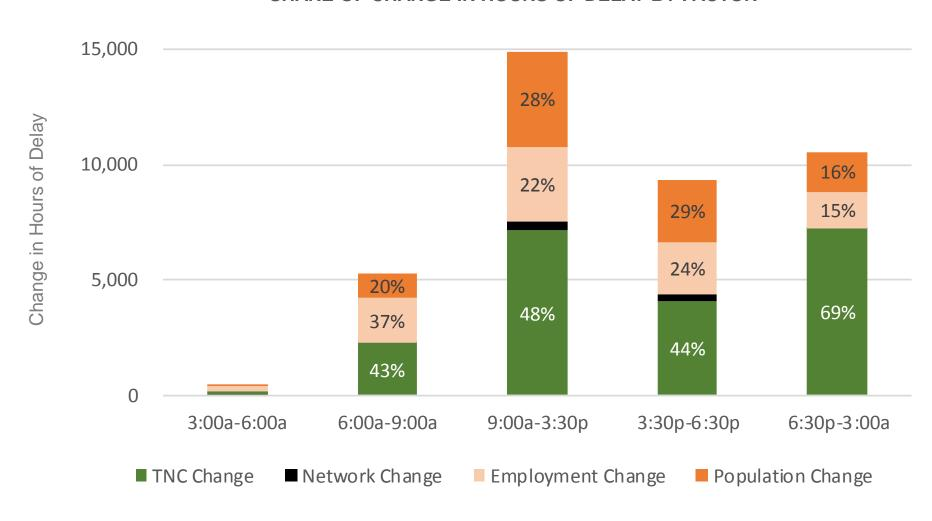






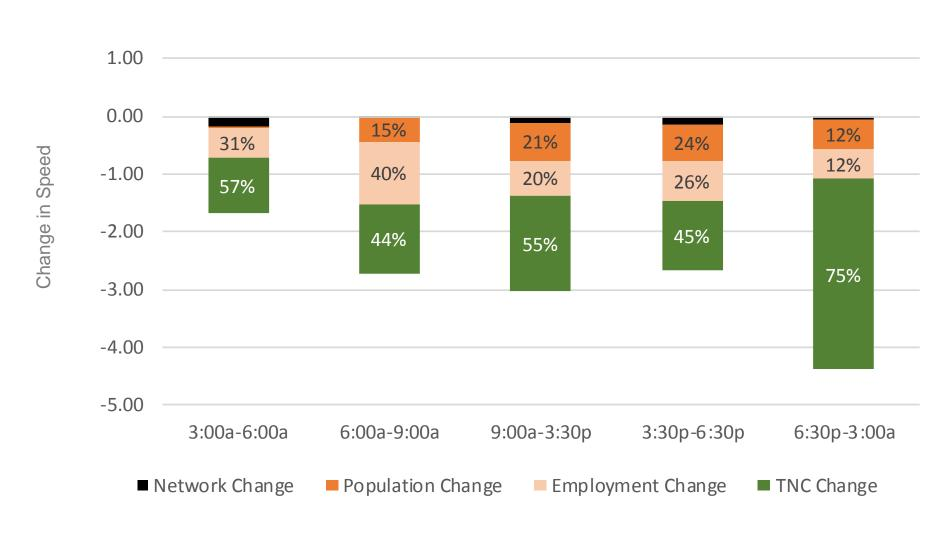
## Factors Affecting Hours of Delay by Time Period

#### SHARE OF CHANGE IN HOURS OF DELAY BY FACTOR



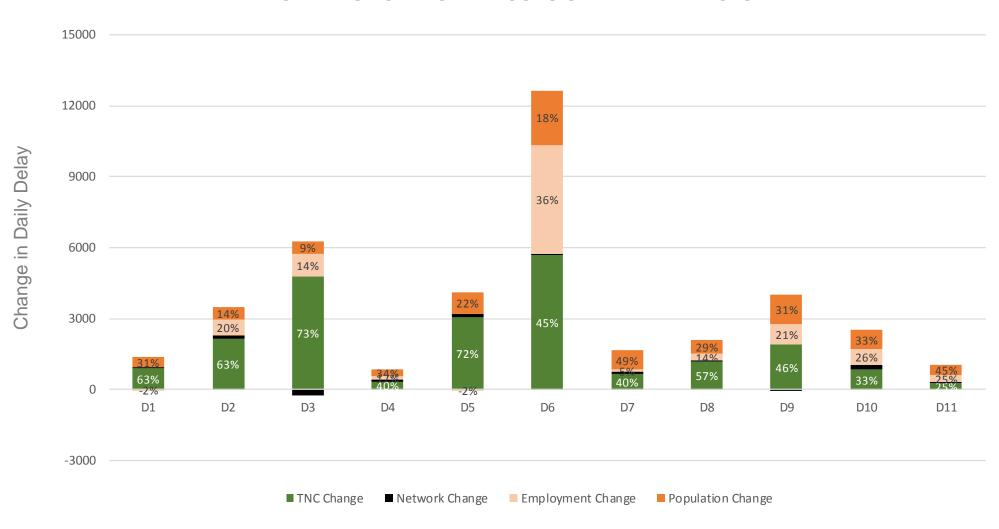
### Factors Affecting Speed by Time Period

#### SHARE OF CHANGE IN SPEED BY FACTOR



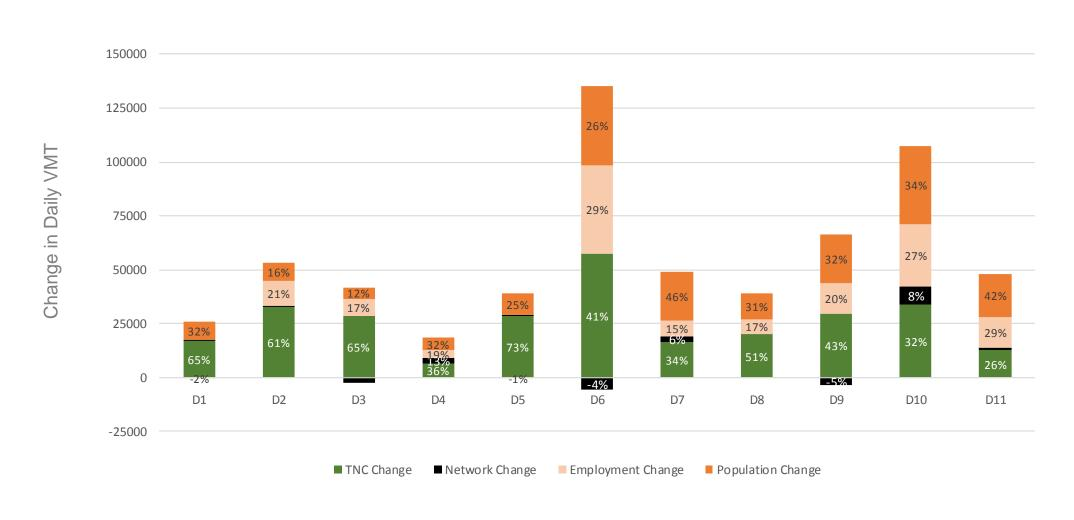
## Factors Affecting Hours of Delay by District

#### SHARE OF CHANGE IN HOURS OF DELAY BY FACTOR

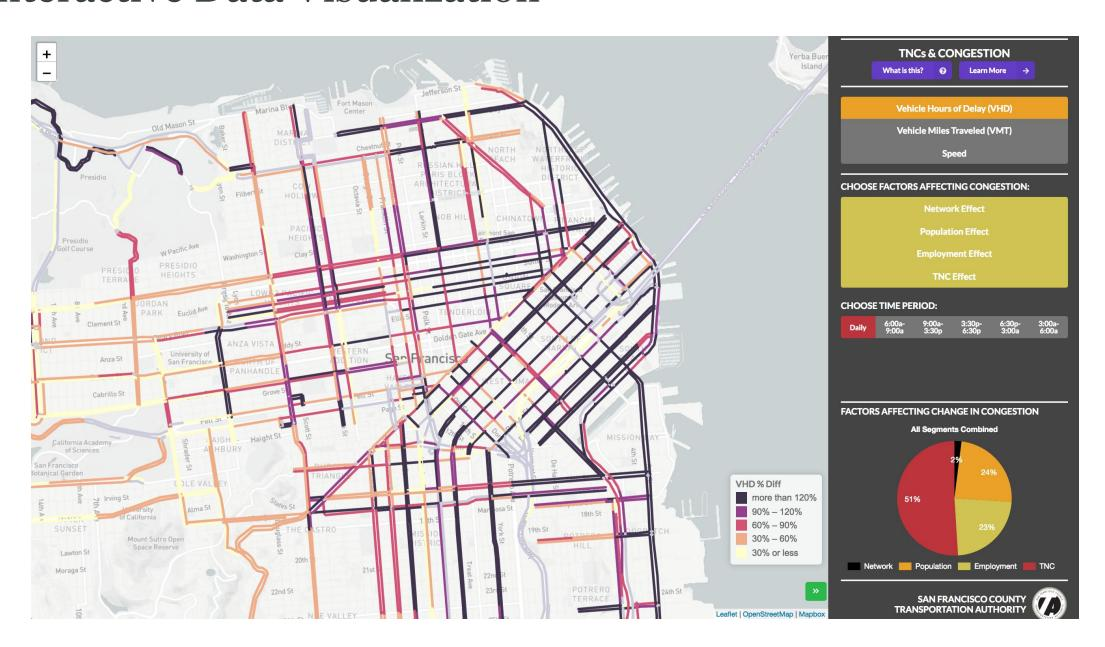


## Causes of Increased VMT by District

#### SHARE OF CHANGE IN VMT BY FACTOR



### Interactive Data Visualization



## Questions?

Project Manager: Joe Castiglione, joe.castiglione@sfcta.org Project Staff: Drew Cooper, drew.cooper@sfcta.org



SAN FRANCISCO COUNTY TRANSPORTATION AUTHORITY