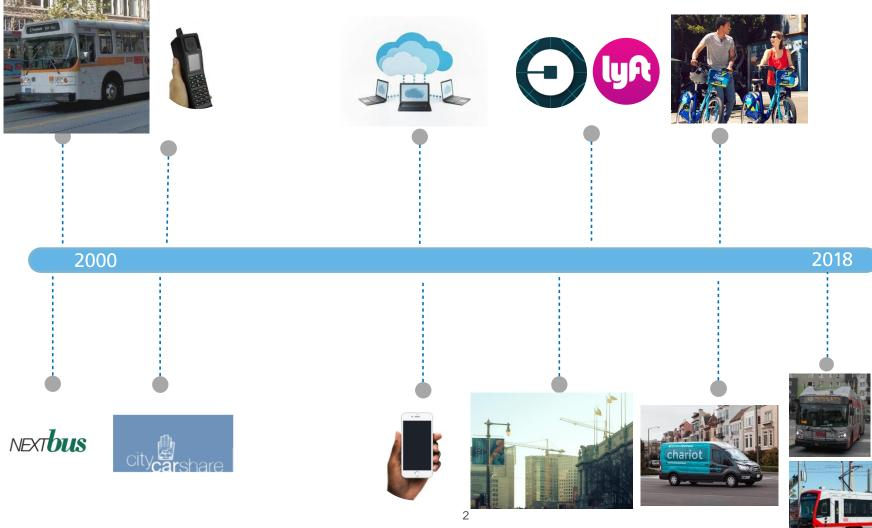


Next Generation Customer Information System

Engineering, Maintenance, and Safety Committee October 24, 2018

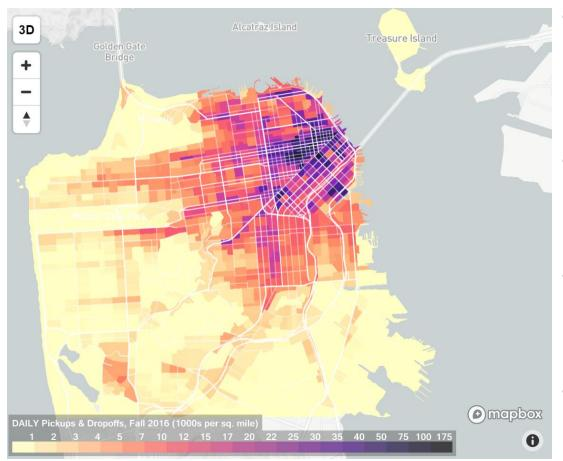
Why Now? – The San Francisco Context

- In 1999, San Francisco piloted the first U.S. real-time information system
- Since then, technology and transportation choices have changed rapidly
- For the first time in 15+ years, we have a chance to do a refresh



М SFMTA

A Competitive Transportation Environment



Source: TNCs Today: A Profile of San Francisco Transportation Network Company Activity (San Francisco County Transportation Authority)

- The Next Generation System must adapt to an environment where people today have many travel choices
- TNCs now generate 170,000 vehicle trips per day, typically with 1 to 2 passengers
- 20-26% of peak period traffic in Downtown/SOMA, which delays Muni
- Concentrated in areas with extensive Muni service

Public Outreach

Quantitative

Comprehensive Survey (Available in English, Chinese and Spanish; online and paper upon request) 5,856 complete responses; ±1.3% margin of error at a 95% confidence level **Qualitative** (including outreach to underrepresented groups)

Concept Testing

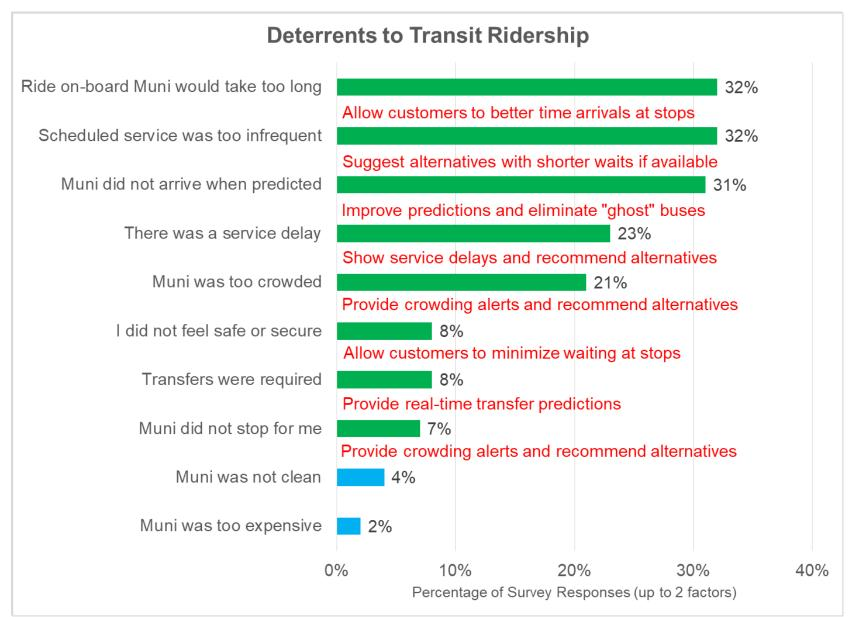
Stakeholder Interviews

Ride-alongs

External Stakeholder Examples

311	SF Board of Supervisors
BART	SF Travel
Chamber of Commerce	SFMTA Citizens' Advisory Council (CAC)
Chinatown Community Development Center (CCDC)	SFMTA Multimodal Accessibility Advisory Committee (MAAC)
Chinatown Tenants Association	SFMTA Policy and Governance
Hotel Council	SFUSD-Access
Independent Living Resource Center	Senior Action and Disability Network
Lighthouse for the Blind	SF Transit Riders
Mercy Housing	Youth Commission
Rebuild Potrero	The Village
Save Muni	Transbay Joint Powers Authority

How the New System Will Address Deterrents to Ridership





Willingness To Wait For Transit

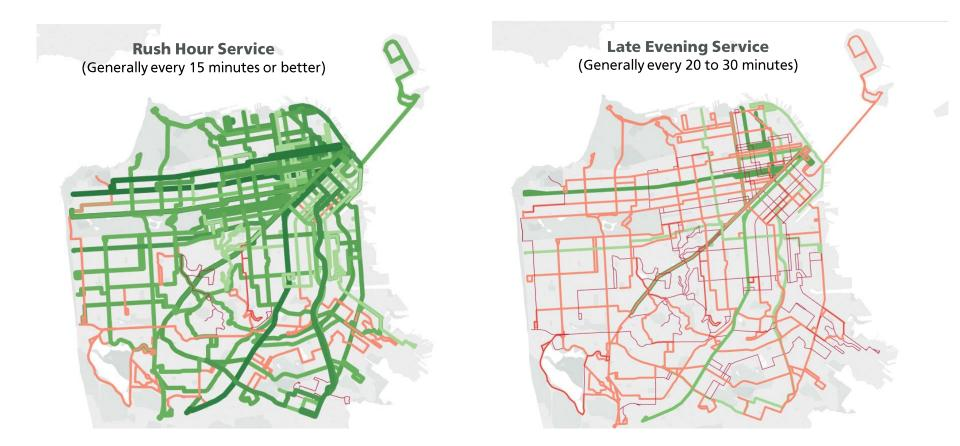
Waiting Time Until Next Muni Vehicle	During the Day	During the Evening or At Night	When Transferring
5 min	97%	94%	93%
10 min	73%	67%	59%
15 min	35%	34%	22%
20 min	14%	15%	8%
30 min	5%	5%	3%

- Without any real-time information, customers are generally willing to wait 10

 15 minutes
- Wait tolerance declines during the evening or at night, and when transferring



Muni Service Frequency



Service frequency often meets customer expectations during the day, but not during the evening and other off-peak times



A 20-minute Wait: Four Test Scenarios

- Survey presented customers with a hypothetical 20-minute Muni wait
- Respondents answered four situational questions testing how different types of information could influence mode choice





Checks smartphone before walking to stop, showing a 20-minute wait



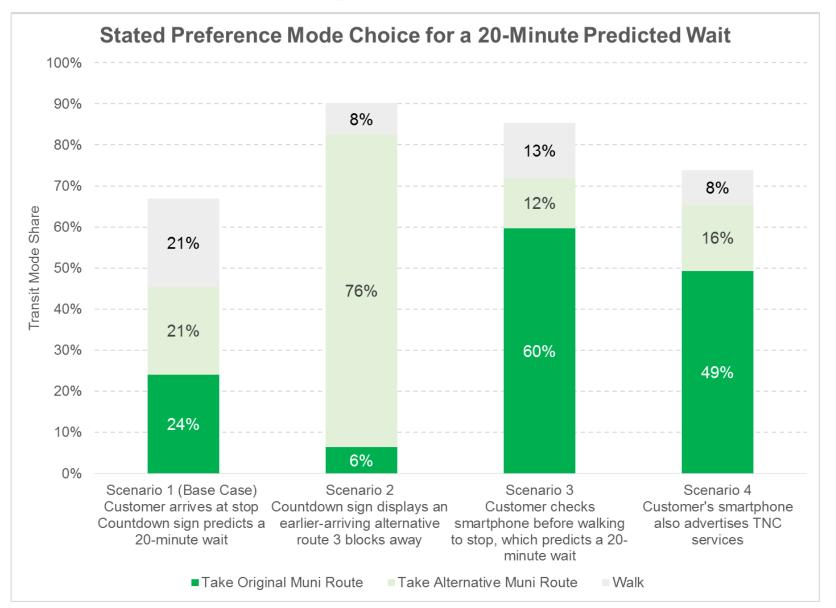
Countdown sign displays an earlier-arriving alternative



Customer's smartphone app also advertises Uber and Lyft

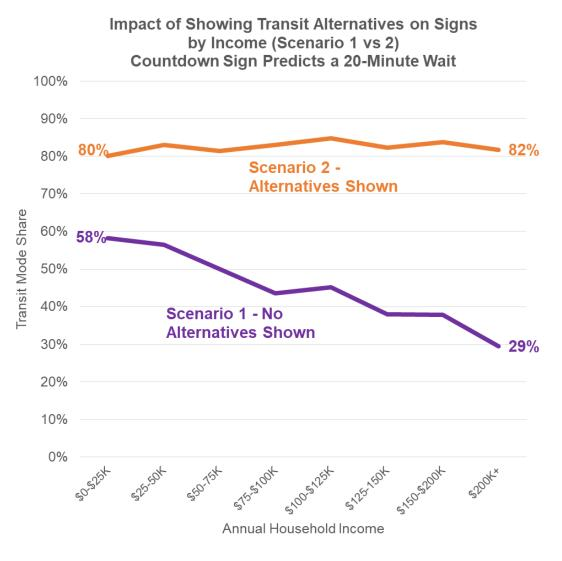


A 20-minute Wait: Top Level Results





Better Transit Information Reduces Income Disparities

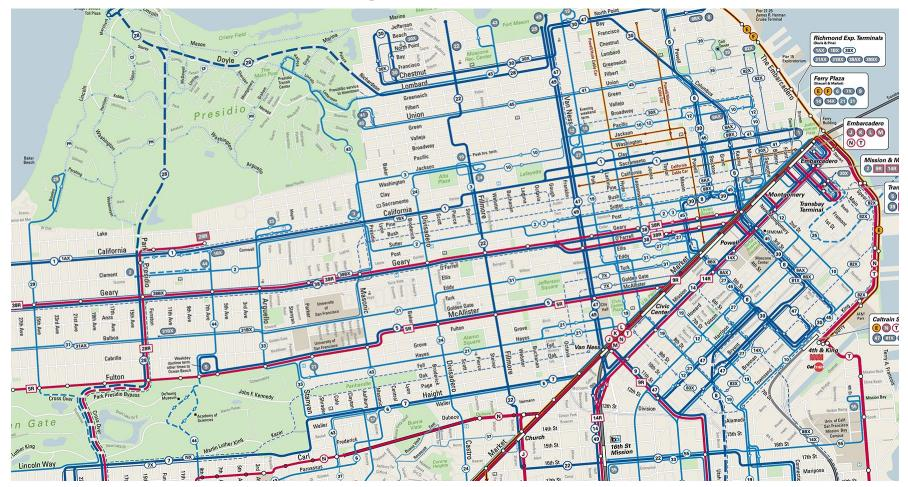


- Survey confirms disparities in median household income by gender, ethnicity and other demographic variables
- As income rises people are less willing to wait for Muni
- The status quo can further a two-tiered transportation system based on income
- With better transit information, respondents are much more likely to ride Muni across all income brackets, regardless of demographic background

Median Household Income: Female \$75-100K, Male \$100-125K People of Color: \$50-75K, White: \$100-125K



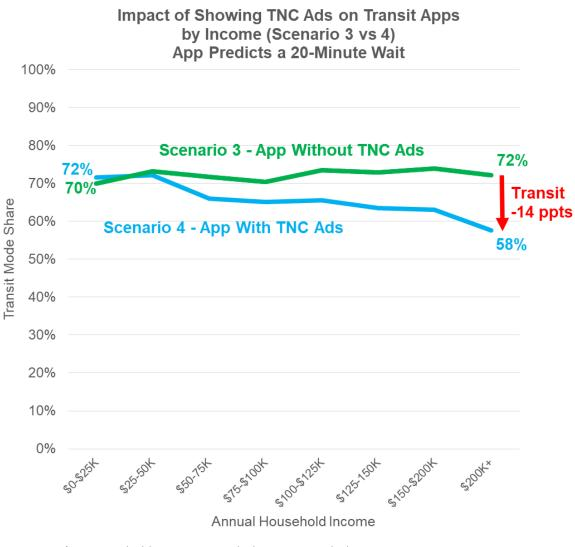
San Francisco Has Many Transit Alternatives



With many parallel lines, taking an alternative Muni route is viable throughout much of San Francisco



Impacts Of TNC Ads On Mobile Apps

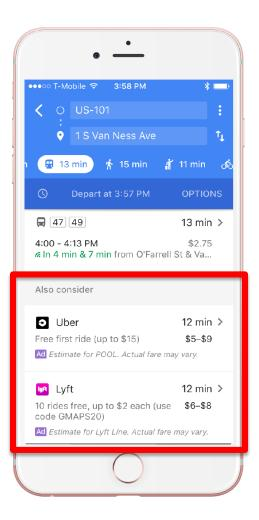


On transit apps, the income gap reappears when TNC ads are shown

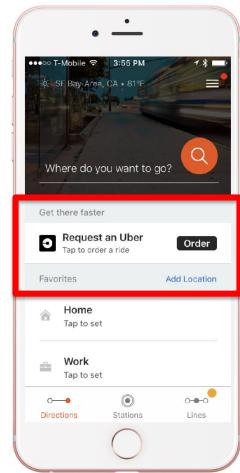
Median Household Income: Female \$75-100K, Male \$100-125K People of Color: \$50-75K, White: \$100-125K



Many Apps Prioritize TNC Ads Over Transit Info



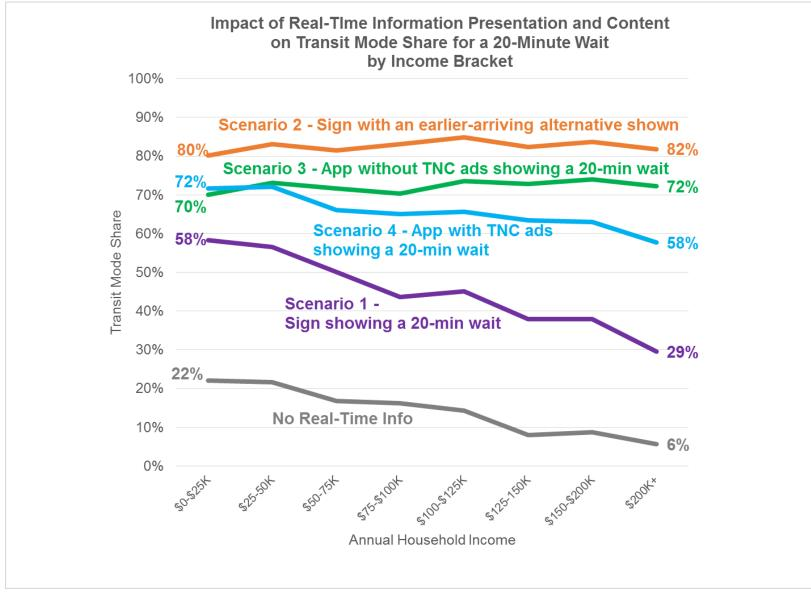




Many third-party apps (63% market share) prominently advertise TNCs when displaying transit predictions obtained through open data



Real-time Information's Influence On Mode Choice





Customers Want A Better Enroute Info Experience



On-Board Digital Signage

"Have signs that work at every stop, update outages and line delays, and provide visual information on board vehicles to show transfers available at each stop...bring this very dated system into the 21st century. We live in a city of innovation...utilize it!"

"Announce expected arrival times of intersecting routes at each stop."



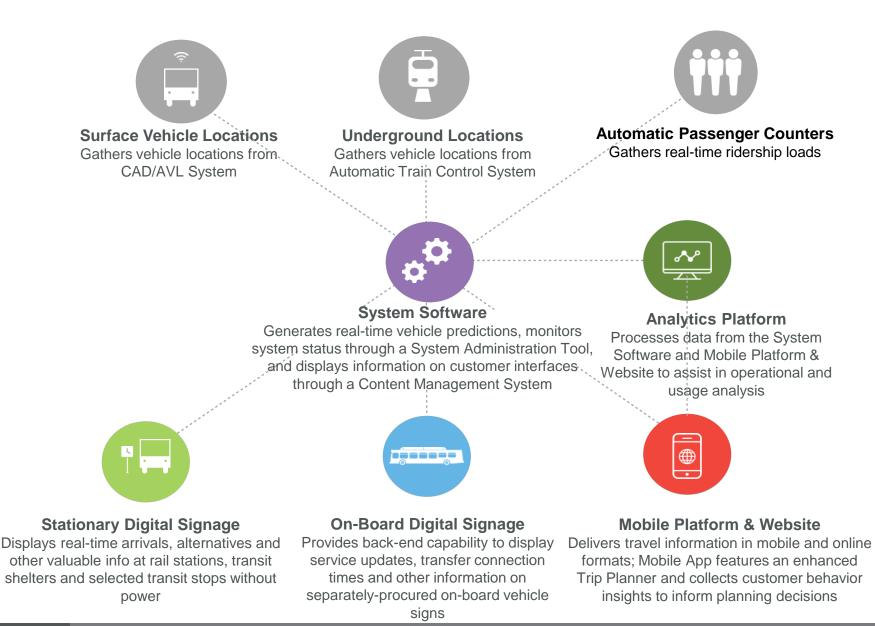
Solar-Powered Signage

"I do not own a smartphone. Please do not make the system so dependent on owning one"

"On board screens that show arrival times of connecting bus, MuniMetro, BART and Caltrain lines would be helpful. Sometimes it's not always convenient to check times on a phone when standing on a crowded bus or holding bags/handrails/kids, etc. "



System Elements



М SFMTA

1

System Features

System Features	Current	Future
System Software		
Predictions Engine	✓	✓ (improved)
Crowding Level Alerts	X	✓
Alternative Route Suggestions	X	✓
Real-Time Temporary Service Changes	✓ (limited)	✓
Connections with other systems	x	✓
Stationary Digital Signage		
Powered Shelters	✓	✓
Unpowered Shelters & Stops	x	✓
On-Board Digital Signage (back-end)		
Stop Announcements	✓	\checkmark
Connection Times	x	\checkmark
Service Delay & Reroute Alerts	X	\checkmark
Mobile Platform & Website		
Mobile App	 ✓ (primarily mobile ticketing) 	 ✓ (enhanced capabilities)
Accessible Itineraries	X	\checkmark
Analytics Platform		
Usage Trends & Analytics	✓ (limited)	 ✓ (enhanced capabilities)

 Incorporates input from customers and a multi-disciplinary team from Communications, Sustainable Streets, Taxi & Accessible Services and Transit

Timeline

Milestone	Approximate Date
RFP Issuance	September 6, 2018
Proposals Due	November 16, 2018
Contractor Selection	First Quarter, 2019
Award Date	Second Quarter, 2019
Phase I Completion (1-for-1 replacement of Existing System & signage installation at Central Subway stations)	Third Quarter, 2020
Phase II Completion (Enhancements)	Third Quarter, 2022

Contract Terms

- Initial 6-year Contract (1 year of system setup + 5 years of operations)
- Two 5-Year renewal options



Evaluation Overview

Section	Points
Proposal	
Written Proposal	160
Conceptual Design Document	545
Performance Requirements	30
Financial Information and Subcontractor Commitment Letters	0
Cost Proposal	200
CMD Attachment 2	0
Oral Interview	65
Total	1,000



Submittal Requirements – Written Proposal

Section	Points
Letter of Introduction & Executive Summary	0
Proposer's Team and Management Structure	35
Key Personnel	15
Proposer's Experience – At least one project similar in size or scope to the Next Generation System	40
Project Understanding and Approach	35
Project Implementation	25
Level of Customization	10
Total	160



Submittal Requirements - Conceptual Design Document

Section	Points
1. Introduction	0
2. System Architecture	25
3. System Software	170
4. Stationary Digital Signage	85
5. On-Board Digital Signage	35
6. Mobile Platform and Website	100
7. Analytics Platform	80
8. Maintenance Services	50
Total	545

In the RFP, each element contains the following information:

- Purpose
- Existing Conditions
- Technical Requirements
- Performance Requirements



System Software

1. Customer Information

- Generate customer information outputs based on a set of inputs
- Output examples include vehicle arrival predictions, terminal departures, transfers, trip planner itineraries, route alternatives, etc.
- Pushes customer information to a variety of customer interfaces

2. System Administration Tool

• Allows SFMTA staff to interface with, configure and query the system

3. Content Management System

 Create and layout informational content that can be pushed out to customer interfaces





Stationary Digital Signage

- Provide sign hardware, installation and maintenance services
- Ensure uninterrupted service during transitions
- Ensure full ADA-compliance, including text-to-speech
- Must display the desired customer information outputs

1. Powered Shelter Signage

• Replace ~850 existing LED signs at powered shelters

2. Powered Signage at Outdoor Rail Platforms

 Replace ~50 existing LED signs at outdoor rail platforms

3. Powered Signage at Underground Stations

 Replace existing LCD signs at subway stations and install new LCD signs at Central Subway stations (~30 total)

4. Alternatively-Powered Signage

• New signs at unpowered locations











On-Board Digital Signage

On-board digital signage hardware is <u>not</u> included in scope

1. Signage Content

• Generate customer information (e.g., reroutes, transfer connections) for display on future signs

2. Text-to-Speech Functionality

• Enable customer information to be announced

3. Mobile Website Test Interface

• Enables the SFMTA to test the accuracy of signage content

4. Integration with Future Vendor

• Able to push content to a future vendor for display on on-board digital signage





Mobile Platform & Website

- 1. Mobile App
- Work with MuniMobile vendor to produce a single mobile app that replicates current mobile ticketing and provides trip planning functionality

2. Website

• Provide a responsive website with trip planning functionality

3. Integration into SFMTA Website

4. Trip Planner

- Point-to-Point Directions, Next Vehicle Arrival Times (Phase I)
- Live Trip Tracking (Phase II)
- Configurable to customer preferences

5. SFMTA Staff Interface

• Add functionality to assist with SFMTA's real-time operations management

6. Data Collection

• In compliance with regulations and industry best practices, collect and aggregate basic mobile app and website usage data





Analytics Platform

Use data outputs from System Software and Mobile Platform & Website to provide insights into ridership patterns and factors that influence customer mode choice

1. Analytics Platform

- Create reporting tools and dashboards
- Provide raw transactional data for entry into SFMTA's data warehouse

2. Data Interpretation

• Supplements reporting tools and dashboards by providing independent and objective analysis to answer complex questions





Maintenance Services

1. Customer Support Services

• Provide overall customer support to maintain operations and address incidents

2. Stationary Digital Signage Maintenance Services

- Install and maintain digital signage in a state of good repair
- SFMTA will pay a one-time 5 percent fee for spares
- Warranty included in cost for initial 6-year contract (5 years of operation)
- SFMTA may exercise option for an extended warranty for two optional 5-year contract renewals

3. Software Maintenance Services

• Provide maintenance and support services, enhancements and updates

4. Communications Maintenance Services

Ensure uninterrupted service when there are communication upgrades (e.g., 3G to 4G)

