central **T**subway

Stations Begin to take Shape

Roof slab, excavation, and foundation work at all sites





March 2015











SFMTA Municipal Transportation Agency This page intentionally left blank

Table of Contents

Executive Summary5
Key Milestones 6
Costs and Schedule7
Costs7
Earned Value Analysis7
Schedule Highlights8
Master Project Schedule 11
Contracts & Construction
Contract 1252 Central Subway Tunneling13
Contract 1300 Stations, Surface, Track and Systems
Work Package1254 Chinatown Station16
Work Package1253 Union Square / Market Street Station
Work Package1255 Yerba Buena / Moscone Station
Work Package1256 Systems, Trackwork & Stations
Program Components
Community Outreach25
Quality Assurance
Risk Management
Program Safety & Security 29
Technical Capacity
Staffing
Third-Party Agreements and Licenses
LRV Procurement
Current Construction Activity and Progress Photos

See Table of Content page that follows for Cover Photo captions.

Table of Contents - continued

Appendices

Appendix A: Cost Report	A1
Appendix B: Schedule Report	B1
Appendix C: Program Overview of Scope and Funding	C1
Appendix D: Completed Contracts	D1
Appendix E: SBE Participation by Contract (Reported Quarterly)	.E1

Central Subway Project Contact Information...... E-5



<u>Cover photo:</u> Between Geary and Maiden Lane on Stockton, work to excavate the north concourse of the Union Square/Market Street Station is making progress. Here, workers have suspended active utilities from an overhead lattice of steel I-beams, while constructing the future roof deck of the concourse below. **More photos of this construction can be found on page 37.**

<u>Above photos</u>: At the Yerba Buena/Moscone Station site just north of Folsom on 4th Street, a temporary form slab of concrete can be seen being poured, ahead of installing rebar and pouring the final slab. The final slab will become part of the station roof, and will be constructed in sections. Once portions of this slab are finished on the west side of the street, operations will shift to the east side and construct the roof slab there.

See the Appendix E final page for CS websites hyperlinks and public outreach on line resources. The Project main web site is at: <u>http://www.centralsubwaysf.com/</u>



Rebar cages and waterproofing can be seen being installed for the final sections of the west roof slab at the Yerba Buena/Moscone Station site.

Executive Summary

Excavation inside the subway station box areas began in earnest. The initial excavations now underway at YBM, UMS and CTS are opening space for installing the concrete roof of the future stations. See cover photos.

Chinatown Station - the south slurry walls were prepared for the surface level slab while excavation progressed over two-thirds of the headhouse in preparation for the first surface level slab pour. Form and pour remaining Surface Slab, Pours 3 and 4

Union Square/Market Street Station - excavation proceeded to the roof deck level on Stockton Street between Maiden Lane and on Geary Street. Began installing Tiebacks for Union Square Garage demolition. Jet grouting began in March from west side of Stockton Street that will enhance the water proof barriers around the station cavity. Began demolition of Bart Annex on Ellis Street

Yerba Buena/Moscone Station - West side slab construction for station box on 4th Street in three segments. Segment 1 (from north headwall to just north of Clementina), topping slab installed, utility installation and backfill in progress; Segment 2 (crossing Clementina) concrete placed, waterproofing and topping slab installation in progress; Segment 3 (to Folsom Street), concrete placed. Completed removal of Class I contaminated soil from former gas station (top ~6' containing lead)

Surface, Track and Systems 4th Street station platform, 45 of 45 cast-in-place drilled piles were completed to support the 4th/Brannan St. Station platform, an increase in 3 over last month. Completed AT&T ductbank installation and continue Muni ductbank installation.

Tunnel - Completed cleaning and patching all the cross passages and tunnels. 4th St Street between Harrison and Bryant St. paved. Complete installation and testing of seismic expansion joint.

Total project costs to date are \$772.37 million, an increase of \$9.92 million over last month. The total cost to date equals 48.94% of the total project budget of \$1.578 billion. The Master Project Schedule continues to forecast the Revenue Service Date of December 26, 2018.

The Tunnel and Stations Contractors' Safety Reports show no recordable accidents took place this month and the rates of work site accident incidents by the man hours worked continue to be below industry standards - see tables on pages 30 and 31.

Key Milestones

Excavation of the south concourse at Union Square/Market St. Part 1



1 Pavement is removed, and groundreinforcing steel sheet piles are installed



2 Soil is excavated, revealing former Ellis entrance to Powell BART/Muni station

MILESTONE	DATE EXPECTED		
General			
Revenue Service	December 2018		
Contract 1252 Tunnels			
Substantial Completion	April 15, 2015		
Contract 1300 Stations, Surface, Track, Systems			
Notice to Proceed (NTP 1)	June 17, 2013 (A)		
Notice to Proceed (NTP 2)	January 12, 2014 (A)		
Substantial Completion	February10, 2018		



3 Workers suspend active utilities from I-beams and demolish entrance

Costs and Schedule

Costs (See Appendix A for Details)

The Current Cost Estimate (CCE) for the Central Subway Project is \$1.578 billion in year of expenditure dollars (\$YOE) and is the basis of the total project cost as listed in Report 7.1 Program Project Budget. This capital cost projection incorporates allocated and unallocated contingencies to cover the various risks associated with completion of the project.

Total net incurred costs for the project are \$772.37 million, an \$9.92 million increase over last month. The cost to date figure reflects expenditures through FAMIS 786 Report (\$732.78 million) plus the utilities joint trench Form B Reimbursement payment (\$10.03 million), invoices currently being processed (\$17.59 million) and estimates of outstanding pay requests (\$11.97 million). This incurred amount equals 48.94% of the total project budget of \$1.578 billion.

The current funding level to date is \$1,029.79 million. This represents 65% of the total project budget.

Earned Value Analysis

For March the Earned Value Analysis below reports the Planned Value, Earned Value, Percent Complete and resulting indexes as follows.

Overal	I Budgeted Cost:	\$ 1,578,300,000		
Planne	ed Value:	\$	837,667,203	
Earned	d Value:	\$	770,146,487	
Actual	Cost:	\$	772,374,775	
	Schedule Performance Index (SPI):	0.92		
	Cost Performance Index (CPI):	1.00		
	% Complete:	48.	.65%	

Over all, the program is 48.65% complete, on schedule (with an SPI of 0.92) and on budget (CPI 1.00). The Earned Value Cash Flow is shown in Report 7.2 below.

Schedule Highlights (See Appendix B for Details)

The Master Project Schedule (MPS) below includes progress through March 31, 2015.

The MPS continues to forecast the Revenue Service Date of December 26, 2018.

The controlling critical (longest) path of the MPS runs through CTS succeeded by Commissioning and Pre-Revenue Activities to the Baseline Finish and Revenue Service Date. See Appendix B – Longest Path.

The Schedule Contingency is 4.8 months on the critical path of the MPS, which is below the Minimum Schedule Contingency level of 8 months. Revisions to the Schedule Contingency minimum levels have been developed and reviewed by FTA. Revisions to schedule contingency minimum levels have been reevaluated utilizing the approved Contract 1300 baseline schedule and found to be consistent with previous results. A re-evaluation is now required, utilizing the updated Contract 1300 Schedule to justify any revisions to current minimums.

The 1300 Contractor submitted the third Schedule Update (thru February 2015), indicating the same 6 month late finish as shown in the January 2015 and December 2014 update. All updates have been rejected and require resubmission. The 1300 Contractor continues address key critical activities to recover lost time and improve schedule performance. Review of schedule update as well as identifying recovery options is ongoing.

Contract 1252 Tunnels:

The critical path shows the construction of the Tunnel Portal Structure followed by demobilization and punch list activities. The Portal Structure activities on the critical path are expected to complete on time. Contract Closeout and restoration activities are ongoing to complete the remaining work by Final Completion.



This sidewalk south of Bryant has now been restored, following the installation of a new AT&T duct bank.

Schedule Highlights - Continued

Contract Milestones	Required	MAR 2015	FEB	Ahead/ Behind
	Finish	Finish	Finish	Requirement
Contract 1252 Tunnel Substantial Completion	15-Apr-15	15-Apr-15	15-Apr-15	(0) CD

Contract 1252 performed the following work this period:

- Completed cleaning and patching all the cross passages and tunnels.
- Complete installation and testing of seismic expansion joint.
- Complete remaining construction in the Portal Structure.
- Paved between Harrison and Bryant.
- Continue restoration at 4th and Jessie.

Contract 1300 Stations, Surface, Track and Systems

Contract 1300 schedule currently shows a summary version of Tutor Perini Corporation's (TPC) preliminary Baseline and Bid Schedule. This summary 1300 schedule will be replaced with Tutor's approved Baseline Schedule and monthly update schedule. Update Schedule is currently under SFMTA review. The Update Schedule will be incorporated into mater program schedule if the major review comments are incorporated.

Contract 1300 has several interface points with Contract 1252. The timing of these interface points correlate to when the NTP was issued for Contract 1300. This table represents the current status of these interface points with respect to the Contract 1252 update. The 1300 Contractor is not ready to access the tunnel used by Contract CN-1252. The tunnel access from Contract 1252 is not expected to impact Contract 1300. The current completion date of the Contract 1252 is shown in the table below.

Interface Points	CN1300 Requirement	CN 1252 Mar 2015 Update		Variance
Tunnel Portal Completion	24-Sep-15	15-May-15	132	CD

Work Package P-1253 UMS performed the following work this month:

- Excavated to roof level between Maiden Lane and Geary Street
- Pile Status to date: Completed all piles
- Began demolition of Bart Annex on Ellis Street
- Continued Jet Grout Test Program on West Side of Stockton Street.
- Began installing Tiebacks for Union Square Garage demolition

Work Package P-1254R CTS performed the following work this month:

- Excavated 2/3rds headhouse for Surface Level Slab Pour #1
- Prep south slurry walls for Surface Level Slab

Schedule Highlights - Continued

- Pothole dewatering wells on Stockton Street
- Install inclinometers on Stockton Street
- Form and pour remaining Surface Slab, Pours 3 and 4

Work Package P-1255 YBM performed the following work this month:

- West side slab construction for station box on 4th Street in three segments, each 113' long. Segment 1 (from north headwall to just north of Clementina), topping slab installed, utility installation and backfill in progress; Segment 2 (crossing Clementina) concrete placed, waterproofing and topping slab installation in progress; Segment 3 (to Folsom Street), concrete placed
- Completed removal of Class I contaminated soil from former gas station (top ~6' containing lead)
- Archaeological monitoring in progress
- Shoring, excavation, and mudslab placement for headhouse roof slab on Clementina Street in progress

Work Package P-1256 STS performed the following work this month:

- Completed AT&T ductbank installation
- Contractor submitted 100% design of Design-Build 78" sewer
- Contractor progressing toward 100% design of 48" sewer and 36" sewer force main



With the northwest portion of the roof deck at Yerba Buena/Moscone Station completed, this emergency staircase can be seen temporarily exposed.

-
Ð
70
(D)
O
\mathbf{O}
Y
$\mathbf{\Phi}$
\mathbf{O}
<u> </u>
Ľ

	2015 2016 2017 2018 2017 2018 2018 2018 2018 2018 2018 2018 2018	2019 2019 2020 04 04 05 04 04 05 03
CENTRAL SURWAY PROJECT 4039	ai az az at ai az az at ai az az a	CI 02 03 04 01 02
Provision I avial Millaconnection 4012		Program Level Milestones
MS0004A Tunnel Excavation Complete - Project Milestone #4A 0	kcavation Complete - Project Milestone #4A	
MS0019 Baseline Finish Date: 12-26-2018 0		Baseline Finish Date: 12-26-2018
MS0009 CSP Revenue Service Date 0		 CSP Revenue Service Date
Preliminary Engineering Phase		
Final Design		
Light Rail Vehicles 2019		 Light Rall Vehicles
Real Estate 2371	Real Estate	
Construction Phase 2349		Construction Phase
Construction Support and Costs 2671		Construction Support and Costs
Construction Utility Contract #1- MOS & Portal CN-1250 505		
Construction Utility Contract #2 - UMS CN-1251 643		
Construction Tunnels CN-1252 1076	Construction Tunnels CN-1252	
Construction CN-1300 1386	Construct	Construction CN-1300
CN-1300 Milestone 1790	CN-1300 Mileston	llestone
Construction UMS Station P-1253 1234	 Construct 	Construction UMS Station P-1253
Construction CTS Station P-1254R 2015		Construction CTS Station P-1254R
Construction YBM Station P-1255 1790	Construct	Construction YBM Station P-1255
Construction STS P-1256 1234	Construct	Construction STS P-1256
UMS-1263 Contract Modification 533	UMS-1253 Contract Modification	
Project Start Up 175		Project Start Up
Unallocated Contingency 219		T Unallocated Contingency



50-year-old steel I-beams have been uncovered at Ellis and Stockton. These beams were used to hold temporary shoring used in the original construction of the Powell BART/Muni Station and will be removed.

Contracts & Construction

Construction Contracts In Progress

Contract 1252: Central Subway Tunneling

- Contractor: Barnard Impregilo Healy (BIH) JV
- Amount: \$241.29 million
- Contract Status: 98.80% complete construction

Contract 1300: Combined Work Packages 1253, 1254, 1255, 1256

- Contractor: Tutor Perini Corporation
- Amount: \$838.24 million
- Contract Status: 28.93% complete construction

Contracts Completed

See Appendix D

Contract 1250: Moscone Station and Portal Utilities Relocation

Contract 1251: Union Square/Market Street Station Utility Relocation

Contract 1277: Pagoda Theater Site Demolition (Funded separately from the CS Project budget)

Contract SBE Participation (Updated Quarterly) See Appendix E

Central Subway Tunneling

Contract 1252 Contractor: Barnard Impregilo Healy Joint Venture

Description of Work

1.5-mile twin bore tunnels from Hwy I-80 to North Beach using two tunnel boring machines (TBMs). Contractor procurement and installation of the TBMs; construction of the TBM launch box and retrieval shaft excavation support; Yerba Buena/Moscone Station and Union Square/ Market Street Station end walls; tunnel excavation and installation of precast segmental lining, the 4th Street portal transition to the surface and cross passages. Throughout, settlement monitoring and protection of existing utilities, buildings and BART tunnels.

Current Status

- Completed cleaning and patching all the cross passages and tunnels.
- Complete installation and testing of seismic expansion joint.
- Complete remaining construction in the Portal Structure.
- Paved between Harrison and Bryant.
- Continue restoration at 4th and Jessie.

Work Expected Next Month

- Complete remaining punchlist activities
- Complete restoration at 4th and Jessie.
- Demobilize from Caltrans yard.
- Administrative Closeout by CM Team
- Substantial completion.

Three Month Look Ahead

- Complete remaining punchlist
- Demobilize from Caltrans yard
- Complete restoration at 4th and Jessie
- Substantial completion, final completion and administrative closeout by construction management team.



Subway Tunneling/Portal Construction Contract - Continued

Contract Details			
Contract Awarded:	June 28, 2011		
Notice to Proceed 1:	January 27, 2012		
Notice to Proceed 2:	March 14, 2012		
Partial NTP 3:	April 12, 2012		
Notice to Proceed 3:	October 15, 2012		
Substantial Completion:	April 15, 2015		
Contract Award Value:	\$233,584,015		
Modifications to Date:	\$7,707,417		
Current Contract Value:	\$241,291,432		

Budget/Expenditures		
Category	Amount	
Current Budget	\$251,068,968	
Other Project Budget	\$5,150,000	
Other Offset Credits	\$1,135,610	
Expenditures to Date	\$232,294,426	

Three Month Schedule

ty ID	Activity Name				2015
		Mar	Apr	May	Jun
ENTRAL SUE	BWAY PROJECT				
Construction P	hase				
Construction Tun	nels CN-1252				
1252 Tunnel Contr	act BIH				
Contract Milestor	les				
TUN-01-1160	Milestone 3 - Complete Retrieval Shaft (req'd Jan 6, 2015)		TUN-01-116	0	
TUN-01-1060	Substantial Completion (req'd Apr 15, 2015) - 1174days		♦ TUN	-01-1060	
TUN-01-1070	Final Completion (req'd May 15, 2015) - 1204 days			• TUN	1-01-1070
General Conditio	ns				
Retrieval Shaft					
TUN-10-3390	Retrieval Shaft - Site Restoration	TU	V-10-3390		
Cross Passage 1-	5				
TUN-11-6240	Cross Passage 5 - Construct Final Liner (Invert)	TUN-11-6	40		
TUN-11-6250	Cross Passage 5 - Construct Final Liner (Arch)		TUN-11-625	0	
TUN-11-6130	Cross Passage 5 Ground Improvements - Install Sewer Manhole	TUN-11-61	30		
TUN-11-6140	Cross Passage 5 Ground Improvements - Restore Site	TUN-1	-6140		
TUN-11-6371	Cross Passage 5 Ground Freeze - Water Proofing remedial work	TUN-11-637	1		
TUN-11-6381	Cross Passage 5 Ground Freeze - Form/Pour remedial work		TUN-11-6	381	
TUN-11-6391	Cross Passage 5 Ground Freeze - Strip for remedial work	TUI	-11-6391		
TUN-11-6401	Cross Passage 5 Ground Freeze - Abandon grount holes		IUT	V-11-6401	
TUN-11-6220	Cross Passage 5 - Install Misc Metals		TUN-11-622	0	
TUN-11-6230	Cross Passage 5 Complete	1	TUN-11-623	0	
TUN-11-6310	Cross Passage 5 Ground Freeze - Remove Freeze Plant & Equipment		TUN-1	1-6310	
TUN-11-6320	Cross Passage 5 Ground Freeze - Abandon Pipes & Repair Segments		TUN	-11-6320	
TUN-11-6150	Cross Passage 5 Ground Freeze Complete		TUN	I-11-6150	
Portal Structure					
TUN-12-1230	Portal Structure - East Final Restoration (North of Perry)		TUN-12-123	0	
TUN-12-1150	Portal Structure - F/R/P Remaining Roof Slab	TUN-12	1150		
TUN-12-1160	Portal Structure - Backfill Launch Box and Remove Bracing	TUN	12-1160		
TUN-12-1170	Portal Structure - East Final Restoration (South of Perry)		UN-12-1170		
TUN-12-1210	Portal Structure - West Final Restoration	_	TUN	1-12-1210	
TUN-12-1180	Portal Structure - Portal Structure Complete		♦ TUN	I-12-1180	
Contract Close O	ut				
TUN-13-2020	Demobilization - Remove Workshop		TUN-	13-2020	
TUN-13-2030	Demobilization - Remove Muck Handling Facilities		T	UN-13-2030	
TUN-13-2040	Demobilization - Remove Temporary Utilities		T	UN-13-2040	
TUN-13-2050	Demobilization - Remove Contractor & Owner's Offices			TUN	-13-2050
TUN-13-2060	Demobilization - Punchlist Activities			TUN	-13-2060
TUN-13-2080	Demobilization - Transfer Site to Subsequent Contractor(s)			I TUN	-13-2080

Contract 1300 Contractor: Tutor-Perini Corporation

Description of Work

The Contract 1300 scope is to construct the Central Subway's four stations, construct the 2,000 feet of surface track, and install track and operating systems throughout the new alignment. The separate station and systems work packages are presented in the following pages.

Work includes station finishes, AC substations elevators, escalators, lighting, emergency ventilation fans, HVAC fire alarm/ suppression/ protection, Cutter Soil Mixing, secant pile bottom up and Sequential Excavation Method construction, settlement monitoring, building protection, connecting to and modifying the BART Powell Street Station, PA, CCTV, signage, installation of fare collection equipment and station start-up and commissioning.

Contract Details		
Contract Awarded:	May 21, 2013	
Notice to Proceed:	June 17, 2013	
Substantial Completion:	February 10, 2018	
Contract Award Value:	\$839,676,400	
Modifications to Date:	(\$1,432,743)	
Current Contract Value :	\$838,243,657	

Budget/Exper	nditures⊾

Current Budget	\$859,676,400
Expenditures to Date	\$242,375,110

1300 Summary Schedule

Activity Name	20	013			20	14			2015			20	16			201	7			20	18		
	22	Q3	Q4	Q1	Q2	Q3 C	4 Q	1 Q	2 Q3	Q4	Q1	Q2	Q3 (Q4	Q1	Q2 (Q3	Q4	Q1	Q2	Q3	Q4	C
CENTRAL SUBWAY PROJECT								Т															
Construction Phase		1	i -																				
Construction CN-1300		!	1												1								
CN-1300 Milestone		1	1			•													-				
Construction UMS Station P-1253			in n			•			14					-	-i		ļ		•	T			
Construction CTS Station P-1254R		-				-		i ii	-								-		•	I			
Construction YBM Station P-1255		-							ų.			T	1		-	-	Ц		•	I			
Construction STS P-1256			in the	100					T.	e			1		Ľ		ш		-	1			

Chinatown Station

Contract 1300 - Work Package 1254R



Description of Work

Station finishes, AC and DC traction power substations, elevators, escalators, lighting, emergency ventilation fans, HVAC fire alarm/ suppression/ protection, slurry or secant pile and SEM excavation, settlement monitoring, building protection, PA, CCTV, signage, installation of fare collection equipment, station start-up and commissioning.

Current Work Status

- Excavated 2/3rds headhouse for Surface Level Slab Pour #1
- Prep south slurry walls for Surface Level Slab
- Pothole dewatering wells on Stockton Street
- Install inclinometers on Stockton Street
- Form and pour remaining Surface Slab, Pours 3 and 4

Work Expected Next Month

- Install dewatering wells on Stockton St
- Install settlement instrumentation on Stockton St
- Install inclinometers on Stockton Street
- Install water line on Stockton Street
- Pour for Surface Level Slab and beams, Pours 1 and 2
- Backfill surface slab at Washington Street
- Install service crane



A carpenter works to construct concrete forms used to build the station roof slab.

Three Month Look Ahead

- Excavate, form and pour Surface Level Slab
- Excavate to El 70, install compensation grout tubes, pre grout
- Remove and replace 15" sewer line on Washington Street
- Slip line brick sewer on Stockton Street
- Drill dewatering wells on Stockton Street
- Install inclinometer on Stockton Street
- Install water line on Stockton Street

Contract	Details
Contract Awarded:	May 21, 2013
Notice to Proceed:	June 17, 2013
Substantial Completion:	February 10, 2018
Contract Award Value:	\$247,567,810
Modifications to Date:	\$230,956
Current Contract Value:	\$247,798,766

CTS Three Month Schedule

Budget/Expenditures 🔊

Current Budget	\$252,567,810
Expenditures to Date	\$55,316,291

etivity ID	ActMty Name				2015	
		Mar	Apr	May	Jun	بال
CENTRAL SUBV	VAY PROJECT					-
Construction Pha	ise	Course of the second				
Construction CN-13	00					
Construction CTS St	ation P-1254R					
MPS-CT S.03.30.090	Form/Rebar/Pour Surface Level Deck		MPS-	CTS.03.30.090		
CTS.33.51,110	CTS_Perform: Utilities: Gas Line Washington/Stockton	CTS.33.5	110	101000000000000000000000000000000000000		
CTS.03.30.093	Form/Rebar Surface Level Deck - Pour #2			CTS.03,30,093		
CTS.03.30.100	Cure & Strip Falsework for Surface Level Deck - Pour #1			CTS.03.30.10	0	
CTS.03.30.094	Form/Rebar Surface Level Deck - Pour #3	-		CTS.03.30.094		
MPS-CT S.03.30.092	Install Base Support For Surface Level Deck Falsework		E M	PS-CTS.03.30.0	92	
CTS.03.30.098	Place Concrete Surface Level Deck - Pour #2			CTS.03.30.098		
CTS.03.30.101	Cure & Strip Falsework for Surface Level Deck - Pour #2		E	CTS.03	3.30.101	
CT S.03.30.099	Place Concrete Surface Level Deck - Pour #3		1	CTS.03.30.099	9	
CTS.03.30.102	Cure & Strip Falsework for Surface Level Deck - Pour #3			CTS.03	3.30.102	
CTS.33.31.300	CTS_Backfill & Complete Permanent Sewer Work In Washington St.			CTS.33.31	.300	
CTS.31.23.240	Complete Backfill Deck @ Washington Street			CTS.31	.23.240	
CTS.33.31.280	Install Sewer System Slip Lining - Washington/Stockton			-	CTS.33.31.28	0

Union Square/Market Street Station

Contract 1300 Work Package1253

Description of Work

Station work site development includes archaeologic investigation and utility relocation. Station structure work includes inclined tangent piles, secant pile top-down compensation grouting, parking garage demolition, cut and over construction and structural concrete, settlement monitoring, building protection.

Systems work includes AC substations, elevators, escalators, lighting, emergency ventilation fans, HVAC fire alarm/ suppression/ protection, PA, CCTV, signage, installation of fare collection equipment and station start-up and commissioning.

Interior work includes station finishes, connecting to and modifying the BART Powell Street Station.

Current Status This Month

- Excavated to roof level between Maiden Lane and Geary Street
- Began demolition of Bart Annex on Ellis Street
- Began production Jet Grouting on East Side of Stockton Street
- Continued Jet Grout Test Program on West Side of Stockton Street
- Began installing Tiebacks for Union Square Garage demolition.

Work Expected Next Month

- Street closures: Stockton Street between Ellis and Post and Ellis halfway, Stockton to Powell. Limited nighttime closure of Geary Street at Stockton and Grant and Stockton Street closed at Post
- Union Square Garage tieback installation, micro-pile installation and demolition.
- Continue jet grouting operations on East and West sides of Stockton Street between Geary and O'Farrell Streets.
- Install I beams for roof installation between
 Maiden Lane and Geary Street
- Excavation, demolition and roof deck installation operations at Ellis Street
- Begin installing Compensation Grout pipes for building protection along Stockton Street



Life utilities suspended above excavation work on Stockton north of Geary

Three Month Look Ahead

- Progress I-beam, roof deck and waterproofing installation for roof deck construction
- Continue demolition operations at Ellis Street on existing BART structure
- Install new roof on Ellis for BART Station entrance to UMS station
- Begin Union Square Garage (USG) demolition
 for North concourse entrance
- Continue working on Union Square Garage, tieback installation, micro-pile installation and demolition
- Continue jet-grouting operations on Stockton
 Street between Geary and O'Farrell Streets
- Install new roof on Station between Maiden Lane and Geary Street

Union Square Market Street Station Construction - Continued

Contract Details						
Contract Awarded:	May 21, 2013					
Notice to Proceed:	June 17, 2013					
Substantial Completion:	February 10, 2018					
Contract Award Value:	\$294,030,590					
Modifications to Date:	\$90,000					
Current Contract Value:	\$294,120,590					

UMS Three Month Schedule


Budget/Expenditures

Expenditures to Date	\$105,087,293
Current Budget	\$299,030,590

ity ID	Activity Name	user_led1				2015			
			Mar	Apr	May	Jun	Jul	Aug	Т
CENTRAL SUB	WAY PROJECT			1000					
Construction Ph	ase								
Construction CN-1	300								
Construction UMS S	Station P-1253								
UMS.03.30.210.2b	UMS_Cure Concrete - Roof Deck and Pile Cap - Sta 136+28 to Sta 136+64			UMS	03.30.21	0.26			
UMS:23.31.0045	UMS_ Install Temporary Ventilation & Utilities			UMS	23.31.00	46			-
UMS.02.41.1750	UMS_ Install Temporary Vehicular Circulation at Union Garage			UMS	02.41.17	50			
UMS.23.34.0415	UMS_CN_Install Temporary HVAC Exhaust Duct (In Union Square Garage Lvl 4)		-	UMS	23.34.04	15			
UMS.31.20.205.2b	UMS_Backfill Roof Section To Subgrade & Move Skid - Sta 136+28 to Sta 136+6			UM:	5.31.20.20	05.2b			
UMS.31.20.202.2b	UMS_Excavate To Compensation Grout Level - Sta 136+28 To Sta 136+64			I UM	5.31.20.20	02.20			
UM5.31.20.202.3b	UMS_Excavate To Compensation Grout Level - Sta 136+64 To Sta 137+00			D UN	15.31.20.2	202.36			
UMS.31.32.100.3a	UMS_Jet Grout Stockton St East/West Side for Water Seal Rig#1 Pour 3A			UN	15.31.32.1	100.3a			
1300 01 12 17 15b	Special Events: Post- Moratorium Coordination - Stockton Street			13	00 01 12 1	17 15b			
UMS.02.41.0060	UMS_Demo Garage Roof Slab			UN 🗖	AS.02.41.0	0060			
UMS.33.11.0100	UMS_ Install New 8" Water Main - South Side Ellis St			I UN	AS.33.11.0	1100			
UMS.31.43.510.3b	UMS_Install Compensation Grouting Tubes - Apple Store Sta 136+64 to 137+00			B UN	AS.31.43.	510.35			
UMS.31.32.105.1a	UMS_Jet Grout Piles Stockton St East/West Side for Water Seal Rig#1 Pour 1A			U	AS.31.32.	105.1a			
UMS.31.43.510.2b	UMS_Install Compensation Grouting Tubes - Apple Store, Armani Sta 136+28 to			🖬 U	MS.31.43.	510 2b			
UMS.31.41.0240	UMS Install Sheet Piles @ Access Shaft #2 (O'Farrell)*	1			UMS.31.4	41.0240			
UMS.33.31.200.3b	UMS_Install Utilities, OCS Pier #3, & Backfill Street - Sta 136+64 to Sta 137+00				UMS.33.3	31.200.36			
UMS.31.32.105.2a	UMS_Jet Grout Stockton St West/East Side for Water Seal Rig#2 Pour 2A				UMS,31	32 105 2	a		-
UMS.31.32.0070	UMS_Jet Grout Under South Wall Footings - USG				UMS.	31.32.007	o		
UMS.31.50.0250	UMS_Excavate. Lag & Support @ Access Shaft #2 (O'Farrell)			E		5.31.50.00	250		
UMS.31.32.105.3a	UMS_Jet Grout Stockton St East/West Side for Water Seal Rig#1 Pour 3A				UM	5.31.32.1	05.3a		
UMS.31.20.1365	UMS_Shore Tunnel and ready for break in- Sta 132+50 To North Headwall	1			UN	AS 31.20.	1365		
UMS2030	UMS Tunnel Interface Finish Cross Passages 3 & 4 (Reg'd Feb 26, 2015)	1	11-			JMS2030			
UM5.31.50.0260	UMS_Install Temporary Lid @ Access Shaft #2 (O'Farrell)					UMS.31	50.0260		

UMS North End and South End Jet Grouting

Jet Grouting - 23 of 398 Completed



Yerba Buena/Moscone Station

Contract 1300 - Work Package 1255



Description of Work

Station finishes, AC and DC Traction Power substations elevators, escalators, lighting, emergency ventilation fans, HVAC fire alarm/ suppression/ protection, slurry wall top-down construction, settlement monitoring, building protection, PA, CCTV, signage, installation of fare collection equipment and station start-up and commissioning.

Current Status

- West side slab construction for station box on 4th Street in three segments, each 113' long. Segment 1 (from north headwall to just north of Clementina), topping slab installed, utility installation and backfill in progress; Segment 2 (crossing Clementina) concrete placed, waterproofing and topping slab installation in progress; Segment 3 (to Folsom Street), concrete placed
- Completed removal of Class I contaminated soil from former gas station (top ~6' containing lead)
- Archaeological monitoring in progress
- Shoring, excavation, and mudslab placement for headhouse roof slab on Clementina Street in progress

Work Expected Next Month

- Completion of west side roof Segments 3 and roof slab under Clementina Street
- Continue utility installation above west side station box roof
- Utility installation in vicinity of 4th Street at Folsom
- Archaeological Monitoring of excavation.



Workers review site drawings surrounded by a large rebar cage which will become part of the station roof.

Three Month Look Ahead

- Complete west side roof slab construction
- Perform Archaeological Monitoring
- Complete utility installation above west-side roof
- Restore west side roadway section on 4th Street and switch over to east side.
- Continue headhouse excavation and begin east side station box roof excavation

Yerba Buena Moscone Station Construction - Continued

Contract	Details
Contract Awarded:	May 21, 2013
Notice to Proceed:	June 17, 2013
Substantial Completion:	February 10, 2018
Contract Award Value:	\$158,089,000
Modifications to Date:	(\$1,833,869)
Current Contract Value:	\$156,255,131

Budget/Expe	enditures 🔺
Current Budget	\$163,089,000
Expenditures to Date	\$61,719,593

YBM Three Month Schedule

ctivity ID	Activity Name		2015							
		Mar	Apr	May	Jun	Ju				
CENTRAL	SUBWAY PROJECT		1000	-		1				
Constructio	on Phase									
Construction	CN-1300									
Construction	YBM Station P-1255									
YBM,03.30,85	50 FRP OCS Pole Foundations (4 locations)- West Half Roof Slab		YBM.03.	30.850						
YBM 33.11.74		YBM.33	11.740							
YBM.31.50.109 Shore Existing Tunnels				<u> </u>	YBM.31.50	.109				
YBM.33.11.75	0 Auxiliary Water Supply system (AWSS) work/Test- West Half Roof S	lab		BM.33.11.750						
YBM1040	YBM Tunnel Interface Finish Cross Passages 1-5 (Reg'd Feb 26, 201	5)		• Y	BM1040	£				
YBM.31.23.14	0 Backfill - West Half Roof Slab		YB	M.31.23.140						
YBM.33.11.76	0 Install Water Lines (20", 12", 8")/ Test- West Half Roof Slab		-	YBM.33.11.7	60	-				
YBM 26.05.08	340 Install Electrical Conduit- West Half Roof Slab			YBM.2	5.05.0840					
YBM.31.11.25	5 Place 12" Concrete Base/AC- West Half Roof Slab			YI	3M.31.11.255	1				
YBM.31,50.10	09 Shore Existing Tunnels				YBM.31.50.	109				

Systems, Trackwork, & Surface Station

Contract 1300 - Work Package 1256

Description of Work

The Work under package 1256 for the construction of Surface, Track and Systems (STS) includes light rail track and systems, track invert, track safety walkways, constructed in guideway tunnels, emergency cross-passages, and three subway stations; light rail track and systems constructed on the 2,000 foot surface for the alignment from the tunnel portal, south to the tie-in to the existing Muni T-Line at Fourth and King Streets; and the surface Fourth and Brannan Street (FBS) Station.

Current Status

- Completed AT&T ductbank installation
- Contractor submitted 100% design of Design-Build 78" sewer
- Contractor progressing toward 100% design of 48" sewer and 36" sewer force main
- Completed 12" and 18" sewer installation
- Completed cast-in-place drilled piles for 4th/Brannan Station
- Continue Muni ductbank installation
- Started 78" sewer rehabilitation

Work Expected Next Month

- Install waterline, AWSS, 36" force main
- Continue Muni ductbank installation
- Continue 78" sewer rehabilitation

Three Month Look Ahead

- Waterline installation
- AWSS installation
- Muni ductbank installation
- Cast-In-Place Drilled Piles
- 36" sewer force main installation
- 78" sewer rehabilitation



A single lane of traffic is open on both the east and west side of the street south of Bryant, surrounding sewer reconstruction operations in the middle of the roadway.

Systems, Trackwork, & Surface Station Construction - Continued

Contract Details						
Contract Awarded:	May 21, 2013					
Notice to Proceed:	June 17, 2013					
Substantial Completion:	February 10, 2018					
Contract Award Value:	\$139,989,000					
Modifications to Date:	\$80,170					
Current Contract Value:	\$140,069,170					

Budget/Expenditures

Expenditures to Date

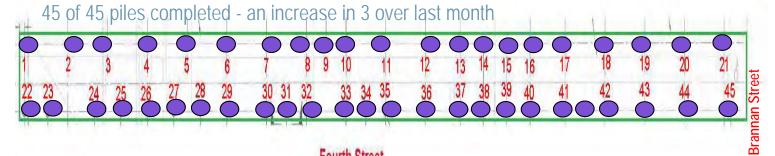
Current Budget

\$144,989,000 \$20,251,933

Systems, Track and Surface Station Three Month Sch	edule
--	-------

Mity ID	Activity Name	2015					
		Mar	Apr	May	Jun	Jul	P
CENTRAL SUE	SWAY PROJECT					1	
Construction P	hase					i.	
Construction CN-1	300					1	
Construction STS	P-1256					1	
MPS-BID-631	Install MRY Duct Bank 4th/Brannan		MPS	-BID-631		1	
MPS-BID-591	78" Sewer Excavate/Lay/Backfill			MPS-BI	D-591	1	
STS.33.51.115	STS_PG&E Design Detail Period: Utilities: Gas Distribution 6" Main/Casing - 4th St -Bryant To Welsh S				s s	TS 33 51 1	15
STS.33.31.420	STS_Install New CB's Manhole, 10" & 15" Sewer Piping @ 4th St/Townsend - West Side		STS.3	3.31.420		1	
STS.33.11.340	STS_Install: Utilities: Track Drainage- 4th St (Brannan St To Bluxome St)		STS.3	3.11.340		ê.	
STS.33.51.150	STS_Pothole: Utilities: Pothole for Gas Distribution		STS.3	3.51.150			
STS.33.31.095	Modify Existing 78" Curved Section Of Sewer Main In Brannan Intersection		🗖 ST	5.33.31.095			
STS.26.05.3730	STS_Pothole Utilities: MRY Ductbanks On/Off 4th Street		— s	TS.26.05.373	0	-	
STS.33.11.350	STS_Instal: Utilities: Track Drainage- 4th St (Bluxome St To Townsend St)		🗖 s	TS.33.11.350	5	5	
ST S.33.11.360	STS_Install: Utilities: Track Drainage- 4th St (Townsend St To King St Tie-in)			STS.33.11	.360	-	
STS.33.31.380	STS_Instal New Offset Sewer Manhole @ 4th St/Townsend		0	STS.33.	31.380	į	

4th Street Surface Station Platform Pile Progress



Fourth Street

Program Components

Community Outreach

Outreach public information, events and presentations for March 2015 include:

- None scheduled for this month
- Work on relocation of the bus stop in Chinatown, and coordinated field meeting with DPW street inspector for minor sidewalk encroachment permit
- Updated Supervisor 3 office on the status of activity such as potholing activity and upcoming relocation of the bus stop
- Posted detour signage for reroute of the 38 Geary for potholing work in the evening hours for approximately 5 days

Outreach in Support of Mitigation and Monitoring

Team members participated in weekly progress meetings related to Stations, Tracks and System construction and address neighborhood concerns.

Outreach and communication efforts continue in Chinatown, Union Square, and SoMa.

Weekly construction update emails sent to list of approximately 600 residents and stakeholders. Distributed monthly construction update to STS and CTS neighborhood, CTS flier are bi-lingual.

Media Coverage

Central Subway Media Coverage							
Date	Title (with link to story)	Source	Reporter/Writer				
3/18/15	<u>Central Subway - Union Square Market Street</u> <u>Station (UMS)</u>	Design By The Bay	RCCO				
3/18/15	When the T-Third starts running up the Central Subway	unknown	Muniverse				
3/20/15	Muni Map Indicates Central Subway is Now Fully Armed and Operational Battle Station	San Francisco Magazine	Joe Eskenazi				

Quality Assurance

Quality Assurance monthly activity of oversight, surveillance, audits, proactive feedback and QA records actively involves the Project construction management staff, the resident engineers, the two prime construction contractors and their subcontractors.

Stations and Systems Contract CN1300 Quality Assurance Monitoring – On Going

- UMS roof beam to pile WF installation TPC (no activity during this month anticipated to begin April 2015)
- UMS Water Proofing Subcontractor Waterproofing Experts (no activity during this month anticipated to begin April 2015)
- UMS Jet Grout Subcontractor, continuation of Jet Grout qualification testing on the West side of Stockton (due to issues related to TPC not following established testing protocols, the test columns were relocated North of the original test area) - Layne
- CTS Slurry Wall Panels preparation and/or repairs (CNCRs have been written to address the issue of some of the slab mechanical couplers not being as shown on the design dr
- YBM Slurry Wall Panels to roof slab and subsequent interior slabs
- YBM Water Proofing Subcontractor Waterproofing Experts
- Daily Inspection Reports

Smith Emery - TPC's laboratory and Inspection Services – including Special Inspections)

- Preparatory and Initial Phase Meetings as required by Specification Section 01 45 00. Attendance/ participation of these vital meetings (Contractor is not allowed to start work until such time that all perquisite requirements have been met which continues to greatly facilitates all work being done to the strict requirements of the Contract Documents, the "first time") continues to consumes a significant percent of PQM's schedule.
- Bi-Weekly and ad hoc Quality Task Force Meetings are attended primarily to assist and support the Contractor's QC effort

Weekly Instrumentation/Monitoring and Construction Management Task Force (CMTF) Meeting Progress Meetings for C1300, STS, YBM, UMS and CTS

Document comment and review:

- Contractor's submittals, e.g., review of welding, concrete and other Quality related submittals/ comments as requested to support the RE's and CM, and RFIs related to quality.
- QA Staff continues random/spot checks of the 1300 Contractor's Field Testing lab results; items requiring further action/investigation (missing or inconsistent data, compressive strength results that appear to have a very broad range of values and such) are brought to the attention of the Contractor.
- Review of updated CNCR logs and CNCRs that provide guidance to REs regarding content, accuracy of the disposition and confirmation close-out is correct – TPC QC is to currently in the process of making the CNCR Log better/more useful) make the descriptions, status more accurate and concise and, ii) to add a comments section to the CNCR log regarding items such as why a Repair dispositioned CNCR can't be closed because the repair will not be performed until a later date).

Quality Assurance - Continued

QA Issues:

- TPC Management not honoring TPC QCM Stop Work Notification (SWN)– TPC QC has issued an internal Corrective Action Request (CAR #4) documenting what transpired and is currently awaiting response from the TPC Program Executive regarding what actions are to be taken to prevent recurrence of the failure to abide by the QCM's SWN. Note that the 01 45 00 Contractor Quality Control Specification Section requires that the CQM has the ability to issue SWNs).
- The use of Requests for Information (RFI) to obtain the Engineer's approval of suggested repairs associated with work that is the subject of a Repair dispositioned CNCR in lieu of using the CNCR process. TPC is of the strong opinion that the CNCR process is too slow to obtain the Engineer's approval of suggested repairs contained within all Repair dispositioned CNCR and as such, RFIs are being misused (RFIs are only to used to obtain clarification of Contract Documents). No repairs are allowed to be made until the Repair dispositioned CNCR's suggested repair procedure has been approved by the Engineer which means that the RFI must be attached and referenced in the CNCR which only complicated the process because both the CNCR and RFIs must be processed before the repair can be made.



Quality Assurance - Continued

QA Concerns:

- TPC's management and administration of their Sub Contractors. TPC's Project Engineers in particular still appear to be not involved with the actual on-going work as well as not scrutinizing and evaluating the adequacy of Sub Contractor's submittals. It is not uncommon for TPC production personnel to not be present at Preparatory and Initial Phase Meetings; only TPC's Subcontractors and TPC QC are always present.
- TPC's Project Manager, Project Engineer's and Field Supervision's support of the implementation of TPC's Quality Control Program (see above regarding Preparatory and Initial Phase Meetings).
- The amount of internal TPC engineering support to the TPC Field Superintendents seems to impart significant burdens related to the adequacy of Sub Contractor submittals upon the Superintendents. Of late, this has manifest itself at the 2nd and 3rd YBM roof placements. The RE and QA Staff are in the process of assisting TPC QC in developing effective corrective action(s).
- Performance of UMS Jet Grouting

Tunnel Contract CN1252 Quality Assurance Monitoring – On Going

Current QA Monitoring of the Implementation of the Contractors Quality Control Program:

- 1. Repair of precast segment tunnel liners
- 2. Installation of the tunnel cross-overs
- 3. Determination/and execution of the repair of the CP 5 localized failure which includes assurance that sufficient instrumentation is in place and monitored/reported to prevent another localized freeze failure.
- 4. Construction of the Tunnel Portal structure
- 5. Monitoring and evaluation of instrumentation and resulting data.
- 6. Turn-over of Quality Documentation

Document comment and review:

- QA Staff continues random/spot checks of the 1252 Contractor's Field Testing lab results; items requiring further action/investigation are brought to the attention of the Contractor.
- Review of CNCR logs and CNCRs for closeout and on-going work

QA Issues:

Repairs made to tunnel liner segments and preparation for revising instrumentation and ground freezing piping, densification of soil and restoration of the street above Cross-Passage 5.

- Contractor's Field repairs of tunnel liner segments per approved procedures.
- Open CNCRs that await closing as a function of required liner repairs.
- Turn-over of final Barnard Impregilo Healy Quality Documentation as contract completion approaches.

Quality Assurance - Continued

QA Concerns:

Repairs made to tunnel liner segments and preparation for revising instrumentation and ground freezing piping, densification of soil and restoration of the street above Cross-Passage 5.

- Contractor's Field repairs of tunnel liner segments per approved procedures.
- Open CNCRs that await closing as a function of required liner repairs.
- Turn-over of final Barnard Impregilo Healy Quality Documentation as contract completion approaches.

Other Program QA Practices Implemented

- Close-out of Corrective Action Requests: Close outs continued from Quality Assurance staff's Audits, Surveillances and PMOC Quarterly Reviews. The status is tracked in the Corrective Action Log that is provided to the project team and the FTA PMOC.
- On-going indoctrination to the CSP Quality Program continues on a one-to-one basis as new personnel are added to the PM/CM Staff.

Risk Management

Risk Mitigation Management Meeting No. 68 was held on March 10, 2015. The Risk Assessment Committee reviewed and discussed Risks that include Construction Risks with ratings above 6; Remaining Requirement and Design Risks; and, any New Risk Assessment and Mitigations identified to date.

Program Safety & Security

The San Francisco Municipal Transportation Agency is committed to the highest practical level of safety and security standards and practices in the public transit industry. The Safety and Security Management Plan (SSMP) components are reported on below as appropriate including, Safety and Security Committee, the Fire Life Safety and Security Committee the Construction Conformance Verification and Documentation and Contractor Safety and Security.



An excavator constructs a muck pit used in drilling operations north of O'Farrell.

Program Safety & Security - continued

Safety Summary for Stations Systems Track Construction

Table 1300 summarizes the Month to March 2015 and Project to Date for the Stations, Systems and Track Construction contractor and subcontractors. Table 1300 shows that no recordable accidents took place in March.*

Project Safety Record - Contract 1300

	SAFETY GOALS OSHA Recordable Accidents, <3.4 Lost Time Cases, <1.6						
Through Month End - MAR 2015							
JOB TO DATE	Tutor	Subs	Total Project	Rate*			
OSHA Recordable Accidents	0	0	0	0.00			
Job Transfer or Restricted Duty Cases	0	0	0	0.00			
Lost Time Cases	0	0	0	0.00			
Total Project Incidents	0	0	0	0.00			
Man Hours Worked Through M/E March 2015	180,651	308,616	489,267				

YEAR TO DATE	Tutor	Subs	Total Project	Rate*
OSHA Recordable Accidents	0	0	0	0.00
Job Transfer or Restricted Duty Cases	0	0	0	0.00
Lost Time Cases	0	0	0	0.00
Total Project Incidents	0	0	0	0.00
Man Hours Worked Through M/E March 2015	44,881	52,398	97,279	

* Rate is calculated based on number of incidents divided by total number of man hours worked multiplied by 200,000 man hours. OSHA Recordable Accidents - 2008 Construction Industry Rate for Highway, Street, and Bridge Construction = 3.9

Program Safety & Security - continued

Safety Summary for Tunnels Construction

Table 1252 below summarizes the Job to Date and Year to Date Tunneling Contractor's Safety Record based on field work reporting of incident per man hours worked. There were no recordable accidents this month.^{*}

Project Safety Record - Contract 1252	SAFETY GOALS				
	OSHA Recordable Accidents, <3.8				
Through Month End - MAR 2015	Lost Time Cases, <1.3				
JOB TO DATE	BIH	Subs	Total Project	Rate*	
OSHA Recordable Accidents	6	4	10	2.41	
Job Transfer or Restricted Duty Cases	7	0	7	1.69	
Lost Time Cases	0	1	1	0.24	
Total Project Incidents	13	5	18	4.34	
Man Hours Worked Through M/E - MAR 31, 2015	493,349	335,884	829,233		
YEAR TO DATE (Month , Day, Year to Month, Day, Year)	BIH	Subs	Total Project	Rate*	
OSHA Recordable Accidents	0	2	2	0.00	
Job Transfer or Restricted Duty Cases	0	0	0	0.00	
Lost Time Cases	0	1	0	0.00	
Total Project Incidents	0	3	3	19.55	
	21,693	8,993	30,686		

OSHA Recordable Accidents - 2008 Construction Industry Rate for Highway, Street, and Bridge Construction = 3.9

Technical Capacity

As part of our effort to focus the program towards the delivery of the Stations Contract, the key leadership appointments within the Central Subway management team had changed in March. These organizational changes will re-affirm our efforts on the construction support infrastructure necessary to ensure the successful delivery of this Program.

Deputy Program Director/Project Services will lead and is responsible for Contract Administration/Reporting, Document Control, Project Control and Configuration Management.

Program Manager for Program Delivery will lead and is responsible for delivering all program construction. Reporting directly to the Program Director and will be responsible for managing all construction management staff delivering the Chinatown, UMS, Yerba Buena/Moscone, Systems and Tunnel contracts.

The Cost Analyst Dorothy Lin started work this month.



An excavator removes soil at the intersection of Ellis and Stockton. Here, workers will first excavate and then reconstruct the pedestrian passageway accessing Powell Station.

Staffing

The Central Subway Staffing Table shows Planned and Actual full-time equivalent staff (FTEs) working on the Program by organizational function and responsibility.

	Jan-2	2015	Feb-2015		Mar-2015		
	Planned	Actual	Planned	Actual	Planned	Actual	
Project Management							
Program Management	7.00	7.43	7.00	7.43	7.10	7.00	
Quality Assurance	2.25	2.60	2.25	2.60	1.80	2.30	
Contract Administration	1.40	1.40	1.40	1.40	1.40	1.40	
Community Outreach	5.50	5.50	5.50	5.50	5.50	5.50	
Finance	1.90	1.90	1.90	1.90	2.00	2.00	
Project Controls	6.60	5.23	6.60	5.23	5.80	6.10	
Subtotal	24.65	24.06	24.65	24.06	23.60	24.30	
Construction Management							
CM - CN 1252	7.23	8.85	7.23	8.85	4.00	4.00	
CM - CN 1300	26.98	26.40	26.98	26.40	30.00	25.70	
Design Support - CN 1252	0.50	0.40	0.50	0.50	0.90	0.85	
Design Support - CN 1300	6.43	6.00	6.43	5.80	12.40	10.75	
Subtotal	41.13	41.65	41.13	41.55	47.30	41.30	
Start Up							
Start Up / Safety & Security	2.00	2.10	2.00	2.10	3.00	2.10	
Subtotal	2.00	2.10	2.00	2.10	3.00	2.10	
Total	67.77	67.81	67.77	67.71	73.90	67.70	

Third-Party Agreements

In January 2015, the court issued a decision on the amount payable to the property for the single outstanding access license, for compensation grouting, at 19 Stockton Street, adjacent to the Union Square / Market Street Station. The City Attorney's Office is reviewing the decision and assessing its options for appeal.

Installation of instrumentation within the building is complete. Project staff continue to communicate with the property owner regarding upcoming compensation grouting installation work .

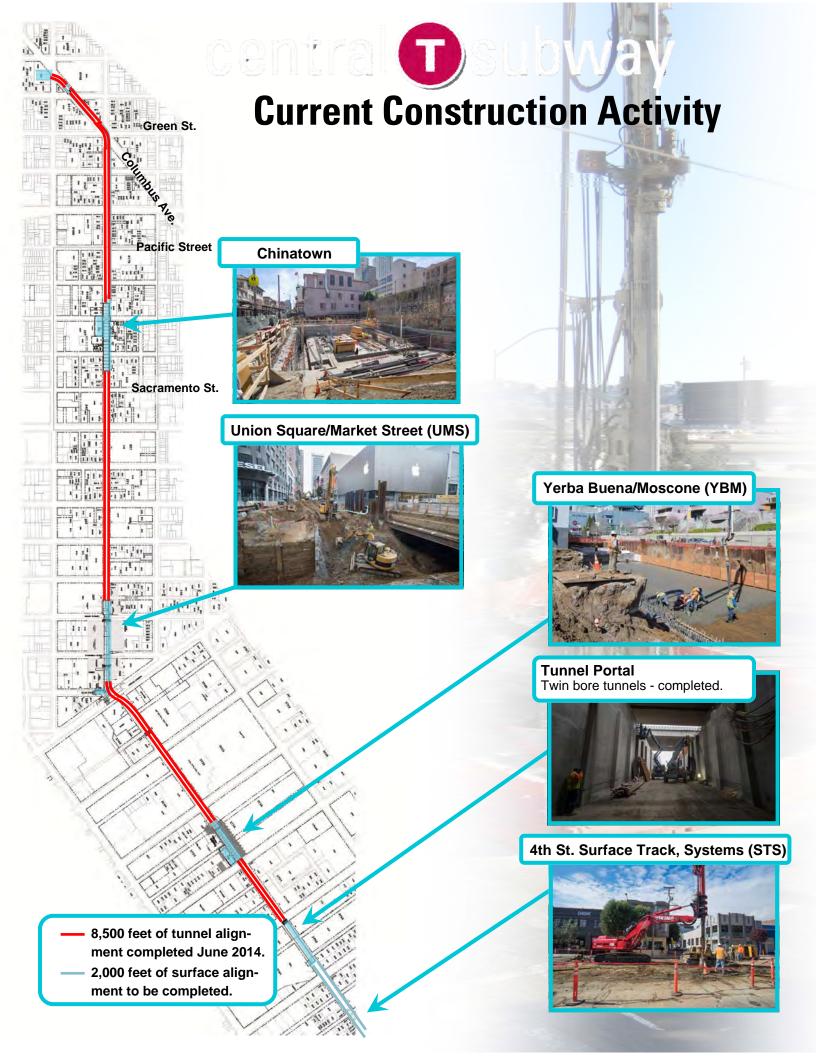
LRV Procurement

The SFMTA light rail vehicle procurement continues to schedule the 24 LRVs that will be part of the Central Subway start up to be ready for service testing and training by mid 2018 in order to begin use at the start of Central Subway service in December 2018.

The SFMTA Board authorized award of the contract on July 15, 2014 to Siemens for up to 260 cars, which includes a base contract of 175 cars for a total of \$648 million, with an option to acquire up to 85 more, bringing the overall total to 260 cars. On September 19, 2014 Mayor Edwin Lee approved the contract.




With this portion of the roof slab complete, workers are now installing sewer and water lines before backfilling the remainder of this portion of the work site.




CTS



A temporary "rat slab" is being constructed as the bottom of a form which will he used to build the future roof slab of the station.



Heavy equipment and other construction materials are moved around the site using a large crane, as well as some support equipment.



This large rebar cage will become a beam spanning the width of the site. Escalators will descend from this point, bringing customers to the station interior.




This "sink" will eventually be excavated, creating a large hole where escalators will shuttle customers to and from the station interior.

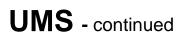
UMS




Work to excavate the Ellis Street entrance to Powell BART/Muni Station uncovered temporary shoring used to construct the original interior walls.



After the entrance structure was uncovered, workers removed the roof. Live utilities have been temporarily suspended from steel I-beams spanning the site.





Live utilities have been suspended from a lattice of steel I-beams spanning the width of the roadway, while excavation efforts are underway below.



The slanted roof of the former escalator adjacent to the Apple Store can be seen here, recently removed ahead of further excavation and demolition work.

YBM



A worker stands with a remote control system, moving the arm of the concrete boom pump around the site for easy access.

YBM - continued




Workers begin installing rebar for a beam crossing the point separating the station headhouse and the platform roof.



An inspector talks to a worker while a crew removes excess concrete from the top of the slurry wall behind them, to expose rebar which will be tied in to the new roof structure.

Tunnel and Portal



Workers perform finishing work atop the walls creating the structural interior of the tunnel portal, below the I-80 overpass on 4th Street.



The barrier and curbs approaching the tunnel portal entrance can be seen here being constructed. Rebar is laid down, and concrete is poured creating a curved structure.

Tunnel



Workers can be seen smoothing the top of a concrete wall separating a future traffic lane from trains entering the tunnel portal.




A finished concrete wall can be seen after traffic has been reopened along 4th Street between Harrison and Bryant.

<image>


A rotary drill rig with greater vertical clearance was brought in to finish the last half dozen piles for the foundation of the 4th and Brannan Station platform.



A telehandler lifts one of several steel pile casings used to construct foundation piles at the 4th and Brannan Station site.



Before a road bed can be constructed for surface tracks south of Brannan, a century-old sewer is being uncovered and rebuilt with reinforced concrete.



Potholing to locate utilities is being performed on 4th Street north of King, across from the Caltrain Station.



Appendix A

DETAIL COST REPORTS

1. PROJECT COST

The Current Cost Estimate (CCE) for the Central Subway Project is **\$1.578 billion** in year of expenditure dollars (\$YOE). This total project cost is shown at the top of Report 7.1, Program Project Budget, below. This capital cost projection incorporates allocated and unallocated contingencies to cover the risks associated with the project completion.

Total net incurred costs for the project are \$772.37 million, an \$9.92 million increase over last month. The cost to date figure reflects expenditures through FAMIS 786 Report (\$732.78 million) plus the utilities joint trench Form B Reimbursement payment (\$10.03 million), invoices currently being processed (\$17.59 million) and estimates of outstanding pay requests (\$11.97 million). This incurred amount equals 48.94% of the total project budget of \$1.578 billion.

The current funding level to date is \$1,029.79 million. This represents 65% of the total project budget.

CONTRACT	PP NO	PP PERIOD TO	PROG PYMT AMOUNT	CONTRACT	PP NO	PP PERIOD TO	PROG PYMT AMOUNT
CS155.1	50	1/31/2014	\$ 19,772.00	CS155.3	55	10/31/2014	\$ 43,685.6
CS155.1	51	2/28/2014	\$ 13,963.00	CS155.3	56	11/30/2014	\$ 55,658.0
CS155.1	52	3/31/2014	\$ 35,640.00	CS155.3	57	12/31/2014	\$ 51,670.
CS155.1	53	4/30/2014	\$ 20,527.00	CS155.3*	58	1/31/2015	\$ 36,919.
CS155.1	54	5/31/2014	\$ 30,702.00	CS155.3*	59	2/28/2015	\$ 57,508.
CS155.1	55	6/30/2014	\$ 21,712.00	CS155.3*	60	3/31/2015	\$ 70,302.
CS155.1	56	7/31/2014	\$ 38,474.00	Contract 1252	37	2/28/2015	\$ 1,768,919
CS155.1	57	8/31/2014	\$ 42,393.00	Contract 1252*	38	3/30/2015	\$ 1,482,588
CS155.1	58	9/30/2014	\$ 39,232.00	Contract 1300	14	2/28/2015	\$ 13,264,675
CS155.1	59	10/31/2014	\$ 36,256.00	Contract 1300*	15	3/31/2015	\$ 7,189,049
CS155.1	60	11/30/2014	\$ 22,204.00	CS149	70	11/30/2014	\$ 568,375
CS155.1	61	12/31/2014	\$ 19,820.00	CS149	71	12/31/2014	\$ 935,082
CS155.1*	62	1/31/2015	\$ 20,970.00	CS149*	72	1/31/2015	\$ 650,000
CS155.1*	63	2/28/2015	\$ 19,070.00	CS149*	73	2/28/2015	\$ 685,000
CS155.1*	64	3/31/2015	\$ 16,373.00	CS149*	74	3/31/2015	\$ 685,000
CS155.2	55	9/30/2014	\$ 130,948.00	CS156.1	47	12/31/2014	\$ 49,941
CS155.2	56	10/31/2014	\$ 134,792.00	CS156.1*	48	1/31/2015	\$ 80,000
CS155.2	57	11/30/2014	\$ 111,800.00	CS156.1*	49	2/28/2015	\$ 80,000
CS155.2	58	12/31/2014	\$ 116,531.00	CS156.1*	50	3/31/2015	\$ 80,000
CS155.2*	59	1/31/2015	\$ 159,298.00	other accruals*		3/31/2015	\$ 404,131
	10000		 and the second se	Parameter and a second s			

* Estimated Amount

\$ 29,564,656.27

2. CONTINGENCY ALLOCATIONS AND USAGE

2/28/2015

3/31/2015

\$

\$

CS155.2*

CS155.2*

60

61

The current Total Project Contingency is \$80.97 million, which is a \$59.03 million unfavorable balance against the current Minimum Contingency level of \$140 million. The Contingency Drawdown Curve is shown in Report 7.3. Follows by Report 7.4 Contingency Management Trend Report with the Remaining Contingency after Approved Changes Deducted contingency items in column "i".

124,730.00

150,943.00

In this reporting period, Contract 1252 Tunnel had processed one contract modification for the amount of \$112,102. SFPUC reimbursed Contract Modification #48 for North Beach Water Main Additional Work carried out in Contract 1252 Tunnel. Contract 1300 Stations Page 1 of 4 had not processed any contract modification. Refer to Report 7.5 for approved contract modification and potential changes.

3. BUDGET TRANSFERS

No budget transfers in this reporting period.

4. <u>FORM B</u>

The Utilities Joint Trench Form B Details is listed in the Table A2 below. Total utilities joint trench Form B Reimbursement payment to three construction contracts is \$10.03 million.

TABLE A2: UTILITIES JOINT TRENCH FORM B DETAILS	[A] JAN 2014 BUDGET	[B] Expended to Date	Associated Cost Account
1.3.491.07.900.01 - FORM B - CN1250 UTILITY REIMBURSEMENT	(2,275,419)	2,463,325	1.3.081.07.040.02 - 1UTL:SITEWORK: UTILITIES & RELOC
1.3.491.08.900.01 - FORM B - CN1251 UTILITY REIMBURSEMENT	(7,618,412)	3,608,217	1.3.082.08.040.02 - 2UTL:SITEWORK:UTILITIES&RELOCATE
1.3.491.02.900.01 - FORM B - CN1252 UTILITY REIMBURSEMENT	(254,050)	3,958,658	1.3.083.02.040.02 - TUNN:SITEWORK:UTILITIES & RELOCATE
1.3.491.03.900.01 - FORM B - UMS: CN1300 UTILITY REIMBURSEMENT	(528,370)		
1.3.491.04.900.01 - FORM B - CTS: CN1300 UTILITY REIMBURSEMENT	(451,703)	2	
1.3.491.05.900.01 - FORM B - YBM: CN1300 UTILITY REIMBURSEMENT	(100,000)		
1.3.491.09.900.01 - FORM B - STS; CN1300 UTILITY REIMBURSEMENT	(1,000,000)		
TOTAL	(12,227,954)	10,030,200	

5. EARNED VALUE (EV) ANALYSIS

For March the Earned Value Analysis below reports the Planned Value, Earned Value, Percent Complete and resulting indexes:

March Earned Value

Overall Budgeted Cost:	\$ 1,578,300,000
Planned Value:	837,667,203
Earned Value:	770,146,487
Actual Cost:	772,374,775
Schedule Performance Index (SPI):	0.92
Cost Performance Index (CPI):	1.00
Percent Complete:	48.65%

Over all, the program is 48.65% complete, on schedule (with an SPI of 0.92) and on budget (CPI 1.00). The Earned Value Cash Flow is shown in Report 7.2 below.

Earned Value Analysis and Definitions

SPI is a measure of schedule efficiency on a project. It is the ratio of earned value (EV) to planned value (PV). A SPI equal to or greater than one indicates more work was completed than planned and a value of less than one indicates less work was completed than planned. A value of less than 0.9 is unfavorable.

CPI is a measure of cost efficiency on a project. It is the ratio of earned value (EV) to actual cost value (AC). A CPI equal to or greater than one indicates a cost under run and a value of less than one indicates a cost overrun. A value of less than 0.9 is unfavorable.

Cost Element Group	Planned Value (Primavera)	Earned Value (Primavera)	Actual Cost (SFMTA Cost Accounting (SAP)
Prelim. Engineering	Expenditure Plan Level of Effort (LOE)	Equals to Planned Value (LOE)	Time Keeping; Vendor Accruals and Invoices
Final Design	Expenditure Plan Level of Effort (LOE)	Equals to Planned Value (LOE)	Time Keeping; Vendor Accruals and Invoices
Procurement	Planned Delivery Date	Actual Delivery Date	Time Keeping; Vendor Accruals and Invoices
Real Estate	Expenditure Plan Level of Effort (LOE)	Equals to Planned Value (LOE)	Time Keeping; Vendor/ Material Accruals and Invoices
Construction	Schedule of Work	% Complete* x Budget at Completion (BAC)	Vendor Accruals and Invoices
Sub-Total	Performance Measurement Baseline (PMB)	Total Earned Value	Total Actual Cost
Below the Line	+ Contingency		
Total	Approved Budget		

The following earning rules are established for each of the phase:

6. FUNDING SUMMARY

The Funding Available Table below shows the total awarded funds to date vs. the total committed funds from the Project's seven funding sources.

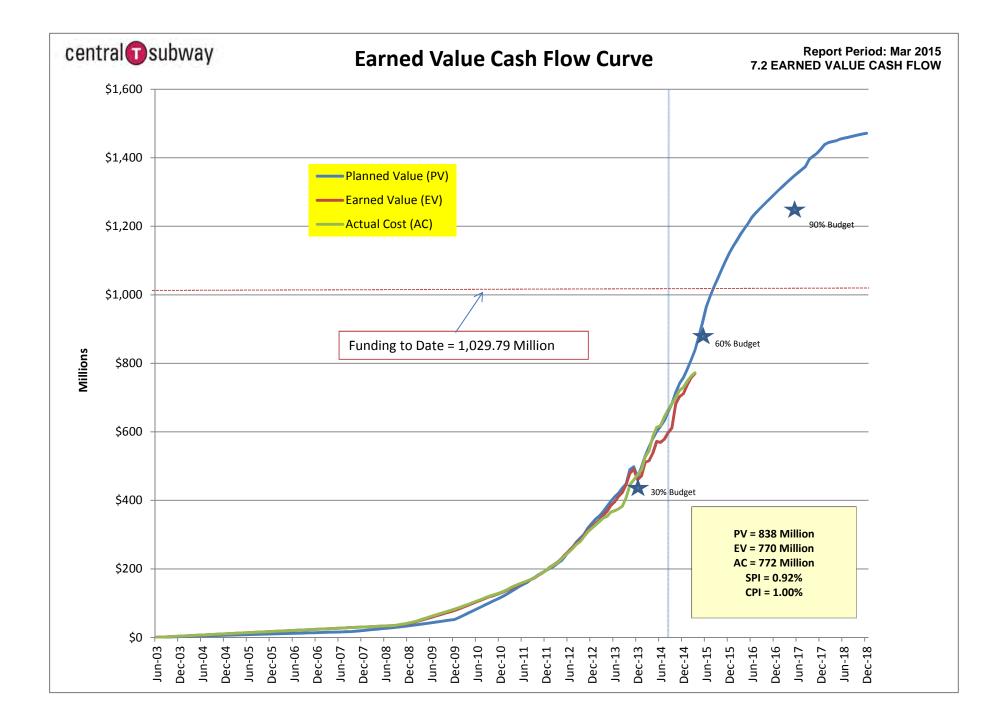
	Fund	ding
	Committed Funding Sources	Total Awarded Funds to Date
Federal		
Sect. 5309-NS	\$942,200	\$469,196
CMAQ	\$41,025	\$41,025
Federal Subtotal	\$983,225	\$510,221
State		
TCRP	\$14,000	\$14,000
State RIP	\$88,000	\$12,498
Prop. 1B (I-Bond) PTIMSE	\$307,792	\$307,792
Prop. 1A (HSR-Bond)	\$61,308	\$61,308
State Subtotal	\$471,100	\$395,598
Local		
Prop. K	\$123,975	\$123,975
Local Subtotal	\$123,975	\$123,975
CPT 544 Total	\$1,578,300	\$1,029,794

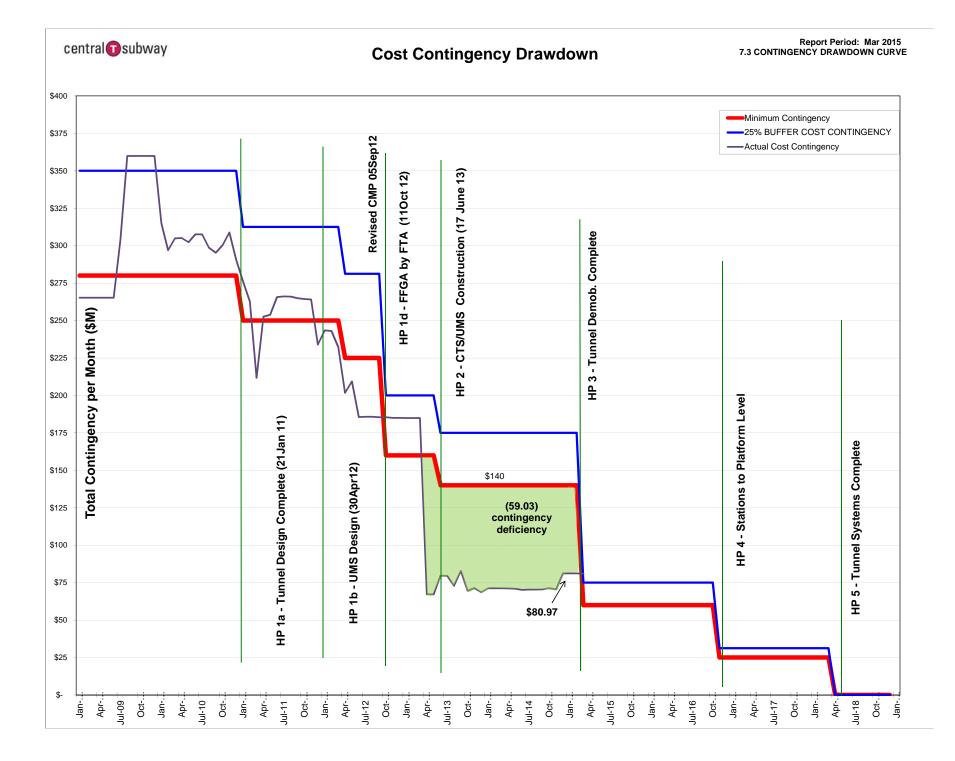
7. LIST OF COST REPORTS

- 7.1 Program Project Budget
- 7.2 Earned Value Cash Flow
- 7.3 Contingency Drawdown Curve
- 7.4 Summary Contingency Management Trend Report
- 7.5 Detail Contingency Usage Report
- 7.6 Budget Revisions: Report sorted by Construction Packages & Soft Costs
- 7.7 Project Budget & Expenditure Report: Sorted by SCC Summary
- 7.8 Budget & Expenditure Report: Sorted by SCC Details
- 7.9 Detail Monthly Expenditure Report: grouped by Project Phase
- 7.10 Cost Report Notes



	Project	Name	Amount	PM	Funding Source	Reporting	Cost Report Notes
1	CPT544	Central Subway Project	\$1,578,300,000	J. Funghi	62% Fed, 30% State, 8% Local	yes	1
		Total:	\$1,578,300,000				
. R	Related S	FMTA Capital Improvement Projects					
	Project	Name	Amount	PM	Funding Source	Reporting	
2	CPT690	TBM Retrieval Shaft Relocation	\$9,700,000	Funghi/Magary	MTA Operating Funds	no	2
3	CPT718	Chinatown Metro Plaza	\$6,980,000	J. Funghi	Transbay Redevelopment	no	3
л	CPT665	Central Subway Project - Goodwill	\$2,367,750	K. Magary	I-Bond Interest	no	4
4	CFI005		<i>42,307,730</i>	K. Mugury	. Bolla litter est	-	-
-	CP1005	MOH - Broadway/Sansome	\$8,000,000	K. Magary	MTA Operating Funds	no	5
4 5	CPT705	MOH - Broadway/Sansome Total:	\$8,000,000 \$27,047,750			no	
5	CPT705	MOH - Broadway/Sansome Total: Ibway Project - Project Offset Credit	\$8,000,000 \$27,047,750 S	K. Magary	MTA Operating Funds		
5 . C	CPT705	MOH - Broadway/Sansome Total: Ibway Project - Project Offset Credit From	\$8,000,000 \$27,047,750 S Amount	K. Magary Index	MTA Operating Funds Notes	Reporting	5
5 1	СРТ705 Central Su 2009-2016	MOH - Broadway/Sansome Total: Ibway Project - Project Offset Credit From Utility Co Form B Reimbursement	\$8,000,000 \$27,047,750 S <u>Amount</u> \$12,227,954	K. Magary Index	MTA Operating Funds Notes Construction contracts	Reporting yes	5
5 C	CPT705	MOH - Broadway/Sansome Total: Ibway Project - Project Offset Credit From Utility Co Form B Reimbursement PG&E - Power Feed Reimbursement	\$8,000,000 \$27,047,750 \$ <u>Amount</u> \$12,227,954 \$7,624,540	K. Magary Index 	MTA Operating Funds Notes Construction contracts Not yet bill PG&E	Reporting yes yes	5 6 7
C	CPT705 Central Su 2009-2016 2017-2019 6/26/2013	MOH - Broadway/Sansome Total: Ibway Project - Project Offset Credit From Utility Co Form B Reimbursement PG&E - Power Feed Reimbursement B BART Elevator	\$8,000,000 \$27,047,750 \$ <u>Amount</u> \$12,227,954 \$7,624,540 \$90,000	K. Magary Index 68CPT544135B	MTA Operating Funds Notes Construction contracts Not yet bill PG&E Not yet rec'd BART Funds	Reporting yes yes yes	5 6 7 8
5 5 1 2 3 4	CPT705 Central St 2009-2016 2017-2019 6/26/2013 11/6/2013	MOH - Broadway/Sansome Total: Ibway Project - Project Offset Credit From Utility Co Form B Reimbursement PG&E - Power Feed Reimbursement	\$8,000,000 \$27,047,750 S <u>Amount</u> \$12,227,954 \$7,624,540 \$90,000 \$2,500	K. Magary Index 68CPT544135B	MTA Operating Funds Notes Construction contracts Not yet bill PG&E	Reporting yes yes yes yes	5 6 7
C	CPT705 Central Su 2009-2016 2017-2019 6/26/2013 11/6/2013 1/27/2014	MOH - Broadway/Sansome Total: Ibway Project - Project Offset Credit From Utility Co Form B Reimbursement PG&E - Power Feed Reimbursement BART Elevator Tutor Perini - CAD Files	\$8,000,000 \$27,047,750 S <u>Amount</u> \$12,227,954 \$7,624,540 \$90,000 \$2,500 \$2,925,296	K. Magary Index 68CPT544135B 68CPT5441236 68W251	MTA Operating Funds Notes Construction contracts Not yet bill PG&E Not yet rec'd BART Funds Deposit to Design Index	Reporting yes yes yes	5 6 7 8 9
5 7 1 2 3 4 5 6	CPT705 Central Su 2009-2016 2017-2019 6/26/2013 11/6/2013 1/27/2014 9/27/2014	MOH - Broadway/Sansome Total: Ibway Project - Project Offset Credit From Utility Co Form B Reimbursement PG&E - Power Feed Reimbursement BART Elevator Tutor Perini - CAD Files SFPUC - Sewer Main SFPUC - 24" Water Main	\$8,000,000 \$27,047,750 S <u>Amount</u> \$12,227,954 \$7,624,540 \$90,000 \$2,500 \$2,925,296 \$328,857	K. Magary Index 68CPT544135B 68CPT5441236 68W251	MTA Operating Funds Notes Construction contracts Not yet bill PG&E Not yet rec'd BART Funds Deposit to Design Index Certified in Contract 1300	Reporting yes yes yes yes yes yes yes	5 6 7 8 9 10
5	CPT705 Central Su 2009-2016 2017-2019 6/26/2013 11/6/2013 1/27/2014 8/27/2014	MOH - Broadway/Sansome Total: Ibway Project - Project Offset Credit From Utility Co Form B Reimbursement PG&E - Power Feed Reimbursement BART Elevator Tutor Perini - CAD Files SFPUC - Sewer Main	\$8,000,000 \$27,047,750 S <u>Amount</u> \$12,227,954 \$7,624,540 \$90,000 \$2,500 \$2,925,296	K. Magary Index 68CPT544135B 68CPT5441236 68W251 68CPT544135A	MTA Operating Funds Notes Construction contracts Not yet bill PG&E Not yet rec'd BART Funds Deposit to Design Index Certified in Contract 1300 Contract 1252 CMod #41	Reporting yes yes yes yes yes yes	5 6 7 8 9 10 11





			CC	ONTRACT COST				CONT	NGENCY		BUDGET	VARIANCE	1
		ORIGINAL CONTRACT VALUE	APPROVED CHANGES	CURRENT CONTRACT	POTENTIAL CHANGES	ESTIMATE AT COMPLETION	ORIGINAL CONTINGENCY	CONTINGENCY ADJUSTMENT	REVISED AUTHORIZED	REMAINING CONTINGENCY	ORIGINAL CONTRACT	BUDGET	
		/	CHANGES	VALUE	CHANGES	COMPLETION	/	TRANSFERS	CONTINGENCY	AFTER	VALUE	ESTIMATE AT	
		September 2013				(EAC)	Sep 2013			APPROVED	+	COMPLETE	Cos
	COST ELEMENT	SUPPLEMENTAL					SUPPLE-			CHANGES	REVISED		Repo
		BUDGET					MENTAL CONTINGENCY		(Exclude CN1250 & CN1251)	DEDUCTED	AUTHORIZED CONTINGENCY		Note
							(Exclude CN		& GN1251)		CONTINUENCI		
							1250 & CN1251)			[h - b]	[a + h]	[j - e]	
		а	b	[a + b] c	d	[c + d] e	f		h			k	
SCC 10-50	ONSTRUCTION CONTRACT PACKAGE		d	C	a	e	г	g	n	I	J	к	
1250	UTILITY RELOCATION PACKAGE #1	9,273,939	2,694,211	11,968,150		11,968,150	1,953,377	740,834	2,694,211		11,968,150		13
	Contract 1250 Department of Technology	166,756		166,756		166,756					166,756		
1251	UTILITY RELOCATION PACKAGE #2	16,832,550	3,962,032	20,794,582		20,794,582	5,367,297	(1,405,265)	3,962,032		20,794,582		14
	Contract 1251 Department of Technology	75,615		75,615		75,615					75,615		
1252	GUIDEWAY TUNNEL	233,584,015	1,421,807	235,005,822	(104,753)	234,901,069	23,658,464	(6,173,511)	17,484,953	16,063,145	251,068,968	16,167,898	15
1300	STATIONS	839,676,400	(1,432,743)	838,243,657	8,913,669	847,157,326	20,000,000		20,000,000	21,432,743	859,676,400	12,519,074	16
	1253 UNION SQUARE/MARKET ST STATION [UMS]	294,030,590	90,000	294,120,590	3,766,835	297,887,425	5,000,000		5,000,000	4,910,000	299,030,590	1,143,165	
	1254 CHINA TOWN STATION [CTS]	247,567,810	230,956	247,798,766	7,609,947	255,408,713	5,000,000		5,000,000	4,769,044	252,567,810	(2,840,903))
	1255 YERBA BUENA/ MOSCONE STATION IYBM1	158,089,000	(1,833,869)	156,255,131	1,162,170	157,417,301	5,000,000		5,000,000	6,833,869	163,089,000	5,671,699	
	1256 SURFACE TRACKWORK & SYSTEMS [STS]	139,989,000	80,170	140,069,170	(3,625,284)	136,443,886	5,000,000		5,000,000	4,919,830	144,989,000	8,545,114	
OTHER		30,733,501		30,733,501		30,733,501	1,160,000		1,160,000	1,160,000	31,893,501	1,160,000	
	SCC 10 - 50 Construction Sub-total	1,130,342,776	6,645,307	1,136,988,083	8,808,916	1,145,796,999	44,818,464	(6,173,511)	38,644,953	38,655,888	1,175,643,971	29,846,972	
SCC 60 - 80	SOFT COSTS PACKAGES												
60	ROW, LAND, EXISTING IMPROVEMENTS	36,511,799		36,511,799		36,511,799	1,000,000		1,000,000	1,000,000	37,511,799	1,000,000	
70	VEHICLES	24,108,712	(10,799,712)	13,309,000		13,309,000	2,276,941	10,799,712	13,076,653	13,076,653	26,385,653	13,076,653	17
	PROFESSIONAL SERVICES	310,518,041		310,518,041		310,518,041	18,221,079		18,221,079	18,221,079	328,739,120	18,221,079	
80				360,338,840		360,338,840	21,498,020	10,799,712	32,297,732	32,297,732	392,636,572	32,297,732	
80	SCC 60 - 80 Construction Sub-total	371,138,552											
80 SCC 90	SCC 60 - 80 Construction Sub-total UNALLOCATED CONTINGENCY	371,138,552					3,845,945	6,173,511	10,019,456	10,019,456	10,019,456	10,019,456	18



Contract Modification/Trend Log - Contract 1252 Tunnel

Awarded NTE Amount:	\$233,584,015.00	Revised NTE Amount	\$235,005,822.23
Substantial Completion:	3/22/2015	Revised Substantial Completion	4/15/2015

Contrac	t Modifications		Amount		
No.	Description	COR/PCC No.	CMod	Contract NTE	
1	Amendment of Insurance Requirements	n/a	\$0.00	\$233,584,015.00	
2	Amendment of General Liability Insurance Requirements	n/a	(\$3,040,713.00)	\$230,543,302.00	
3	Relocation of PG&E Ductbank & Removal/Reinstall TODCO Scaffolding	CORs 10 & 29	\$6,633.37	\$230,549,935.37	
4	Investigate 48" Pipe at UMS S. Headwall	PCC 9	\$75,000.00	\$230,624,935.37	
5	LB/MOS Oil Filled Pipe Abatement and MOS Asbestos Pipe Abatement	CORs 7, 22 & 27	\$23,912.54	\$230,648,847.91	
6	Arch. Support at MOS Station N. Headwall	COR 12	\$16,892.96	\$230,665,740.87	
7	Revisions to MOS N. Headwall Elevation	PCC 1	\$20,358.23	\$230,686,099.10	
8	UMS Reduced Duration	COR 21	\$0.00	\$230,686,099.10	
9	48" Pipe Investigation and Removal at the UMS Headwalls	PCC 11	\$150,000.00	\$230,836,099.10	
10	PG&E Impacts to Launch Box and Flagger	CORs 6 & 41	\$8,618.96	\$230,844,718.06	
11	Bart Annex Wall	PCC 7	\$15,500.00	\$230,860,218.06	
12	LB - Concrete Manhole and Slurry Pipe Removal	COR 38	\$3,820.84	\$230,864,038.90	
13	Retrieval Shaft - Pipe/Duct Bank Removal	CORs 31, 47, 50,	\$9,908.04	\$230,873,946.94	
15	Retrieval Shart - Pipe/Duct Bark Removal	58, 66	\$9,906.04	\$230,873,940.94	
14	MOS - 16"Pipe Removal @ N/S Headwalls	CORs 39, 44	\$4,551.99	\$230,878,498.93	
15	MOS - S. Headwall Asbestos Pipe Abatement	COR 26	\$27,629.64	\$230,906,128.57	
16	UMS Utility Removal/Construct Wall	CORs 46, 48, 68	\$21,150.28	\$230,927,278.85	
17	MOS – 16" Steel Pipe Removal at N/S Headwalls/Enlarge Tie-In Hole	CORs 73, 76, 81	\$5,056.63	\$230,932,335.48	
18	SFWD Support Work	PCC 13	\$20,000.00	\$230,952,335.48	
19	Additional BART Instrumentation	PCC 6	\$307,860.75	\$231,260,196.23	
20	Relocation of Retrieval Shaft	PCC 10	\$5,150,000	funded by CPT690	
21	Columbus Ave. Restoration	NA	\$261,057.00	\$231,521,253.23	
22	LB - Jet Grout Quantity Overrun	COR 070	\$599,900.00	\$232,121,153.23	
23	Old Navy - Comp. Grout DSCs	COR 079	\$259,373.00	\$232,380,526.23	
24	SFWD Excavation, Support and Backfilling	PCC 13	\$13,982.00	\$232,394,508.23	
25	Cross Passage 5 - VECP	COR 087	(\$2,674.00)	\$232,391,834.23	
		CORs 9, 24, 37,			
26	Various CORs	45, 51, 61, 71, 77,	\$73,700.00	\$232,465,534.23	
		83, 99			



Contract Modification/Trend Log - Contract 1252 Tunnel

Awarded NTE Amount:	\$233,584,015.00
Substantial Completion:	3/22/2015

Revised NTE Amount	\$235,005,822.23
Revised Substantial Completion	4/15/2015

Contrac	t Modifications		Amount	
No.	Description	COR/PCC No.	CMod	Contract NTE
27	MOS – Reroute traffic signal lines / Equipment Standby	CORs 11, 17	\$80,719.00	\$232,546,253.23
28	PCC 12 - Comp.Grout Mtls., Accel. at R. Shaft, Haz. Mtls @ R.Shaft, Obst. at CSM panel W6 (NTE Amount CMod)	FA COs 006, 007, 008, 009	\$81,937.00	\$232,628,190.23
29	AWSS Conflict with Water Line, AWSS Restraining at Launch Box, AT&T Vault Conflict with Sewer Main	COR 1, 2, 3	\$73,045.00	\$232,701,235.23
30	MOS Headwall End-stops	COR 018	\$144,000.00	\$232,845,235.23
31	Launch Box - Slurry Wall Obstructions	COR 32, 34, 42, 43, 62, 65, 67	\$234,438.00	\$233,079,673.23
32	COR 8 + Markup - Associated w/ COR 001, COR 002, and COR 003	COR 1, 2, 3, 8	\$168,000.00	\$233,247,673.23
33	LB - Pre-Excavation for Slurry Walls	COR 015	\$125,000.00	\$233,372,673.23
34	Modifications to Tunnel Alignment at Market Street - Initial Design Costs	PCC 012 Part 1	\$39,930.00	\$233,412,603.23
35	Deleted AWSS Work at Union St. and Columbus Ave.	PCC 015	(\$187,181.00)	\$233,225,422.23
36	Curb Ramp Work at NE Corner of 4th and Harrison Streets (Force Account)	FA CO 011	\$5,023.00	\$233,230,445.23
37	Staging Yard Hazardous Material	COR 30, 54, 75	\$401,933.00	\$233,632,378.23
38	Modifications to AWSS Facilities at 4th and Bryant Streets	PCC 014	\$35,925.00	\$233,668,303.23
39	MOS N. Headwall Impacts, LB – Jet Grout Overrun	COR 85, 70	\$240,333.00	\$233,908,636.23
40	Culvert, Street & Sidewalk Restoration in N.Beach (includes QC testing)	PCC 20	\$694,651.00	funded by TEP
41	Install Water Main in North Beach	PCC 20	\$328,860.00	funded by SFPUC
42	UMS - Shoring Impacts due to 48" ATT Pipe at SW Headwall	COR 069	\$29,463.00	\$233,938,099.23
43	UMS Tangent Pile SRB-H DSC, UMS Jet Grout Column No. 18 DSC	COR 096, COR 102	\$60,870.00	\$233,998,969.23
44	Subcontractor Substitution	NA	\$0.00	\$233,998,969.23
45	Modifications to Tunnel Alignment - Construction Costs	PCC 12	\$883,693.00	\$234,882,662.23
46	MOS 20" Conflict with 16" AWSS @ South Headwall	COR 082	\$28,160.00	\$234,910,822.23
47	CDF Encasement on 42" RCP	COR 005	\$95,000.00	\$235,005,822.23
48	North Beach Water Main Additional Work	PCC 20	\$112,102.20	funded by SFPUC
	Sub Total:	•	\$1,421,807.23	



Contract Modification/Trend Log - Contract 1252 Tunnel

Awarded NTE Amount:	\$233,584,015.00
Substantial Completion:	3/22/2015

Revised NTE Amount\$235,005,822.23Revised Substantial Completion4/15/2015

Contrac	ct Modifications		Amount	
No.	Description	COR/PCC No.	CMod	Contract NTE

	Pending Contract Modifications	COR/PCC No.	Estimated		
_	Description		Amount		Time
49	Contract Milestone Changes	Cmod # TBD	NA	0	
Α	North Beach OCS Pole Foundations, Street Lighting	Cmod # TBD	-	0	
В	North Beach Sewer Work	Cmod # TBD	-	0	
I	Other Pending Contract Modifications	Cmod # TBD	(\$104,753.00)		
	Sub Total:		(\$104,753.00)		

Contract Modification/Trend Log - Contract 1300 Stations

Awarded NTE Amount Substantial Completion	\$839,676,400 2/10/2018				\$838,243,657 2/10/2018
	UMS	CTS	YBM	STS	COST REPORT NOTES
Potential Changes	\$3,766,835		\$1,162,170	(\$3,625,284)	22
Forecasted - Trends		\$7,458,379	\$432,000	\$205,000	
Negotiation	. , ,		. ,	. ,	
CTS Sewer Line Demo at Washing		\$57,707			
CTS Utility Conflict at WD Tie-In		\$14,672			
DEL of duct bank on Stockton to Sac		(\$84,018)			
Modification to UMS Roof Composite	\$14,336	(+- //			
CTS- AWSS Wk PGE relocation schedul	Ŧ ,	\$60,309			
Additional AT&T Manhole, Pullboxes,		. ,		\$225,208	
STS Traffic Signal and SL Changes				\$298,307	
PCC 16 STS-PG&E 6" Gas Alignment				\$72,010	
STS Comm and Elec Cabinets Relocati				\$67,221	
CTS-Plaza Surface Level Struct Mods		\$15,701		+ ,	
STS - OCS Pole Changes		• • • • • • •		\$12,706	
YBM COR 20 (E) conflicts with AWSS			\$12,506	. ,	
YBM COR 18R1 AWSS conflict with PG&E			\$16,012		
STS Traction Power Cable Downsizing			+ -) -	(\$117)	
YBM COR 25 WM conflict with AWSS			\$13,850		
STS PCC #020 Deletion of ARS			+ -)	(\$4,689,000)	
UMS - Geoprobe Credit	(\$30,320)			(+ ,,,	
UMS - Relocation of TS Cabinet	\$22,808				
UMS- Change of date to receive art	\$0				
YBM Delete Instrument & Monitoring			(\$1)		
STS - Tunnel Lowering			(+ ·)	\$100,000	
STS - Additional AT&T DB at 4th				\$73,418	
YBM - Delete Post-Grout of TB-2			(\$10,000)	<i><i></i></i>	
YBM_CTS End of Platform Gate Revisi			\$100,000		
CTS - CMU Wall Bracing		\$0	÷···,• ··		
UMS Transfer Instru BART Facilities	\$0	<i>+•</i>			
UMS - 12" Water Line Relocation	\$0				
CTS-PCC40 Plaza Surface Slab Pntrtn		\$0			
YBM PCC 41 Install #7 Box Clementin		* •	\$25,000		

Contract Modification/Trend Log - Contract 1300 Stations

Awarded NTE Amount Substantial Completion	\$839,676,400 2/10/2018				\$838,243,657 2/10/201
	UMS	стѕ	YBM	STS	COST REPORT NOTES
YBM PCC 42 10-in culvert on Folsom	UNIS	013	\$78,734	313	NOTES
Change Order Request (COR)			φ/0,/04		
STS-FACO #20 Add'I Soil Testing Req				\$5,000	
CTS-FACO #5 Unidentif 3" Metal Pipe		\$350		ψ0,000	
CTS-FACO #4 Joint Trench Unid. Cond		\$25,000			
CTS-FACO #2 Connecting (E) Ductbank		\$10,000			
UMS - G50 Steel in Lieu of A913 G70	\$626,780	\$ 10,000			
UMS - Fire Hydrant at O'Farrell	\$92,978				
YBM-FACO #28 concrete obst 20" cut	<i>vo_,or o</i>		\$10,000		
STS - Additn manholes for 78" sewer			<i>,</i>	\$27,204	
STS COR 17 Changes to Sewer Structu				\$20,000	
YBM COR 23 (E) sewer conflict AWSS			\$7,755	+;	
CTS-FACO#39- Soil Testing cmply OAB		\$5,000	<i>•••</i> ,••••		
STS-FACO #37 30" Force Main Removal		+ - ,		\$60,000	
CTS-FACO #44 (E) Utl Cnflct w/ AWSS		\$25,211		. ,	
YBM-FACO #36 Buried sheet pile P-7			\$7,500		
YBM-FACO #35 Buried objects in P-86			\$10,000		
UMS-FACO #32 8" Waterline Conf NDSC	\$43,000				
UMS FACO #31 NDSC Incomplete PGE DB	\$32,980				
STS-FACO #26 Fire Hyd NE 4th&Bryant				\$20,000	
CTS-FACO #27 AWSS vs PGE Vault #728		\$18,000			
UMS-FACO #25 OCS Pole@ Market/Ellis	\$2,000				
YBM-FACO #22 potential contam soil			\$20,000		
YBM-FACO #21 Buried timber piles			\$15,000		
YBM-FACO #18 Add analytical tests			\$5,000		
UMS-FACO #19 Street Light at Stock.	\$4,000				
YBM-FACO #14 Abandoned sewer not			\$10,000		
YBM-FACO #12 Buried concrete wall			\$20,000		
UMS-FACO #50 UMS Parking Garage	\$20,000				
STS-FACO #47 Sewer Related Work Pt2				\$25,000	
UMS FACO #34 Becho Obstruct J Piles	\$15,000				
UMS FACO #45 Blocked Stubs PG&E	\$7,500				

Contract Modification/Trend Log - Contract 1300 Stations

Awarded NTE Amount Substantial Completion	\$839,676,400 2/10/2018				\$838,243,657 2/10/2018
	UMS	СТЅ	ҮВМ	STS	COST REPORT NOTES
UMS FACO #38 Pile H3 & H4 Piles	\$15,000	010		010	NOTED
STS-FACO #41 Groundwater Lead Filtr	φ10,000			\$5,000	
UMS-FACO #30 NDSC Inadequate CDF	\$50,000			φ0,000	
UMS MRY Duct Bank-East Conflict	\$10,000				
YBM FACO 54 Remove rigging straps	<i><i>φ</i> : 0,000</i>		\$7,500		
YBM-FACO #24 Culvert NW corn Folsom			\$10,000		
YBM-FACO 51 Headwall ovpour jet gro			\$25,000		
UMS FACO #52 NDSC Transite Pipe	\$20,000		<i>4</i> 20 ,000		
STS- AT&T Conduit Changes	<i> </i>			\$22,290	
STS - VECP HDPE Pipe in Lieu of Ste				(\$197,274)	
STS - 12" AWSS Incorrectly Shown				\$24,496	
YBM - Issues with C1252 headwalls			\$335,809	<i> </i>	
UMS DSC Mass of Conc Stocktn 137+15	\$7,500		<i></i>		
YBM COR 78 Change POC by SFWD	+-,		\$10,505		
UMS DSC Tanks in Stockton N of Gear	\$121,519		÷ -,		
CTS - VECP 15" VCP to CIPL on Wash	Ŧ)	(\$7,535)			
Approved	\$90,000	\$230,956	(\$1,833,869)	\$80,170	
Contract Modification					
CMod #1 BART Elevator Option 1 @ Pow	\$90,000				
CMod #3 CTS Work Safely Ard Power Po		\$25,956			
CMod #5 YBM Deletion of Comp Groutin			(\$1,833,869)		
CMod #6 CTS Plaza Constr Supt Servi		\$75,000			
CMod #4 CTS-Force Account Change Or		\$130,000			
Cmod #7 STS FACOs 016, 017 &COR 009				\$80,170	
Grand Total	\$3,856,835	\$7,840,903	(\$671,699)	(\$3,545,114)	

7.6 BUDGET REVISIONS: REPORT SORTED BY CONSTRUCTION PACKAGES & SOFT COSTS

		Feb 2015			Mar 2015			
CATEGORY ITEM	Feb 2015 Base	Feb 2015 Allocated Contingency	Feb 2015 Base + Allocated Contingency (YOE)	Mar 2015 Base	Mar 2015 Allocated Contingency	Mar 2015 Base + Allocated Contingency (YOE)	BUDGET TRANSFERS [Mar 2015] vs. [Feb 2015]	Cost Report Notes
CONSTRUCTION CONTRACT PACKAGES	1,136,988,083	38,655,888	1,175,643,971	1,137,100,185	38,543,786	1,175,643,971	0	
UTILITY RELOCATION PACKAGE #1 Contract 1250 Form B Credit	12,134,906 (2,275,419)		12,134,906 (2,275,419)	12,134,906 (2,275,419)		12,134,906 (2,275,419)	0	
UTILITY RELOCATION PACKAGE #2	20,870,197		20,870,197	20,870,197		20,870,197	0	
GUIDEWAY TUNNEL	235,005,822 (254,050)	16,063,145	251,068,968 (254,050)	235,117,924	15,951,043	251,068,968	0	23
CN1300 STATIONS TOTAL	838,243,657	21,432,743	859,676,400	838,243,657	21,432,743	859,676,400	0	
UNION SQUARE/MARKET STREET STATION [UMS]	294,120,590	4,910,000	299,030,590	294,120,590	4,910,000	299,030,590	0	
CHINA TOWN STATION [CTS]	247,798,766	4,769,044	252,567,810	247,798,766	4,769,044	252,567,810	0	
YERBA BUENA/ MOSCONE STATION [YBM]	156,255,131	6,833,869	163,089,000	156,255,131	6,833,869	163,089,000	0	
SURFACE TRACKWORK & SYSTEMS [STS]	140,069,170	4,919,830	144,989,000	140,069,170	4,919,830	144,989,000	0	
CREDIT			(2,925,296)	(2,925,296)		(2,925,296)	0	
		1,160,000			1,160,000		0	
PUBLIC ART PROGRAM	8,175,555	1,160,000	9,335,555	8,175,555	1,160,000	9,335,555	0	
MISC. CONSTR CONTRCT WK (TRACTION POWER FOR 1251)	258,202		258,202	258,202		258,202	0	
TEMPORARY LICENSE AGREEMENT (ATCS CENTRAL CONTROL)	487,972		487,972	487,972		487,972	0	
MTA FARE COLLECTION EQUIPMENT	5,400,000		5,400,000	5,400,000		5,400,000	0	
EQUIPMENT	700,000		700,000	700,000		700,000	0	
CONSTRUCTION	117,255		117,255	117,255		117,255	0	
PUBLIC AGENCIES UTILITY								
	CONSTRUCTION CONTRACT PACKAGES UTILITY RELOCATION PACKAGE #1 Contract 1250 Form B Credit UTILITY RELOCATION PACKAGE #2 Contract 1251 Form B Credit GUIDEWAY TUNNEL Contract 1252 Form B Credit <i>CN1300 STATIONS TOTAL</i> UNION SQUARE/MARKET STREET STATION [UMS] <i>UMS 1253 Form B Credit</i> CHINA TOWN STATION [CTS] <i>CTS 1254 Form B Credit</i> YERBA BUENA/ MOSCONE STATION [YBM] <i>YBM 1255 Form B Credit</i> SURFACE TRACKWORK & SYSTEMS [STS] <i>STS 1256 SFPUC SEWER MAIN</i> <i>CREDIT</i> <i>STS 1256 Form B Credit</i> OTHER CONSTRUCTION TOTAL PUBLIC ART PROGRAM MISC. CONSTR CONTRCT WK (TRACTION POWER FOR 1251) TEMPORARY LICENSE AGREEMENT (ATCS CENTRAL CONTROL) MTA FARE COLLECTION EQUIPMENT JOB ORDER CONTRACTS (JOCS) - CONSTRUCTION AON RISK INSURANCE	CATEGORY ITEMBaseCONSTRUCTION CONTRACT PACKAGES1,136,988,083UTILITY RELOCATION PACKAGE #1 12,134,90612,134,906Contract 1250 Form B Credit(2,275,419)UTILITY RELOCATION PACKAGE #2 20,870,19720,870,197Contract 1251 Form B Credit(7,618,412)GUIDEWAY TUNNEL235,005,822Contract 1252 Form B Credit(254,050)Contract 1252 Form B Credit(254,050)Contract 1252 Form B Credit(254,050)CONTROL 1253 Form B Credit(528,370)UNION SQUARE/MARKET STREET STATION [UMS]294,120,590UMS 1253 Form B Credit(451,703)YERBA BUENA/ MOSCONE STATION [YBM]156,255,131YBM 1255 Form B Credit(100,000)SURFACE TRACKWORK & SYSTEMS [STS]140,069,170STS 1256 SFPUC SEWER MAIN CREDIT (2,925,296)(1,000,000)OTHER CONSTRUCTION TOTAL45,886,751PUBLIC ART PROGRAM AGREEMENT (ATCS CENTRAL CONTROL)258,202TEMPORARY LICENSE AGREEMENT (ATCS CENTRAL CONTROL)487,972MTA FARE COLLECTION EQUIPMENT5,400,000BART FARE COLLECTION EQUIPMENT700,000JOB ORDER CONTRACTS (JOCS) - CONSTRUCTION117,255AON RISK INSURANCE18,088,750PUBLIC AGENCIES UTILITY18,088,750	Base Contingency CATEGORY ITEM Base Contingency CONSTRUCTION CONTRACT PACKAGES 1,136,988,083 38,655,888 UTILITY RELOCATION PACKAGE #1 12,134,906 Contract 1250 Form B Credit (2,275,419) UTILITY RELOCATION PACKAGE #2 20,870,197 Contract 1251 Form B Credit (254,050) GUIDEWAY TUNNEL 235,005,822 16,063,145 Contract 1252 Form B Credit (254,050) GUIDEWAY TUNNEL 294,120,590 4,910,000 UNION SQUARE/MARKET STREET STATION [UMS] 294,120,590 4,910,000 UMS 1253 Form B Credit (528,370) CHINA TOWN STATION [CTS] 247,798,766 4,769,044 CTS 1254 Form B Credit (100,000) YERBA BUENA/ MOSCONE 156,255,131 6,833,869 SYSTEMS [STS] 140,069,170 4,919,830 STS 1256 Form B Credit (1,000,000) OTHER CONSTRUCTON TOTAL 45,866,751 1,160,000 DUBLIC ART PROGRAM	CATEGORY ITEM Base Contingency Construction CONTRACT PACKAGES 1,136,988,083 38,655,888 1,175,643,971 UTILITY RELOCATION PACKAGE #1 UTILITY RELOCATION PACKAGE #1 UTILITY RELOCATION PACKAGE #2 UTILITY RELOCATION PACKAGE #2 UTILITY RELOCATION PACKAGE #2 UTILITY RELOCATION PACKAGE #2 20,870,197 12,134,906 12,134,906 Contract 1250 Form B Credit (2,275,419) 12,134,906 12,134,906 Contract 1251 Form B Credit (254,050) (254,050) (254,050) CONTRACT 1252 Form B Credit (254,050) (254,050) (254,050) CHINA TOWN STATIONS TOTAL 838,243,657 21,432,743 859,676,400 UNION SQUARE/MARKET STREET STATION [UMS] 294,120,590 4,910,000 299,030,590 UMS 1253 Form B Credit (528,370) (528,370) (528,370) CTS 1254 Form B Credit (451,703) (451,703) (451,703) YERBA BUENA/ MOSCONE 247,798,766 4,769,044 252,567,810 STATION [YBM] 156,255,131 6,833,869 163,089,000 YBRA BUENA/ MOSCONE 247,798,766 4,769,044 252,567,810 SYSTEMS [ST3] 140,069,170 4,919,830 </td <td>CATEGORY ITEM Base Contingency (YOE) Base Base CONSTRUCTION CONTRACT PACKAGES 1,136,988,083 38,655,888 1,175,643,971 1,137,100,185 UTILITY RELOCATION PACKAGE #1 UTILITY RELOCATION PACKAGE #2 UTILITY RELOCATION PACKAGE #2 UNION SQUARE/MARKET STREET STATION (UMS) 294,120,500 299,300,590 294,120,590 UNION SQUARE/MARKET STREET STATION (UMS) 294,120,590 4,910,000 299,030,590 294,120,590 UMS 1253 Form B Credit (1252,370) (528,370) (528,370) (528,370) YERBA BUENA/ MOSCONE 126,255,131 6,833,869 163,089,000 156,255,131 STS 1256 Form B Credit (100,000) (100,000) (100,000) (100,000)</td> <td>CATEGORY ITEM Base Contingency Construction Contract PACKAGES 1,136,986,083 38,655,888 1,175,643,971 1,137,100,185 38,543,786 UTILUTY RELOCATION PACKAGE #1 PACKAGES 1,136,986,083 38,655,888 1,175,643,971 1,137,100,185 38,543,786 UTILUTY RELOCATION PACKAGE #2 Contract 1250 Form B Credit (2,275,419) (2,275,419) (2,275,419) (2,275,419) UTILUTY RELOCATION PACKAGE #2 Contract 1251 Form B Credit (2,816,412) (7,618,412) (7,618,412) (7,618,412) (7,618,412) (7,618,412) (2,275,419) OUTIDEWAY TUNNEL 235,005,822 16,063,145 251,068,968 235,117,924 15,951,043 Contract 1252 Form B Credit (284,050) (254,050) (254,050) (247,050) CMINS QUARE/MARKET STREET 294,120,590 4,910,000 299,03,590 294,120,590 4,910,000 UMIN SCOURE 156,255,131 6,833,869 163,089,000 156,255,131 6,833,869 YERBA BUEA/ MOSCONE 162,255,131 6,833,869 163,089,000 160,059,170 4,919,830 SYSTEMS [STS] 140,069,170</td> <td>CATEGORY ITEM Base Contingency Base Allocated Contingency (YOE) Contingency Contingency Contingency Base + Allocated Contingency (YOE) CONSTRUCTION CONTRACT PACKAGES 1,136,998,063 38,655,888 1,175,643,971 1,137,100,185 38,643,766 1,175,643,971 UTILUTY RELOCATION PACKAGE #1 12,134,906 12,2134,906 1</td> <td>CATEGORY ITEM Base Contingency Construction Base Contingency Construction Base Allocatd Contingency (Ver) Contingency Construction Base Allocatd Contingency (Ver) TRANSERS (Ver) TRANSERS (Ver)</td>	CATEGORY ITEM Base Contingency (YOE) Base Base CONSTRUCTION CONTRACT PACKAGES 1,136,988,083 38,655,888 1,175,643,971 1,137,100,185 UTILITY RELOCATION PACKAGE #1 UTILITY RELOCATION PACKAGE #2 UTILITY RELOCATION PACKAGE #2 UNION SQUARE/MARKET STREET STATION (UMS) 294,120,500 299,300,590 294,120,590 UNION SQUARE/MARKET STREET STATION (UMS) 294,120,590 4,910,000 299,030,590 294,120,590 UMS 1253 Form B Credit (1252,370) (528,370) (528,370) (528,370) YERBA BUENA/ MOSCONE 126,255,131 6,833,869 163,089,000 156,255,131 STS 1256 Form B Credit (100,000) (100,000) (100,000) (100,000)	CATEGORY ITEM Base Contingency Construction Contract PACKAGES 1,136,986,083 38,655,888 1,175,643,971 1,137,100,185 38,543,786 UTILUTY RELOCATION PACKAGE #1 PACKAGES 1,136,986,083 38,655,888 1,175,643,971 1,137,100,185 38,543,786 UTILUTY RELOCATION PACKAGE #2 Contract 1250 Form B Credit (2,275,419) (2,275,419) (2,275,419) (2,275,419) UTILUTY RELOCATION PACKAGE #2 Contract 1251 Form B Credit (2,816,412) (7,618,412) (7,618,412) (7,618,412) (7,618,412) (7,618,412) (2,275,419) OUTIDEWAY TUNNEL 235,005,822 16,063,145 251,068,968 235,117,924 15,951,043 Contract 1252 Form B Credit (284,050) (254,050) (254,050) (247,050) CMINS QUARE/MARKET STREET 294,120,590 4,910,000 299,03,590 294,120,590 4,910,000 UMIN SCOURE 156,255,131 6,833,869 163,089,000 156,255,131 6,833,869 YERBA BUEA/ MOSCONE 162,255,131 6,833,869 163,089,000 160,059,170 4,919,830 SYSTEMS [STS] 140,069,170	CATEGORY ITEM Base Contingency Base Allocated Contingency (YOE) Contingency Contingency Contingency Base + Allocated Contingency (YOE) CONSTRUCTION CONTRACT PACKAGES 1,136,998,063 38,655,888 1,175,643,971 1,137,100,185 38,643,766 1,175,643,971 UTILUTY RELOCATION PACKAGE #1 12,134,906 12,2134,906 1	CATEGORY ITEM Base Contingency Construction Base Contingency Construction Base Allocatd Contingency (Ver) Contingency Construction Base Allocatd Contingency (Ver) TRANSERS (Ver) TRANSERS (Ver)

7.6 BUDGET REVISIONS: REPORT SORTED BY CONSTRUCTION PACKAGES & SOFT COSTS

								Report Peri	od: Mar 2015
			Feb 2015		Mar 2015				
Group by Contract & SCC	CATEGORY ITEM	Feb 2015 Base	Feb 2015 Allocated Contingency	Feb 2015 Base + Allocated Contingency (YOE)	Mar 2015 Base	Mar 2015 Allocated Contingency	Mar 2015 Base + Allocated Contingency (YOE)	BUDGET TRANSFERS [Mar 2015] vs. [Feb 2015]	Cost Report Notes
40.02	DEPARTMENT OF PARKING AND TRAFFIC (DPT)	1,200,000		1,200,000	1,200,000		1,200,000	0	
50.03	UNION SQUARE/ MARKET STREET STATION POWER FEED	2,959,826		2,959,826	2,959,826		2,959,826	0	
50.03	UNION SQUARE/ MARKET STREET STATIONS PERMANENT POWER	(2,350,000)		(2,350,000)	(2,350,000)		(2,350,000)	0	
50.03	CHINATOWN STATION POWER FEED	2,959,826		2,959,826	2,959,826		2,959,826	0	
50.03	CHINATOWN STATION PERMANENT POWER	(2,350,000)		(2,350,000)	(2,350,000)		(2,350,000)	0	
50.03	YERBA BUENA/ MOSCONE STATION [YBM] POWER FEED	3,125,222		3,125,222	3,125,222		3,125,222	0	
	YERBA BUENA/ MOSCONE STATION [YBM] PERMANENT POWER	(2,368,540)		(2,368,540)	(2,368,540)		(2,368,540)	0	
50.03	SURFACE STATION POWER FEED	11,839		11,839	11,839		11,839	0	
50.04	COMMUNICATION CONNECTION COSTS	5,757,629		5,757,629	5,757,629		5,757,629	0	
60	ROW, LAND, EXISTING IMPROVEMENTS	36,511,799	1,000,000	37,511,799	36,511,799	1,000,000	37,511,799	0	
60.01	PURCHASE OR LEASE OF REAL ESTATE	34,331,288	1,000,000	35,331,288	34,331,288	1,000,000	35,331,288	0	
60.02	RELOCATION OF EXISTING HOUSEHOLDS	2,180,511		2,180,511	2,180,511		2,180,511	0	
70	VEHICLES	13,309,000	13,076,653	26,385,653	13,309,000	13,076,653	26,385,653	0	
	LIGHT RAIL	13,309,000	13,076,653	26,385,653	13,309,000	13,076,653	26,385,653	0	17
	SPARE PARTS		-						
	PROFESSIONAL SERVICES	310,518,041	18,221,079	328,739,120	310,518,041	18,221,079	328,739,120	0	
	PRELIMINARY ENGINEERING	46,202,674		46,202,674	46,202,674		46,202,674	0	
80.02 80.06	FINAL DESIGN	61,322,751		61,322,751	61,322,751		61,322,751	0	
80.03	PROJECT MANAGEMENT FOR DESIGN & CONSTRUCTION	89,042,634	13,905,845	102,948,479	89,042,634	13,905,845	102,948,479	0	
80.04	CONSTRUCTION ADMINISTRATION & MANAGEMENT	91,016,791	2,956,812	93,973,603	91,016,791	2,956,812	93,973,603	0	
80.05	INSURANCES	6,800,000		6,800,000	6,800,000		6,800,000	0	
	LEGAL: PERMITS. REVIEW FEES BY OTHER AGENCIES	8,258,184		8,258,184	8,258,184		8,258,184	0	

7.6 BUDGET REVISIONS: REPORT SORTED BY CONSTRUCTION PACKAGES & SOFT COSTS

								Report Peri	od: Mar 2015			
		Feb 2015		Feb 2015 Mar 2015			Feb 2015 Mar 2015		Mar 2015			
Group by Contract & SCC	CATEGORY ITEM	Feb 2015 Base	Feb 2015 Allocated Contingency	Feb 2015 Base + Allocated Contingency (YOE)	Mar 2015 Base	Mar 2015 Allocated Contingency	Mar 2015 Base + Allocated Contingency (YOE)	BUDGET TRANSFERS [Mar 2015] vs. [Feb 2015]	Cost Report Notes			
80.07	SURVEYS, TESTING, INVESTIGATION. INSPECTION	883,100		883,100	883,100		883,100	0				
80.08	START-UP	6,991,907	1,358,422	8,350,329	6,991,907	1,358,422	8,350,329	0				
	ALL SCC CATEGORIES 10 TO 80	1,497,326,923	70,953,620	1,568,280,543	1,497,439,025	70,841,518	1,568,280,543	0				
90	UNALLOCATED CONTINGENCIES			10,019,459			10,019,459	0				
	TOTAL PROJECT COST 10 TO 100			1,578,300,002			1,578,300,002					
	TOTAL CONTINGENCY			80,973,079			80,860,977					
				140,000,000			140,000,000					
	BELOW OR ABOVE MINIMUM			(59,026,921)			(59,139,023)					
	BELOW OR ABOVE MINIMUM			(59,026,921)			(59,139,023)					

COST STATUS BY CATEGORY	SCC CODES	BUDGET	BUDGET	BUDGET	Mar 2015	Mar 2015
COST STATUS BY CATEGORY	SUC CODES	Feb 2015	TRANSFERS	Mar 2015	CTD	EAC
CONSTRUCTION	SCC 010 - 050	1,175,643,972	0	1,175,643,972	532,120,884	1,145,796,998.65
REAL ESTATE	SCC 060	37,511,799	0	37,511,799	29,794,816	36,511,799.00
VEHICLES	SCC 070	26,385,653	0	26,385,653	2,145,579	13,309,000.00
PRELIM ENGINEERING	SCC 080.01	46,202,674	0	46,202,674	46,202,675	46,202,674.00
FINAL DESIGN	SCC 080.02	61,318,331	0	61,318,331	61,199,308	61,322,751.12
PM FOR DESIGN & CONSTRUCTION	SCC 080.03 - 080.04	196,922,082	0	196,922,082	90,639,172	180,059,425.14
OTHER PROF SRVCS	SCC 080.05 - 080.08	24,296,033	0	24,296,033	10,272,341	22,933,191.00
UNALLOC CONTINGENCY	SCC 090	10,019,456	0	10,019,456		
Grand Total		1,578,300,000	0	1,578,300,000	772,374,776	1,506,135,839



SFMTA

SCC DESCRIPTION	Mar 2015 BUDGET	Mar 2015 CTD
010 - GUIDEWAY & TRACK ELEMENTS	299,528,778	171,688,074
020 - STATIONS, STOPS, TERMINALS, INTERMODAL	575,626,655	187,558,410
040 - SITEWORK & SPECIAL CONDITIONS	221,942,096	165,314,667
050 - SYSTEMS	90,774,397	7,559,734
060 - ROW, LAND, EXISTING IMPROVEMENTS	37,511,799	29,794,816
070 - VEHICLES (number)	26,385,653	2,145,579
080 - PROFESSIONAL SERVICES (applies to Cats. 10-50)	328,739,120	208,313,496
000 - FORM B REIMBURSEMENTS	(12,227,954)	0
090 - UNALLOCATED CONTINGENCY	10,019,456	
Grand Total	1,578,300,000	772,374,776



SFMTA

	Mar 2015	Mar 2015
SCC DESCRIPTION	BUDGET	CTD
010.06-Guideway: Underground cut & cover	70,654,862	60,901,899
010.07-Guideway: Underground tunnel	209,100,916	109,152,617
010.09-Track: Direct fixation	10,046,180	316,104
010.10-Track: Embedded	4,357,310	1,148,502
010.12-Track: Special (switches, turnouts)	5,369,510	168,952
020.01-At-grade station, stop, shelter, mall, terminal, platform	14,041,330	287,009
020.03-Underground station, stop, shelter, mall, terminal, platform	539,121,325	176,107,100
020.07-Elevators, escalators	22,464,000	11,164,300
040.01-Demolition, Clearing, Earthwork	9,315,654	7,885,393
040.02-Site Utilities, Utility Relocation	66,084,838	53,643,105
040.03-Haz. mat'l, contam'd soil removal/mitigation, ground water treatments	4,566,966	3,910,463
040.04-Environmental mitigation, e.g. wetlands, historic/archeologic, parks	600,000	62,588
040.05-Site structures including retaining walls, sound walls	2,706,431	2,706,431
040.06-Pedestrian / bike access and accommodation, landscaping	10,224,872	831,054
040.07-Automobile, bus, van accessways including roads, parking lots	7,200,862	3,291,925
040.08-Temporary Facilities and other indirect costs during construction	121,242,473	92,983,707
050.01-Train control and signals	30,623,972	2,887,998
050.02-Traffic signals and crossing protection	1,669,999	392,115
050.03-Traction power supply: substations	22,117,173	3,314,855
050.04-Traction power distribution: catenary and third rail	10,737,000	383,661
050.05-Communications	16,411,000	485,599
050.06-Fare collection system and equipment	6,498,253	10,016
050.07-Central Control	2,717,000	85,491
060.01-Purchase or lease of real estate	35,331,288	27,907,335
060.02-Relocation of existing households and businesses	2,180,511	1,887,481
070.01-Light Rail	26,385,653	2,145,579
080.01-Preliminary Engineering	46,202,674	46,202,675
080.02-Final Design	61,318,331	61,199,308
080.03-Project Management for Design and Construction	102,948,479	56,991,721
080.04-Construction Administration & Management	93,973,603	33,647,451



SFMTA

SCC DESCRIPTION	Mar 2015 BUDGET	Mar 2015 CTD
080.05-Professional Liability and other Non-Construction Insurance	6,800,000	6,340,196
080.06-Legal; Permits; Review Fees by other agencies, cities, etc.	8,262,604	3,893,884
080.07-Surveys, Testing, Investigation, Inspection	883,100	12,097
080.08-Start up	8,350,329	26,164
090.00-Unallocated Contingency	10,019,456	
00.01-FORM B REIMBURSEMENTS (No SCC Code)	(12,227,954)	0
Grand Total	1,578,300,000	772,374,776

central subway

Connecting people. Connecting communities.

	BUDGET		ACTUA	L COSTS			
[A] Cost Account Description	[B]	[C]	[D]	[E]	[F]	[G]	
	Mar 2015						COST
	Budget	PRIOR	PRIOR	CURRENT	CURRENT	VARIANCE	REPORT NOTES
	(YOE)	MONTH Total	MONTH Monthly	Monthly	Total	(B - F)	NULES
TOTAL PRELIMINARY ENGINEERING	46,542,061	46,542,061	0	0	46,542,061	0	24
11 - SFMTA PROJECT MANAGEMENT	8,828,359	8,253,957	0	0	8,253,957	574,403	25
12 - SFMTA ENGINEERING SERVICES	11,425,594	11,425,594	0	0	11,425,594	0	26
16 - DEPARTMENT OF PARKING AND TRAFFIC (DPT)	935,451	802,883	0	0	802,883	132,568	
21 - ARTS COMMISSION	1,500,570	1,500,570	0	0	1,500,570	1	27
22 - FIRE DEPARTMENT	33,825	33,825	0	0	33,825	0	
23 - CITY ATTORNEY'S OFFICE	1,234,754	1,234,754	0	0	1,234,754	0	
24 - RISK MANAGEMENT	0	0	0	0	0	0	
26 - PLANNING	99,604	99,604	0	0	99,604	0	
27 - DEPARTMENT OF PUBLIC HEALTH (DPH)	4,420	4,420	0	0	4,420	0	
29 - CITY AUDITOR	308,540	315,616	0	0	315,616	(7,076)	
32 - DPW - IDC ENGINEERING (HYDRAULIC)	3,322,887	3,336,432	0	0	3,336,432	(13,545)	
34 - DPW - IDC CONSTRUCTION (CAPTITAL)	17,462	17,462	0	0	17,462	0	
36 - DPW - BSM INFRASTRUCTURE (MAPPING)	76,549	76,549	0	0	76,549	0	
39 - DPW - PCS SITE ASSESSMENT & REMEDIATION (SAR)	13,993	13,993	0	0	13,993	0	
51 - 821 HOWARD STREET	1,005,653	1,005,653	0	0	1,005,653	0	
55 - 651 BRANNAN	2,294,910	2,294,910	0	0	2,294,910	0	28
63 - CENTRAL SUBWAY PARTNERSHIP - AECOM-EPC JV CONTRACT 149	26,793,234	26,793,234	0	0	26,793,234	0	29
66 - ANIL VERMA	395,204	395,204	0	0	395,204	0	30
67 - HILL INTERNATIONAL CONTRACT 156	6,716,294	6,716,294	0	0	6,716,294	0	
68 - ARTHUR GALLAGER & CO. CS 164	6,800,000	6,340,196	0	0	6,340,196	459,804	
71 - TUNNEL/UTILITIES - CONTRACT # CONTRACT 155-1	5,469,336	5,469,336	0	0	5,469,336	0	31
72 - STATIONS - CONTRACT # CONTRACT 155-2	26,220,609	26,220,609	0	0	26,220,609	0	32
73 - SYSTEMS/INTEGRATION - CONTRACT 155-3	11,432,312	11,432,312	0	0	11,432,312	(0)	33
331 - BAY AREA RAPID TRANSIT (BART)	146,427	146,427	0	0	146,427	0	
332 - SAN FRANCISCO COUNTY TRANSPORTATION AUTHORITY (SFCTA)	0	0	0	0	0	0	
TOTAL FINAL DESIGN	115,075,987	113,929,833	0	0	113,929,833	1,146,155	
					, ,		
11 - SFMTA PROJECT MANAGEMENT	15,589,933	3,631,844	186,771	220,714	3,852,558	0	
1.3.011.01.080.03 - CM:SFMTA LABOR-PROJECT MANAGEMENT	15,589,933	3,631,844	186,771	220,714	3,852,558		
12 - SFMTA ENGINEERING SERVICES	905,264	1,163,878	55,716	90,150	1,254,028	669,554	
1.3.012.02.080.04 - CM: SFMTA LABOR-ENGINEERING CONTRACT 1252	123,582	42,388	408	6,049	48,437	75,146	
1.3.012.06.080.04 - CM: SFMTA LABOR-ENGINEERING CONTRACT 1300	1,800,000	1,121,490	55,308	84,102	1,205,592	594,408	
13 - SFMTA CONSTRUCTION MANAGEMENT	44,075,375	6,178,496	246,040	302,659	6,481,155	36,575,902	
1.3.013.01.080.04 - CM:SFMTA LABOR-CONSTR. MANAGEM	43,057,057	6,178,496	246,040	302,659	6,481,155	36,575,902	
16 - DEPARTMENT OF PARKING AND TRAFFIC (DPT)	3,588,074	1,138,077	12,177	21,249	1,162,829	2,428,747	
1.3.016.01.080.04 - DPT CONTRACT 1300 SUPPORT UMS	299,600	37,860	4,755	12,916	50,776	248,824	
1.3.016.01.080.04 - DPT CONTRACT 1300 SUPPORT CTS	274,900	11,653	483	2,614	14,267	260,633	
1.3.016.01.080.04 - DPT CONTRACT 1300 SUPPORT YBM	238,400	58,895	362	2,564	61,459	176,941	
1.3.016.01.080.04 - DPT CONTRACT 1300 SUPPORT STS	876,876	23,549	2,624	2,427	25,976		

	BUDGET		ACTUA	L COSTS			
[A] Cost Account Description	[B]	[C]	[D]	[E]	[F]	[G]	
	Mar 2015 Budget (YOE)	PRIOR MONTH Total	PRIOR MONTH Monthly	CURRENT Monthly	CURRENT	VARIANCE (B - F)	COST REPORT NOTES
1.3.016.02.040.08 - DPT: FIELD OPS TUNNEL [B84]	0	1,464	0	0	1,464	(1,464)	
1.3.016.02.040.08 - DPT: FIELD OPS TUNNEL [B86]	0	131,563	0	0	131,563	(131,563)	
1.3.016.06.040.02 - DPT:DPT TRAFFIC SHOP CONTRACT 1300	1,200,000	0	0	0	0	1,200,000	
1.3.016.07.080.04 - DPT:SSD DS/CN: 1UTL	38,450	0	0	0	0	38,450	
1.3.016.08.040.08 - DPT:PCOS:2UTL [68A]	400,728	400,728	0	0	400,728	0	
1.3.016.08.040.08 - DPT:SSD CN:2UTL	0	108,020	0	0	108,020	(108,020)	
1.3.016.08.080.04 - DPT:SSD [1326]	259,120	253,184	0	0	253,184	5,936	
1.3.016.08.080.04 - DPT:SSD [13BN]	0	23,302	0	0	23,302	(23,302)	
1.3.016.08.080.04 - DPT:SSD [13CN]	0	963	0	0	963	(963)	
1.3.016.08.080.04 - DPT:SSD [B85]	0	86,896	3,954	728	87,624	(87,624)	
17 - MOTIVE POWER	2,195	0	0	0	0	2,195	
1.3.017.07.040.02 - PWR:SFMTA-MOTIVE POWER-UTL.REL	2,195	0	0	0	0	2,195	
18 - SFMTA OPERATIONS	400,000	37,852	0	0	37,852	288,616	
1.3.018.04.040.02 - OPS:SUPPORT TO CONTRACT 1300/CTS	100,000	26,469	0	0	26,469	73,531	
1.3.018.06.080.07 - OPS:SUPPORT TO CONTRACT 1300/UMS	300,000	11,384	0	0	11,384	288,616	
19 - OTHER SFMTA	700,000	153,027	0	0	153,027	546,973	
1.3.019.01.080.07 - OTH.MTA SURVEY AND TESTING	500,000	0	0	0	0	500,000	
1.3.019.07.080.07 - OTH.MTA SFMTA-SURVEY; TSTG [6840]	0	714	0	0	714	(714)	
1.3.019.08.040.08 - OTH.MTA 1251 MATERIALS	150,000	126,149	0	0	126,149	23,851	
1.3.019.08.080.08 - OTH.MTA OPERATION SUPPORT DURI	50,000	26,164	0	0	26,164	23,836	
21 - ARTS COMMISSION	12,010,885	775,472	79,128	25,795	801,267	11,368,588	
1.3.021.01.040.06 - ARTS:CTYCO-ARTS COMMISSION CONSTRUCTION COS	4,772,555	0	0	0	0	4,772,555	
1.3.021.01.080.03 - ARTS:CTYCO-ARTS COMMISSION [1227]	2,030,147	388,167	0	0	388,167	1,641,980	34
1.3.021.06.080.03 - ARTS:CTYCO-ARTS COMMISSION PM [285MC.132J]	158,970		0	0		158,970	
1.3.021.01.080.03 - ARTS:CTYCO-ARTS COMMISSION [E335]	21,000	9,505	1,548	0	9,505	11,496	
1.3.021.06.040.06 - ARTS:CTYCO-ARTS COMMISSION [68CPT5441327.CPT544		288,100	53,400	0	288,100	1,211,900	
1.3.021.06.040.06 - ARTS:CTYCO-ARTS COMMISSION [285MCPFUNA.CPT544		51,351	12,827	11,890	63,241	1,839,759	
1.3.021.01.080.03 - ARTS:CTYCO-ARTS COMMISSION [132J]	465,213	0	0	0	0	465,213	
1.3.021.97.040.06 - ARTS:ARTS COMMISSION ALLOC CO	1,160,000	0			0	1,160,000	
23 - CITY ATTORNEY'S OFFICE	2,171,781	902,824	0	0	902,824	1,268,957	
1.3.023.01.080.06 - ATTY:CN LEGAL-CITY ATTORNEY OF	2,171,781	902,824	0	0	902,824	1,268,957	
25 - PUBLIC UTILITIES COMMISSION SEWER	(2,925,296)	0	0	0	0	(2, j23, 2j0)	
1.3.025.09.040.02 - STS.1256: SITE UTILITIES SFPUC SEWER MAIN	(2,925,296)					(2,925,296)	
26 - PLANNING	137,062	8,729	0	3,922	12,651	124,411	
1.3.026.01.080.06 - CM:CTYCO-PLANNING DEPARTMENT	137,062	8,729	0	3,922	12,651	124,411	
28 - PUBLIC UTILITIES COMMISSION WATER	4,242,012	1,912,911	22,381	55,288	1,968,199	2,273,813	
1.3.028.02.040.02 - CM:CTYCO-PUBLIC UTIL COMM. (PUC)	0	4,745	0	0	4,745	(4,745)	
1.3.028.02.040.08 - PUC: FIELD OPERATIONS TUNNEL	398,400	494,585	0	707	495,292	(96,892)	
1.3.028.02.080.04 - PUC:MTA CSP CN1252 [470465]	105,000	91,587	0	0	91,587	13,413	
1.3.028.03.040.02 - PUC:CDD CONTRACT 1300/UMS SUPPORT	606,354	27,741	3,343	6,818	34,559	571,795	
1.3.028.03.080.04 - PUC:CMB CONTRACT 1300/UMS INSPECTION	230,000	8,890	4,361	21,474	30,363	199,637	
1.3.028.04.040.02 - PUC:CDD CONTRACT 1300/CTS SUPPORT	271,755	77,812	5,384	4,034	81,846		
1.3.028.04.080.04 - PUC:CMB CONTRACT 1300/CTS INSPECTION	115,000	6,956	0	0	6,956	108,044	

	BUDGET		ACTUA	L COSTS			
[A] Cost Account Description	[B]	[C]	[D]	[E]	[F]	[G]	
	Mar 2015 Budget (YOE)	PRIOR MONTH Total	PRIOR MONTH Monthly	CURRENT	CURRENT Total	VARIANCE (B - F)	COST REPORT NOTES
1.3.028.05.040.02 - PUC:CDD CONTRACT 1300/YBM SUPPORT	450,282	64,472	330	3,840	68,311	381,971	
1.3.028.05.080.04 - PUC:CMB CONTRACT 1300/YBM INSPECTION	184,000	1,633	0	2,375	4,008	179,992	
1.3.028.07.040.02 - PUC:PUC CDD WATER CONNECTION CONTRACT 1250	248,035	291,501	0	0	291,501	(43,466)	
1.3.028.07.080.04 - PUC:PUC CMB INSPECTION CONTRACT 1250	74,468	113,844	0	0	113,844	(39,376)	
1.3.028.08.040.02 - PUC:PUC CDD WATER CONNECTION CONTRACT 1251 [4	565,389	318,130	0	0	318,130	247,259	
1.3.028.08.080.04 - PUC:PUC CMB INSPECTION CONTRACT 1251	266,252	289,424	0	0	289,424	(23,172)	
1.3.028.09.040.02 - PUC:CMB CONTRACT 1300/STS SUPPORT	520,077	62,794	8,963	10,103	72,897	447,180	
1.3.028.09.080.04 - PUC:CMB CONTRACT 1300/STS INSPECTION	207,000	58,799	0	5,938	64,737	142,263	
32 - DPW - IDC ENGINEERING (HYDRAULIC)	1,150,459	59,878	6,028	13,835	73,714	896,745	
1.3.032.01.080.04 - CM:DPW:1424J-BUREAU OF ENGINEERING (BOE) [AB12]	60,000	59,878	6,028	13,835	73,714	(13,714)	
1.3.032.03.080.04 - DPW IDC HYDRAULIC CN1300 UMS SUPPORT	297,938	0	0	0	0	297,938	
1.3.032.04.080.04 - DPW IDC HYDRAULIC CN1300 CTS SUPPORT	295,639	0	0	0	0	295,639	
1.3.032.05.080.04 - DPW IDC HYDRAULIC CN1300 YBM SUPPORT	301,882	0	0	0	0	301,882	
1.3.032.06.080.04 - DPW: BOE: 1300 DSDC	6,000	0	0	0	0	6,000	
1.3.032.08.080.04 - DPW.HYRDDPW-BOE IDC ENG SVC DC	9,000	0	0	0	0	9,000	
1.3.032.09.080.04 - DPW IDC HYDRAULIC CN1300 STS SUPPOR	180,000	0	0	0	0	180,000	
34 - DPW - IDC CONSTRUCTION (CAPITAL)	6,695,348	3,726,913	44,712	68,772	3,795,685	2,899,664	
1.3.034.02.080.04 - DPW:CONSTR:1252 CM [CD12]	730,000	818,529	0	0	818,529	(88,529)	
1.3.034.02.080.04 - DPW:CONSTR:1252 CM [13AC12]	206,000	138,397	0	0	138,397	67,603	
1.3.034.01.080.04 - DPW:BCM LABOR [2113]	2,140,142	2,140,142	0	0	2,140,142	0	
1.3.034.06.080.04 - DPW:CONSTR:1300 CM [13CP12]	3,619,206	629,844	44,712	68,772	698,616	2,920,590	
36 - DPW - BSM INFRASTRUCTURE (MAPPING)	465,562	94,103	0	0	94,103	452,459	
1.3.036.01.080.04 - DPW:MPPG:DPW-BUREAU OF ST USE	417,129	32,680	0	0	32,680	384,449	
1.3.036.02.080.04 - DPW:MPPG:1300-DPW-BUREAU OF ST USE	0	33,084	0	0	33,084	(33,084)	
1.3.036.02.080.06 - DPW:MPPG:DPW-BUREAU OF ST USE	90,000	28,339	0	0	28,339	61,661	
1.3.036.06.080.06 - DPW:MPPG:BSM PERMIT REVIEW	39,433	0	0	0	0	39,433	
37 - DPW - PCS MATERIAL TESTING LABORATORY	83,100	0	0	0	0	83,100	
1.3.037.01.080.07 - DPW.MTL.LABDPW-MATERIAL TESTIN	83,100	0	0	0	0	83,100	
39 - DPW - PCS SITE ASSESSMENT & REMEDIATION (SAR)	622,474	912,885	0	0	917,953	(295,479)	
1.3.039.01.080.04 - DPW:SITE ASSESSMENT & REMEDIATION (SAR) [132112	8,621	506,858	0	0	506,858	(498,237)	
1.3.039.01.080.04 - DPW:SITE ASSESSMENT & REMEDIATION (SAR) [2213]	92,459	92,459	0	0	92,459	0	
1.3.039.01.080.04 - DPW:SITE ASSESSMENT & REMEDIATION (SAR) [2250]	78,400	78,400	0	0	78,400	0	
1.3.039.01.080.04 -DPW:SITE ASSESSMENT & REMEDIATION (SAR) [2257]	151,515	151,515	0	0	151,515	0	
1.3.039.01.080.04 - DPW:SITE ASSESSMENT & REMEDIATION (SAR) [2313]	83,100	24,343	0	0	24,343	58,757	
1.3.039.01.080.04 - DPW:SITE ASSESSMENT & REMEDIATION (SAR) [CE13]	31,367	31,367	0	0	31,367	0	
1.3.039.01.080.04 - DPW:SITE ASSESSMENT & REMEDIATION (SAR) [CH13]	100,000	8,621	0	0	8,621	91,379	
1.3.039.01.080.04 - DPW:SITE ASSESSMENT & REMEDIATION (SAR)	17,000	0	0	0	0	17,000	
1.3.039.02.080.04 - DPW: SITE ASSESSMENT & REMEDIATION (SAR) - CN12	18,632	12,878	0	0	12,878	5,754	
1.3.039.02.080.04 - DPW: SITE ASSESSMENT & REMEDIATION (SAR) - CN13	41,379	6,443	0	0	11,511	29,868	
46 - MACY'S WEST - SFPUC SEWER WORK	258,202	258,202	0	0	258,202	0	
1.3.046.08.040.02 - MCY.SWRC. CONTRACT: MACY'S-SEW	258,202	258,202	0	0	258,202	0	
51 - 821 HOWARD STREET	4,690,481	356,642	14,775	13,657	370,298	4,320,183	
1.3.051.01.080.03 - ODC.HWRD:ODCs - 821 HOWARD STR	4,625,481	352,333	14,219	13,657	365,990	4,259,491	

central subway

	BUDGET	UDGET ACTUAL COSTS					
[A] Cost Account Description	[B]	[C]	[D]	[E]	[F]	[G]	
	Mar 2015 Budget (YOE)	PRIOR MONTH Total	PRIOR MONTH Monthly	CURRENT Monthly	CURRENT Total	VARIANCE (B - F)	COST REPORT NOTES
1.3.051.02.080.04 - ODC.HWRD:ODCs - TUNNEL CONTRACT 1252	10.000	1,056	0	0	1,056	8,944	
1.3.051.06.080.04 - ODC.HWRD:ODCs - STATION CONTRACT 1300	55,000	3,253	556	0	3,253	51.747	
55 - 651 BRANNAN	0	10,348	0	0	10,348	(10,348)	
1.3.055.01.080.03 - CM:ODCs - 651 BRANNAN STREET	0	10,348	0	0	10,348	(10,348)	35
63 - CENTRAL SUBWAY PARTNERSHIP - AECOM-EPC JV CONTRACT 149	42,373,401	20,629,030	970,082	685,000	21,314,030	21,059,371	
1.3.063.01.080.03 - CM:PM:AECOM.CS149 OM-EPC JV CS149-PM	9,507,939	6,464,572	388,033	(37,385)	6,427,187	3,080,752	36
1.3.063.01.080.04 - CM:AECOM.CS149OM-EPC JV CS-149 [3B]	5,218,630	4,139,366	582,049	(56,077)	4,083,288	1,135,342	
1.3.063.01.080.04 - CM:AECOM.CS149OM-EPC JV CS-149 [3E]	7,000,000	3,801,200	0	762,032	4,563,233	2,436,767	
1.3.063.01.080.04 - CM:AECOM.CS149OM-EPC JV CS-149 [9B]	11,042	11,042	0	0	11,042	0	
1.3.063.01.080.04 - CM:AECOM.CS149OM-EPC JV CS-149 [9D]	550,000	515,694	0	0	515,694	34,306	
1.3.063.01.080.04 - CM:AECOM.CS149OM-EPC JV CS-149 [9E]	600,000	117,211	0	16,430	133,641	466,359	
1.3.063.01.080.04 - FD:CM:EPC JV CS49-PM [123A]	5,579,945	5,579,945	0	0	5,579,945	0	
1.3.063.97.080.03 - AECOM.CS149 ALLOCAT CONTING	13,905,845					13,905,845	
67 - HILL INTERNATIONAL CONTRACT 156	11,000,000	830,976	47,772	70,000	900,976	9,176,910	
1.3.067.01.080.03 - HILL.CS156:HILL INTL. CS-156 [1337]	10,000,000	753,090	47,772	70,000	823,090	9,176,910	
1.3.067.01.080.03 - HILL.CS156:HILL INTL. [1330]	1,000,000	77,887	0	0	77,887	922,113	
71 - TUNNEL/UTILITIES - CONTRACT # CONTRACT 155-1	1,358,950	1,879,086	19,070	16,373	1,895,459	(536,509)	
1.3.071.01.080.04 - CM: CS155.1 DESIGN SUPPORT DURING CM [1232]	0	(87,201)	0	0	(87,201)	87,201	37
1.3.071.02.080.04 - CM: CS155.1 DESIGN SUPPORT DURING CM [1332]	1,358,950	1,966,287	19,070	16,373	1,982,660	(623,710)	
72 - STATIONS - CONTRACT # CONTRACT 155-2	8,752,240	2,385,296	320,375	(34,229)	2,351,067	6,401,173	
1.3.072.01.080.04 - CM: CS155.2 DESIGN SUPPORT DURING CM [1233]	50,000	51,351	2,194	0	51,351	(1,351)	38
1.3.072.01.080.04 - CM: CS155.2 DESIGN SUPPORT DURING CM [1333]	8,702,240	2,333,946	318,181	(34,229)	2,299,717	6,402,523	
73 - SYSTEMS/INTEGRATION - CONTRACT 155-3	4,828,269	681,952	57,243	70,302	752,254	4,076,015	
1.3.073.01.080.04 - CM: CS155.3 DESIGN SUPPORT DURING CM [1236]	90,000	89,791	0	0	89,791	209	
1.3.073.01.080.04 - CM: CS155.3 DESIGN SUPPORT DURING CM [1334]	4,738,269	592,161	57,243	70,302	662,463	4,075,806	
81 - UTILITIES RELOCATION #1 (PORTAL & MOS) - CONTRACT 1250	11,968,150	11,968,150	0	0	11,968,150	0	
1.3.081.07.040.01 - UR1.CONTRACT 1250:SITEWORK: DEMOLIT	167,458	167,458	0	0	167,458	0	
1.3.081.07.040.02 - UR1.CONTRACT 1250:SITEWORK: UTILITI	10,099,341	10,099,341	0	0	10,099,341	0	
1.3.081.07.040.03 - UR1.CONTRACT 1250:SITEWORK:HAZMAT	453,321	453,321	0	0	453,321	0	
1.3.081.07.040.08 - UR1.CONTRACT 1250:SITEWORK:TEMPORAR	1,248,030	1,248,030	0	0	1,248,030	0	
82 - UTILITIES RELOCATION #2 (UMS) - CONTRACT 1251	20,794,582	20,794,582	0	0	20,794,582	0	39
1.3.082.08.040.01 - UR2.CONTRACT 1251:SITEWORK: DEMOLIT	752,240	752,240	0	0	752,240	0	
1.3.082.08.040.02 - UR2.CONTRACT 1251:SITEWORK:UTILITI	10,328,044	10,328,044	0	0	10,328,044	0	
1.3.082.08.040.03 - UR2.CONTRACT 1251:SITEWORK:HAZMAT	172,712	172,712	0	0	172,712	0	
1.3.082.08.040.05 - UR2.CONTRACT 1251:SITEWORK: STRUCTU	2,706,431	2,706,431	0	0	2,706,431	0	
1.3.082.08.040.06 - UR2.CONTRACT 1251:SITEWORK:PEDESTRA	319,317	319,317	0	0	319,317	0	
1.3.082.08.040.07 - UR2.CONTRACT 1251:SITEWORK:AUTO/BUS	190,362	190,362	0	0	190,362	0	
1.3.082.08.040.08 - UR2.CONTRACT 1251:SITEWORK:TEMP FAC	6,325,476	6,325,476	0	0	6,325,476	0	L
GUIDEWAY TUNNELS TOTAL	251,068,968	230,878,495	2,237,455	1,415,931	232,294,426	18,774,543	
83 - GUIDEWAY TUNNELS - CONTRACT # 1252 BASE	233,584,015	228,798,734	2,463,470	1,770,279	230,569,013	3,015,002	
1.3.083.02.010.06 - CONTRACT 1252:GUIDEWAY:UNDERGRN'D CUT	60,446,425	59,498,820	1,315,000	1,009,058	60,507,878	(61,453)	
1.3.083.02.010.07 - CONTRACT 1252:GUIDEWAY:UNDERGROUND	105,423,090	104,716,564	267,655	243,561	104,960,125	462,965	
1.3.083.02.020.03 - CONTRACT 1252: STATIONS: UNDERGROUND	21,685,000	21,685,000	0	0	21,685,000	0	

central cubway

Connecting people. Connecting communities.

	BUDGET		ACTUA	L COSTS			
[A] Cost Account Description	[B]	[C]	[D]	[E]	[F]	[G]	
	Mar 2015 Budget (YOE)	PRIOR MONTH Total	PRIOR MONTH Monthly	CURRENT	CURRENT	VARIANCE (B - F)	COST REPORT NOTES
1.3.083.02.040.01 - CONTRACT 1252:SITEWORK:DEMO CLEARING	2,440,000	2,246,600	27,565	105,000	2,351,600	88,400	
1.3.083.02.040.02 - CONTRACT 1252:SITEWORK:UTILITIES & RE	10,895,000	9,511,927	298,000	233,424	9,745,351	1,149,649	
1.3.083.02.040.03 - CONTRACT 1252:SITEWORK:HAZMAT&MITIGAT	200,000	0	0	0	0	200,000	
1.3.083.02.040.04 - CONTRACT 1252:SITEWORK:ENVIRON. MITIG	300,000	54,292	0	0	54,292	245,708	
1.3.083.02.040.06 - CONTRACT 1252:SITEWORK:PED/BIKE ACCES	50,000	50,000	0	0	50,000	0	
1.3.083.02.040.07 - CONTRACT 1252:SITEWORK:AUTO/BUS ACCES	1,345,000	820,000	0	138,500	958,500	386,500	
1.3.083.02.040.08 - CONTRACT 1252:SITEWORK:TEMP FACILITIE	30,799,500	30,215,532	555,250	40,736	30,256,268	543,232	
83 - GUIDEWAY TUNNELS - CONTRACT # 1252 CMODs	1,326,807	2,079,760	(226,015)	(354,348)	1,725,413	(303,605)	
1.3.083.83.010.06 - CONTRACT 1252: CONTRACT MOD	81,937	75,389	0	0	75,389	6,548	
1.3.083.83.010.07 - CONTRACT 1252: CONTRACT MOD	1,180,322	1,280,322	97,326	0	1,280,322	(100,000)	
1.3.083.83.020.03 - CONTRACT 1252: CONTRACT MOD	965,121	936,961	83,546	112,102	1,049,063	(83,942)	
1.3.083.83.040.02 - CONTRACT 1252: CONTRACT MOD	1,665,207	1,498,322	0	0	1,498,322	166,885	
1.3.083.83.040.03 - CONTRACT 1252: CONTRACT MOD	401,933	401,933	100,000	0	401,933	0	
1.3.083.83.040.08 - CONTRACT 1252: CONTRACT MOD	(2,872,713)	(2,113,167)	(506,887)	(466,450)	(2,579,617)	(293,096)	
1.3.083.93.010.07 - CONTRACT 1252: TUNNEL ALLOC CONTING	16,063,146	0	0	0	0	16,063,146	40
CONTRACT 1300 - STATIONS, TRACKWORK AND SYSTEMS TOTAL	859,676,400	235,614,773	10,347,743	6,760,337	242,375,110	617,301,290	
84 - UNION SQUARE/MARKET STREET STATION (UMS) - WORK PACKAGI	294,030,590	102,386,776	2,857,657	2,610,517	104,997,293	189,033,297	16
1.3.084.03.020.03 - UMS.1253: UNDERGROUD STATION	244,470,715	74,658,248	2,157,657	910,000	75,568,248	168,902,467	
1.3.084.03.020.07 - UMS.1253: ELEVATORS ESCALATOR	9,874,000	5,631,170	200,000	500,517	6,131,687	3,742,313	
1.3.084.03.040.01 - UMS.1253: DEMOLITION CLEARING	4,500,000	2,744,819	200,000	500,000	3,244,819	1,255,181	
1.3.084.03.040.02 - UMS.1253: SITE UTILITIES UTIL	4,141,998	3,358,341	50,000	100,000	3,458,341	683,657	
1.3.084.03.040.03 - UMS.1253: HAZARDOUS MATERIALS	300,000	7,024	0	0	7,024	292,976	
1.3.084.03.040.04 - UMS.1253: ENVIRONMENTAL MITIGA	50,000	1,171	0	0	1,171	48,829	
1.3.084.03.040.06 - UMS.1253: PEDESTRIAN/BIKE	422,000	107,539	0	0	107,539	314,461	
1.3.084.03.040.07 - UMS.1253: AUTOMOBILE BUS ACCE	1,592,000	977,907	50,000	100,000	1,077,907	514,093	
1.3.084.03.040.08 - UMS.1253: TEMPORARY FACILITIES	24,575,001	14,755,625	200,000	500,000	15,255,625	9,319,376	
1.3.084.03.050.02 - UMS.1253: TRAFFIC SIGNALS AND	284,999	55,501	0	0	55,501	229,498	
1.3.084.03.050.03 - UMS.1253: TRACTION POWER SUPPL	1,520,000	35,586	0	0	35,586	1,484,414	
1.3.084.03.050.04 - UMS.1253: TRACTION POWER DISTR	228,000	5,338	0	0	5,338	222,662	
1.3.084.03.050.05 - UMS.1253: COMMUNICATIONS	1,832,000	42,891	0	0	42,891	1,789,109	
1.3.084.03.050.06 - UMS.1253: FARE COLLECTION SYST	239,877	5,616	0	0	5,616	234,261	
84 - UNION SQUARE/MARKET STREET STATION (UMS) CMODs	90,000	90,000	0	0	90,000	0	
1.3.084.84.020.07 - CMOD:UMS.1253: ELEVATORS, ESCALATORS	90,000 4,910,000	90,000	0	0	90,000	0 4,910,000	41
1.3.084.94.020.03 - UMS.1253: AC: ALLOC CONTING 85 - CHINATOWN STATION (CTS) - WORK PACKAGE 1254	247,567,810	53,754,401	2,309,653	1,535,934	55,290,335	4,910,000	41
1.3.085.04.010.07 - CTS.1254: GUIDEWAY: UNDERGROUN	, ,	, ,	1 1	1,535,934	1 1		16
1.3.085.04.010.07 - CTS.1254: GUIDEWAY: UNDERGROUN 1.3.085.04.020.03 - CTS.1254: UNDERGROUND STATION	72,593,358 136,832,027	2,479,650 36,553,588	100,000	1,274,045	2,479,650 37,827,633	70,113,708 99,004,394	
1.3.085.04.020.03 - CTS.1254: UNDERGROUND STATION 1.3.085.04.020.07 - CTS.1254: ELEVATORS ESCALATOR	6,900,000	30,333,388 706,738	1,809,653 100,000	1,274,045	37,827,633 868,627	6,031,373	
1.3.085.04.020.07 - CTS.1254: ELEVATORS ESCALATOR 1.3.085.04.040.01 - CTS.1254: DEMOLITION CLEARING	6,900,000 500,000	500,000	100,000	101,889	500,000	0,031,373 0	
1.3.085.04.040.01 - CTS.1254: DEMOLITION CLEARING	4,424,001	3,465,064	100,000	0	3,465,064	958,937	
1.3.085.04.040.02 - CTS.1254: SHE OTILITIES OTIL 1.3.085.04.040.03 - CTS.1254: HAZARDOUS MATERIALS	4,424,001 427,000	3,463,064 438,985	100,000	0	3,465,064 438,985	(11,985)	
1.3.085.04.040.05 - CTS.1234: HAZARDOOS MATERIALS 1.3.085.04.040.04 - CTS.1254: ENVIRONMENTAL MITIGA	427,000	438,983	100,000	0	438,983	97,004	
1.3.085.04.040.06 - CTS.1254: ENVIRONMENTAL MITIGA	80,000	2,990	0	0	2,990	97,004 77,603	
1.3.085.04.040.07 - CTS.1254: PEDESTRIAN/BIKE	278,500	2,397 8,344	0	0	2,397 8,344	270,156	
1.5.005.04.040.07 - C15.1254. AUTOMODILE DUS AUCE	278,500	0,544	0	0	0,344	270,130	I I

central cubway

	BUDGET		ACTUA	L COSTS			
[A] Cost Account Description	[B]	[C]	[D]	[E]	[F]	[G]	
	Mar 2015						COST
	Budget	PRIOR	PRIOR	CURRENT	CURRENT	VARIANCE	REPORT
	(YOE)	MONTH Total	MONTH Monthly	Monthly	Total	(B - F)	NOTES
1.3.085.04.040.08 - CTS.1254: TEMPORARY FACILITIES	18,068,000	9,081,078	100,000	100,000	9,181,078	8,886,922	
1.3.085.04.050.02 - CTS.1254: TRAFFIC SIGNALS AND	304,000	304,000	0	0	304,000	0	
1.3.085.04.050.03 - CTS.1254: TRACTION POWER SUPPL	4,275,000	128,088	0	0	128,088	4,146,912	
1.3.085.04.050.04 - CTS.1254: TRACTION POWER DISTR	142,000	4,255	0	0	4,255	137,745	
1.3.085.04.050.05 - CTS.1254: COMMUNICATIONS	2,564,000	76,823	0	0	76,823	2,487,177	
1.3.085.04.050.06 - CTS.1254: FARE COLLECTION SYST	79,924	2,395	0	0	2,395	77,529	
85 - CHINATOWN STATION (CTS) CMODs	230,956	25,956	0	0	25,956	205,000	
1.3.085.85.020.03 - CMOD:CTS.1254: UNDERGROUND STATION	75,000	0	0	0	0	75,000	
1.3.085.85.040.01 - CMOD:CTS.1254: POWER POLE	155,956	25,956	0	0	25,956	130,000	
1.3.085.95.020.03 - CTS.1254: AC: ALLOC CONTING	4,769,044	0	0	0	0	4,769,044	42
86 - YERBA BUENA MOSCONE STATION (YBM) - WORK PACKAGE 1255	158,089,000	59,266,549	2,823,986	2,453,044	61,719,593	96,369,407	16
1.3.086.05.020.03 - YBM.1255: UNDERGROUND STATION	118,380,549	37,970,863	1,908,012	2,000,000	39,970,863	78,409,686	
1.3.086.05.020.07 - YBM.1255: ELEVATORS ESCALATOR	5,600,000	3,820,942	165,000	253,044	4,073,986	1,526,014	
1.3.086.05.040.01 - YBM.1255: DEMOLITION CLEARING	800,000	800,000	0	0	800,000	0	
1.3.086.05.040.02 - YBM.1255: SITE UTILITIES UTIL	6,799,999	5,971,080	220,000	200,000	6,171,080	628,919	
1.3.086.05.040.03 - YBM.1255: HAZARDOUS MATERIALS	2,512,000	2,433,341	130,000	0	2,433,341	78,659	
1.3.086.05.040.04 - YBM.1255: ENVIRONMENTAL MITIGA	100,000	2,556	0	0	2,556	97,444	
1.3.086.05.040.06 - YBM.1255: PEDESTRIAN/BIKE	18,000	460	0	0	460	17,540	
1.3.086.05.040.07 - YBM.1255: AUTOMOBILE BUS ACCE	1,595,000	241,740	100,974	0	241,740	1,353,260	
1.3.086.05.040.08 - YBM.1255: TEMPORARY FACILITIES	15,865,000	7,861,522	300,000	0	7,861,522	8,003,478	
1.3.086.05.050.02 - YBM.1255: TRAFFIC SIGNALS AND	237,000	6,057	0	0	6,057	230,943	
1.3.086.05.050.03 - YBM.1255: TRACTION POWER SUPPL	3,895,000	99,550	0	0	99,550	3,795,450	
1.3.086.05.050.04 - YBM.1255: TRACTION POWER DISTR	148,000	3,783	0	0	3,783	144,217	
1.3.086.05.050.05 - YBM.1255: COMMUNICATIONS	2,060,000	52,650	0	0	52,650	2,007,350	
1.3.086.05.050.06 - YBM.1255: FARE COLLECTION SYST	78,452	2,005	0	0	2,005	76,447	
86 - YERBA BUENA MOSCONE STATION (YBM) CMODs	(1,833,869)	0	0	0	0	(1,833,869)	
1.3.086.86.040.08 - CMOD:YBM.1255: TEMPORARY FACILITIES	(1,833,869)	0	0	0	0	(1,833,869)	
1.3.086.96.020.03 - YBM.1255: AC: ALLOC CONTING	6,833,869	0	0	0	0	6,833,869	43
87 - SURFACE TRACKWORK AND SYSTEMS -WORK PACKAGE 1256	139,989,000	20,091,091	2,356,447	160,842	20,251,933	119,737,067	
1.3.087.09.010.06 - STS.1256: GUIDEWAY: UNDERGROUN	10,126,500	318,632	0	0	318,632	9,807,868	
1.3.087.09.010.07 - STS.1256: GUIDEWAY: UNDERGROUN	13,746,000	432,520	0	0	432,520	13,313,480	
1.3.087.09.010.09 - STS.1256: TRACK: DIRECT FIX	10,046,180	316,104	0	0	316,104	9,730,076	
1.3.087.09.010.10 - STS.1256: TRACK: EMBEDDED	4,357,310	1,148,502	0	0	1,148,502	3,208,808	
1.3.087.09.010.12 - STS.1256: TRACK: SPECIAL	5,369,510	168,952	0	0	168,952	5,200,558	
1.3.087.09.020.01 - STS.1256: AT-GRADE STATION	9,121,500	287,009	0	0	287,009	8,834,491	
1.3.087.09.020.03 - STS.1256: UNDERGROUND STATION 1.3.087.09.040.02 - STS.1256: SITE UTILITIES, UTILITY RELOCA	200,000 16,412,000	6,293 7,720,903	0 1,557,647	0	6,293 7,720,903	193,707 8,691,097	
1.3.087.09.040.02 - STS.1256: SITE UTILITIES, UTILITY RELOCA 1.3.087.09.040.03 - STS.1256: HAZARDOUS MATERIALS	16,412,000	7,720,903	1,557,647	0	7,720,903	8,691,097 96,853	
1.3.087.09.040.03 - STS.1256: ENVIRONMENTAL MITIGA	50,000	1,573	0	0	1,573	48,427	
1.3.087.09.040.07 - STS.1256: AUTOMOBILE BUS ACCE	2.200.000	815.072	100.000	0	815.072	1.384.928	
1.3.087.09.040.07 - STS.1256: TEMPORARY FACILITIES	2,200,000 9,950,000	5,395,475	100,000	0	5,395,475	4,554,525	
1.3.087.09.050.01 - STS.1256: TRAIN CONTROL	30,136,000	2,617,156	598,801	160,842	2,777,998	4,334,323	
1.3.087.09.050.02 - STS.1256: TRAFFIC SIGNALS AND	844,000	2,017,130	598,801 0	100,842	2,777,998 26,557	27,338,002 817,443	
1.3.087.09.050.02 - STS.1250. TRAFFIC SIGNALS AND	10,439,000			0	301,719	,	
1.5.007.07.050.05 - 515.1250. IKACHON FOWER SUFFL	10,439,000	501,719	0	0	501,719	10,137,281	I

central subway

	BUDGET		ACTUA	L COSTS			
[A] Cost Account Description	[B]	[C]	[D]	[E]	[F]	[G]	
	Mar 2015 Budget (YOE)	PRIOR MONTH Total	PRIOR MONTH	CURRENT	CURRENT	VARIANCE (B - F)	COST REPORT NOTES
	4 210 000	122.751	Monthly	Monthly	Total	4.096.240	
1.3.087.09.050.04 - STS.1256: TRACTION POWER DISTR	4,219,000	132,751	0	0	132,751	4,086,249	
1.3.087.09.050.05 - STS.1256: COMMUNICATIONS 1.3.087.09.050.07 - STS.1256: CENTRAL CONTROL	9,955,000 2,717,000	313,235 85,491	0	0	313,235 85,491	9,641,765 2,631,509	
87 - SURFACE TRACKWORK AND SYSTEMS (STS) CMODs	80.170	0	0	0	0	80.170	
1.3.087.89.040.08 - CMOD;STS.1256: TEMPORARY FACILITIES	80,170	0	0	0	0	80,170	
1.3.087.99.020.01 - STS.1256: AC: ALLOC CONTING	4,919,830	0	0	0	0	4.919.830	44
141 - CONSTRUCTION ADMINISTATION	2,956,812	0	0	0	0	2,956,812	44
1.3.141.97.080.04 - CONSTR.ADMIN:ALLOC CONTING	2,956,812	V	0	0	0	2,956,812	
142 - LEGAL/PERMITS	2,014,204	0	0	0	0	2,014,204	
1.3.142.01.080.06 - LGL.PRMTSF:LEGAL; PERMITS	2,014,204	0	0	0	0	2,014,204	
144 - STARTUP	8,300,329	0	0	0	0	1- 1-	
1.3.144.01.080.08 - STRT: STARTUP	6,941,907	0	0	0	0	6,941,907	<u> </u>
1.3.144.97.080.08 - STRTA: AC STARTUP ALLOC CONTIN	1.358.422	U	U	0	v	1.358.422	
151 - TEMPORARY LICENSE AGREEMENT	17.000	0	0	0	0	17,000	
1.3.151.01.080.06 - TEMP.LICPORARY LICENSE AGREEME	17,000	0	0	0	0	17,000	-
170 - COMMUNICATIONS CONNECTIONS	5,757,629	0	0	0	0	5,757,629	
1.3.170.01.050.04 - COMM.CONNN:COMMUNICATION CONN	5,757,629	0	0	0	0	5,757,629	
181 - AON RISK INSURANCE CS 163	18,113,750	18,798,132	0	0	18,798,132	(684,382)	
1.3.181.01.040.08 - AON.CS163 AON RISK INS.	18,088,750	18,773,132	0	0	18,773,132	(684,382)	
1.3.181.01.080.03 - AON.CS171 AON RISK INS. STUDY	25,000	25,000	0	0	25,000	(004,302)	
191 - FARE COLLECTION CONTRACTOR	5,400,000	25,000	0	0	0	5,400,000	
1.3.191.01.050.06 - FARE.CONSUL:FARE COLLECTION	5.400.000	0	0	0	0	5,400,000	
192 - THALES T&S CENTRAL CONTROL	487,972	110,000	0	0	110,000	377,972	
1.3.192.01.050.01 - THALES T&S ATCS	487,972	110,000	0	0	110,000	377,972	
202 - JOC2-022.0	63,938	0	0	0	0	63,938	
1.3.202.01.040.02 - JOC2-022:15&22 POTHOLING UTIL1 LGHT FNDS	63,938	0	0	0	0	63.938	
203 - JOC2-029.0	53,317	0	0	0	0	53,317	
1.3.203.07.040.02 - JOC0292-029: RELOCATE VAULTS-S	53,317	0	0	0	0	53,317	
302 - PG&E	1.988.173	2,749,912	0	0	2.749.912	(761,739)	
1.3.302.03.050.03 - PGE PERMANENT POWER UMS	(2,350,000)	2,7 12,7 12	0	0	0	(2,350,000)	
1.3.302.03.050.03 - PGE POWER FEED UMS	2,959,826	115.690	0	0	115,690	2.844.136	
1.3.302.04.050.03 - PGE PERMANENT POWER CTS	(2,350,000)	0	0	0	0	(2,350,000)	
1.3.302.04.050.03 - PGE POWER FEED CTS	2,959,826	0	0	0	0	2,959,826	
1.3.302.05.050.03 - PGE PERMANENT POWER YBM	(2,368,540)	0	0	0	0	(2,368,540)	1
1.3.302.05.050.03 - PGE POWER FEED YBM	3,125,222	2,634,222	0	0	2,634,222	491,000	
1.3.302.09.050.03 - PGE POWER FEED STS	11,839	0	0	0	0	11,839	
331 - BAY AREA RAPID TRANSIT (BART)	951,356	60,455	0	0	60,455	890,901	
1.3.331.01.080.04 - CM:SFMTA LABOR-ENG SVCS-IRP/BART/SF	0	33,152	0	0	33,152	(33,152)	
1.3.331.01.080.06 - CM: BAY AREA RAPID TRANSIT (BART) [122A]	951,356	27,304	0	0	27,304	924,052	
333 - AMERICAN PUBLIC TRANSP. ASSOCIATION (APTA) CS-APTA	146,500	54,612	0	0	54,612	91,888	
1.3.333.01.080.03 - APTA:APTA - IRP [2G]	46,500	27,304	0	0	27,304	19,196	
1.3.333.01.080.03 - APTA:APTA - IRP [2C]	100,000	27,308	0	0	27,308	72,692	
334 - BART FARE COLLECTION SYSTEM	700,000	0	0	0	0	700,000	

central cubway

Connecting people. Connecting communities. SFMTA Municipal Transportation Agency

[A] Cost Account Description 1.3.334.01.050.06 - BART:BART FARE COLLECTION EQP 401 - ECONOMIC AND WORKFORCE DEVELOPMENT (EWD) 1.3.401.01.080.04 - EWD: MAYORS OFFICE ECON DEV 402 - DEPARTMENT OF TECHNOLOGY 1.3.402.07.050.04 - DT:1UTL:COMM. CONNECTIONS 1.3.402.08.050.04 - DT:2UTL:COMM.CONNECTIONS 404 - DEPARTMENT OF BUILDING INSPECTION (DBI) 1.3.404.01.080.06 - DPT OF BUILDING INSPECTION	[B] Mar 2015 Budget (YOE) 700,000 17,600 17,600 242,371 166,756 75,615	[C] PRIOR MONTH Total 0 17,600 17,600 237,534 166,179	[D] PRIOR MONTH Monthly 0 0 0 0	[E] CURRENT Monthly 0 0	[F] CURRENT <u>Total</u> 0 17.600	[G] VARIANCE (B - F) 700,000 0	COST REPORT NOTES
401 - ECONOMIC AND WORKFORCE DEVELOPMENT (EWD) 1.3.401.01.080.04 - EWD: MAYORS OFFICE ECON DEV 402 - DEPARTMENT OF TECHNOLOGY 1.3.402.07.050.04 - DT:1UTL:COMM. CONNECTIONS 1.3.402.08.050.04 - DT:2UTL:COMM.CONNECTIONS 404 - DEPARTMENT OF BUILDING INSPECTION (DBI)	17,600 17,600 242,371 166,756	17,600 17,600 237,534	0	0		,	
1.3.401.01.080.04 - EWD: MAYORS OFFICE ECON DEV 402 - DEPARTMENT OF TECHNOLOGY 1.3.402.07.050.04 - DT:1UTL:COMM. CONNECTIONS 1.3.402.08.050.04 - DT:2UTL:COMM.CONNECTIONS 404 - DEPARTMENT OF BUILDING INSPECTION (DBI)	17,600 242,371 166,756	17,600 237,534			17.600	0	
402 - DEPARTMENT OF TECHNOLOGY 1.3.402.07.050.04 - DT:1UTL:COMM. CONNECTIONS 1.3.402.08.050.04 - DT:2UTL:COMM.CONNECTIONS 404 - DEPARTMENT OF BUILDING INSPECTION (DBI)	242,371 166,756	237,534	0			0	
1.3.402.07.050.04 - DT:1UTL:COMM. CONNECTIONS 1.3.402.08.050.04 - DT:2UTL:COMM.CONNECTIONS 404 - DEPARTMENT OF BUILDING INSPECTION (DBI)	166,756	<i>,</i>		0	17,600	0	
1.3.402.08.050.04 - DT:2UTL:COMM.CONNECTIONS 404 - DEPARTMENT OF BUILDING INSPECTION (DBI)	· · · · ·	166 170	0	0	237,534	4,837	
404 - DEPARTMENT OF BUILDING INSPECTION (DBI)	75,615	100,179	0	0	166,179	577	
		71,354	0	0	71,354	4,261	
1 3 404 01 080 06 - DPT OF BUILDING INSPECTION	1,204,081	1,204,081	0	0	1,204,081	0	
	1,204,081	1,204,081	0	0	1,204,081	0	
491 - FORM B - REIMBURSEMENT	(12,227,954)	0	0	0	0	(12,227,954)	
1.3.491.02.900.01 - FORMB - CONTRACT 1252 UTILITY REIMBUR	(254,050)	0			0	(254,050)	
1.3.491.03.900.01 - FORMB - UMS:CONTRACT 1300 UTILITY REIMBURSEM		0			0	(528,370)	
1.3.491.04.900.01 - FORMB - CTS:CONTRACT 1300 UTILITY REIMBURSEME	(451,703)	0			0	(451,703)	
1.3.491.05.900.01 - FORMB - YBM:CONTRACT 1300 UTILITY REIMBURSEM	E (100,000)	0			0	(100,000)	
1.3.491.07.900.01 - FORMB - CONTRACT 1250 UTILITY REIMBUR	(2,275,419)	0			0	(2,275,419)	
1.3.491.08.900.01 - FORMB - CONTRACT 1251 UTILITY REIMBUR	(7,618,412)	0			0	(7,618,412)	
1.3.491.09.900.01 - FORMB - STS:CONTRACT 1300 UTILITY REIMBURSEME	(1,000,000)	0			0	(1,000,000)	
TOTAL CONSTRUCTION PHAS	E 1,342,870,949	570,216,746	14,667,469	9,799,754	580,068,391	750,176,331	
							1
1.4.091.01.070.01 - LRVS: LIGHT RAIL VEHICLES PROJECT MGT [68E]	827,132	827,132	0	0	827,132	0	
1.4.091.01.070.01 - LRVS: LIGHT RAIL VEHICLES RFP [34B]	1,325,000	1,318,447	62,817	0	1,318,447	6,553	
1.4.091.01.070.01 - LRVS: LRV PROCUREMENT ODC	25,000	0	0	0	0	25,000	
1.4.091.01.070.01 - LRVS: LRV PROCUREMENT	11,131,868	0	0	0	0	11,131,868	
1.4.091.97.070.01 - LRVA:AC: VEHICLES ALLOC CONTI	13,076,653					13,076,653	17
TOTAL VEHICLE	5 26,385,653	2,145,579	62,817	0	2,145,579	24,240,074	<u> </u>
	400.000	222.020	0	0	222.020	77.041	
1.5.015.01.060.01 - RE: EASEMENT ACQUISIT	400,000	322,939	0	0	322,939	77,061	
1.5.015.01.060.01 - RE: REAL EST SITE ACQ	18,474,878	14,307,667	0	0	14,307,667	4,167,211	
1.5.015.01.060.01 - RE: REAL ESTATE	750,000	745,033	625	3,436	748,469	1,531	
1.5.015.01.060.01 - RE: REC & PARK MOU	6,987,624	6,987,624	0	0	6,987,624	0	
1.5.015.01.060.01 - RE:-DEPT OF TRANSPOR	5,000,000	2,516,000	68,000 0	68,000 0	2,584,000	2,416,000	
1.5.015.01.060.01 - RE:-LICENSES FEES	400,000	381,311	U	U	381,311 0	18,689 1.000.000	
1.5.015.97.060.01 - RE:A:AC: RE: REAL ESTATE ALLO	1,000,000	2 460 421	Δ	Δ		, ,	
1.5.023.01.060.01 - ATTY:REAL ES	2,212,882	2,469,421	0	0	2,469,421	(256,539)	
1.5.101.01.060.02 - RES.RELO: RELOCATION COST 1.5.102.01.060.02 - COMM.RELO-RELOC COMMERCIAL	1,275,200 905,311	1,303,287 584,194	0 0	0	1,303,287 584,194	(28,087) 321,117	
	· · · · · · · · · · · · · · · · · · ·		Ş	*			
TOTAL ROW, LAND, EXISTING IMPROVEMENT	37,405,895	29,617,476	68,625	71,436	29,688,912	7,716,983	<u> </u>
90 - CONTINGENCY	80,973,077					80,973,077	
1.7.500.91.090.00 - UNALLOCATED CONTINGENCY	10,019,456					10,019,456	45
TOTAL ALLOCATED CONTINGENCY	70,953,621					70,953,621	
TOTAL PROJECT COS	<u>[1.578,300,001</u>	762,451,695	14,798,910	9,871,190	772.374.776	793,298,999	



7.1 F	Program Project Budget
1	The Central Subway Project (CSP) (SFMTA Capital Program CPT 544) is defined in the FTA-SFMTA October 2012 Full Funding Grant Agreement with a budget of \$1.578 billion.
2	The TBM Retrieval Shaft Relocation (SFMTA Capital Program CPT 690) is one of four capital projects that is related to CSP. These projects are reported for background information as needed outside of the main body of the Project Monthly Progress Report.
3	The Chinatown Plaza (CPT 718) is for Chinatown Station enhancement capital project. The project has funding outside of the Central Subway Project. The construction is carried out in Contract 1300 Contract Modifications.
4	CPT 665 is a Real Estate project to relocation in compliance with California regulations for business relocations but outside of the Central Subway Project as defined by the FTA FFGA.
5	CPT 705 is an SFMTA capital improvement between the Agency and community stakeholders outside of the Central Subway Project.
6	Utility company reimbursements (Form B) result in funds received for work carried out on behalf of utilities concurrent to CSP work to achieve efficiencies.
7	PG&E Power Feed reimbursement funds are the refunds from PG&E when completion of Stations construction and switch to permanent power.
8	BART Elevator funds are reimbursements for work carried out on behalf of BART to install BART Powell Street Station elevator.
9	The Tutor Perini - CAD Files funds are the result of payments by the contractor for project documentation not included in the contract.
10	SFPUC Sewer Main funds are reimbursements for work carried out on behalf of San Francisco PUC (includes 10% construction contingency).
11	SFPUC 24" Water Main funds are reimbursements for work carried out in Contract 1252 Contract Modification #41 on behalf of San Francisco PUC (includes construction management cost).
11a	SFPUC North Beach 24" Water Main Additional Work funds are reimbursements for work carried out in Contract 1252 Contract Modification #48 on behalf of San Francisco PUC (includes construction management cost).
12	Traffic Effectiveness Project funded Contract Modification #40 for Culvert, Street & Sidewalk Restoration in North Beach are reimbursements for work carried out in Contract 1252 on behalf of SFMTA SSD.

7.4 C	7.4 Contingency Management Trend Report					
13	In Oct 2014 Report, updated Contract 1250 contract cost to segregate contract amount and contract modification amount. Note that September 2013 Supplemental Authorized Contingency "column f" did not include completed contract.					
14	In Oct 2014 Report, updated Contract 1251 contract cost to segregate contract amount and contract modification amount. Note that September 2013 Supplemental Authorized Contingency "column f" did not include completed contract.					



15	Contract 1252 Original Contract Value "column a" and Original Congency "column f" did not match September 2013 Supplemental due to Supplemental were used the revised value to reflet Contract Modifications #3-#18. Reduced Contract 1252 contingency to reflect CMod #20 for retrieval shaft relocation cost \$5.15M funded by CPT690, CMod #40 for Culvert, Street & Sidewalk Restoration cost \$694,651 funded by Traffic Effectiveness Project, and CMod #41 for install 24" Water Main in North Beach cost \$328,860 funded by SFPUC.
16	BART Elevator scope and SFPUC Sewer Main scope is in Contract 1300; effort will be funded by BART. In January 2015 Report, corrected Station Contract value to match awarded amount.
17	In Dec 2014 Report, redistributed LRV budget to reflect recent firm bid cost per vehicle (\$3,327,250/unit) from vehicle procurement contract award. (SFMTA Board meeting 15JUL14, calendar item #11). Vehicle line item total budget remains unchanged, redistributed fund by reducing base amount to \$13,309,000, column "c" and increased allocated contingency column "h", by same amount.
18	In Oct 2014 Report, made two corrections: i) revised Professional Services, Original Contract Value "column a" from \$310,518,041 to \$310,618,041, ii) revised Original Congency "column f" unallocated contingency from \$3,883,481 to \$3,845,945
19	The total Central Subway Project budget of \$1.578 billion, based on the October 2012 FFGA with the FTA, is the primary MPR report reference.
20	Estimate at Completion is shown at Column "e".
21	Estimate at Completion vs. Budget variance is shown at Column "k".

7.5 Contract Modification/Trend Log - Contract 1300 Stations

22 Contract 1300 GEN Potential Changes cost were re-coding to Contract Work Packages

7.6 B	7.6 Budget Revisions: Report Sorted by Construction Packages					
	In Dec 2014 Report, reduced CN1252 allocated contingency by \$28K to excute Contract Modification #46, see Report 7.5 Detail Contingency Usage Report.					
	In Dec 2014 Report, redistributed LRV budget to reflect recent firm bid cost per vehicle (\$3,327,250/unit) from vehicle procurement contract award. (SFMTA Board meeting 15JUL14, calendar item #11). Vehicle line item total budget remains unchanged, redistributed fund by reducing base amount to \$13,309,000 and increased allocated contingency by same amount.					

7.9	7.9 Detail Monthly Expenditure Report						
Phas	se 1 Preliminary Engineering						
24	Famis cost for Preliminary Engineering (PE) is \$48,210,903.71. Cost Report for Preliminary Engineering (PE) is \$46,542,060. Some						
24	Famis cost for Preliminary Engineering (PE) is \$48,210,903.71. Cost Report for Preliminary Engineering (PE) is \$46,542,060. Some Design cost reported in Famis were moved to Design Phase, refer to Notes #19 and #20						



Phas	e 2 Design Phase
25	Famis cost adjustment to transfer Project Management cost from July 2013 to Phase 3 Construction Phase.
26	Famis Phase 1 PE Index Code: 357906.CPT5441112 cost is \$10,222,939
20	\$8,949,300 is reported in Cost Report Phase 1 PE and the balance of \$1,273,639 is reported in Phase 2 Design.
	1.2.021.01.080.03 - FD:CTYCO-ARTS COMMISSION [357909ART001.CPT5441227]:
	FAMIS: \$1,425,167
27	Cost Report: \$1,425,167 cost is reported in Phase 2 Design, 1.2.021.01.080.03
	Cost Transfer: Remaining cost is reported in Phase 3 Construction, 1.3.021.01.080.03 - ARTS:CTYCO-ARTS COMMISSION
	[357909ART001.CPT5441227]
	1.2.055.01.080.02 - FD:ODCs - 651 BRANNAN STREET [35CPT5441241.CPT5441241]:
	FAMIS: \$2,294,910
28	Cost Report: \$2,294,910 1.2.055.01.080.02
	Cost Transfer: Future costs to be allocated to 1.3.055.01.080.02 - FD:ODCs - 651 BRANNAN STREET
	[35CPT5441241.CPT5441241]
	1.2.063.01.080.03 - AECOM.CS149 OM-EPC JV CS149-PM [68CPT544133D.CPT544133D]:
29	FAMIS: \$4,698,167
29	Cost Report: \$4,698,167 on 1.2.063.01.080.03
	Cost Transfer: Future costs to 1.3.063.01.080.03 - AECOM.CS149 OM-EPC JV CS149-PM [68CPT544133D.CPT544133D]
30	AVA Cost \$395,204 is reported in Phase 2 Final Design 1.2.066.01.080.03
	1.2.071.01.080.02 - FD:FINAL DESIGN-DP1 [35CPT5441232.CPT5441232]:
31	FAMIS: \$5,608,147
51	Cost Report: \$5,469,336
	Cost Transfer: \$138,811 to 1.3.071.01.080.04 - FD:FINAL DESIGN-DP1 [35CPT5441232.CPT5441232]
	1.2.072.01.080.02 - FD:FINAL DESIGN-DP2 [35CPT5441233.CPT5441233]:
32	FAMIS: \$26,268,511
52	COST REPORT: \$26,220,609
	COST TRANSFER: \$47,902 to 1.3.072.01.080.04 - FD:FINAL DESIGN-DP2 [35CPT5441233.CPT5441233]
	1.2.073.01.080.02 - FD:FINAL DESIGN-DP3 [35CPT5441236.CPT5441236]:
33	FAMIS: \$11,502,372
55	COST REPORT: \$11,432,312
	COST TRANSFER: \$70,060 to 1.3.073.01.080.04 - CM: DP3 [35CPT5441236.CPT5441236]

Phase 3 CONSTRUCTION PHASE



	1.3.021.01.080.03 - ARTS:CTYCO-ARTS COMMISSION [357909ART001.CPT5441227]:
24	FAMIS: \$1,525,982
34	Cost Report: \$1,425,167 1.2.021.01.080.03
	Cost Transfer: any future costs to 1.3.021.01.080.03
	1.3.055.01.080.02 - FD:ODCs - 651 BRANNAN STREET [35CPT5441241.CPT5441241]:
35	FAMIS: \$2,294,910
35	Cost Report: \$2,294,910 1.2.055.01.080.02 - FD:ODCs - 651 BRANNAN STREET [35CPT5441241.CPT5441241]
	Cost Transfer: Future costs to be allocated to 1.3.055.01.080.02
	1.3.063.01.080.03 - AECOM.CS149 OM-EPC JV CS149-PM [68CPT544133D.CPT544133D]:
36	FAMIS: \$4,698,167
30	Cost Report: \$4,698,167 on 1.2.063.01.080.03
	Cost Transfer: Future costs to 1.3.063.01.080.03 - AECOM.CS149 OM-EPC JV CS149-PM [68CPT544133D.CPT544133D]
	1.3.071.01.080.04 - FD:FINAL DESIGN-DP1 [35CPT5441232.CPT5441232]:
37	FAMIS: \$5,608,147
57	Cost Report: \$5,469,336
	Cost Transfer: \$138,811 to 1.3.071.01.080.04 - FD:FINAL DESIGN-DP1 [35CPT5441232.CPT5441232]
	1.3.072.01.080.04 - FD:FINAL DESIGN-DP2 [35CPT5441233.CPT5441233]:
38	FAMIS: \$26,268,511
50	COST REPORT: \$26,220,609
	COST TRANSFER: \$47,902 to 1.3.072.01.080.04 - FD:FINAL DESIGN-DP2 [35CPT5441233.CPT5441233]
	Contract 1251 Final cost is \$20,794,582.
40	Revised Contract 1252 allocated contingency SCC code from 040.08 to 010.07.
41	Revised Contract 1300/UMS allocated contingency SCC code from 040.08 to 020.03.
	Revised Contract 1300/CTS allocated contingency SCC code from 040.08 to 020.03.
	Revised Contract 1300/YBM allocated contingency SCC code from 040.08 to 020.03.
	Revised Contract 1300/STS allocated contingency SCC code from 040.08 to 020.01.
45	Increase Program contingency \$1,023,508. Refer to Report Notes #11 and #12



Appendix B

DETAIL SCHEDULE REPORTS

SCHEDULE HIGHLIGHTS

The Master Project Schedule (MPS) below includes progress through March 31, 2015.

The MPS continues to forecast the Revenue Service Date of December 26, 2018.

The controlling critical (longest) path of the MPS runs through CTS succeeded by Commissioning and Pre-Revenue Activities to the Baseline Finish and Revenue Service Date. See Appendix B – Longest Path.

The Schedule Contingency is 4.8 months on the critical path of the MPS, which is below the Minimum Schedule Contingency level of 8 months. Revisions to the Schedule Contingency minimum levels have been developed and reviewed by FTA. Revisions to schedule contingency minimum levels have been reevaluated utilizing the approved Contract 1300 baseline schedule and found to be consistent with previous results. A re-evaluation is now required, utilizing the updated Contract 1300 Schedule to justify any revisions to current minimums.

The 1300 Contractor submitted the third Schedule Update (thru February 2015), indicating the same 6 month late finish as shown in the January 2015 and December 2014 update. All updates have been rejected and require resubmission. The 1300 Contractor continues address key critical activities to recover lost time and improve schedule performance. Review of schedule update as well as identifying recovery options is ongoing.

Contract 1252 Tunnels:

The critical path shows the construction of the Tunnel Portal Structure followed by demobilization and punch list activities. The Portal Structure activities on the critical path are expected to complete on time. Contract Closeout and restoration activities are ongoing to complete the remaining work by Final Completion.

Contract Milestones	Required	MAR 2015	FEB 2015	Ahead/ Behind
	Finish	Finish	Finish	Requirement
Contract 1252 Tunnel Substantial Completion	15-Apr-15	15-Apr-15	15-Apr-15	(0) CD

Contract 1252 has performed the following work this period:

- Completed cleaning and patching all the cross passages and tunnels.
- Complete installation and testing of seismic expansion joint.
- Complete remaining construction in the Portal Structure.
- Paved between Harrison and Bryant.
- Continue restoration at 4th and Jessie.

Contract 1252 will perform the following work next month:

- Complete remaining punchlist activities
- Complete restoration at 4th and Jessie and Demobilize from Caltrans yard
- Administrative Closeout by CM Team
- Substantial Completion

Contract 1300 - WP1253 UMS / WP1254R CTS / WP1255 YBM / WP1256 STS:

Contract 1300 schedule currently shows a summary version of Tutor Perini Corporation's (TPC) preliminary Baseline and Bid Schedule. This summary 1300 schedule will be replaced with Tutor's approved Baseline Schedule and monthly update schedule. Update Schedule is currently under SFMTA review. The Update Schedule will be incorporated into mater program schedule if the major review comments are incorporated.

Contract 1300 has several interface points with Contract 1252. The timing of these interface points correlate to when the NTP was issued for Contract 1300. This table represents the current status of these interface points with respect to the Contract 1252 update. The 1300 Contractor is not ready to access the tunnel used by Contract CN-1252. The tunnel access from Contract 1252 is not expected to impact Contract 1300. The current completion date of the Contract 1252 is shown in the table below.

Interface Points	CN1300 Requirement	CN 1252 MAR15 Update	Varia	nce
Tunnel Portal Completion 1252 Tunnel Final Completion	24-Sep-15	15-May-15	132	CD

Work Package P-1253 (UMS) has performed the following work this month:

- Excavated to roof level between Maiden Lane and Geary Street
- Pile Status to date: Completed all piles
- Began demolition of Bart Annex on Ellis Street
- Continued Jet Grout Test Program on West Side of Stockton Street.
- Began installing Tiebacks for Union Square Garage demolition

Work Package P-1253 (UMS) will perform the following work next month:

- Street closures: Stockton Street between Ellis and Post and Ellis halfway, Stockton to Powell. Limited nighttime closure of Geary Street at Stockton and Grant and Stockton Street closed at Post
- Union Square Garage tieback installation, micro-pile installation and demolition.
- Continue jet grouting operations on East and West sides of Stockton Street between Geary and O'Farrell Streets.
- Install I beams for roof installation between Maiden Lane and Geary Street
- Excavation, demolition and roof deck installation operations at Ellis Street
- Begin installing Compensation Grout pipes for building protection along Stockton Street

Ny ID	Activity Name	user_fest1		-	-	2015	_	-	-
			Mar	Apr	May	Jun	Jul	Aug	S
CENTRAL SUB	WAY PROJECT			1.0			1		
Construction Ph	ase		-						
Construction CN-13	300								
Construction UMS S	Station P-1253								
UMS.03.30.210.2b	UMS_Cure Concrete - Roof Deck and Pile Cap - Sta 136+28 to Sta 136+64	1		UM	5.03.30.2	10.2b	l		
UMS.23.31.0045	UMS_ Install Temporary Ventilation & Utilities			UM	\$,23,31.0	045	1		
UMS.02.41.1750	UMS_Install Temporary Vehicular Circulation at Union Garage			UM	S.02.41.1	750	1		
UMS 23.34.0415	UMS_CN_Install Temporary HVAC Exhaust Duct (In Union Square Garage Lvl 4)			UM I	5.23.34.0	415			
UMS.31.20.205.2b	UMS_Backfill Roof Section To Subgrade & Move Skid - Sta 136+28 to Sta 136+6			D UN	15.31.20.2	05.20	1		
UMS.31.20.202.2b	UMS_Excavate To Compensation Grout Level - Sta 136+28 To Sta 136+64			IUN	IS.31.20.2	02.20			
UMS.31.20.202.3b	UMS_Excavate To Compensation Grout Level - Sta 136+64 To Sta 137+00			D U	MS.31.20	202.3b			
UMS.31.32.100.3a	UMS_Jet Grout Stockton St East/West Side for Water Seal Rig#1 Pour 3A			🗖 U	MS.31.32	100.3a			
1300 01 12 17 15b	Special Events: Post- Moratorium Coordination - Stockton Street			13	300 01 12	17 15b			
UMS 02.41,0060	UMS_Demo Garage Roof Slab			U	MS.02.41	0060			
UMS.33.11.0100	UMS_ Install New 8" Water Main - South Side Ellis St.			1.0	MS.33.11.	0100			
UMS.31.43.510.3b	UMS_Install Compensation Grouting Tubes - Apple Store Sta 136+64 to 137+00			10	MS.31.43	510.3b	1		
UMS.31.32.105.1a	UMS_Jet Grout Piles Stockton St East/West Side for Water Seal Rig#1 Pour 1A			- U	MS.31.32	105,1a			
UMS.31.43.510.2b	UMS_ Install Compensation Grouting Tubes - Apple Store, Armani Sta 136+28 to '			0.	JMS.31.43	5.510.25			
UMS.31.41.0240	UMS_Install Sheet Piles @ Access Shaft #2 (O'Farrell)*				UMS.31	41.0240			
UM5.33.31.200.36	UMS_Install Utilities, OCS Pier #3, & Backfill Street - Sta 136+64 to Sta 137+00				UMS.33	31.200.38	1		
UMS 31.32.105.2a	UMS_Jet Grout Stockton St West/East Side for Water Seal Rig#2 Pour 2A		11111 m		UMS.3	1.32.105	2a		
UMS.31.32.0070	UMS_Jet Grout Under South Wall Footings - USG				UMS	31.32.00	70		
UMS.31.50.0250	UMS_Excavate. Lag & Support @ Access Shaft #2 (O'Farrel)			1		S.31.50.0	250		
UMS 31 32 105 3a	UMS_Jet Grout Stockton St East/West Side for Water Seal Rig#1 Pour 3A				UN	15.31 32	05.3a		
UMS 31 20 1385	UMS_Shore Tunnel and ready for break in- Sta 132+50 To North Headwall		1000		U	MS 31.20	1365		
UM52030	UMS Tunnel Interface Finish Cross Passages 3 & 4 (Reg'd Feb 26, 2015)			1		UMS2030	1		
UMS.31.50.0260	UMS Install Temporary Lid @ Access Shaft #2 (O'Farrell)					UMS 31	50 0260		

Work Package P-1254R (CTS) has performed the following work this month:

- Excavated 2/3rds headhouse for Surface Level Slab Pour #1
- Prep south slurry walls for Surface Level Slab
- Pothole dewatering wells on Stockton Street
- Install inclinometers on Stockton Street
- Form and pour remaining Surface Slab, Pours 3 and 4

Work Package P-1254R (CTS) will perform the following work next month

- Install dewatering wells on Stockton St
- Install settlement instrumentation on Stockton St
- Install inclinometers on Stockton Street
- Install water line on Stockton Street
- Pour for Surface Level Slab and beams, Pours 1 and 2
- Backfill surface slab at Washington Street
- Install service crane

ctivity ID	Activity Name				2015	
		Mar	Apr	May	Jun	
CENTRAL SUBV	VAY PROJECT					_
Construction Pha	ise					Ł
Construction CN-13	00					£
Construction CTS St	ation P-1254R				1	£
MPS-CTS.03.30.090	Form/Rebar/Pour Surface Level Deck		MPS-	CTS.03.30.090		ŧ
CTS.33.51,110	CTS_Perform: Utilities: Gas Line Washington/Stockton	CTS.33.5	110	10100-0010000000		[
CTS.03.30.093	Form/Rebar Surface Level Deck - Pour #2			CTS.03,30,093		£
CTS.03.30.100	Cure & Strip Falsework for Surface Level Deck - Pour #1			CTS.03.30.10	0	ŧ –
CTS.03.30.094	Form/Rebar Surface Level Deck - Pour #3			CTS.03.30.094	6	4
MPS-CTS.03.30.092	Install Base Support For Surface Level Deck Falsework			PS-CTS.03.30.0	992	k
CTS.03.30.098	Place Concrete Surface Level Deck - Pour #2			CTS.03.30.098		
CTS.03.30.101	Cure & Strip Falsework for Surface Level Deck - Pour #2			CTS.03	3.30.101	(
CT S.03.30.099	Place Concrete Surface Level Deck - Pour #3		1	CTS.03.30.099	9	
CTS.03.30.102	Cure & Strip Falsework for Surface Level Deck - Pour #3			CTS.03	3.30.102	É.
CTS.33.31.300	CTS_Backfill & Complete Permanent Sewer Work In Washington St.	Coloris Tella Part		CTS.33.31	.300	-
CTS.31.23.240	Complete Backfill Deck @ Washington Street	tale teletetetetet		CTS.31	.23.240	
CTS.33.31.280	Install Sewer System Slip Lining - Washington/Stockton				CTS.33.31.280	ō

Work Package P-1255 (YBM) has performed the following work this month:

- West side slab construction for station box on 4th Street in three segments, each 113' long. Segment 1 (from north headwall to just north of Clementina), topping slab installed, utility installation and backfill in progress; Segment 2 (crossing Clementina) concrete placed, waterproofing and topping slab installation in progress; Segment 3 (to Folsom Street), concrete placed
- Completed removal of Class I contaminated soil from former gas station (top ~6' containing lead)
- Archaeological monitoring in progress
- Shoring, excavation, and mudslab placement for headhouse roof slab on Clementina Street in progress

Work Package P-1255 (YBM) will perform the following work next month:

- Completion of west side roof Segments 3 and roof slab under Clementina Street
- Continue utility installation above west side station box roof
- Utility installation in vicinity of 4th Street at Folsom
- Archaeological Monitoring of excavation.

ivity ID	Activity Name				2015	
		Mar	Apr	May	Jun	Ju
CENTRAL	SUBWAY PROJECT					
Constructio	on Phase					1
Construction	CN-1300					
Construction	YBM Station P-1255		the start of the			÷ .
YBM,03.30.8	50 FRP OCS Pole Foundations (4 locations)- West Half Roof :	Slab	YBM.03.	30.850		i
YBM.33.11.74	40 FRP Concrete Support for AWSS work- West Half Roof Sla	ab 🗧	YBM.33	11.740		
YBM.31.50.1	09 Shore Existing Tunnels		1	_	YBM.31.50	1.109
YBM.33.11.75	50 Auxiliary Water Supply system (AWSS) work/ Test- West H	alf Roof Slab	Y	BM.33.11.750	7	
YBM1040	YBM Tunnel Interface Finish Cross Passages 1-5 (Reg'd Fi	eb 26, 2015)		• *	BM1040	-
YBM.31.23.1	40 Backfill - West Half Roof Slab		YB	M.31.23.140		
YBM.33.11.70	60 Install Water Lines (20", 12", 8")/ Test- West Half Roof Slab		-	YBM.33.11.7	760	
YBM 26.05.04	840 Install Electrical Conduit- West Half Roof Slab			T YBM.2	6.05.0840	
YBM.31.11.28	55 Place 12" Concrete Base/AC- West Half Roof Slab			Y Y	BM.31.11.255	1
YBM.31.50.10	09 Shore Existing Tunnels				YBM 31.50.	109

Work Package P-1256 (STS) has performed the following work this month:

- Completed AT&T ductbank installation
- Contractor submitted 100% design of Design-Build 78" sewer
- Contractor progressing toward 100% design of 48" sewer and 36" sewer force main
- Completed 12" and 18" sewer installation
- Completed cast-in-place drilled piles for 4th/Brannan Station
- Continue Muni ductbank installation
- Started 78" sewer rehabilitation

Work Package P-1256 (STS) will perform the following work next month:

- Install waterline, AWSS, 36" force main
- Continue Muni ductbank installation
- Continue 78" sewer rehabilitation


ativity ID	Activity Name				2015		
		Mar	Apr	May	Jun	Jul	
CENTRAL SUE	SWAY PROJECT	1					
Construction Pl	hase						
Construction CN-1	1300						
Construction STS	P-1256	N	- · · ·				
MPS-BID-631	Install MRY Duct Bank 4th/Brannan		MPS	-BID-631		1	
MPS-BID-591	78" Sewer Excavate/Lay/Backfill		E	MPS-B	ID-591	-	
STS.33.51,115	STS_PG&E Design Detail Period: Utilities: Gas Distribution 6" Main/Casing - 4th St -Bryant To Welsh S	-			S	TS.33.51	115
STS.33.31.420	STS_Install New CB's Manhole, 10" & 15" Sewer Piping @ 4th St/Townsend - West Side		STS.3	33.31.420		1	
ST 5.33.11.340	STS_Install: Utilities: Track Drainage- 4th St (Brannan St To Bluxome St)		STS.3	3.11.340		1	
STS.33.51,150	STS_Pothole: Utilities: Pothole for Gas Distribution	-	STS.3	3.51.150			
STS:33.31.095	Modify Existing 78" Curved Section Of Sewer Main In Brannan Intersection		ST:	5.33.31.095			
STS.26.05.3730	STS_Pothole Utilities: MRY Ductbanks On/Off 4th Street		s	TS.26.05.37	30		
ST 5.33.11.350	STS_Install: Utilities: Track Drainage- 4th St (Bluxome St To Townsend St)		s s	TS.33.11.350	0	1	
STS.33.11.360	STS_Install: Utilities: Track Drainage- 4th St (Townsend St To King St Tie-in)			STS.33.1	1.360	1	
STS.33.31.380	STS_Instal New Offset Sewer Manhole @ 4th St/Townsend	1.1		STS.33.	31.380	1	

SCHEDULE REVISIONS

Activities were added to the Interim CN-1300 Schedule to show addition schedule details in the current reporting period.

LIST OF SCHEDULE REPORTS

- 1.1. Schedule Contingency Drawdown
- 1.2. Master Summary Schedule
- 1.3. Program Critical Path Schedule
- 1.4. Construction Contract Summary Schedule
- 1.5. Detail Schedule for Remaining Work




tivity ID	Activity Name	Original	Start	Finish		20	015			20	16			20	17			2
		Duration			Q1	Q2	Q3	Q4	Q1	Q2	Q3	Q4	Q1	Q2	Q3 (24 0	Q1	Q2
CENTRA	L SUBWAY PROJECT	4039	03-Jun-03 A	02-May-19		Í						1		1				
Program	Level Milestones	4012	03-Jun-03 A	26-Dec-18														
PJD1000	Central Subway Project Start	0	03-Jun-03 A															
MS0004A	Tunnel Excavation Complete - Project Milestone #4A	0		05-Sep-14 A	Excav	ation C	Complet	e - Pro	ject Mi	lestone	#4A	1 1 1						
MS0019	Baseline Finish Date: 12-26-2018	0		26-Dec-18*	_													
MS0009	CSP Revenue Service Date	0		26-Dec-18*			+								 			
Prelimina	ry Engineering Phase	2661	03-Jun-03 A	07-Jan-10 A								1		1				
Final Desi	ign	1811	08-Jan-10 A	17-Jun-13 A														
Light Rail	Vehicles	2019	15-Apr-13 A	24-Oct-18			<u> </u>			1		1 1 1		1 1 1				
Real Esta	te	2371	01-Aug-08 A	29-May-15			Real Es	tate										
Construct	tion Phase	2349	04-Jan-10 A	02-May-19														
Construct	ion Support and Costs	2671	04-Jan-10 A	02-May-19			· · ·			1		1		1				
Construct	ion Utility Contract #1- MOS & Portal CN-1250	505	04-Jan-10 A	23-May-11 A														
Construct	ion Utility Contract #2 - UMS CN-1251	643	12-Jan-11 A	15-Oct-12 A						1 1 1								
Construct	ion Tunnels CN-1252	1076	08-Jun-11 A	22-May-15			Constru	ction 1	funnels	CN-12	52							
Construct	ion CN-1300	1386	17-Jun-13 A	11-May-18			+			·	 	r		1	 			- 0
CN-1300	Milestone	1790	17-Jun-13 A	11-May-18			· ·			1		1		1			_	- C
Construct	tion UMS Station P-1253	1234	17-Jun-13 A	11-May-18														- C
Construct	tion CTS Station P-1254R	2015	17-Jun-13 A	11-May-18			· ·			1	, ,			1				— 0
Construct	tion YBM Station P-1255	1234	17-Jun-13 A	11-May-18	-					1		1		1				- C
Construct	tion STS P-1256	1234	17-Jun-13 A	11-May-18														- C
UMS-1253	3 Contract Modification	533	13-Sep-13 A	31-Mar-15	-	UMS	-1253 C	ontrac	t Modif	ication								
Project St	art Up	175	16-Apr-18	26-Dec-18														
Unallocat	ed Contingency	219	12-Feb-18	26-Dec-18													-	
CO1.700	Cost Activity Unallocated Contingency (LOE) - 1.7.500.99.090.00 - Contingency	219	12-Feb-18	26-Dec-18														

SFMTA Central Subway Project	
Master Project Schedule	
Summary Schedule - March 2015	

								Page	e1 of 1
20)18	-		20)19			2020	
	Q3	Q4	Q1	Q2	Q3	Q4	Q1	Q2	Q3
	1	1		CE	NTRAL	SUBW	AY PR	DJECT	
			Progr	am Le	vel Mile	stones			
	1	1 1 1			1 1 1	1 1 1			
		1 1 1			1 1 1	1 1 1			
	1		Base	ine Fir	ish Da	te: 12-2	6-2018		
		•	CSP I	Revenu	ie Servi	ce Date	•		
	1	1 1 1			1 1 1	1 1 1			
	1	1 1 1			1 1 1	1 1 1			
	1		ht Doil	Vahial		1			
	1		ht Rail	venici	5				
	, , , ,								
		1		Co	nstruc	tion Ph	ase		
	1	1		Co	nstruc	tion Su	pport a	and Co	sts
		1 1 1			1 1 1	1 1 1			
	1	1 1 1			1 1 1	1 1 1			
С	onstru	ction C	N-1300			•			
С	N- 1300	Milest	one						
С	onstru	tion U	MS Sta	tion P-	1253				
С	onstru	tion C	TS Stat	ion P-′	1254R	1 1 1			
	onstru				1255	 			
С	onstru	tion S	TS P-12	56	1 1 1	1 1 1			
	1	1 1 1				1 1 1			
				ct Star	i i	1 1 1			
					Contin				
	1	1 1 1	Cost	Activit	y Unall	ocated	Contin	gency	(LOE) -
	Req	uired R	levenue	e Servi	ce Date	: 26-De	c-18		
	-				I-Mar-1				


ctivity ID	Activity Name	Original	Start	Finish	user_start_date1	user_end_date1	Total Float	20 ⁻	15	2016	
CENTRAL	SUBWAY PROJECT		09-Oct-14 A	26-Dec-18	09-Oct-14	26-Dec-18	0	1 Q2		Q1 Q2 Q3	Q4
	Level Milestones		13-Apr-18	26-Dec-18	13-Apr-18	26-Dec-18	0				
HIdPt5	Systems Complete		13-Apr-10	13-Apr-18	13-Apr-18	13-Apr-18	0				
		0		•	•	•	0				
MS0019	Baseline Finish Date: 12-26-2018	0		26-Dec-18*	26-Dec-18	26-Dec-18	0				
MS0009	CSP Revenue Service Date	0		26-Dec-18*	26-Dec-18	26-Dec-18	0			·	
Construct	tion Phase	1540	09-Oct-14 A	26-Dec-18	09-Oct-14	26-Dec-18	0				
Constructio	on CN-1300	1283	09-Oct-14 A	13-Apr-18	09-Oct-14	13-Apr-18	0				
CN- 1300 M	lilestone	44	12-Feb-18	13-Apr-18	12-Feb-18	13-Apr-18	0				
BUF1017	STS Buffer Float- (44)	44	12-Feb-18	13-Apr-18	12-Feb-18	13-Apr-18	0				
Constructio	on CTS Station P-1254R	1221	09-Oct-14 A	10-Feb-18	09-Oct-14	10-Feb-18	0				
CTS1040	CTS Excavate Headhouse & Bracing	128	09-Oct-14 A	24-Apr-15	09-Oct-14	24-Apr-15	0	— C	TS Ex	cavate He	adh
CTS1050	CTS SEM & Install Supports	406	27-Apr-15	13-Dec-16	27-Apr-15	13-Dec-16	0				
CTS1080	CTS Headhouse Structural Concrete / Remove Bracing	60	14-Dec-16	21-Mar-17	14-Dec-16	21-Mar-17	0				1
CTS1100	CTS Install M/E/P	145	22-Mar-17	16-Oct-17	22-Mar-17	16-Oct-17	0				
CTS1120	CTS Start Up & Testing	96	17-Oct-17	10-Feb-18	17-Oct-17	10-Feb-18	0				
CTS0030	CTS P-1254R Commissioning Completion	0		10-Feb-18	10-Feb-18	10-Feb-18	0				
Constructio	on STS P-1256	88	26-Oct-17	10-Feb-18	26-Oct-17	10-Feb-18	0				
STS1090	STS Startup & Testing- Tunnel & ATSC Systems	88	26-Oct-17	10-Feb-18	26-Oct-17	10-Feb-18	0				
Project Star	rt Up	175	16-Apr-18	26-Dec-18	16-Apr-18	26-Dec-18	0				
STU1010	S&S Certification / Pre-Revenue Activities	115	16-Apr-18	27-Sep-18	16-Apr-18	27-Sep-18	0				
BUF0018	Muni Float	60	28-Sep-18	26-Dec-18	28-Sep-18	26-Dec-18	0	-			1

SFMTA Central Subway Project Master Project Schedule	Required
Longest Path - March 2015 Update	



tivity Name	Original	Start	Finish		20	012			2	013			20)14			20	015			20	1
	Duration			Q1	Q2	Q3	Q4	Q1	Q2	Q3	Q4	Q1	Q2	Q3	Q4	Q1	Q2	Q3	Q4	Q1	Q2	
CENTRAL SUBWAY PROJECT	1744	08-Jun-11 A	11-May-18																			,
Construction Phase	1744	08-Jun-11 A	11-May-18											1 1 1					1 1 1			
Construction Tunnels CN-1252	1357	08-Jun-11 A	15-May-15																			
1252 Tunnel Contract BIH	1357	08-Jun-11 A	15-May-15											- - - - - -								j
Contract Milestones	1437	08-Jun-11 A	15-May-15	**	• •		\$ ♦						*	*			**		1 1 1			;
General Conditions	1187	01-Aug-11 A	15-May-15			<u></u>	- <u>'-</u>			-¦					÷				+			-
4th & Bryant St TBM Launch Box Construction	442	30-Mar-12 A	02-Jun-14 A								t i		<u>.</u>									
Moscone Station Headwalls	446	14-May-12 A	20-Sep-13 A																			
UMS Station Headwalls	456	24-Jul-12 A	22-Nov-13 A	_																		
UMS - Remove Geary to Ellis OCS	5	24-Jul-12 A	26-Jul-12 A	_		۱.																
UMS - Setup Traffic Control for Headwall Construction	1	30-Jul-12 A	30-Jul-12 A																+			-
North Headwall	367	27-Feb-13 A	22-Nov-13 A				\diamond					0										
South Headwall	424	31-Jul-12 A	22-Nov-13 A									ľ										
4th St and Market Compensation Grouting	397	28-Jan-13 A	02-May-14 A									. 	- 	 								i
Southbound Tunneling	462	27-Apr-13 A	13-Oct-14 A	_											; <mark>,</mark>				1 1 1			;
Ellis St Compensation Grouting	532	31-Jul-12 A	09-May-14 A										•									
Green St Compensation Grouting	261	05-Aug-13 A	30-Jun-14 A	_										•								
Retrieval Shaft	1047	31-Oct-11 A	20-Mar-15 A		÷ •				: •													
Cross Passage 1-5	300	22-Mar-14 A	16-Apr-15						Ĭ	N												
Cross Passage 1	79	14-Jun-14 A	12-Sep-14 A										ļ	: [_] 🕏								
Cross Passage 2	123	10-May-14 A	09-Sep-14 A												_'							
Cross Passage 3	129	31-Mar-14 A	28-Aug-14 A											1	1							
Cross Passage 4	98	22-Mar-14 A	31-Jul-14 A										1		•							i
Cross Passage 5	276	31-May-14 A	16-Apr-15																			;
Portal Structure	196	02-Sep-14 A	15-Apr-15										-				\mathbf{x}					
Contract Close Out	254	03-Mar-14 A	13-May-15												<u>, , , , , , , , , , , , , , , , , , , </u>		· · · · · · · · ·		¦ +			
Construction CN-1300			-																			
	1386	17-Jun-13 A	11-May-18																			
CN- 1300 Milestone	1790	17-Jun-13 A	11-May-18	_																		_
Construction UMS Station P-1253	1234	17-Jun-13 A	11-May-18	_					8		÷ ∎ ¶∎											
Construction CTS Station P-1254R	2015	17-Jun-13 A	11-May-18				•		8													
Construction YBM Station P-1255	1234	17-Jun-13 A	11-May-18																	·		
Construction STS P-1256	1234	17-Jun-13 A	11-May-18			- - - -			8													
UMS-1253 Contract Modification	533	13-Sep-13 A	31-Mar-15			1						—		l,	(1 1 1			

SFMTA Central Subway Project	
Master Project Schedule	
Contracts Summary Schedule- March 2015 Update	



/ity ID	Activity Name	Original Start Duration	Finish	Total Float		2015			016		2017			201
			20 Dec 20	Filoal	Q1	Q2 Q	3 Q4	Q1 Q2	Q3 (Q4 Q1	Q2 Q3	Q4	Q1	Q2
	JBWAY PROJECT	3036 01-Dec-08 /		0										
Program Leve	el Milestones	2102 31-Mar-15	30-Dec-20	0										
MS0005	50% through Construction Project - Milestone #5	0	31-Mar-15*	1277	- \$	50% th	rough	Constructio	oḥ Projec	t - Milest	one #5			
HldPt3	Tunnel Demobilization Complete	0	22-May-15	43		🕈 Tur	nėl De	mobilizatior	Comple	ete				
HldPt4	Stations to Platform Level	0	18-Nov-16*	85						Statio	ons to Platf	orm Le	əvel	j
MS0006	75% through Construction - Project Milestone #6	0	13-Dec-16*	653						\$ 75%	6 through C	Constr	uction -	Proje
MS0007	90% through Construction - Project Milestone #7	0	06-Dec-17*	295								8	90% t	hroug
STU1030	Accept CSP Funded LRVs	0	12-Feb-18	219									8 A	ccept
HldPt5	Systems Complete	0	13-Apr-18	0										Sys
MS0008	Construction Complete	0	11-May-18	139								Ì		🕈 ¢0
MS0019	Baseline Finish Date: 12-26-2018	0	26-Dec-18*	0										
MS0009	CSP Revenue Service Date	0	26-Dec-18*	0										i i
MS0010	Grant Closeout - CSP Complete	0	30-Dec-20	0			1							
Light Rail Veh	nicles	2019 15-Apr-13 A	24-Oct-18	63										
LRV1400	LRV Vendor Selection - 1.4.091.01.070.01 - Physical	305 15-Apr-13 A	06-Apr-15	36	_	LRV V	endor S	Selection - 1	1.4.091.0	01.070.01	l - Physica			
LRV1405	VLR Vendor Selection Payment 2	284 07-Apr-15	28-Jan-16	50	···· [<u> </u>			Payment 2		·	
LRV1410	LRV Design Specification - 1.4.091.01.070.01 - Physical	53 29-Jan-16	13-Apr-16	41				ц	RV Desig	an Specif	ication - 1.	4.091.	.01.070	.01 - 1
LRV1420	LRV Manufacture / Assemble - 1.4.091.97.070.01 - Contingency	252 14-Apr-16	12-Apr-17	41								- i	- i	i i
LRV1430	LRV Manufacture / Assemble - 1.4.091.01.070.01 - Physical	252 14-Apr-16	12-Apr-17	41							LRVM	1	1 :	
MS-LRV	LRV Delivery	0	24-Oct-18	41					1					
Real Estate		4051 01-Dec-08 A	31-Jan-20	334										
CO1.510	Acquisitions, Appraisals, Relocation Consultant Cost Activity (LOE)	1631 01-Dec-08 A	29-May-15	725		Ac	quisitior	ns, Appraisa	als, Relo	cation Co	onsultant C	Cost A	ctivity (I	LOE)
CO1.520	Real Estate Residential Relocation Cost Activity (LOE)	1631 01-Dec-08 A	-	725			· :	te Resident			1 1	1		
CO1.521	Real Estate Commercial Relocation Cost Activity (LOE)	981 05-Jul-11 A	-	725				te Commer	- I - I		1 1 1 1	- E - E		
CO1.530	Contingency Cost Activity (LOE)	353 02-Jan-14 A	-	725		- i -	i i	cy Cost Ac	i i					
	rocessing Tunnel CP-1252	1990 01-Feb-12 A		230									·	
REA10090	Caltrans Lease	1990 01-Feb-12 A		230				<u> :</u>	: :		<u> </u>	:		
	rocessing CTS Station P-1254R	1432 01-Aug-10 A		1049										
(211-011) Chinat	_	1432 01-Aug-107		1049								-		
	ion (933 Stockton)	1432 01-Aug-10 <i>A</i>		1049										
REA3165	933 Stockton, Unit 10 - Tenant Relocated	1277 01-Aug-10 A	-	1049		033 54	ockton	Unit 10 - T	anant R	alocated			·	
REA3145	933 Stockton, Unit 9A - Tenant Relocated	1277 01-Apr-11 A		1049		1	1	Unit 9A - T	1 1		1 1	-		
REA3155	933 Stockton, Unit 9B - Tenant Relocated	1277 15-Apr-11 A		1049			1	Unit 9B - T	1		1 1	i.		i
REA3215	933 Stockton, Unit 16 - Tenant Relocated	1277 01-May-11 A		1049				Unit 16 - T	1		1 1			
REA3075	933 Stockton, Unit 3B - Tenant Relocated	1277 09-May-11 A		1049			1 1	Unit 3 ^B - T			1 1	-		
REA3135	933 Stockton, Unit 8 - Tenant Relocated	1277 01-Jun-11 A		1049				Unit 8 - Te					·	
REA3055	933 Stockton, Unit 2 - Tenant Relocated	1277 01-Aug-11 A		1049			1	Unit 2 - Te	1			-		
REA3085	933 Stockton, Unit 4 - Tenant Relocated	1277 01-Sep-11 A		1049				Unit 4 - Te				Ì		ĺ
REA3115	933 Stockton, Unit 7A - Tenant Relocated	1277 14-Sep-11 A		1049		1		n, Unit 7A -	1		м			
REA3225	933 Stockton, Unit 17 - Tenant Relocated	1277 19-Sep-11 A		1049			- i -	Unit 17 - T	-i i		i i	-		
REA3065	933 Stockton, Unit 3A - Tenant Relocated	1277 01-Nov-11 A		1049				n, Unit 3A -					·	
REA3175	933 Stockton, Unit 11 - Tenant Relocated	1277 01-Nov-11 A	· ·	1049			i i	n, Unit 11 -	i i		i i			
REA3195	933 Stockton, Unit 14 - Tenant Relocated	1277 09-Nov-11 A	· ·	1049				on, Unit 14			1 1			
REA3605	933 Stockton, Unit 1 - Tenant Relocated	1277 01-Dec-11 A		1049		_	1	ckton, Unit	1		1			
REA3235	Broadway Sansome Cert. of Occupancy	0	01-Apr-15*	0	-			nsome Cer	-i - i -		aleu			
Construction		2349 04-Jan-10 A	· ·	417			l ay Ca			upancy			·	
	Indse upport and Costs	3406 04-Jan-10 A		608					1			1		
			-									-		
Construction Tu 1252 Tunnel Cor		948 08-Aug-11 A 1193 08-Aug-11 A		160										
		1193 08-Aug-11 A	15-Way-15	0			1		<u> </u>		<u> </u>			
			A Central Sub		ect									
		M	aster Project S	chodulo						1				Req

			00	10			00	00		P	age 1		
3	Q4	Q1		19	Q4	Q1	20 Q2	20	Q4	Q1	202		24
23	Q4	QI	Q2	Q3	Q4	QI	QZ	Q3	Q4	QI	Q2	Q3	
					1								
	1				, , ,								
	1 1 1				, , ,								
	lilesto											1	
	1		- Proj	ect M	lestor	he #7	 						
	Func Com				, , ,							1	
			plete		1 1 1								
			eline		Date	12-2	26-20 ⁻	18					
		1	Rev										
										Gra	ant Clo	bseou	it -
	, , ,				, , ,		1			ĺ			
	 				 							1	
	L						L						 -
hys	ical				1 1 1								
ole -	1.4.0	91.97	7.070.	01 - C	ontin	gency	ł						
ole -	1.4.0	91.01	.070.	01 - P	hysic	al							
	🕈 Li	RV De	livery										
												1	
	1				, , ,								
	 				1 1 1		 						
_							altran	s Lea	se				
	1 1 1				, , ,		, , ,						
	 				 							1	
					 							1	
					1								
			 !										
	 				1 1 1								
	 				1 1 1		1 1 1						
	L ; ;		 				L 			+			
							1						
					1								
		1				1				1			
ire			Serive te: 31			ec-18							

y ID	Activity Name	Original Duration	Start	Finish	Total Float		2015		2016		2017		201
			45.4	5 45 M 45		Q1 Q	2 Q3	Q4 Q1	Q2 Q3 (Q4 Q1	Q2 Q3	Q4	Q1 Q2
Contract Milestones			15-Apr-7	-	0								
TUN-01-1060	Substantial Completion (req'd Apr 15, 2015) - 1174days	0		15-Apr-15*	0	v.			on (req'd Ap		1 1	1 I.	
TUN-01-1070	Final Completion (req'd May 15, 2015) - 1204 days	0		15-May-15	0	7	Final Co	ompletion (r	eq'd May 1	5, 2015) -	1204 days		
General Conditions			0	1 A 15-May-15	0		Provide	L&W/C	surance				
TUN-02-1010	Provide GL & W/C Insurance			1 A 15-Apr-15	0				iew Board A	llowance			
TUN-02-1060	GE-9: Dispute Review Board Allowance			2A 15-May-15	0		1 I I I I	Partnering	1 I I I I				
TUN-02-1070	GE:10 Partnering Allowance			2A 15-May-15	0				on. Disadvar	staged E	mployment		nco
TUN-02-1080	GE-11:Socially/Econ. Disadvantaged Employment Allowance			2A 15-May-15	0				of Existing	-		1 I.	
TUN-02-1090	GE-12: Relocation of Existing Lighting Cont. Equipment Allowance			2A 15-May-15	0				trol-City Pe				lowance
TUN-02-1100	GE-13: Traffic Control-City Personnel Allowance			2A 15-May-15	0		i i	i i	ategory B Pi		i i		
TUN-02-1110	GE-7: Repair of Category B Pipes Allowance			2A 15-May-15	0				tal Mitigation				
TUN-02-1120	GE-8: Environmental Mitigation Allowance			2A 15-May-15	0		1 1	1	ind Monitori		1 I I		
TUN-02-1040	BP-2 : Protection and Monitoring Allowance			2A 15-May-15	0				sts of Haza	-			
TUN-02-1050	ES-8: Additional Costs of Hazardous Waste Allowance			2A 15-May-15	0		ES-8: A			ardous vv	aste Allowa	nce	
Contract Modificat				13A 15-Apr-15	26								
TUN-02-1340	CM- 25: CP5 Ground Freeze			13 A 15-Apr-15	0			CP5 Groun					
TUN-02-8640	CM- 20: PCC10- Credits for ST4, GE3, GE6, & ES6			4 A 31-Mar-15	41	(CM- 20: P	CC10- Cre	dits for ST4	GE3, GE	Ξ6, & ES6		
TUN-02-1560	CM-46	0	02-Feb-	5 A 31-Mar-15	41		CM-46						
TUN-02-1570	CM-47	5	02-Mar-	5 A 03-Apr-15	36		CM-47						
Protection and Mo	nitoring	28	03-Mar-	5A 07-Apr-15	6		1						
Instrumentation 8	& Monitoring	27	03-Mar-	5A 06-Apr-15	7								
TUN-02-8060	Protection - Abandon Instrumentation	27	03-Mar-	5 A 06-Apr-15	7		Protectio	on - Abando	on Instrume	ntation			
Pre and Post Con	struction Surveys	5	01-Apr-1	5 07-Apr-15	6								
TUN-02-8460	Protection - POSTconstruction Surveys @ Cross Passage No 5	5	01-Apr-1	5 07-Apr-15	6	2	Protection	- POSTcb	nstruction S	urveys @	Cross Pa	ssage	No 5
Cross Passage 1-5		39	04-Mar-	5A 16-Apr-15	0								
Cross Passage 5		39	04-Mar-	5A 16-Apr-15	0								
CP5 Ground Impr	ovements	39	04-Mar-	5A 16-Apr-15	0						L L		
TUN-11-6381	Cross Passage 5 Ground Freeze - Form/Pour remedial work	5	04-Mar-	5A 04-Apr-15	0		Cross Pas	sade 5 Gr	ounḋ Freez	e - Form/	Pour reme	dial wo	rk
TUN-11-6401	Cross Passage 5 Ground Freeze - Abandon grount holes	10	21-Mar-	5A 16-Apr-15	0	· L		M !	ound Freez			1 I.	
TUN-11-6310	Cross Passage 5 Ground Freeze - Remove Freeze Plant & Equipment	5	06-Apr-1	5 10-Apr-15	0	1 .			ound Freez			· ·	& Equipmer
TUN-11-6320	Cross Passage 5 Ground Freeze - Abandon Pipes & Repair Segments	4	11-Apr-1	5 15-Apr-15	0			п :	ound Freez			: I	
TUN-11-6150	Cross Passage 5 Ground Freeze Complete	0	· ·	15-Apr-15	0				ound Freez		L		
CP5 Construction		1	31-Mar-	· ·	7	~							
TUN-11-6220	Cross Passage 5 - Install Misc Metals		31-Mar-		7		Cross Pas	sage 5 - In	stall Misc N	letals			
TUN-11-6230	Cross Passage 5 Complete	0		31-Mar-15	8			sage 5 Co					
Portal Structure		-		5 A 15-Apr-15	0		01033143	sage 5 00	Inpiere				
TUN-12-1230	Portal Structure - East Final Restoration (North of Perry)			5A 31-Mar-15	0		Portal Stru	cture - Eas	t Final Rest	oration (N	lorth of Po		
TUN-12-1210	Portal Structure - West Final Restoration			5 A 15-Apr-15	0	- L			est Final Re		1 1	(y)	
TUN-12-1180	Portal Structure - Portal Structure Complete	0		15-Apr-15	0								
Contract Close Out				4 A 13-May-15	0	~	Portal Str	ucture - Po	rtal Structur	e Compie	eie		
TUN-13-2020	Demobilization - Remove Workshop			4A 13-May-15 4A 13-Apr-15	21								
	Demobilization - Remove Workshop Demobilization - Remove Muck Handling Facilities			4 A 20-Apr-15		<u></u>			nove Works				
TUN-13-2030					16	_	- I I	1	nove Muck	-	1 1		
TUN-13-2040	Demobilization - Remove Temporary Utilities			5 A 20-Apr-15	16	3.			nove Tempo	1			
TUN-13-2050	Demobilization - Remove Contractor & Owner's Offices			5 A 13-May-15	0			1	emove Cont		Dwner's Of	fices	
TUN-13-2060	Demobilization - Punchlist Activities		16-Apr-1		0				inchlist Activ				
TUN-13-2080	Demobilization - Transfer Site to Subsequent Contractor(s)		13-May-	-	0		Demobi	ization - Tr	ansfer Site	o Subsec	quent Conti	actor	3)
	nterfaces, & Buffer Float			4 A 22-May-15	237		201 4050 7		ingo and				
CO1.3.08300	CN 1252 Tunnel Contingency Cost Activity (LOE)		· ·	4 A 31-Mar-15	236		_ ! !		ingency Co				
BUF0007	TUN Buffer Float No. 7 to Stations UMS			4 A 22-May-15	43			uffer Float I	No. 7 to Stat	tions UMS	5		
TUN1180	CN 1252 Substantial Completion - CN 1252 & Master Schedule Interface	0	31-Mar-	5 31-Mar-15	290	(CN 1252 S	Substantia	Completion	- CN 125	2 & Master	Scher	lule Interfa
			ci	MTA Central Su	hway Proj	iect .				1			
			31	Master Project									Req

			20	19			20	20		P	age 2 202		
23	Q4	Q1	Q2	Q3	Q4	Q1	Q2	20 Q3	Q4	Q1	202 Q2		24
.0	Q.T	Q,	QZ	QU	Q.T	Q.	QZ	QU	Q.T	Q.	QZ	QU	
	L			L ! !	 		L ! !				 	L	1
					1								
	 				1		1				, , ,	1	
	1 1 1			, , ,	1 1 1		1 1 1				1 1 1	1 1 1	
	 			- - -	 						 		
	, , ,				, , ,						, , ,		
	L											 	
					1						, , ,		
					1								
					1								
	, , ,				1						, , ,	1	
	, , ,				, , ,		1 1 1				, , ,	, , ,	
	 			1	 						 	 	
	L						L						
	1 			1 1 1	1 1 1						1 1 1		
	1 1 1				1 1 1		1 1 1				1 1 1	1 1 1	
	1 1 1			1 1 1	1 1 1		, , ,				1 1 1	1 1 1	
					, , ,							, , ,	- -
	 			- - -	 		 				 	 	
	 			- - -	 		 				 	 	
	 			- - -	 		1 1 1				 	 	
	 			1	 		 				 	 	
	L			L	 		L ! !				 	L	1 - ·
					1 1 1						1 1 1		
	1 1 1				1 1 1						, , ,		
	1 1 1				 						1 1 1		
	 			 	 						 	 	- - -
					, , ,						1 1 1	1	
					: : :						, , ,		
	L I			L I									i
	 			1	1			1					
	1			1	1		1	1			1	1	
ire	d Rev	enue to De	Serivo te: 31	e Date Mor	26-D	ec-18							
	1.121												

/ ID	Activity Name	Original Start Duration	Finish	Total Float		2015	201		2017	20
					Q1	Q2 Q3 Q4	Q1 Q2	Q3 Q4	Q1 Q2 Q3 (Q4 Q1 Q2
TUN1190	CN 1252 Closeout Complete- CN 1252 & Master Schedule Interface	0 31-Mar-15	31-Mar-15	290		CN 1252 Clos	eout Complet	te- CN 12	252 & Master Sched	Jule Interface
TUN9990	CP-5 Complete- CN 1252 & Master Schedule Interface	0 31-Mar-15	31-Mar-15	115		CP-5 Comple	te- CN 1252 8	& Master	Schedule Interface	
BUF1047	TUN Buffer Float No. 7.75 to Stations YBM	0 01-Apr-15	01-Apr-15	81		TUN Buffer F	oat No. 7.75	to Station	ns YBM	
Construction CN-13	00	1234 17-Jun-13 A		660						
CN- 1300 Milestone		1790 17-Jun-13 A		139						
FDS2330	CN 1300- UMS, CTS, YBM, & STS Req'd Substantial Completion (1700 CD from NTP)	1700 17-Jun-13 A	10-Feb-18	1						CN 13
UMS2100	CN 1300- UMS & YBM Req'd- Tunnel Interface Complete (620 CD from NTP)	620 17-Jun-13 A	31-Mar-15	118	_	CN 1300- UM	\$ & YBM Red	q'd- Ťunne	el Interface Complet	te (620 CD fror
CTS2120	CN 1300- CTS Req'd -Tunnel Interface Complete (450 CD from NTP)	450 17-Jun-13 A	31-Mar-15	27		CN 1300- CT	S Req'd -Tun	nel Interfa	ace Complete (450	CD from NTP)
STS10020	CN 1300- STS Req'd Tunnel Portal Completion (830 CD from NTP)	830 17-Jun-13 A	24-Sep-15	112			1300- STS F	Req'ḋ Tun	nnel Portal Completio	on (830 CD fro
STS1500	CN 1300 Substantial Completion	0	10-Feb-18	1						🔷 🎗 ÇN 13
STS1510	CN 1300 Checklist and Closeout	90 11-Feb-18	11-May-18	139						
BUF1017	STS Buffer Float- (44)	44 12-Feb-18	13-Apr-18	0						📕 S1
STS1520	CN 1300 Final Completion	0	11-May-18	139						8
Construction UMS S	tation P-1253	1091 14-Jan-14 A	11-May-18	660						Ť
UMS1020	UMS Guidewalls, Piles, Jet Grout, and Roof	320 14-Jan-14 A	17-Jul-15	5			uidewalls, Pil	es, Jet G	rout, and Roof	
BID-COST01	UMS All Location Cost (LOE)	487 21-Jul-14 A	31-Mar-15	1448		UMS All Locat				
UMS.31.32.100.1a	UMS_Jet Grout Piles - Stockton St East/West Side for Water Seal Rig#1 Pour 1A	12 05-Jan-15 A	31-Mar-15	1438		UMS Jet Gro	ut Piles - Stor	ckton St E	East/West Side for \	Water Seal R
UMS1040	UMS Garage Demo and Install Structural Elements to Garage Permanent Operations	160 05-Jan-15 A	19-Aug-15	4			i i	i	stall Structural Elem	- i - i
UMS.31.20.202.1b	UMS_Excavate To Compensation Grout Level - Sta 135+92 To Sta 136+28	1 02-Feb-15A		1442			4		rout Level - Sta 135	
UMS.31.32.100.2a	UMS_Jet Grout Stockton St East/West Side for Water Seal Rig#2 Pour 2A	10 02-Feb-15 A	31-Mar-15	1438		1 1	1 1		est Side for Water \$	1
UMS.31.43.510.1b	UMS_Install Compensation Grouting Tubes - Armani Sta 135+92 to 136+28	2 02-Feb-15A		1445		i i	i i	i i	g Tubes - Armani S	
UMS.02.41.0375	UMS_Demo Sub-Basement Walls, Beams & Lagging - Stockton St - Maiden To Geary (West Sid	5 02-Feb-15A	· ·	1443			· • • • • • • • • • • • • • • • • •		Beams & Lagging -	
UMS.03.30.200.2b	UMS_UMS_Formwork/Rebar Roof Deck and Pile Cap - Sta 136+28 to Sta 136+64	5 27-Feb-15 A		1435		1 1	1 1		1 1 1 1	
UMS.03.30.205.2b	UMS_Place Concrete - Roof Deck and Pile Cap - Sta 136+28 to Sta 136+64	1 31-Mar-15	31-Mar-15	1435		1 1	1 1 1		Deck and Pile Cap -	
UMS.23.34.0385	UMS_CN_Install HVAC Air Duct Risers to Conc Duct Below (In Union Square Garage Lvl 4)	5 31-Mar-15	06-Apr-15	1433	l	1.1.1	1 1 1	1	and Pile Cap - Sta	
			· ·		Ĕ	i i	i i	i i	ers to Conc Duct B	elow (In Unic
UMS.23.31.0045	UMS_Install Temporary Ventilation & Utilities	6 31-Mar-15	07-Apr-15	1422		UMS_ Install				
UMS.02.41.1750	UMS_Install Temporary Vehicular Circulation at Union Garage	6 31-Mar-15	07-Apr-15	1422	, i	1 I I I I I I I I I I I I I I I I I I I			Circulation at Union	
UMS.23.34.0415	UMS_CN_Install Temporary HVAC Exhaust Duct (In Union Square Garage Lvl 4)	7 31-Mar-15	08-Apr-15	1441	Ĕ	i i	1 1 1		Exhaust Duct (In U	
1300 01 12 17 15b	Special Events: Post- Moratorium Coordination - Stockton Street	10 31-Mar-15*	13-Apr-15	1438			1 1 1	1	Coordination - Stock	1 1
UMS.31.32.105.1a	UMS_Jet Grout Piles Stockton St East/West Side for Water Seal Rig#1 Pour 1A	12 31-Mar-15	15-Apr-15	1409			1 1 1		East/West Side for V	
UMS.03.30.210.2b	UMS_Cure Concrete - Roof Deck and Pile Cap - Sta 136+28 to Sta 136+64	5 31-Mar-15	07-Apr-15	1435		UMS_Cure C	oncrete - Ro	of Deck	and Pile Cap - Sta	136+28 to Sta
UMS.31.32.100.3a	UMS_Jet Grout Stockton St East/West Side for Water Seal Rig#1 Pour 3A	9 01-Apr-15	13-Apr-15	1438	į.	UMS_Jet Gr	out Stockton	St East/W	Vest Side for Water	Seal Rig#1 F
UMS.07.14.200.2b	UMS_Install Waterproofing System/Grout Cover - Roof Deck and Pile Cap - Sta 136+28 to Sta	1 02-Apr-15	03-Apr-15	1437		UMS_Install V	Vaterproofing	System/	Grout Cover - Rool	f Deck and Pi
UMS.31.20.205.2b	UMS_Backfill Roof Section To Subgrade & Move Skid - Sta 136+28 to Sta 136+64	3 07-Apr-15	10-Apr-15	1435		UMS_Backfill	Roof Section	n To Subg	rade & Move Skid ·	- Sta 136+28
UMS.02.41.0060	UMS_Demo Garage Roof Slab	5 07-Apr-15	14-Apr-15	1422		UMS_Demo	Garage Roof	Slab		
UMS.31.20.202.2b	UMS_Excavate To Compensation Grout Level - Sta 136+28 To Sta 136+64	0 10-Apr-15	10-Apr-15	1435		UMS_Excava	te To Compe	nsation G	Grout Level - Sta 136	6+28 To Sta 1
UMS.31.20.202.3b	UMS_Excavate To Compensation Grout Level - Sta 136+64 To Sta 137+00	1 10-Apr-15	13-Apr-15	1437		UMS_Excava	ate To Compe	ensation C	Grout Level - Sta 130	6+64 To \$ta 1
UMS.31.43.510.2b	UMS_Install Compensation Grouting Tubes - Apple Store, Armani Sta 136+28 to 136+64	5 10-Apr-15	17-Apr-15	1435		UMS_ Install	Compensatio	on G ⁱ routii	ng Tubes - Apple St	ore, Armani S
UMS.31.43.510.3b	UMS_Install Compensation Grouting Tubes - Apple Store Sta 136+64 to 137+00	2 13-Apr-15	15-Apr-15	1437		UMS_ Install	Compensatio	on G ⁱ routii	ng Tubes - Apple St	ore Sta 136+
UMS.33.11.0100	UMS_Install New 8" Water Main - South Side Ellis St	0 14-Apr-15	14-Apr-15	1437		UMS_Install	New 8" Wate	er Main -	South Side Ellis St	
UMS.31.32.0070	UMS_Jet Grout Under South Wall Footings - USG	15 14-Apr-15	05-May-15	1422		UMS_Jet G	rout Under S	outh Wal	I Footings - USG	
UMS.31.41.0240	UMS_Install Sheet Piles @ Access Shaft #2 (O'Farrell)*	7 15-Apr-15	24-Apr-15	1409		UMS_Install	Sheet Piles	@ Acces	s Shaft #2 (O'Farre	ell)*
UMS.33.31.200.3b	UMS_Install Utilities, OCS Pier #3, & Backfill Street - Sta 136+64 to Sta 137+00	7 15-Apr-15	24-Apr-15	1429		UMS Install	Utilities, OCS	S Pier #3,	& Backfill Street -	Sta 136+64
UMS.31.32.105.2a	UMS_Jet Grout Stockton St West/East Side for Water Seal Rig#2 Pour 2A	10 15-Apr-15	29-Apr-15	1409		= : :			/East Side for Water	
UMS.31.50.0250	UMS_Excavate. Lag & Support @ Access Shaft #2 (O'Farrell)	11 24-Apr-15	11-May-15	1409					Access Shaft #2 (0	L L
UMS.31.20.1365	UMS_Shore Tunnel and ready for break in- Sta 132+50 To North Headwall	15 24-Apr-15	15-May-15	1414					break in- Sta 132-	
UMS.31.32.105.3a	UMS_Jet Grout Stockton St East/West Side for Water Seal Rig#1 Pour 3A	9 29-Apr-15	12-May-15	1417					/West Side for Wate	
UMS.31.50.0260	UMS_Install Temporary Lid @ Access Shaft #2 (O'Farrell)	10 11-May-15	26-May-15	1409			1 1		ccess Shaft #2 (O'F	1 1
UMS2030	UMS Tunnel Interface Finish Cross Passages 3 & 4 (Req'd Feb 26, 2015)	0	22-May-15	65		- T :			ss Passages 3 & 4	
UMS1050	UMS Excavate & Install Struts	184 20-Jul-15	12-Apr-16	5			·		te & Install Struts	
				v						
			A Central Sub ster Project S Remaining W	chedule		015 Update				R

		1	20	19		İ	20	20		Pa	age 3 202 ⁻		
13	Q4	Q1	20 Q2	Q3	Q4	Q1	Q2	20 Q3	Q4	Q1	202 Q2) 4
13	Q4	Q1	QZ	43	Q4	QI	QZ	43	Q4	QI	QZ	43	
	, L ,				 -								-
	 			, , ,	 		 						
					, , ,								
	1 1 1				: : :								
- U	MS, C	TS, `	YBM,	& STS	S Req	d Sub	stant	ial Co	mplet	ion (1	700 0	CD fro	'n
NT	P)												
	, , ,				, , ,								
NT	н (¹			, , ,	, , ,								
			omple		 		1 1 1						
			st and	Close	eout								
	fer Fl		1										
13	00 F ir	hal Co	mplet	ion									
	1			1	1		1						
Po	bur 1A												
	i i i		atior	is	, , ,								
28	1 1 1			, , ,	1 1 1		1 1 1						
2A	 			1 1 1	1 1 1								
+28	B												
der	n To G	eary	(Wes	t Side)								
	136+6	54											
6+6	1												
lna	re Ga	rage	Lvl 4)										
	L			 !									-
age	Lvl 4)		1 1 1	1 1 1								
Po	ur 1A			1	 								
 6+6					 		1 1 1						
ЗA				L			L						1 - ·
ар	- Sta	136+	28 to	Sta 1	36+64								
Sta	136+6	54											
	1			1	1								
64													
00													
	+28 to		64										
0 13	37+00												
	L						L						
a 1	37+0	D			, , ,		1						
r 2/	A			, , ,	, , ,								
	 		1	1 1 1	 		 						
dw	all				, , , ,							 	
ur 3	ΒA												
					, , ,								
015	5)				, , ,								
													i
ire			Serive te: 31			ec-18							
	- D a	u va	· · · · · · ·	111GI -									

/ ID	Activity Name	Original	Start	Finish	Total		2015	2016	2017		2018
		Duration			Float	Q1 (Q1 Q2 Q3 Q4		Q4 Q	Q1 Q2 Q3
UMS1060	UMS Garage Turn Over Garage	0		19-Aug-15	4		🕈 UMS G	Garage Turn Over Ga	arage	<u></u>	
UMS1070	UMS Garage Remaining Work		20-Aug-15	31-Oct-17	4			· · · · · · · · · · · · · · · · · · ·			S Garage Re
UMS1080	UMS Place Invert, Install Walls, and Waterproof		13-Apr-16	10-Mar-17	5						Install Walls,
UMS1090	UMS Install M/E/P		21-Dec-16	22-Aug-17	5						stall M/E/P
UMS1110	UMS Architectural Finishes		13-Mar-17	22-Nov-17	53						/IS Architectu
MPS-MOB-UMS04	UMS Mobilization Payment #4		22-Sep-17*	22-Sep-17	142					UMSN	Mobilization P
UMS1130	UMS Start Up & Testing		01-Nov-17	05-Feb-18	4						UMS Start
UMS2040	UMS P-1253 Commissioning Completion	0		05-Feb-18	5					8	UMS P-125
MPS-MOB-UMS05	UMS Mobilization Payment #5		11-May-18*	11-May-18	139						UMS
UMS-1253 Contract M			02-Mar-15 A		41						
TUN-02-1580	CM-48		02-Mar-15 A		41		CM-48				
Construction CTS Sta	A		30-Apr-14 A		964						
MPS-CTS 23 09 13 c	CTS_Procure: HVAC: Instrumentation & Control	120	30-Apr-14 A		929		CTS_Pr	ocure: HVAC: Instr	umentation & Conți	rol	
BID-300C	CTS - All Locations	885	21-Jul-14 A	09-Feb-18	0						CTS - All L
CTS1040	CTS Excavate Headhouse & Bracing	128	09-Oct-14 A	24-Apr-15	0		CTS Excavate	e Headhouse & Brac	ing		
CTS.31.23.735	CTS_UM Drill & Install Dewatering Wells - In Headhouse - 4 ea	10	07-Jan-15 A	13-Apr-15	1407		CTS_UM Drill	& Install Dewatering	Wells - In Headhou	use 4	ea
MPS-CTS.03.30.090	Form/Rebar/Pour Surface Level Deck	30	16-Jan-15 A	14-Apr-15	713		Form/Rebar/P	our Surface Level De	eck		
C3.745	CTS_SU Drill & Install Dewatering Wells - In Stockton St - 24 ea	23	02-Mar-15 A	15-Apr-15	1436		CTS_SU Drill 8	& Install Dewatering	Wells - In Stockton	i St - 24	ea
CTS.03.30.093	Form/Rebar Surface Level Deck - Pour #2	9	20-Mar-15 A	24-Apr-15	1416	8 0	Form/Rebar S	Surface Level Deck -	Pour #2		
CTS.03.30.100	Cure & Strip Falsework for Surface Level Deck - Pour #1	12	27-Mar-15 A	29-Apr-15	1407		Cure & Strip F	alsework for Surface	ce Level Deck - Po	ur #1	
CTS.03.30.094	Form/Rebar Surface Level Deck - Pour #3	10	27-Mar-15 A	27-Apr-15	1416		Form/Rebar S	Surface Level Deck -	Pour #3		
CTS0020	CTS Tunnel Interface Finish Cross Passages 1 & 2 (Req'd Sept 9, 2014)	0		31-Mar-15	27	*	CTS Tunnel Inte	erface Finish Cross	Passages 1 & 2 (R	eq'd Se	ept 9, 2014)
MPS-CTS.03.30.092	Install Base Support For Surface Level Deck Falsework	5	15-Apr-15	21-Apr-15	1432	Ĭ	1 1	upport For Surface L	- i i i		
CTS.03.30.098	Place Concrete Surface Level Deck - Pour #2	1	24-Apr-15	27-Apr-15	1416	Ē		te Surface Level Dec			
CTS1050	CTS SEM & Install Supports	406	27-Apr-15	13-Dec-16	0				CTS SEM & Inst	all Supr	oorts
CTS.03.30.101	Cure & Strip Falsework for Surface Level Deck - Pour #2	12	27-Apr-15	13-May-15	1417	ļ	Cure & Strip	Falsework for Surfa	ace Level Deck - P	'our #2	
CTS.03.30.099	Place Concrete Surface Level Deck - Pour #3	1	27-Apr-15	28-Apr-15	1416	Ì		te Surface Level De			
CTS.03.30.102	Cure & Strip Falsework for Surface Level Deck - Pour #3	12	28-Apr-15	14-May-15	1416	į		Falsework for Surfa		our #3	
CTS.33.31.300	CTS_Backfill & Complete Permanent Sewer Work In Washington St.	5	29-Apr-15	06-May-15	1407	į		& Complete Perman			
CTS.31.23.240	Complete Backfill Deck @ Washington Street	5	06-May-15	13-May-15	1417			ckfill Deck @ Wash			5
CTS.33.31.280	Install Sewer System Slip Lining - Washington/Stockton	15	06-May-15	28-May-15	1407			r System Slip Lihing		kton	
CTS1080	CTS Headhouse Structural Concrete / Remove Bracing	60	14-Dec-16	21-Mar-17	0				- <u></u>		Structural Co
CTS1100	CTS Install M/E/P	145	22-Mar-17	16-Oct-17	0						Install M/E/P
CTS1110	CTS Headhouse Architectural	180	22-Mar-17	06-Dec-17	23				· · · · · · · · · · · · · · · · · · ·		TSHeadhou
MPS-MOB-CTS04	CTS Mobilization Payment #4	1	22-Sep-17*	22-Sep-17	142						/lobilization P
CTS1120	CTS Start Up & Testing		17-Oct-17	10-Feb-18	0						CTS Start
CTS0030	CTS P-1254R Commissioning Completion	0		10-Feb-18	0						¢TS P-12
MPS-MOB-CTS05	CTS Mobilization Payment #5	1	11-May-18*	11-May-18	139						CTS
Construction YBM Sta			01-Oct-13A		660						
YBM1020	YBM Install Slurry Walls & Roof/Restore Street		01-Oct-13A		11			all Slurry Walls & Ro	of/Postoro Stroot		
	Utility Demolition		02-Dec-13 A		688		Utility Demol		UNRESIDIE Slieel		
BID-170C	YBM - All Locations		21-Jul-14 A	31-Mar-15	2102		YBM - All;Locati				
MPS-YBM.03.30.810	Excavate Headhouse to Temp Strut Level 1 & Install Struts		27-Jan-15 A		1447					truto	
YBM.03.30.850	FRP OCS Pole Foundations (4 locations)- West Half Roof Slab		04-Mar-15 A		1447			house to Temp Strut			
YBM.03.30.1640	Form/Rebar Pour West Half Roof Slab Pour 6		23-Mar-15 A	- ·	1444	-1		Foundations (4 loca		RUUI SI	aD
YBM.33.11.740	FRP Concrete Support for AWSS work- West Half Roof Slab		24-Mar-15 A	· ·	-13	-1	i i	our West Half Roof S			
YBM.31.23.140	Backfill - West Half Roof Slab		08-Apr-15	17-Apr-15	-13	···•		Support for AWSS w	work- vvest Half R	JUT SIAD	·
YBM.33.11.750	Auxiliary Water Supply system (AWSS) work/ Test- West Half Roof Slab		08-Apr-15	21-Apr-15	1432	ă	1 1	t Half Roof Slab		Machin	
			•	· ·		i i i		r Supply system (AV			
YBM.33.11.760	Install Water Lines (20", 12", 8")/Test- West Half Roof Slab		20-Apr-15	29-Apr-15	-16	l l		Lines (20", 12", 8")/		or Slab	
YBM.26.05.0840	Install Electrical Conduit- West Half Roof Slab	10	30-Apr-15	11-May-15	-16		Install Electri	cal Conduit- West H	lait Root Slab		<u> </u>
			SFMT	A Central Sub	way Proj	ect					
	1			ster Project S				1			Requir

18			20	19			20	20		Pa	age 4 202		
Q3	Q4	Q1	Q2	Q3	Q4	Q1	Q2	Q3	Q4	Q1	Q2) 4
40	4		QZ	45	4	QI	QZ	45	Q4	Q I	QZ	Q.J	<u> </u>
							L					 	
	haining				, , ,								i.
	and W	aterp	root									1	
Р	, , ,				, , ,								
	al Fini												i.
	ymen						L						
	P & ٦												
-1253	3 Com	miss	oning	Com	pletior	•						1	1
JMS N	lobiliz	ation	Paym	ient #	5								
													1
					, , ,								
All Lo	cation	is			1								1
	1											1	1
	1 1 1											1 1 1	
	L			L									i
					1								
	1		1	1	1							1	1
					, , ,								i.
							L						<u>.</u>
4)	1 1 1				1 1 1								
													i.
													1
													i 1
	 				1							1	
	, , ,				, , ,							, ,	
	1 1 1				1							1	
					1								
al Cor	crete	/ Rer	nove	Bracir	ha na							L ·	1 - ·
/E/P													
	e Arch	nitectu	iral		1							1	1
	yment												1
	p&T		4		1							1	ł
	P ∝ T IR Co				mploti		L						
	1			1	1							1	
1010	lobiliz	auon	raym	en #5	9 								
	1 1 1				: : :							1 1 1	ł
													i.
	1 1 1				1 1 1							1 1 1	ł
	 			1	1								
Slab													
	1			1	1							1	1
						ļ							<u> </u>
	1 10		G •	D /		10							
quire	d Rev Da		Serivo te: 31			ec-18							
	u												

y ID	Activity Name	Original		Finish	Total	2015 2016 2017 2018
		Duration	1		Float C	Q1 Q2 Q3 Q4 Q1 Q2 Q3 Q4 Q1 Q2 Q3 Q4 Q1 Q2 Q3 Q4 Q1 Q2 Q3
YBM.31.11.255	Place 12" Concrete Base/AC- West Half Roof Slab	10) 12-May-15	21-May-15	-16	Place 12" Concrete Base/ AC- West Half Roof Slab
YBM.31.50.109	Shore Existing Tunnels	10	20-May-15*	04-Jun-15	1401	Shore Existing Tunnels
YBM.31.50.109	Shore Existing Tunnels	10	22-May-15	02-Jun-15	-16	Shore Existing Tunnels
YBM1040	YBM Tunnel Interface Finish Cross Passages 1-5 (Req'd Feb 26, 2015)	0)	22-May-15	364	SYBM Tunnel Interface Finish Cross Passages 1-5 (Regid Feb 26, 2015
YBM1050	YBM Excavate, Install Temp Struts & Contruct Slabs to Station Platform	213	01-Jul-15	05-May-16	11	YBM Excavate, Install Temp Struts & Contruct Sla
YBM1060	YBM Install Concrete, Remove Temp Struts, & Waterproof	165	06-May-16	30-Dec-16	26	YBM Install Concrete, Remove Terr
YBM1080	YBM Install M/E/P	105	28-Sep-16	28-Feb-17	102	YBM Install M/E/P
YBM1100	YBM Architectural Finishes	220	03-Jan-17	10-Nov-17	26	YBM Architectur
YBM1110	YBM Start-up & Testing	90	25-Aug-17	04-Jan-18	26	YBM Start-up
MPS-MOB-YBM04	YBM Mobilization Payment #4	1	22-Sep-17*	22-Sep-17	142	YBM Mobilization P
YBM0040	YBM P-1255 Commissioning Completion	0)	04-Jan-18	37	🗴 YBM P-1255
YBM-999	YBM - Complete LOE Costs	0)	10-Feb-18	229	💲 YBM - Cor
MPS-MOB-YBM05	YBM Mobilization Payment #5	1	11-May-18*	11-May-18	139	↓ YBM
Construction STS P-			29-Jul-13 A	11-May-18	660	
MPS-BID-636	Design ATSC Systems		29-Jul-13 A		565	Design ATSC Systems
STS1010	STS 4th Street Utility Work) 15-Aug-13 A		6	
STS.01.55.1100	Implement Pothole Street Closures		27-Jan-14 A		1405	STS 4th Street Utility Work
MPS-BID-566	Design Sewer Elements 1-3 (65%)		31-Mar-14 A		921	Implement Pothole Street Closures
						Design Sewer Elements 1-3 (65%)
MPS-BID-557	Procure Trackwork		31-Mar-14 A		476	ST\$ Cost Activity (LQE)
BID-600C	STS Cost Activity (LOE)		21-Jul-14 A		2102	
MPS-BID-578	Stage 1 Modify Existing 78" Sewer Main & Laterals) 31-Jul-14 A	· ·	718	Stage 1 Modify Existing 78" Sewer Main & Laterals
MPS-BID-581	Stage 2 Install New 48" Gravity Sewer Main & Laterals		08-Sep-14A	· ·	713	Stage 2 Instal New 48" Gravity Sewer Main & Laterals
MPS-BID-637	ATSC Systems Equipment Procurement		30-Sep-14 A		643	ATSC Systems Equipment Procurement
MPS-BID-631	Install MRY Duct Bank 4th/Brannan		07-Jan-15 A	•	1871	Install MRY Duct Bank 4th/Brannan
MPS-BID-601	Install 12'/18" VCP Sewer	20	12-Jan-15 A	05-May-15	1422	□ Install 12/18" VCP Sewer
MPS-BID-611	Install MRY Duct Bank 4th/Brannan	10	23-Jan-15 A	01-May-15	1849	Install MRY Duct Bank 4th/Brannam
MPS-BID-591	78" Sewer Excavate/Lay/Backfill	10	23-Jan-15 A	04-May-15	1423	78" Sewer Excavate/Lay/Backfill
STS.33.51.115	STS_PG&E Design Detail Period: Utilities: Gas Distribution 6" Main/Casing - 4th St -Bryant	To V 90	24-Jan-15 A	29-May-15	1405	STS_PG&E Design Detail Period: Utilities: Gas Distribution 6" Mair
STS 33 11 20 d1	STS_Perform: Utilities: Auxiliary Water Supply Perform Potholing At 10 Foot Intervals	60	24-Feb-15 A	06-May-15	8	STS_Perform: Utilities: Auxiliary Water Supply Perform Potholing At 10 Fo
STS1030	STS Tunnel Portal Completion Interface (Req'd Sept 24, 2015)	0)	24-Sep-15	112	STS Tunnel Portal Completion Interface (Reg'd Sept 24, 2015)
STS1040	STS TUN Initial Electrical & ATSC work	90	07-Jan-16	12-May-16	6	STS TUN Initial Electrical & ATSC work
STS1020	STS Construct Surface Station (4th and Brannan)	230	07-Jan-16	01-Dec-16	6	STS Construct \$urface Station (4th a
STS1050	STS TUN Remaining Electrical & ATSC work	322	2 13-May-16	21-Aug-17	6	STS TUN Remaining
STS1060	STS TUN F/R/P Invert & Walkways		05-Oct-16	21-Feb-17	23	STS TUN F/R/P Invert & Walkw
STS1070	STS TUN Track Installation		22-Feb-17	27-Jul-17	23	STS TUN Track Install
STS1080	STS TUN Install OCS Contact Wire/RF/ATCS Cable Loop		22-Aug-17	17-Oct-17	6	STS TUN Install
MPS-MOB-STS04	SYS Mobilization Payment #4		22-Sep-17*	22-Sep-17	142	SYS Mobilization P
STS1090	STS Startup & Testing-Tunnel & ATSC Systems		22-00p-17	10-Feb-18	0	STS Modulization -
STS0030	STS Substantial Completion	00		10-Feb-18	1	STS Suart
MPS-MOB-STS05	SYS Mobilization Payment #5		/ 11-May-18*	11-May-18	139	STS Subsi \$YS
UMS-1253 Contract N	-		28-Feb-15A			515
					2102	
CN1300-CM-006	CMOD #6		28-Feb-15A		2102	
CN1300-CM-007	CMOD #7		28-Feb-15A		2102	CMOD #7
Project Start Up			16-Apr-18	26-Dec-18	0	
STU1010	S&S Certification / Pre-Revenue Activities		5 16-Apr-18	27-Sep-18	0	
BUF0018	Muni Float		28-Sep-18	26-Dec-18	0	
nallocated Cont	ingency	219	12-Feb-18	26-Dec-18	0	
CO1.700	Cost Activity Unallocated Contingency (LOE) - 1.7.500.99.090.00 - Contingency	219	12-Feb-18	26-Dec-18	0	
roject Managem		505	27-Dec-18	30-Dec-20	0	
CO1.840	Program Closeout		27-Dec-18	18-Jun-19	385	
01.040		120				
			Ма	A Central Sub Ister Project S Remaining W	chedule	Requir

											P	age 5		
	18		01	20			01	20		0.4	01	202		D/
2	Q3	Q4	Q1	Q2	Q3	Q4	Q1	Q2	Q3	Q4	Q1	Q2	Q3	ſ
3 3	2015)	, , ,				 								
		to S	tation	Platfo	rm	1								
		1		Nater										
			<u>, a</u>	valor										
nite	ctura	l Finis	hes			1 1 1								
	rt-up					1								
	on Pa	1				1								
		i i		hing C	omple	tion								
	Com				·!									4
		1		Paym	ent #S	5								
	, , ,			-		1 1 1								
	1 1 1	1 1 1				1 1 1								
														ļ.
		L												
	, , ,					, , ,								
	1					1								
														ļ.
	1 1 1	1 1 1				1								
														ļ.
	1 1 1	, , ,				1 1 1								
	1 1 1					1 1 1								
	, , ,	1				, , ,								į.
		i		h St -E	Bryant	To W	elsh	St						
	0 Foo	t Inte	rvals			1 1 1								
20'	15)					1 1 1								
	4th an	1				1 1 1								
		1	cai &	ATSC	work	 								
	alkwa stalla	r .				1								1
		i i	ntac	t Wire	/RF/A	TCS	Cahlo	Loon						
	on Pay							LOOP						
		1		Tunn	el & A	TSC	Svste	ms						
	ubsta						- ,							
		1		Paym	ent #5									
	1					1								
														ļ.
	, , ,					, , ,								
		S&S		tificatio		re-Re	venue	e Activ	rities					
			Mu	hi Floa	at 									¦
	1		_							<i>a</i> -	_, .			
			Cos	t Acti	vity Ur	halloc:	ated (Contin	gency	i (LOI	=) - 1.	7.500	.99.0	90 ¦
	1 1 1	 				1 1 1								
	1 1 1	[Prog	jram (Close	out						-
					_									
Re	quire			Serive te: 31			ec-18							

Activity ID	Activity Name	Original	Start	Finish	Total		20)15			20	16			201	17			20	18
		Duration			Float	Q1	Q2	Q3	Q4	Q1	Q2	Q3	Q4	Q1	Q2	Q3	Q4	Q1	Q2	Q3
STU1040	After Study	505	27-Dec-18	30-Dec-20	0				1											

SFMTA Central Subway Project	
Master Project Schedule	Required
One Month Back & Remaining Work - March 2015 Update	

										Pa	age 6	of 6	
18			20					20			2021		14
Q3	Q4	Q1	Q2	Q3	Q4	Q1	Q2	Q3	Q4	Q1 Afte	Q2 r Stud		24
										Alle		iy ¦	
													_
quired	l Rev Da	enue (ta Da	Serive te: 31	e Date -Mar-	26-D 15	ec-18							



Appendix C

PROJECT SCOPE AND FUNDING OVERVIEW

Project Overview

The Central Subway Project will construct a modern, efficient light-rail line that will improve public transit in San Francisco. This new 1.7-mile extension of Muni's T Third Line will provide direct connections to major retail, sporting and cultural venues while efficiently transporting people to jobs, educational opportunities and other amenities throughout the city.

The Central Subway Project is Phase 2 of the San Francisco Municipal Transportation Agency's (SFMTA) Third Street Light Rail Transit Project. Phase 1 of the project constructed a 5.1-mile light -rail line along the densely populated 3rd Street corridor. It began revenue service in April 2007, restoring light-rail service to a high transit-ridership area of San Francisco for the first time in 50 years.

The Central Subway Project will extend the T Third Line from the 4th Street Caltrain Station to Chinatown, providing a direct, rapid transit link from the Bayshore and Mission Bay areas to So-Ma, Union Square and downtown.

Four new stations will be built along the 1.7-mile project alignment—an above-ground station at 4th and Brannan streets and three underground stations at Moscone Center, Union Square and Chinatown.

The Central Subway will run through the burgeoning technology and digital-media hub in SoMa, where dozens of companies have taken up residence along the 4th Street corridor. Increased



Project Overview - continued

transit options will attract new employers – the Central Subway makes travel more convenient throughout the corridor and improves connections to downtown, local and regional rail and the Muni bus system.

The Central Subway Project will contribute to San Francisco's economic competitiveness and help secure the city's status of a regional, national and global hub. It will provide a pollution-free transit option that will reduce the environmental impact of transportation in the city, save natural resources, reduce traffic congestion and improve public transit for thousands of San Franciscans.

Funding Overview

The Central Subway Project is funded by the federal government, the State of California, the Metropolitan Transportation Commission, the San Francisco County Transportation Authority (SFCTA) and the City and County of San Francisco.

The majority of funding for the Central Subway Project is expected to be provided by the Federal Transit Administration's (FTA) New Starts program, with a total commitment over the life of the project of \$942.2 million. To date, \$41 million in Department of Transportation Congestion Mitigation and Air Quality Improvement Program funds have been committed and expended.

With the addition in the December 2013 MPR of work to relocate the retrieval site for two tunnel boring machines (TBMs), the SFMTA's baseline budget for the Central Subway Project is \$1.588 billion. In total, about half of the Third Street Light Rail Transit Project's funding is from federal sources, with the remaining half from state and local sources. This is in line with the expectations of the FTA for New Starts-financed programs.

The table below summarizes the local, state and federal fund sources for both phases of the T Third Line including with the addition of the retrieval shaft to the Phase 2 totals.

	T Third (Phase 1)	Central Subway (Phase 2 + Retrieval Shaft Relocation)	Total (Phase 1 + Phase 2 + Retrieval Shaft Relocation)	Percentage of Total
Federal	\$123.380	\$983.225	\$1,106.605	49.5%
State	\$160.700	\$471.100	\$631.800	28.2%
Local	\$364.380	\$133.675	\$498.055	22.3%
Total	\$648.460	\$1,588.000	\$2,236.460	100.0%

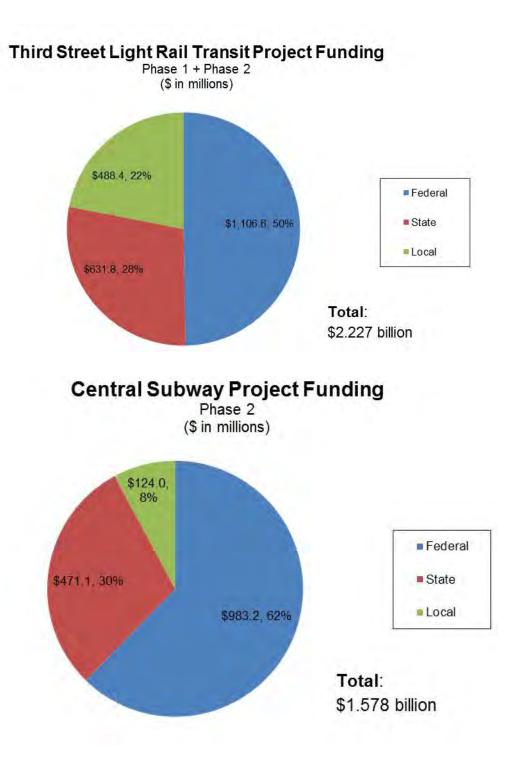
All amounts in millions of dollars

The six charts that follow summarize use of fund sources by phase and with the addition of the retrieval shaft relocation additional budget and funding:

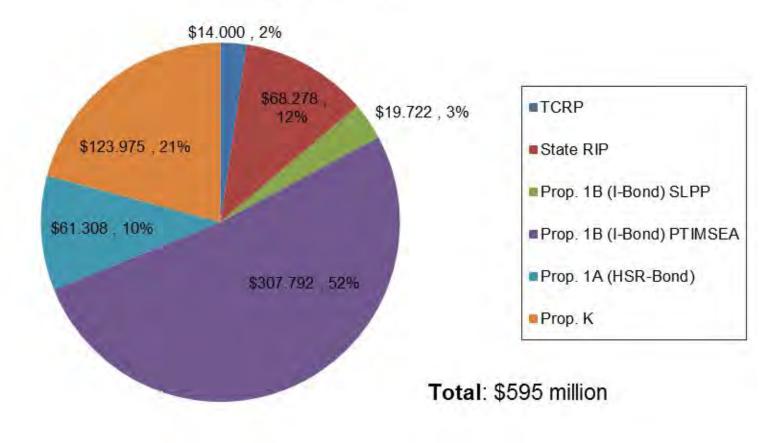
• Phase 1 + Phase 2 of the T Third Line federal, state and local funding percentages previous to the addition of the retrieval shaft relocation budget and funding in December 2013.

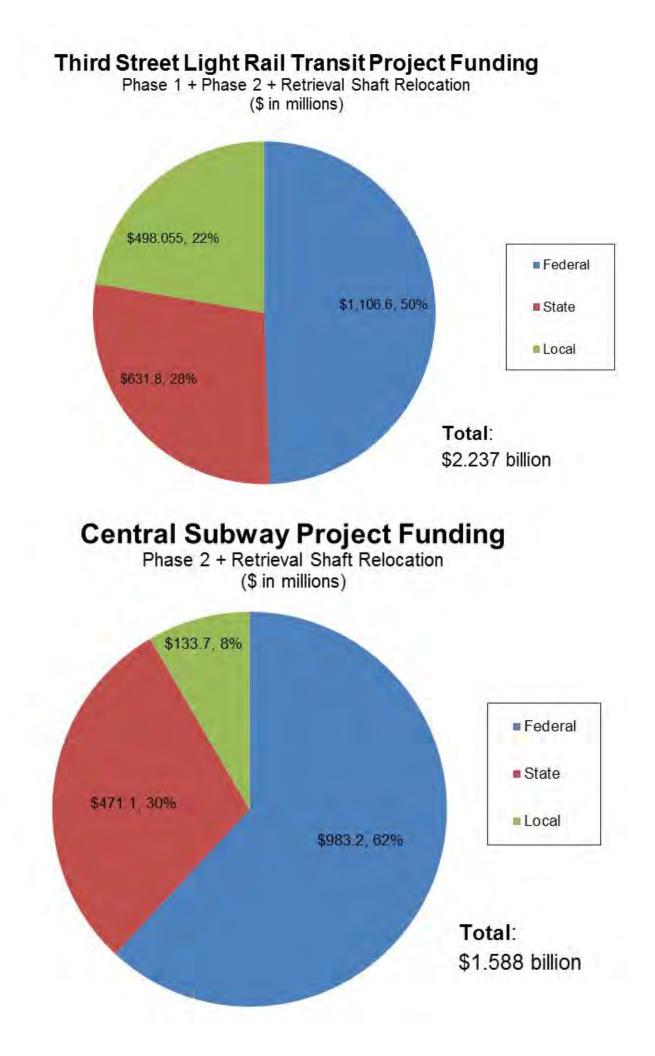
Funding Overview - continued

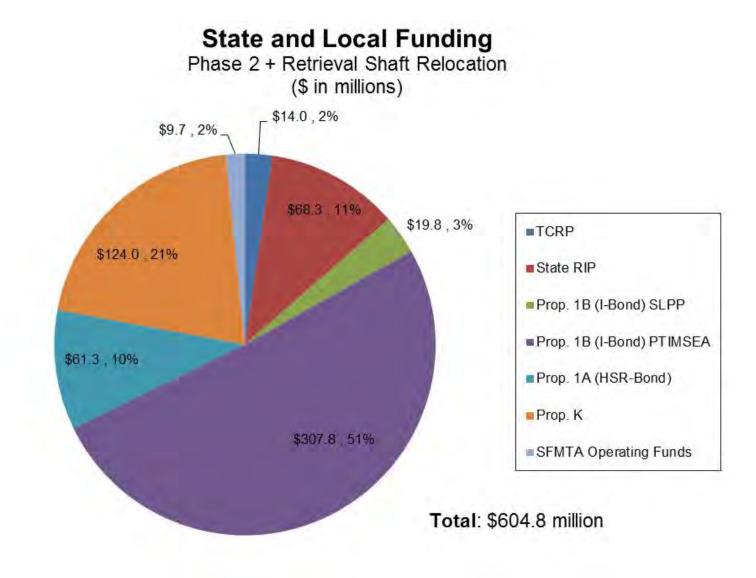
- Phase 2 Central Subway Project only total funding source percentages previous to the addition of the retrieval shaft relocation budget and funding.
- Phase 2 Central Subway Project only detail of the six State and Local funding sources previous to the addition of the retrieval shaft relocation.
- The next three charts that follow are the above three data sets above with the retrieval shaft relocation budget and funding added to the overall presentation.



State and Local Funding Phase 2 (\$ in millions)









Appendix D

COMPLETED CONTRACTS

Moscone Station and Portal Utility Relocation

Contract 1250

Contractor: Synergy Project Management, Inc.

Budget/Expenditures			
Category	Amount		
Original Budget	\$11,227,316		
Expenditures Final	\$11,968,150		
Utility Reimbursements	(\$2,275,419)		
Final Program Cost	\$9,692,731		
Budget Impact (Underrun)	(\$1,534,585)		

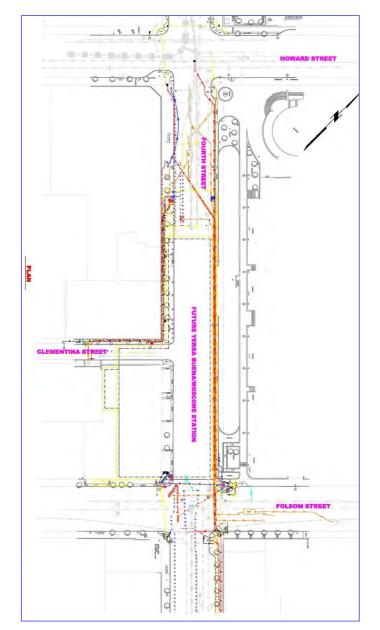
Contract Details			
Contract Awarded: No	ovember 17, 2009		
Notice to Proceed:	January 4, 2010		
Substantial Completion:	June 23, 2011		
Contract Award Value:	\$ 9,273,939		
Modifications Final :	\$ 2,694,211		
Final Contract Value:	\$11,968,150		

Status

- Work complete
- Project closeout administration and documentation
- Final Completion Date: June 23, 2011

Description

This project relocates utilities within the footprint of the proposed Yerba Buena/Moscone Station and the 4th Street Portal where the tunnel boring machines will descend underground. Also included is installation of building protections and monitoring of buildings adjacent to utility trenches.



Union Square/Market Street Station Utility Relocation

Contract 1251

Contractor: Synergy Project Management, Inc.

Budget/Expenditures			
Category	Amount		
Original Budget	\$22,199,847		
Expenditures Final	\$20,794,581		
Utility Reimbursements	(7,413,510)		
Final Program Costs	\$13,176,169		
Budget Impact (Underrun)	(\$9,023,678)		

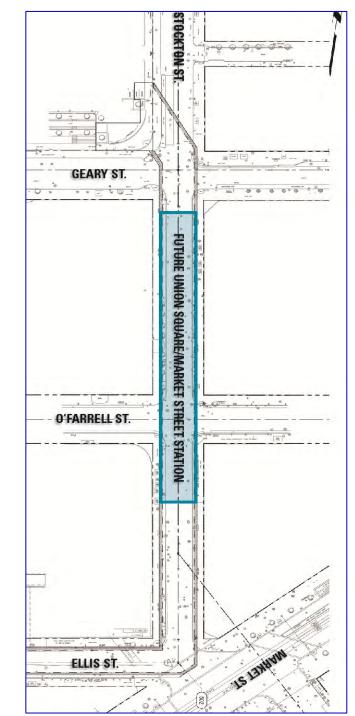
Contract Details	
Contract Awarded:	December 7, 2010
Notice to Proceed:	January 12, 2011
Substantial Completion:	August 16, 2012
Contract Award Value:	\$16,832,550
Modifications Final:	\$3,962,031
Final Contract Value:	\$20,794,581

Status

- Final completion date October 15, 2012.
- Completed punch list work
- Project Final Acceptance by the SFMTA Board of Directors

Description

This project relocates utilities for the Union Square/Market Street Station and temporarily reroutes existing trolley coach lines around the construction.



Contract 1277 Contractor: MH Construction

Work Description

Demolish and clear the former Pagoda Theater for use the site to recover the tunnel boring machines when tunnels are completed in 2015. Locate and supply contractor facilities and installations. Obtain permits and approvals and coordinate work with City agencies and utility companies. Furnish and install signs and distribute notices to the local community prior to commencing with construction, cleanup and remove of debris from the site.

- Work was substantially completed Sept. 24, 2013.
- Administrative closeout in progress.

Contract Details	
Contract Awarded:	June 12, 2013
Notice to Proceed:	July 15, 2013
Substantial Completion:	Sept. 24, 2013
Contract Award Value:	\$498,995
Modifications to Date:	\$108,228
Current Contract Value:	\$678,134

Budget/Expenditures		
Category	Amount	
Current Budget	\$722,592	
Expenditures to Date	\$638,278	





Appendix E

SBE PARTICIPATION

Quarterly Report

Current Report: April 2015 - June 2015

Connecting people. Connecting communities.

PROGRAM SUPPORT CONTRACTS – SBE PARTICIPATION

Appendix E presents the Central Subway Program Small Business Enterprise or SBE goals and the actual SBE participation achieved to date – as of March 31, 2015.¹

CS Program SBE Summary Table for Professional Services and Construction Contracts

The summary compares the dollar value of the Base Contracts, the SBE Contract Goals, the percent and dollar value expended to date and the SBE actual participation to date.

				А	В	С	D	E	F	G
	Contract No.	Contractor	Services/Segment	Contract Amount	SFMTA SBE Contract Goal	Contract Expenditure to Date (Est.)	SBE Actual to Date	SBE Contract \$s <u>= A * B</u>	SBE Amount to Date '= C * D	Contractor's SBE Goal (in Bid)
А	Project Pro	ofessional Service	es Contracts	millions		millions		millions	millions	
1	149	CS Partnership	Project Management	\$85.14	30%	\$48.70	36%	\$25.54	\$17.61	31.4%
2	156	Hill International	Project Controls Task 1	\$17.11	26%	\$8.11	22%	\$4.45	\$1.77	26.0%
3	155-1	PB Telemon	Tunnels Design	\$7.49	30%	\$7.45	30%	\$2.25	\$2.24	31.6%
4	155-2	CS Design Group	Stations Design	\$36.52	30%	\$28.85	43%	\$10.96	\$12.40	36.4%
5	155-3	HNTB, Inc B&C	Systems, Track & Surface Station Design	\$17.23	30%	\$12.20	29%	\$5.17	\$3.49	30.0%
	Subtotal Professional Services		ces	\$163.50		\$105.31		\$48.36	\$37.51	
В	Project Co	nstruction Contra	acts	millions		millions		millions	millions	
1	1250	Synergy Inc	Utility Relocation 1	\$11.97	20%	\$11.97	97.2%	\$2.39	\$11.63	96.4%
2	1251	Synergy Inc	Utility Relocation 2	\$20.79	20%	\$20.79	87.4%	\$4.16	\$18.18	94.9%
3	1252	BIH	Tunnels and Portal - in Construction	\$241.29	6%	238.75	5.8%	\$14.48	\$13.90	6.1%
4	1277	MH Construction	Pagoda Demolition	\$0.68	100%	\$0.64	100.0%	\$0.68	\$0.64	100.0%
5	1300	Tutor-Perini	Stations/Track/Systems - in Construction	\$838.24	20%	\$242.38	11.1%	\$167.65	\$26.84	25.5%
	Subtotal Construction Contracts		\$1,112.98		\$514.53		\$189.36	\$71.18		
	Contract	Contractor	Services/Segment	Base Contract	SFMTA Goal	Expenditures	SBE Actual	= A * B	= C * D	Bid Goal
				Δ	B	C	D	F	F	G

SBE Summary Table Notes and Sources:

a) Column A is the base contract amount awarded. Column B is the Agency SBE goal percent for each contract awarded.

The SFMTA SBE Contract Goals are also on the Central Subway web site under the listing of on-going contracts – see "**Closed and Awarded Contracts**" at this link: <u>http://centralsubwaysf.com/content/closed-and-awarded-contracts</u>

b) Column C shows each contract's current amount expended to date (estimated) including accruals. Column D is the actual SBE percent level of each contract based on payments to date. Column E is the expected SBE dollar amount when the contract amount is completed and the SFMTA SBE goal achieved using this calculation: Columns A * B = Column E, the SBE Expected \$ Amount.

Column F is the actual SBE dollar amount out of the total contract expenditure to date:

Columns C * D = Column F, the SBE Expended \$ Amount.

The source of the SBE Actual percent to date and dollar amounts are Progress Payment Applications and Contractor's monthly submittals that may include the current estimated accruals. The BIH SBE percent is from the contractor's progress payment #37, Form 6.

¹ An SBE is a for-profit, small business concern with a three (3) year average gross revenue not exceeding \$14 million or \$12 million, depending on the scope of work to be performed, that is certified under any of the following programs: the State of California's Small Business Program with the Department of General Services ("State Program"), the City and County of San Francisco's LBE Program ("City Program"), or the California Unified Certification Program ("Federal DBE program").

Connecting people. Connecting communities.

- c) Column G, the Contractor's SBE Goal in the submitted bid, is background information that is not calculated in the table. The table source of the Contractor's SBE Goals is from the SFMTA Contract Compliance Office. A Contractor's SBE goal in the bid is one source used by SFMTA Contract Compliance to assess and propose the Agency's SBE goal for a contract.
- d) The three constructions contracts shown in **bold type**, **1250**, **1251** and **1277**, with gray background, are completed contracts. Little to no changes will be shown in future reports.
- e) The SBE Hill International Actual to Date SBE participation is 21.8% for the overall SFMTA contract. The Hill International data is for the Central Subway Task 1 portion of the Hill International contract to provide SFMTA Project Controls services and systems.
- f) The SBE SFMTA goal for Contract 1300 Tutor-Perini is 20% SBE with a provision of 50% for trucking.

The 1300 Tutor-Perini SBE percent Actual is based on the SBE data provided in Progress Payment #15 March 2015, SFMTA SBE FORM No. 6.

g) The SBE SFMTA goal for Contract 1277 MH Construction was based on an SBE set-aside.

SBE Participation Details

The two tables that follow present the Central Subway's professional services and construction contract amounts, expenditures and SBE levels with additional details.

Connecting people. Connecting communities.

Active Professional Services Contracts - SBE Participation Details

Contract:	Project Management and Construction management		
Contract No.	CS-149 Central Subway Partnership		
Status:	On-going		
	Base Contract Value	\$85,139,092	
	Approved Change Orders	-0-	
	Current Contract Value	\$85,139,092	
	Expended to Date (est.)	\$48,700,000	
	% Expended	57.2%	
	SBE Participation	36.2%	

Contract:	Project Controls Cost and Schedule Support		
Contract No.	CS 156 Hill International Task 1		
Status:	On-going		
	Base Contract Value	\$17,112,873	
Approved Change Orders			
	Current Contract Value \$17,112		
Expended to Date (est.) (a)			
	% Expended	47.4%	
	SBE Participation	21.8%	

Contract:	Design Package 1 for CNs 1250, 1251 and 1252 Tunnels		
Contract No.	CS-155-1 PB / Telemon		
Status:	Design is completed. Construction support ongoing		
	Base Contract Value	\$5,795,000	
Approved Change Orders (6) \$1,			
	Current Contract Value \$7,492,2		
	Expended to Date (est.) \$7,45		
	% Expended	99.4%	
	SBE Participation	30.0%	

Contract:	Design Package 2 for 1253 UMS, 1254 CTS, 1255 YBM Stations.		
Contract No.	CS-155-2 Central Subway Design Group		
Status:	Design is completed. Construction support ongoing		
	Base Contract Value \$35,059,252		
Approved Change Orders (1) \$1,4			
	Current Contract Value \$36,519,6		
	Expended to Date (est.) \$28,847		
	% Expended	79.0%	
	SBE Participation	43.0%	

Contract:	DP 3 Systems, Track work, Surface station.	
Contract No.	CS-155-3 HNTB-B&C	
Status:	Design is completed. Construction support ongoing	
	Base Contract Value	\$16,822,238
	Approved Change Orders (5)	\$312,814
	Current Contract Value	\$17,232,252
	Expended to Date (est.)	\$12,203,626
	% Expended	70.8%
	SBE Participation	28.6%

Notes:

(a) CS-156 cost for Jan - Mar 2015 is accruals.

Connecting people. Connecting communities.

Active and Completed Construction Contracts - SBE Participation Details

Contract:	Synergy Inc Utility Relocati	on 1 YBM & Launch
Contract No.	1250	
Status:	Contract is completed and closed out	
	Base Contract Value	\$9,273,939
	Approved Change Orders	\$2,694,211
	Final Contract Value	\$11,968,150
	% Expended	100%
	SBE SFMTA Goal	20%
	SBE Participation To Date	97.2%

Contract:	Synergy Inc Utility Relocation 2 UMS	
Contract No.	1251	
Status:	Contract is completed and closed out	
	Base Contract Value	\$16,832,550
	Approved Change Orders	3,962,031
	Final Contract Value	\$20,794,581
	% Expended	100%
	SBE SFMTA Goal	20.0%
	SBE Participation To Date	87.4%

Contract:	Pagoda Palace Demolition / MH Construction	
Contract No.	1277	
Status:	Construction is complete. Contract in Close Out	
	Base Contract Value	\$498,995
	Approved Change Orders	\$179,139
	Current Contract Value	\$678,134
	Expended to Date (est.)	\$638,278
	% Expended	94.12%
	SBE SFMTA Goal	100.0%
	SBE Participation To Date	100.0%

Contract:	Tunnels Barnard/Impregilo/Haley	
Contract No.	1252*	
Status:	Construction is underway and ongoing	
	Base Contract Value	\$233,584,015
	Approved Change Orders	\$7,707,417
	Current Contract Value	\$241,291,432
	Expended to Date (est.)	\$238,752,006
	% Expended	98.9%
	SBE SFMTA Goal	6.0%
	SBE Participation To Date	5.8%

Contract:	Stations and Systems / Tutor Perini	
Contract No.	1300*	
Status:	Construction is underway and ongoing	
	Base Contract Value	\$839,676,400
	Approved Change Orders	(\$1,432,743)
	Current Contract Value	\$838,243,657
	Expended to Date (est.)	\$242,375,110
	% Expended	28.9%
	SBE SFMTA Goal	20.0%
	SBE Participation To Date	11.1%

Notes:

* Contract 1252 and Contract 1300 March cost is accrual.

Photos on the next page:

The top three photos recount the special street reconstruction in December that was carried out for the mandatory Holiday Moratorium on construction in the downtown core area. Stockton Street between Market and Union Square was rebuilt to be an urban open space.

The photo at the bottom shows the scaffolding erected to complete the 4th Street transit portal between the surface and subway alignments.

central
 subway

Central Subway Project Office 821 Howard Street San Francisco, CA 94103 Phone: 415.701.4371 Fax: 415.701.5222 Email: central.subway@sfmta.com





www.centralsubwaysf.com



www.twitter.com/central subway



www.facebook.com/centralsubway



www.centralsubwayblog.com



www.youtube.com/municentralsubwaysf



www.flickr.com/municentralsubway

This document is published by the SFMTA and the City and County of San Francisco as a service to individuals and agencies interested in the Central Subway Project. Funding for the Central Subway is made possible through funds provided by the Federal Transit Administration, the State of California, the Metropolitan Transportation Commission and the San Francisco County Transportation Authority.











Municipal Transportation Agency



