central
<br/>
subway

CS Transmittal No. 2618

### Connecting people. Connecting communities.

## **Transmittal**

То:	Fede	ardo Bustamante ral Transit Adminis Francisco Federal I		From: Project No./Contra	act Nc	M	adeem Tahir 544.1, CSP		
		h Street, Suite 15-3	U U	Task No./Title:		Co	ost/Schedule	Management	
	San I	Francisco, CA 9410	03-6701	Project Phase:		С	onstruction		
Date:	Janu	ary 28, 2022		Subject:		Q	uarterly Progr	ess Report Decembe	r 2021
Sent v	ia:	<ul> <li>□ mail</li> <li>□ fax - No:</li> </ul>	ov	ernight		messen email –	nger Address:	hand-delivered	nte@dot.gov
□ mi. □ rep □ pre □ cd □ sp □ ha □ ful □ ska □ ret	py of le inutes/a port esentai l / dvd necificat necificat nlf-size ul-size c retches	agenda tion	sche       delin       revie       no r       revie       resp       cone       verie	mate edule verable ew comment form eview comment form ew comments ponse to comments currence with respon fication of incorporati eptance/approval	se		our: information/us action review/comme response to c concurrence incorporation verification signature acceptance/a other	ent comment of comments	<i>Due date:</i> N/A

Item No.	Copies	Description	Rev. No.	Date
1	1	Quarterly Progress Report (December 2021)	1	1/28/2022
		If enclosures are not as noted, kindly notify us at once.		

Remarks: This Quarterly Progress Report includes cost and schedule details as appendices.

Nadeem Tahir

Nadeem Tahir, P.E. Program Director NT: dl

cc:

Pete Hankovszky, PMOC (<u>phankovszky@deainc.com</u>) Luiz Zurinaga, SFCTA (<u>luis.zurinaga@sfcta.org</u>) Anna LaForte, SFCTA (<u>anna.laforte@sfcta.org</u>) Maria Lombardo, SFCTA (<u>maria.lombardo@sfcta.org</u>) Deanna Desedas, SFMTA Carli Paine, SFMTA Carli Paine, SFMTA Terrance Fahey, SFMTA Mark Liu, SFMTA Catherine Luu (<u>catherine.luu@dot.gov</u>) Billy Deeb, AON (<u>billy.deeb@aon.com</u>) SFCTA project file: <u>Propk@sfcta.com</u>

Kate Breen, SFMTA Kathleen Sakelaris, SFMTA Jeffrey Tumlin, SFMTA Joel Goldberg, SFMTA Jonathan Rewers, SFMTA Julie Kirschbaum, SFMTA Joel Ramos, SFMTA Ray Tellis, FTA (<u>ray.tellis@dot.gov</u>) Lisa Gavin (<u>lisa.gavin@dot.gov</u>) Eric Chang, PMOC (<u>ehch@deainc.com</u>)

CS File No. M544.1.5.0340.b




Municipal Transportation Agency



530 Bush Street, Suite 400 San Francisco, CA 94108



The Final Stretch



# **Quarterly Progress Report**













This page intentionally left blank

# **Table of Contents**

Executive Summary5
Key Milestones7
Costs and Schedule
Costs8
Earned Value Analysis8
Schedule Highlights9
Master Project Schedule 12
Contracts & Construction
Contract 1300 Stations, Surface, Track and Systems14
Work Package1254 Chinatown Station15
Work Package1253 Union Square / Market Street Station
Work Package1255 Yerba Buena / Moscone Station
Work Package1256 Systems, Trackwork & Stations
Program Components
Community Outreach
Quality Assurance
Risk Management
Program Safety & Security 34
Technical Capacity
Staffing
Third-Party Agreements and Licenses
LRV Procurement
Current Construction Activity and Progress Photos

# Table of Contents - continued

See Table of Content page that follows for Cover Photo captions.

### Appendices

Appendix A: Cost Report	A1
Appendix B: Schedule Report	B1
Appendix C: Program Overview of Scope and Funding	C1
Appendix D: Completed Contracts	D1
Appendix E: SBE Participation by Contract (Reported Quarterly)	E1
Central Subway Project Contact Information	E5



<u>Cover photo:</u> View from YBM Platform <u>Above photo</u>: UMS concourse with the ceiling light art on

See the Appendix E final page for CS websites hyperlinks and public outreach on line resources. The Project main web site is at: <u>http://www.centralsubwaysf.com/</u>



## **Executive** Summary

Coronavirus Pandemic (COVID 19) - On March 17, 2020, the Mayor and the City's Health Office issued a Public Health Order to "Shelter-In-Place" in response to the COVID-19 pandemic. The City's Health Office continues to adjust these restrictions with changing conditions including Delta and Omicron variants of COVID which requires the City to adjust guidelines for indoor and outdoor activities. With changing COVID conditions, the City's Health Office has adjusted guidelines related to masking and distancing for indoor and outdoor activities along with booster vaccination shots for those eligible. Construction of the Central Subway project continues to progress, and Construction Management team continues to monitor impact of the COVID restrictions on project schedule. Four cases were reported for the month of December. The Contractor continues to follow the required protocol to maintain the safety of the work force. The project continues to progress towards substantial completion and startup and testing. Train testing continues as the project moves forward with startup and testing requirement. The project has worked with our funding partners and has issued a revised Full Funding Grant Agreement requesting extension to the Revenue Service Date (RSD). With the surge of the Omicron variant of COVID, restrictions continue to be adjusted; the project team continues to have essential project staff on site to ensure safety of the staff and allow other staff to telecommute. The City has allowed staff to telecommute through February 14, 2022, while evaluating the changing conditions as these dates may be extended. (For additional discussion, please see Safety and Security section on pg. 34).

**Chinatown Station -** Completed installing receptacles at Escalator pits. Completed installing seismic bracing for traction power conduits at Underplatform level. Cubic completed installing faregates at Concourse level. Continued testing Elevators and Escalators. Continued Security System Testing. Continued train testing at crossover and train platform. Continued street work (minor), ongoing monitoring and surveying.

**Union Square/Market Street Station** - Begin waterproofing scallop walls and installing door sweeps. Begin connection and software installation to EOP panel. Continued cleaning Escalator. Continue installing blue light fixtures and preparing for state inspection of Elevator. Continued installation of fare gates. Continued general cleaning.



# **Executive Summary continued**


**Yerba Buena/Moscone Station -** Completed punch list work for Elevator 1, 2, 3 and 4 for construction and functionality testing. Started installing emergency (ET) blue light phones at all levels. Complete Traction Power Gear and SACA testing. Complete CCTV testing for Elevators. Complete room pressure tests. Complete Daiken Testing of reworked systems.

**Surface, Track and Systems**– Completed installing grounding for mini power centers in tunnels. Continued streetlighting, trolley and light rail OCS installation. Continued installation of ATCS and radio system testing. Continued 4th/Brannan platform construction.


Total net incurred costs for the project are \$1,877.16 million. The project continues to review the overall cost. The current Estimate at Completion (EAC) is projected to be \$1.891B or \$313M above the original budget of \$1.578B. We expect the Central Subway to open for revenue service in Summer 2022, so the ribbon cutting will be sometime between July and September. (For additional discussion, please see Costs and Schedule on pg.8)

The Stations Contractors' Safety Reports should show any accidents that may occur during the current month. The rates of work site accident incidents by the man hours worked continue to be below industry standards - see tables on page 35. (The Contractor did not provide data for December 2021. We are currently showing the last data provided by Contractor.)

# **Key Milestones**



View of Northbound Tunnel from YBM Platform



MILESTONE	DATE EXPECTED
Gen	eral
Revenue Service	Summer 2022
Contract 1300 Stations, S	Surface, Track, Systems
Notice to Proceed (NTP 1)	June 17, 2013 (A)
Notice to Proceed (NTP 2)	February 12, 2014 (A)
Substantial Completion	Spring 2021





Installed glass on CTS Platform escalators

## **Costs and Schedule**

## Costs (See Appendix A for Details)

The revised Cost Estimate (CCE) for the Central Subway Project is \$1.877 billion in year of expenditure dollars (\$YOE). The project continues to work with our funding partners to address the current funding issues. Currently, the project estimates the Estimate at Completion (EAC) to be \$1.891 B or \$313M above the original budget of \$1.578B. These revised estimates have been shared with our board and funding partners.

Total net incurred costs for the project are \$1,877.16 million. The cost to date figure reflects expenditures through FAMIS 786 Report (\$1,869.44 million) plus the utilities joint trench Form B Reimbursement payment (\$12.51 million), invoices currently being processed (\$17.95 million) and estimates of outstanding pay requests credits of (\$22.72 million). The project has worked with Finance and Grants to secure and book all of the remaining funds to the program.

The current funding level to date has already been fully met which includes excess federal funds consisting of FTA 5309 Capital Investment Grant of \$23,121,562 appropriated in October 2021. The original total project budget of \$1.578 billion has already completed its original funding of the program in July 2020. The total revised project budget is currently \$1.900 billion, \$9 million above the original \$1.891 billion of the project budget due to extra funds received that will be included in contingency.

## Earned Value Analysis

In December 2021 Report, the Preliminary Earned Value Analysis reports is based on the SFMTA December Schedule Update. The Planned Value, Earned Value, Actual Cost, Percent Complete and resulting indexes as follows:

#### **Preliminary December Earned Value**

Overall Budgeted Cost:	\$1,900,275,322
Planned Value:	\$1,593,491,019
Earned Value:	\$1,503,432,135
Actual Cost:	\$1,877,155,472
Schedule Performance Index (SPI):	0.94
Cost Performance Index (CPI):	0.80
Percent Complete:	94.4%

\*December 2021 Notice: The City continues to experience problems that were caused by error and inaccuracy from the transition from FAMIS to Financial System Project (FSP). An updated methodology has been implemented within the financial reporting that will provide more accurate figures for transactions occurring in fiscal year 2021.

As we continue to address these data quality problems through data cleaning, you will continue to see monthly fluctuations as we detect and remove errors and inconsistencies from data in order to improve on the quality of data so that we will be able to report accurate data.

## Schedule Highlights

The Master Project Schedule (MPS) below includes progress through December 2021. The December 2021 Schedule Update submittal from Contract 1300 Contractor was not submitted as the CN1300 Contractor has not provided the updated corrections to their June 2017, through July 2018 Schedule Updates. The Contract 1300 schedule represented in this report is based on the SFMTA December 2021 Schedule Update.

The MPS shows a forecast Revenue Service Date of Summer 2022 based on a revised assessment of the overall schedule and the current project conditions related to work efficiency due to COVID. The revised Revenue Service Date of Summer 2022 has been shared with our funding partners and a revised request to extend the Full Funding Grant Agreement with the revised date has been submitted to Federal Transit Administration (FTA) for approval. The project continues to evaluate this date with potential impact from COVID restrictions. The schedule team is assessing the risk with these issues and identifying potential mitigation to reduce the risk to the overall schedule.

Currently we are experiencing day-to-day delays caused by TPC's electrical work in the tunnel impacted by lack of resources. These issues have impacted TPC's FinalCompletion date, we have mitigated the delay by accelerating rail activation activities. TPC and SFTMA are working to reach scope and cost agreements for these contract modifications as TPC refuses to commence work without an approved Contract Modification. The controlling critical (longest) path of the MPS runs through the electrical activities within the tunnel which are impacting the TPC's Startup and Testing and subsequently the rail activation process. The latest schedule shows the longest path running through the Surface, Tracks and Systems (STS).

SFMTA continues to meet with Contractor to discuss all schedule concerns and comments. TPC has not been able to correctly staff the project which could potentially delay the project. In order to achieve the Baseline work productivity, TPC needs to increase the number of crews assigned to electrical work, allowing concurrent work within the tunnel and stations in order to make this completion date possible. It also requires that the front-end portion of ATCS Startup and Testing is performed concurrently with TPC's Startup and Testing followed by ATCS software testing in coordination with SFMTA Operations.

Contract 1300 Contractor submitted fifty-four (54) Schedule Updates from December 2014 to July 2019. SFMTA rejected twenty-eight (28) Schedule Updates from January 2016 to May 2016 and June 2016 to July 2018 due to multiple and repetitive issues that vary from incorrect working sequences to unrealistic forecasted completion dates to artificially steering the schedule longest path through certain portions of the project. SFMTA approved as noted December 2014 through December 2015, and May 2016 Schedule Updates. Contractor has been directed to provide a Revised Schedule as required by the overall settlement agreement to maintain the forecasted project completion.

#### Contract 1300 - WP1253 UMS / WP1254R CTS / WP1255 YBM / WP1256 STS:

The Contractor, Tutor Perini Corporation's (TPC) baseline schedule is incorporated into the master program schedule. The preliminary SFMTA Contract 1300 December 2021 schedule is used within the September Report. The SFMTA Contract 1300 December 2021 schedule is based on the approved baseline schedule logic with adjustments made as mentioned above. The SFMTA will continue to use the SFMTA Contract 1300 schedule update as a forecasting tool going forward until the Contract 1300 Contractor submits an acceptable schedule that addresses all of SFMTA scheduling concerns.

# Schedule Highlights - Continued

#### Work Package P-1254R (CTS) has performed the following work this month:

- Continued testing Elevators 1, 2, 3, and 4
- Continued testing Escalators 1, 2, 3, 4, 5, and 6
- Continued Security System Testing
- Continued Testing Fire Alarm System components
- Continued train testing at Crossover Cavern and Train Platform
- Main Electrical room switchgear water damaged. NCN letter transmitted to Contractor. Repairs to electrical equipment performed by Contractor. Contractor provided repair documentation for review
- Cubic completed installing faregates at Concourse Level
- Continue installing Metal Art Panels at Upper Mezz Level South Wall and Concourse Level North Wall
- Continue mitigating water leaks at Station Headhouse
- Completed installing receptacles at Escalator pits
- Completed installing seismic bracing for Traction Power conduits at Underplatform level
- Contractor continued closing out internal punch list items
- Continue plaza parapet construction in preparation for plaza glass artwork
- Continued installing GFRC panels at Surface/Plaza level
- PG&E crew completed maintenance work at electrical vaults to address station water intrusion
- Continued street work (minor), ongoing monitoring and surveying

### Work Package P-1253 (UMS) has performed the following work this month:

- Begin water proofing of scallop walls at Platform level
- Begin installing door sweeps at Mezzanine level
- Begin connection and software installation to EOP panel
- Continued cleaning Escalator 1, 2, 3, 4,5, and 6
- Continued working on area of refuge at Platform level
- Continued installing blue light fixtures on Concourse level
- Continued preparation for state inspection of Elevator 4
- Continued installing reinforcements for unscheduled opening at Mezzanine level
- Continued installation of fare gates
- Continued general cleaning as required

# Schedule Highlights - Continued

### Work Package P-1255 (YBM) has performed the following work this month:

- Completed punch list work Elevator 1, 2, 3 and 4 for construction and functionality testing
- Started installing emergency (ET) blue light phones at all levels

### Work Package P-1256 (STS) has performed the following work this month:

- Continued 4th/Brannan platform construction
- Continued streetlighting installation
- Continued surface signaling design and fabrication for 4th/King and Bluxome Crossover
- Continued trolley and light rail OCS installation on 4th Street
- Started traffic signal mast arm installation on 4th Street
- Completed installing grounding for mini power centers in tunnels
- Continued cross-bonding installation for CTS crossover
- Continued OCS, track and miscellaneous punch list work
- Continued ATCS and radio system testing

**Master Project Schedule** 

												Pagel of 1
	Contract			8	δ	8	8	3	5	8	8	3
CENTRAL SUBWAY PROJECT	040.0	A CO-MA-EQ									B	
Program Lavel Milestonus	1	V CO-MAN-LOS		l	t	Í	ĺ	ogram Level Wites D				
P.JCP 000 Contral Bullmany Project Start	•	A CO-mut-CO										
MINDRAN Turnul Restantion (Subject - Project Minutes			Antomatic									
MANOY BARANDA TANAN IMAN VO-25-2018			-terimon				•	Biseline Prish Date 12-36-2016	1102-02-01			
Persona City Persona harvas (Per			-tering to				•	◆ COP Revenue Service Data	8			
Statistical and an and a second se	1	A 10-01-00	A (14-14) (14						_			
Light Kall Versions					Í	Ì	Upht Pull Whicks					
	-	-	Y HIMIN									
Construction Phase	1	-									8	Contraction Phase
Construction Inspect and Costs	11.	A 11-0-0-10	10-1-0-10		Í			T			8	Continuation Support a
Construction UNITY Contract #1. MOS & Ports CN-1260	1	A 11-14-14	A Happen A									
Construction Ubliefy Contract #9 . UMS CN-1261	1	United to A	NI CONSTRUCTION		-							
Construction Turnels Churchaile	2	A However	14-41	8	Construction Tanket	dia OM1252						
Construction bits P-1/266 AYCs		A Manual A	12117		I		Construction 5 8 P-1266 ATCS	S P-1256 ATCS				
CONSTITUTED BY PUDDOR RANGE	I	A VILLEY A	12-mm-11	ł	t	Construction 5	STS PLOCOX Padio					
Construction On 1 100	Bag .	A Sharefully	57 AUG	ł	Ť	Í	Construction C	1300				
SUPLY A MINES AND AMPRATICALS	H	A Short A			Ī	Î	CK-1303 Miles					
Cummerature Units Internue P. A BIN	1	Il compile	IIIII	Î	Ì	Ī	Comtraction Units Station Pv1253	G Darbon P-1253				
Commission UPW Netwines P. 9 2066	1	Numeral A					Combuction C/S Station P-12/4P	Staten P-1254R				
Constitution VIM Nation P7 (M	-	A COMPANY			Ì	Í	Combaction YIM Station Pri255	M Station (N1265				
Constantion 5 YS P1996	1	OF June 1 A	thurse of	l	Î		Construction 515 P-1266	S Pri266				
Propert Mart VD		11-44.01	and the second				Î	speet Dawri Up				
Unallocated Contropency	2	-		ł	t	T	Ī	allocated Confrom	<u></u>			
				SFMTA (Central Subway Project Master Project Schedula Summary Schedula - December 2021	SFMTA Central Subway Project Master Project Schedule mmary Schedule - December 20	ject r 2021			Raquin	Required Revenue Service Date: 26-Dec-18 Date Date: 25-Dec-21	os Datu: 26-Deo 1-Deo-21	÷
		ļ		-								

CTS Headhouse art installation

# **Contracts & Construction**

# **Construction Contracts In Progress**

### Contract 1300: Combined Work Packages 1253, 1254, 1255, 1256

- Contractor:
  - Tutor Perini Corporation
- Amount: \$1,144.65 million
- Contract Status: 96.96% completed construction

## **Contracts Completed**

Contract 1250: Moscone Station and Portal Utilities Relocation Contract 1251: Union Square/Market Street Station Utility Relocation Contract 1277: Pagoda Theater Site Demolition (Funded separately from the CS Project budget) Contract 1252: Central Subway Tunneling

Contract SBE Participation (Updated Quarterly) See Appendix E



# **Stations, Surface, Track and Systems**

### Contract 1300 Contractor: Tutor-Perini Corporation

## **Description of Work**

The Contract 1300 scope is to construct the Central Subway's three subway stations, one surface station, construct the 2,000 feet of surface track, and install track and operating systems throughout the new alignment. The separate station and systems work packages are presented in the following pages.

Work includes station finishes, AC and DC substations, elevators, escalators, lighting, emergency ventilation fans, HVAC fire alarm/ suppression/ protection, Cutter Soil Mixing, secant pile bottom up and Sequential Excavation Method construction, settlement monitoring, building protection, connecting to and modifying the BART Powell Street Station, PA, CCTV, signage, installation of fare collection equipment and station start-up and commissioning.

Contract D	Details		
Contract Awarded:	May 21, 2013	Budget/Expe	nditures⊾
Notice to Proceed:	June 17, 2013	Current Budget	\$1,130,545,999
Substantial Completion:	Spring 2021	Other Project Offset	\$12,483,280
Contract Award Value:	\$839,676,400	Credits	
Modifications to Date (\$):	\$304,970,114	Expenditures to Date	\$1,137,947,214
Modifications to Date (Days):	1,052		
Current Contract Value:	\$1,144,646,514		

# 1300 Summary Schedule

ctivity Name	20	13			2	014			2	)15			2	16			20	17			20	18			2	019
	2	Q3	Q4	Q1	Q2	Q3	Q4	Q1	Q2	Q3	Q4	Q1	Q2	Q3	Q4	Q1	Q2	Q3	Q4	Q1	Q2	Q3	Q4	Q1	Q2	Q
CENTRAL SUBWAY PROJECT																										
Construction Phase																										
Construction CN-1300																										
CN-1300 Milestone	(		' 		 	1	, ,			(															(	Ć
Construction UMS Station P-1253																										
Construction CTS Station P-1254R																	 							l	i 	
Construction YBM Station P-1255																										ļ
Construction STS P-1256			i 1				i 				i 			i							; 				i	

# **Chinatown Station**

### Contract 1300 - Work Package 1254R

### **Description of Work**

This Work Package is to construct one subway station. Includes station finishes, AC and DC Traction Power substations elevators, escalators, lighting, emergency ventilation fans, HVAC fire alarm/ suppression/ protection, slurry wall top-down construction, settlement monitoring, building protection, PA, CCTV, signage, installation of fare collection equipment and station start-up and commissioning.

### **Current Work Status**

- Continued testing Elevators 1, 2, 3, and 4
- Continued testing Escalators 1, 2, 3, 4, 5, and 6
- Continued Security System Testing
- Continued Testing Fire Alarm System components
- Continued train testing at Crossover Cavern and Train Platform
- Main Electrical room switchgear water damaged. NCN letter transmitted to Contractor. Repairs to electrical equipment performed by Contractor. Contractor provided repair documentation for review
- Cubic completed installing faregates at Concourse level
- Continue installing Metal Art Panels at Upper Mezz level South Wall and Concourse level North Wall
- Continue mitigating water leaks at Station Headhouse
- Completed installing receptacles at Escalator pits
- Completed installing seismic bracing for Traction Power conduits at Underplatform level
- Contractor continued closing out internal



punch list items

- Continue plaza parapet construction in preparation for plaza glass artwork
- Continued installing GFRC panels at Surface/Plaza level
- PG&E crew completed maintenance work at electrical vaults to address station water intrusion
- Continued street work (minor), ongoing monitoring and surveying

## Work Expected Next Month

- Complete testing Elevators 1, 2, 3 and 4
- Complete testing Escalators 1, 2, 3, 4, 5 and 6
- Cubic to install ticket vending machines
- Complete installation of Metal Art Panels at Upper Mezz Level South Wall and Concourse Level North Wall
- Continue mitigating water leaks at Station Headhouse
- Contractor continue closing out internal punch list items
- Complete Security System Testing
- Complete Access Control System Testing

## Contract 1300 - Work Package 1254R


- Complete Fire Alarm System Testing
- Complete HVAC System Testing
- Continue cavern grouting to embed waterproof membrane
- Complete installing GFRC panels at Surface/Plaza level
- Continue street work (minor), ongoing monitoring and surveying

### Three Month Look Ahead

- Abandon dewatering wells on Stockton
   Street
- Install street traffic signal pole, pullboxes, and control box at intersection of Stockton/ Washington
- Complete cavern grouting to embed waterproof membrane
- Complete safety certification checklist field items
- Obtain SFDBI final sign offs
- Obtain SFFD final sing offs
- Obtain Cal OSHA certifications



### **Station Construction Progress Section**



### Chinatown Station Construction Status - Continued

Contract I	Details	Budget/Expe	nditures ⊾
Contract Awarded:	May 21, 2013	Current Budget	\$392,247,198
Notice to Proceed:	June 17, 2013	Other Project Offset Credits	\$9,435,183
Substantial Completion:	Spring 2021	Credits	
Contract Award Value:	\$247,567,810	Expenditures to Date	\$389,307,749
Modifications to Date (\$):	\$157,529,850		
Modifications to Date (Days):	1,052		
Current Contract Value:	\$405,097,660		

## CTS Three Month Schedule

D N	Adivity Name	2021			2022		
		Dec	Jan	Feb	Mar	Apr	May
ENTRAL SUBW	AY PROJECT						
Construction Ph	ase					1	
Construction CN-130	0						
Construction CTS Sta							
Site Work / Utility Re	location	-	<b>.</b>				
Demolition							
Mechanical							
No 13-Location						3	
CTS.23.88.512	CTS_UP 04 - Etterg Fan Rm: Instal) - Tunnel Ventilation Fans (3 each)						
CT8.26.05.565	CTS_LM 13 - Elevator Closet: Instal - Elevator Controller		122				
CT8.23.74.232	CTS_Roof - HVAC Area: FormiPounCure - Concrete Pad for Condenser ( HR-1 & HR						
CT8.23.05.140	CTS_UM Perform: HVAC: Test & Balance Upper Mezz Level	C 4	•			5	
Mico Metal		-	1				
Electrical						3	
Architectual Finishe			1 ×				
No 13-Location							
CT8.08.11.554	CTS_PL 17 - Contidor - Instal - Double Door & Hardware (PL-17B)	-	1				
CT8.10.14.155	CT8_MZ 02 - Install - Signage	_					
CT8.05.50.532	CTS_CN 02 - Station Agent Booth: Install - Red Metal Cladding	-	1				
CTS.12.10.100	CT8_CN Instal: Art - Powder Coated Steel Panels - Concourse Ticketing Hall					2	
CTS.12.10.110	CTS_UM Install: Art - Powder Coated Steel Panels - Upper Mezzanine Landing						
CTS.12.10.140	CT8_CN Instal: Art - Mosaic Panel Wal Art - Cross Cut Cavem End Wal		-				
CTS.12.10.170	CTS_Provide Structure As-Built Measurements - Platform						
CT8.12.10.180	CT3_UM Provide Structure As-Built Measurements -Upper Mezz						
CTS.12.10.045	CTS_CN Provide Structure As-Built Measurements - Concourse		11 11 11 11		and the second s	5	
GT8.12.10.200	CTS_Provide Structure As-Built Measurements - Entrance Roof Level						
GTS.12.10.190	CTS_Provide Structure As-Built Measurements - Surface Level		-				
CT8.12.10.150	CTS_Instal: Art - Composite Panel Wai Art - Above Stockton St Entrance						
CTS.12.10.160	CTS_Instal: Art - Composite Glass Panel Wal Art - South Platform						
CTS.12.10.120	CTS_Instal: Art - Composite Panel Wal Art - Above Washington St Entrance	Same and		Colder renter			
CT9.12.10.130	CTS_Instal: Art - Composite Glass Panel Wall Art - North Platform						
CT8.01.64.230	CTS_CN Instal: Owner Fumished Historical Display Cases					5	
CT8.01.64.235	CTS_CN Vendor Install:Owner Furnished Fare Gates						
CT3.01.64.240	CTS_CN Vendor Instal: Owner Furnished Ticket Vending Machines		-			2	
Conveyances.							
HeadHouse							
CT8.14.31.505	Startup & Inspect Escalators 384 (Concourse to Upper Mezz)					3	
Cross Cut Cavern							
CT3.14.24.285	CT0-PL 05: Startup & Test Elevators 182					8	
CT3.14.24.295	CT3-PL 05:inspections - Elevators 182		1				

Schedule: Contract 1300 December 2021 Update 18

# **Union Square/Market Street Station**


### Contract 1300 Work Package1253

# **Description of Work**

This Work Package is to construct one subway station and perform related street work. Includes station finishes, AC and DC traction power, substations elevators, escalators, lighting, emergency ventilation fans, HVAC fire alarm/ suppression/ protection, slurry wall topdown construction, settlement monitoring, building protection, PA, CCTV, signage, installation of fare collection equipment and station start-up and commissioning. This work package also involves reconstruction Street work which includes Geary St, O'Farrell St, Ellis Street and Stockton street from Post Street to the intersection of 4<sup>th</sup> / Ellis St / Market St.

## **Current Status This Month**

- Begin water proofing of scallop walls at Platform level
- Begin installing door sweeps at Mezzanine level
- Begin connection and software installation to EOP panel
- Continued cleaning Escalator 1, 2, 3, 4,5, and 6
- Continued working on area of refuge at Platform level
- Continued installing blue light fixtures on Concourse level
- Continued preparation for state inspection
   of Elevator 4
- Continued installing reinforcements for unscheduled opening at Mezzanine level
- Continued installation of fare gates
- Continued general cleaning as required



### Work Expected Next Month

- Continue water proofing of scallop walls
   on Platform level
- Begin installation of handrail at ADA ramp on UMS plaza level
- Complete cleaning of emergency exit hatch on O'Farrell Street
- Perform internal inspection for elevator 1 &2
- Continue installing reinforcements for unscheduled openings at Mezzanine level
- Continue installation of fare gates
- Complete area of refuge work related to 30"x30" required opening
- Begin installation of antennas for service providers

## Three Month Look Ahead

Completion of the following:

- Installation of TVM and fare gates
- Cleaning the station
- Waterproofing of scallop walls

# **Union Square/Market Street Station**

### Contract 1300 Work Package1253

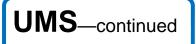
- Revising FSD layout at Platform level
- Installation of lights at Sector 6
- Installation of additional lights at Elevator 1 & 2 landing on Concourse level
- Revising drain layout at Stair 4 on Platform Strut level

Continued construction / begin installation and testing of the following:

- Overhead plumbing, fire protection piping and overhead fixture and electrical
- Access controls
- HVAC and EV Startup and Testing
- Power and Lighting Startup and Testing
- Fire Alarm /PA / Security System Startup and Testing




UMS light art across length of the Concourse Level



## Station Excavation and Construction Progress Section

North		500
A STATE OF A STATE	Geary St.	
		an or a second
A Sugar 1	North Concourse	-20'-0" -
	North	-40'-0" -
為大和常	North Headwall	-60'-0" - "Build
En Barry	A CHARTER AND CONFERENCE TO	A PARTY AND A
	Y WE AR THE COMPANY	A Company of
Contract of the	and the second	CALL STREET



## Union Square Market Street Station Construction - Continued

Contract Details					
Contract Awarded:	May 21, 2013				
Notice to Proceed:	June 17, 2013				
Substantial Completion:	Spring 2021				
Contract Award Value:	\$294,030,590				
Modifications to Date (\$):	\$20,744,337				
Modifications to Date (Days):	1,052				
Current Contract Value:	\$314,774,927				

Current Budget Expenditures to Date \$314,030,590 \$312,081,194

## **UMS Three Month Schedule**

ty io	Activity Name	2021			2622	-	
		Dec	Jan	Feb	Mat	Apr	May
CENTRAL SUB	WAY PROJECT	1					
Construction Ph	nase						
Construction CN-13	00						
Construction UNES &	tation P-1253	1.00					
Administrative / Mil	lectones						
Engineering & Proc	urement						
All Locations							
U1.14.24.340	UM3_OP-02 Manufacture & Deliver Elevator at Powell		÷				
U1.14.24.360	Review Approve Elevator 100% Final Design Submittals SP-29						
Masonry	The second se						
Mechanical							
Electrical			10.00				
Union Square Stat	don	_					
Station Platform F	octprint (Between Headwalls)						
UM3.08.85.0190	UMS_CN_Instal Cable Tray For Artwork Power & Control - Sector 4						
UM3.08.85.0140	UMS_CN_Pull Wire From Enclosure Box to Artwork Fixture - Sector 3	0				1	
UM8.09.53.0460	UMS_CN - Concourse: Install Artwork Power & Control Enclosures Sector 3						
UM8.09.53.0470	UMS_CN - Concourse: Install Artwork Power & Control Enclosures Sector 4						
UMS.27.30.0100	UMS_PL_Install: Comm: Telephone System Platform Level		100			i	
UM8.27.51.0320	UMS_PSL_Comm: SSFD & Emerg Phone System Wire Pulis - Platform Strut Level	1					
UM8.27.51.0330	UMS_PSL_Comm: SSFD & Emerg Phone System Terminations - Platform Strut Leve	1				1	
UM3.09.53.0490	UMS_CN - Concourse: Pull Wire - Artwork Power & Control Enclosures to Fixtures Se	1	<b>—</b>				
UM8.09.53.0500	UMS_CN - Concourse: Pull Wire - Artwork Power & Control Enclosures To Futures 3	4	<b>—</b>			3	
UMS.08.85.0210	UMS_CN_Full Wire From Enclosure Box to Artwork Fixture - Sector 4		1				
UM8.09.53.0480	UMS_CN - Concourse: Install Artwork Power & Control Enclosures Sector 5	-	-				
UM8.09.53.0510	UMS_CN - Concourse: Puil Wire - Artwork Power & Control EnclosuresTo Fixtures Se						
UM8.27.30.0090	UMS_MZ_Instalt. Comm: Telephone System Equipment Mezzanine Level						
South Consource	- Stookton St		1.				
North Consource -	Stockton St						
Electrical - Transpo	artation	<u> </u>					
Arohiteotual Finish	oc.						
All Locations							
Union Square Gar	age	-					
Station Platform F	ootprint (Between Headwalls)	_					
South Entrance (E	ilic)						
South Consource	- Slookton St						
UM0.01.64.0235	UMS_Vendor Install:Owner Fumished Ticket Vending Machines South Concourse						
UM8.01.64.0245	UMS_Vendor Install:Owner Fumished Fare Gates South Concourse						
North Consource -	Stockton St					1	
UM8.01.64.0255	UMS_Vendor Install Owner Furnished Ticket Vending Machines North Concourse						

# **Yerba Buena/Moscone Station**

### Contract 1300 - Work Package 1255

# **Description of Work**

This Work Package is to construct one subway station. Includes station finishes, AC and DC Traction Power substations elevators, escalators, lighting, emergency ventilation fans, HVAC fire alarm/ suppression/ protection, slurry wall top-down construction, settlement monitoring, building protection, PA, CCTV, signage, installation of fare collection equipment and station start-up and commissioning.

## **Current Status**

- Completed punch list work for Elevator 1,2,3 and 4 for construction and functionality testing
- Started installing emergency (ET) blue light phones at all levels

## Work Expected Next Month

- Complete installing signage
- Complete Station Agent Booth interior finish
- Install the remaining 1 VTM at Concourse level
- Complete Traction Power Gear Testing
- Complete Traction Power SCADA Testing
- Complete Deluge Spray Pattern demonstration with SFFD
- Complete terminating wire for blue light emergency phones
- Complete Daiken Testing of reworked systems
- Complete room pressure tests
- Complete Elevator and Escalator functionality tests
- Complete metal cladding installation at Escalator 1, 2 and 3
- Complete installing emergency phones at all levels



## Three Month Look Ahead

- Complete installing archeological display at Concourse level
- Complete installation of sculpture at Surface level
- Complete interior finishes on Mezzanine level
- Complete Station Agent Booth interior finish
- Install the remaining 1 VTM at Concourse level
- Complete Traction Power Gear Testing
- Complete Traction Power SCADA Testing
- Complete Deluge Spray Pattern demonstration with SFFD
- Complete terminating wire for blue light emergency phones

# **Yerba Buena/Moscone Station**


### Contract 1300 - Work Package 1255

- Complete metal cladding installation at Escalator 1, 2 and 3
- Complete Heat Recovery Coils and Air Balance test
- Complete Daiken Testing of reworked systems
- Complete room pressure tests
- Complete Elevators and Escalators
   functionality tests
- Complete installing emergency phones at all levels



YBM Station Agent Booth with art installation

### **Station Excavation and Construction Progress Section**



## Yerba Buena Moscone Station Construction - Continued

Contract Details					
Contract Awarded:	May 21, 2013				
Notice to Proceed:	June 17, 2013				
Substantial Completion:	Spring 2021				
Contract Award Value:	\$158,089,000				
Modifications to Date (\$):	\$4,889,959				
Modifications to Date (Days):	1,052				
Current Contract Value:	\$162,978,959				

Budget/Expenditures 🔺						
Current Budget	\$173,089,000					
Other Project Offset Credits	\$415,331					
Expenditures to Date	\$160,846,478					

# YBM Three Month Schedule

γiO	Activity Name	2021		2022		22		
		Dec	Jan	Feb	Mar	Apr	May	
ENTRAL SUBW	AY PROJECT	-					_	
Construction Pha	ISP (					1		
Construction CN-1300								
Construction VEM Sta								
Conorete/Shotorete	and the second se					2		
HeadHouse								
YBM.31.23.555	Geo foam fil Headhouse Surface Level	-						
YBM.03.30.570	F/R/P Roof - Headhouse/ Vent Shaft Level Structure					1		
	storini (Between Headwalls)	·	5					
YBM.03.30.590	Metal Deck/ Railing Stair #3 from Platform to Concourse Level		-					
Electrical								
HeadHouse								
YBM.34.21.1225	YBM_IV 302 - Traction Power Rm: Energize DC TPSS Equipment					1		
No 13-Location			1.17					
YBM.34 22.0350	YBM_UP_Instal: Elect: Pull Negative Feeder Cable, Coll & Protect(Traction Power)							
Electrical - Transport	lation					1		
No 13-Location								
YBM.34.22.0330	YBM_IV 302 - Traction Power Rm: Pull - Traction Power Cables Pullbox 8-01 To PSC							
Conveyances		2						
HeadHouse						· · · · · · · · · · · · · · · · · · ·		
YBM.14.21.125	Startup & Test Elevators #1, 2					1		
YBM.14.21.155	Startup & Test Elevators #3, 4							
Startup & Testing			1 N			P		
HeadHouse		A						
Y.4.545	YBM- Building Systems Start-up & Testing	-				1		
No 13-Dicp						1		
HeadHouse			1.00					
YBM.21.12.375	YBM_MZ Install Fire Suppression System DSP & TSP Mains Mezzanine Headhouse	-				1		
YBM.07.81.100	Spray Applied Fireproofing (07 81 00)	-						
YBM.12.93.100	Install Site Furnishings- Bike Racks, Benches, Metal Seatings, Receptacies, Surface		1					
YBM.23.31.351	YBM_MZ_302 - Mech Rm:Startup & Test - HVAC:Exhaust Fan#1					1		
YBM.26.24.147	YBM_CN - Instal Sewage Ejection Pump Control Panel Headhouse Concourse					1		
YBM.08.44.150	Instal Skylight Glass (by others)	F				1		
YBM.12.93.120	Instal Bolards, Surface Level							
YBM.09.09.900	Architectural Punchist Work					1		

# Systems, Trackwork, & Surface Station

### Contract 1300 - Work Package 1256

## **Description of Work**

This Work Package is to construct one Surface Station. Includes light rail track and systems, track invert, track safety walkways; light rail track and systems constructed on the 2,000 foot surface for the alignment from the tunnel portal, south to the tie-in to the existing Muni T-Line at Fourth and King Streets; and the surface Fourth and Brannan Street (FBS) Station.

### **Current Status**

- Continued 4<sup>th</sup>/Brannan platform construction
- Continued streetlighting installation
- Continued surface signaling design and fabrication for 4th/King and Bluxome Crossover
- Continued trolley and light rail OCS installation on 4<sup>th</sup> Street
- Started traffic signaling mast arm installation on 4th Street
- Completed installing grounding for mini power centers in tunnels
- Continued cross-bonding installation for CTS crossover
- Continued OCS, track and miscellaneous punch list work
- Continued ATCS and radio system testing

## Work Expected Next Month

- Continue 4<sup>th</sup>/Brannan platform construction
- Continue streetlighting installation
- Continue surface signaling design and fabrication for 4th/King and Bluxome Crossover
- Continue OCS installation on surface
- Continue cross-bonding installation for CTS crossover
- Continue OCS, track and miscellaneous punch list work



 Continued ATCS and radio system testing

## Three Month Look Ahead

- Continue OCS support/wire installation
   on surface
- Continue 4<sup>th</sup>/Brannan platform construction
- Continue surface signaling work on 4<sup>th</sup> St.
- Continue traffic signal work on 4<sup>th</sup> St.
- Continue streetlighting installation
- Continue surface signaling fabrication and testing for 4th/King and Bluxome Crossover
- Continued OCS, track and miscellaneous punch list work

### Systems, Trackwork, & Surface Station Construction - Continued

Contract Details						
Contract Awarded:	May 21, 2013					
Notice to Proceed:	June 17, 2013					
Substantial Completion:	Spring 2021					
Contract Award Value:	\$139,989,000					
Modifications to Date (\$):	\$121,805,969					
Modifications to Date (Days):	1,052					
Current Contract Value:	\$261,794,969					

Budget/Expenditures				
Current Budget	\$242,642,502			
Other Project Offset Credits	\$2,632,766			
Expenditures to Date	\$275,711,793			

# Systems, Track and Surface Station Three Month Schedule

0	Activity Name	2021			2022	-	a
		Dec	Jan	Feb	Mar	Apr	May
ENTRAL SUBW	AY PROJECT						
onstruction Pha	ise					2	
Construction CN-1300							
Construction 878 P-12	258						
Conorete/Shotorete							
Tunnel Conorete							
Electrical			1. 1.				
Chinatown Station			-				
Union Square Statio	n						
Mossone Station	-						
Fourth/King Interseo	don						
ST8.34.42.1940	STS_instal: Surface Signaing - TS Case No.1 - 4th/King						
313.34.42.1880	STS_instal: Surface Signaling - Interlocking Signals & Poles 21/23 - 4th/King		-			8	
ST8.34.41.2120	STS_install; Traffic Signal Displays 4th Stifting						
Fourth Street							
818.34.41.1990	ST3_Demo(Salvage; Traffic Signals 4th St						
ST8.34.41.2000	STS_install; Traffic Signals 4th St		-				
ST8.34.41.2030	STS_Puil & Terminate Traffic Signal Wiring 4th St			-			
ST8.34.41.2040	STS_install; Traffic Signal Controllers 4th St					3	
ST8.34.23.2590	ST3_Instal: OCS System - Install OCS Trolley Wire in 4th St - Bluxome To Townsent	_	1				
878.34.23.2578	STS_instal: OCS System - Install OCS Trolley Wire in 4th St - Preelon To Brannan	-		The same			
ST8.34.23.2560	STS_instal: OCS System - Install OCS Trolley Wire in 4th St - Weish To FreeIon	-	1				
ST8.34.23.2550	STS_instal: OCS System - Install OCS Trolley Wire in 4th St - Bryant to Weish	-	-				
Fourth/Brannan Stat							
STS.26.05.3510	STS_instal: Lighting - 4th/Brannan Station		_				
ST8.01.64.100	STS_instal:Owner Next Bus Signs @ 4th/Brannon Station		-				
Harrison St							
Bryant St							
Brannan St							
HeadHouse		-					
Northbound Tunnel o							
Southbound Tunnel	or Traokway					3	
No 13-Location					-	0	1.
878.34.42.108	STS_Transportation: Surface Signaling System - Testing & Startup						
8T8 33 11 21 a12							
BT0 34.42.39D	STS_instal: Transportation: ATCS Central Equipment - Lennox OCC						
8T8.RE88.2	STS_Temporary Resource Activity For Transfer to V8.2 DO NOT DELETE						
STS.10.41.100	STS_Instal: Display Cases Between Windscreens			<u> </u>			
ST3 01 79 00 d	STS_Provide Training Courses						
8T8 34.42.400	STS_Instal: Transportation: ATCS Central Equipment - Transportation Mgmt Cente				-		

Schedule: Contract 1300 December 2021 Update 2

# **Program Components**

# **Community Outreach**

#### Outreach public information, events and presentations for December 2021 include:

- Conducted Central Subway tours for City elected UC Berkeley students, Chinatown Merchants United Association of San Francisco and other community organizations
- Ongoing outreach to merchants and residents by email and social media
- Produced quarterly construction update video and other multimedia content
- Responded to constituent complaints and questions
- Preparation and dissemination of construction notices

### **Outreach in Support of Mitigation and Monitoring**

- Team members participated in weekly teleconference meeting to address neighborhood concerns
- Weekly photo documentation of project work and editing
- Weekly construction update emails sent to list of approximately 700 residents and stakeholders

#### Media coverage

Central Subway Media Coverage						
Date	Title (with link to story)	Source	Reporter/ Writer			
11/4/2021	Central Subway Readies Fare Gates and Ticket Vending Machines	SFMTA	Enrique Aguilar			
11/26/2021	Bay Area transit FAQ: From the Central Sub- way to high-speed rail	San Francisco Chronicle	Ricardo Cano			
11/29/2021	Take a peak inside the new Chinatown Rose Pak Central Subway Station	San Francisco Business Times	LiPo Ching			
12/21/2021	Here's when S.F. Muni's Central Subway will open for service	San Francisco Chronicle	Ricardo Cano			
12/22/2021	2022 will be a big year for Muni: Central Sub- way and Van Ness bus route coming	San Francisco Examiner	Benjamin Schneider			
12/23/2021	Central Subway Revenue Service Update	SFMTA	Enrique Aguilar			

# Quality Assurance

Project Quality Assurance provides oversight of the implementation of the SFMTA Quality Assurance Program as it is applied to the Central Subway Project. Project Quality Assurance (QA) performs surveillances, audits and provides proactive feedback to the Project team. The team consists of designers, construction management staff, resident engineers, QA inspectors, the prime construction contractor, its quality control, subcontractors and suppliers.

### Stations and Systems Contract CN1300 Quality Assurance Monitoring Activities

Project Quality Assurance performs the following activities to ensure that the quality program complies with project quality requirements:

- QA observation of all work in progress for all work packages
- QA observations of QC inspection, testing and documentation by Smith Emery for all work packages
- QA observation of station construction at CTS, UMS, and YBM
- QA observation of STS invert and plinth concrete placement and track installation
- QA observation of STS rail preparation and installation
- QA review of TPC's Quality Control (QC) Daily Inspection Reports posted to project records CM13 which includes TPC's Specialty Subcontractor's QC checklists, associated documentation and Smith Emery inspection and testing reports provided by TPC's subcontractor that provides laboratory and inspection services – including special inspections required for the City of San Francisco's Department of Building Inspection (DBI) for all permitted work
- QA participation in definable feature of work preparatory and initial phase meetings as scheduled by the contractor's QC manager
- QA participation in Monthly Project Risk Mitigation, Safety and Security, and weekly Construction Management Board (CMB) meetings as scheduling constraints allow

### Document comment and review:

- QA staff reviews quality related submittals, other submittals and Requests for Information (RFIs) as needed and requested to support the RE's and CM administration of the Quality Assurance Program
- QA staff performs random checks of the Contractor's independent field inspection and testing laboratory reports and results as provided by the Contractor's testing laboratory

# Contractor Non Conformance Reports (CNCR) Status as indicated in the TPC QC CNCR Log:

During this period, two CNCRs were opened, three were dispositioned and four CNCR were closed.

- 603 CNCRS are currently posted to the CNCR Log
- 22 CNCRs are currently posted to the CNCR Log as OPEN

#### Notice of Non-compliance (NCN):

In the event, for whatever reason, that the Contractor neglects or refuses to generate a Contractor Non-Conformance Report, the Engineer may issue a Non-Compliance Notice to the Contractor for any detected non-compliance in the Work or portion thereof that has not been performed in accordance with the Contract Documents.

• Project QA has issued 57 NCNs

#### Audits:

- Previously, Project QA performed an audit of the Contractor's compliance with specified requirements for Project Coordination and Management Staff. The audit resulted in five findings and five Corrective Action Requests. These findings remain open
- During this period, Project QA initiated an audit of the Contractor's compliance with document control and quality records requirements for the period

### QA Issues:

- The Contractor is required to provide a Quality Control (QC) Daily Inspection Report. No reports were provided during this period.
- The Contactor is required to submit a revised Quality Control Program anytime there are changes to the program. In June, the Contractor was asked to submit a revised plan. The Contractor has not submitted a revision.
- The Contactor does not currently have the required number of QC staff. Four (4) full-time Assistant Contractor Quality Managers are required by Contract. Currently there are three vacancies
- The Contractor does not have a QC manager on the site at all times during construction as required by contract
- The Contractor continues to perform work in some instances prior to receipt of approved required submittals (including product information, coordination and shop drawings) and RFIs with or without knowledge of the Contractors QC or responsible production supervision. In doing so, the Contractor proceeds at risk

#### QA Concerns:

- The Contractor continues to furnish and install nonconforming OCS support brackets and hangers which do not meet certification and inspection requirements
- The contractor has furnished and installed nonconforming OCS poles without meeting prerequisite certification requirements. Project QA issued STS NCN 003. The Contractor has not responded to the NCN but has opened a CNCR; no corrective action or disposition has been proposed. Contractor has voided the CNCR stating the company was no longer in business. We have discovered the original assets were bought by a new company and documents may be recoverable. The Contractor has been notified.
- The Contractor continues to VOID CNCRs without demonstrating that the work meets Contract requirements
- The Contractor is not identifying all nonconforming work as required by contract

# **Quality Assurance - Continued**

- The Contractor continues to perform CNCR repairs prior to receiving approval of the proposed repair procedures
- The untimely identification and mitigation (SFMTA approval) of "last minute items" remains an ongoing challenge to all involved and often generates nonconforming work.
- Project schedule compression demands disrupting RE, design staff priorities, and work flows as mentioned above

#### **Program QA Practices Implemented:**

- Close-out of Corrective Action Requests: Close outs continued as required from Quality Assurance staff's audits, surveillances and PMOC quarterly reviews. The status is tracked in the Corrective Action Log that is available to the project team and the FTA PMOC
- Project QA continues to hold meetings with the Resident Engineers, Assistant Resident Engineers, and QA inspectors of all stations to review project quality assurance procedures and requirements and to discuss contractor quality control requirements

## **Risk Management**

A Risk Mitigation Management Meeting did not take place in December; however, the members will reconvene in January 2022 to review the top risk items in accordance with the risk summary sheet, which have been given a rating by the Committee of six and above. The Committee continues to discuss impacts of COVID to construction efficiency and impact to the schedule.

COVID related impacts to the project are continually being monitored and updated by the risk owner under risk #265. Currently, thirty-six (36) construction risks, two (2) revenue service risk and one (1) remaining requirement risk, are being tracked on the Project's Risk Register; in addition to, establishing strategies for mitigation and evaluating potential unforeseen issues or conditions.

The Committee continues to follow risks and statuses updated with the use of the risk mitigation status sheets, providing monthly updates by the Risk owner to demonstrate the assigned mitigation strategy is being implemented. The program has submitted to FTA and other funding partners with a revised Full Funding Grant Agreement (FFGA) which has adjusted the Revenue Service Date (RSD) and the Estimate at Completion (EAC).

Risk #	Risk Description			
267	Potential Water leaks at UMS Station	18		
265	COVID-19 directly impacts progress of the work resulting in increase costs and schedule delays.	14		
255	Water leaks at YBM station, including water in conduits	10		
266	Outstanding submittals and resubmissions related to safety and security certification requirement not being addressed.	9		
257	Systems Test Integration between components does not work; fails	8		
251	Physical activities missing (not defined) in the schedule / identify activities of undefined scope	8		
205	Prolong period of CMod's creates additional cost/causes bad blood between Resident Engineer and Contractor	8		
261	Internal Staffing Resource Issue	6		
253	Do not have adequate (subcontractor) resources defined to perform the work to meet schedule performance	6		
238	Quality Program is ineffective in processing the nonconformance items causing schedule impacts	6		

### **Top Risks**

# Program Safety & Security

On March 17, 2020, the Mayor and the City's Health Office issued a Public Health Order to "Shelter-In-Place" in response to the COVID-19 pandemic. The City's Health Office continues to adjust these restrictions with changing conditions including Delta and Omicron variants of COVID which requires the City to adjust guidelines for indoor activities. With changing COVID conditions, the City's Health Office has adjusted guidelines related to masking and distancing for indoor and outdoor activities along with booster vaccination shots for those eligible. Construction of the Central Subway project continues to progress, and Construction Management team continues to monitor impact of the COVID restrictions on project schedule.

The project continues to progress towards substantial completion and startup and testing. Train testing continues as the project move forward with startup and testing requirement. The Contractor reported no cases in December. The Central Subway internal staff, Construction Management and Project Management team members, reported four cases in December. The current cumulative number of staff that have undergone quarantine for the project is thirty-seven. All quarantined personnel have followed the appropriate procedures to return to work. The Contractor continues to follow the required protocol to maintain the safety of the work force. Safety and CM team continues to monitor these cases to ensure compliance with the Safety and Security protocols. CM team has added additional resources to monitor these cases along with others that are already identified with the project. The schedule team continues to monitor impacts to the project team continues to only have essential project staff on site to ensure safety of the staff and allow other staff to telecommute. With the surge of the Omicron variant of COVID, the City has allowed staff to telecommute through February 14, 2022, while evaluating the changing conditions as these dates may be extended.

The San Francisco Municipal Transportation Agency is committed to the highest practical level of safety and security standards and practices in the public transit industry. The Safety and Security Management Plan (SSMP) components are reported on below as appropriate including, Safety and Security Committee, the Fire Life Safety and Security Committee the Construction Conformance Verification and Documentation and Contractor Safety and Security.

#### Project Management/Construction Management (PMCM) Team

Safety bulletin boards have subjects covering the daily job briefings. Weekly safety meetings are held on a weekly basis so all staff has an opportunity to attend. In response to shelter-in place, we have transitioned the weekly in person safety meetings to interfacing online via the Microsoft teams app platform.

#### Safety Summary for the 1300 Stations Systems Track Construction Package

In the month of December, there was no recordable injury.

#### **Table 1300 Stations Construction Safety Record**

Table 1300 below summarizes the Month to Date and Project to Date for the Stations, Systems and Track Construction contractor and subcontractors. (The Contractor did not provide data for December 2021. We are currently showing the last data received from the Contractor.)

## Program Safety & Security - continued

#### Project Safety Record - Contract 1300

SAFETY GOALS

Through Month End September 2021

OSHA Recordable Accidents, <3.4 Lost Time Cases, <1.6

JOB TO DATE	Tutor	Subs	Total Project	Rate*
OSHA Recordable Accidents	39	8	47	1.09
Job Transfer or Restricted Duty Cases	0	0	0	0.00
Lost Time Cases	10	1	11	0.25
Total Project Incidents	49	9	58	1.34
Man Hours Worked Through M/E September 2021	4,173,958	4,480,983	8,654,940	

YEAR TO DATE (Month ,Day, Year to Month, Day, Year)	Tutor	Subs	Total Project	Rate*
OSHA Recordable Accidents	1	0	1	0.80
Job Transfer or Restricted Duty Cases	0	0	0	0.00
Lost Time Cases	0	0	0	0.00
Total Project Incidents	0	0	0	0.00
Man Hours Worked Through M/E September 2021	69,656	179,620	249,276	

\* Rate is calculated based on number of incidents divided by total number of man hours worked multiplied by 200,000 man hours. OSHA Recordable Accidents - 2008 Construction Industry Rate for Highway, Street, and Bridge Construction = 3.9

\*Classifications change at a later date due to additional information becoming available, thereby, changing the numbers on the chart. For example, what was once classified as an accident can become a first aid which leads it to no longer being recordable.

## **Technical Capacity**

The program has added staff to Construction Management and Safety team to monitor the new requirements related to COVID. Additionally, the Program continues to identify other staff for the construction management team. These staff are needed to provide support for the current construction activities and Start-Up and Testing activities. These additional staff will supplement the existing staff to properly support ongoing effort to complete the project.



STS Platform on 4th and Brannon

### Staffing

The Central Subway Staffing Table shows Planned and Actual full-time equivalent staff (FTEs) working on the Program by organizational function and responsibility.

	Oct-2	:021	Nov-2	2021	Dec-2	2021	
	Planned	Actual	Planned	Actual	Planned	Actual	
Project Management							
Program Management	6.60	4.75	6.60	4.75	6.60	4.75	
Quality Assurance	1.80	1.00	1.80	1.00	1.80	1.00	
Contract Administration	1.40	7.00	1.40	7.00	1.40	7.00	
Community Outreach	5.50	2.00	5.50	2.00	5.50	2.00	
Finance	2.00	0.00	2.00	0.00	2.00	0.00	
Project Controls	4.80	4.20	4.80	4.20	4.80	4.20	
Subtotal	22.10	18.95	22.10	18.95	22.10	18.95	
Construction Management							
CM - CN 1252	0.00	0.00	0.00	0.00	0.00	0.00	
CM - CN 1300	21.55	46.60	21.55	46.60	21.55	46.60	
Design Support - CN 1252	0.00	0.00	0.00	0.00	0.00	0.00	
Design Support - CN 1300	9.00	15.00	9.00	15.00	9.00	15.00	
Subtotal	30.55	61.60	30.55	61.60	30.55	61.60	
Start Up							
Start Up / Safety & Security	5.95	4.00	5.95	4.00	5.95	4.00	
Subtotal	5.95	4.00	5.95	4.00	5.95	4.00	
Total	58.60	84.55	58.60	84.55	58.60	84.55	

\*FTE counts may change at a later date due to additional information becoming available, thereby, changing the numbers on the chart.

## **Third-Party Agreements**

No activity in this reporting month.

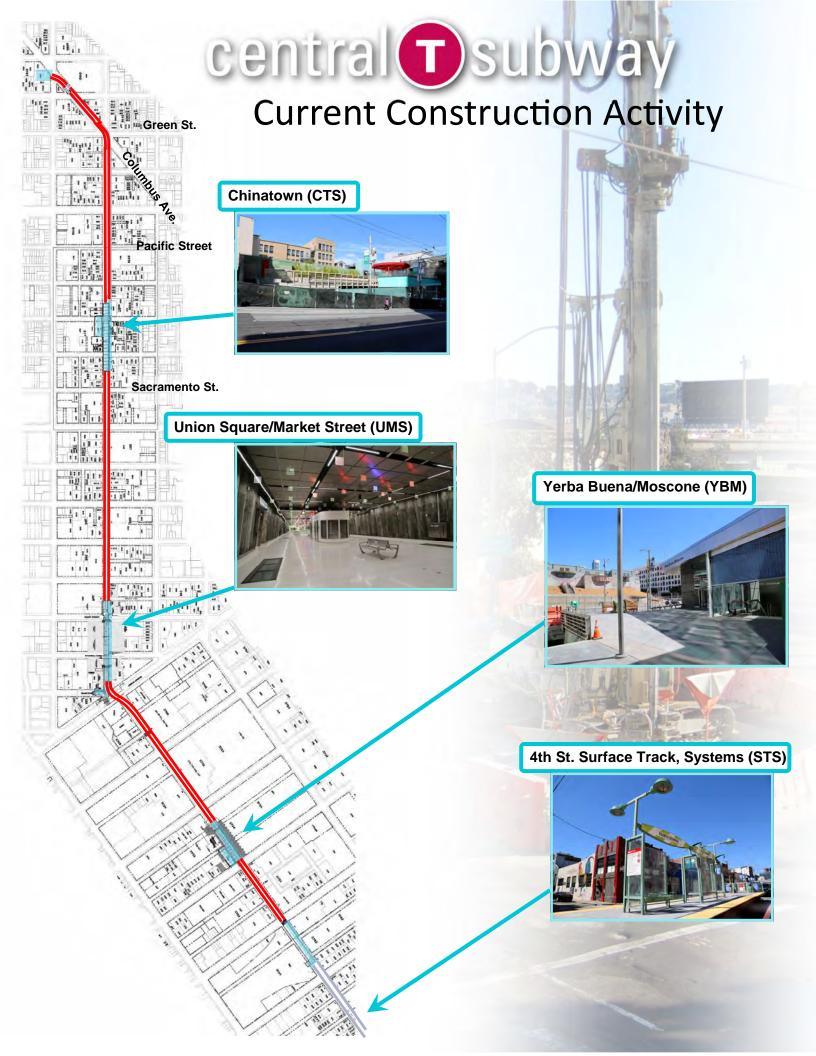
### **LRV Procurement**

SFMTA has initiated a new light rail vehicle procurement to acquire up to 260 vehicles over the next 15 years. The scope includes the design, manufacture, delivery and testing of up to 260 light rail vehicles together with associated services, spare parts, special tools, training and documentation. This includes an initial delivery of 24 cars, scheduled for delivery from 2017 - 2018 to supplement the fleet when the SFMTA's Third Street Phase 2 - Central Subway Project extension opens.

The delivery of 24 vehicles related to Central Subway has been completed.




View from STS Portal



# CTS



CTS ticket booths on Concourse Level



Cross Cavern in CTS Tunnel

## CTS




Art ceiling at CTS Plaza



View of CTS from Stockton and Washington

## UMS



UMS Platform Elevator and Signage



UMS Concourse Level connecting to Powell Station BART

# UMS



UMS Ticket Booth with light art



UMS Platform Elevator finishes

## YBM



YBM Ticket Agent Booth




YB Entrance with signage

# YBM



View of the surface plaza at YBM with glass art on display



YBM Concourse escalators

# STS




#### View from inside the tunnels




View of signage for STS Platform

# STS



View of the platform at 4th and Brannan



View of the portal entrance into the tunnel



Connecting people. Connecting communities.

## Appendix A

### **DETAIL COST REPORTS**

\*December 2021 Notice: The City continues to experience problems that were caused by error and inaccuracy from the transition from FAMIS to Financial System Project (FSP). An updated methodology has been implemented within the financial reporting that will provide more accurate figures for transactions occurring in fiscal year 2021.

#### 1. PROJECT COST

The revised Cost Estimate (CCE) for the Central Subway Project is \$1.877 billion in year of expenditure dollars (\$YOE). The project continues to work with our funding partners to address the current funding issues. Currently, the project estimates the Estimate at Completion (EAC) to be \$1.891 B or \$313M above the original budget of \$1.578B. These revised estimates have been shared with our board and funding partners.

Total net incurred costs for the project are \$1,877.16 million. The cost to date figure reflects expenditures through FAMIS 786 Report (\$1,869.44 million) plus the utilities joint trench Form B Reimbursement payment (\$12.51 million), invoices currently being processed (\$17.95 million) and estimates of outstanding pay requests credits of (\$22.72 million). The project has worked with Finance and Grants to secure and book all of the remaining funds to the program.

The current funding level to date has already been fully met which includes excess federal funds consisting of FTA 5309 Capital Investment Grant of \$23,121,562 appropriated in October 2021. The original total project budget of \$1.578 billion has already completed its original funding of the program in July 2020. The total revised project budget is currently \$1.900 billion, \$9 million above the original \$1.891 billion of the project budget due to extra funds received that will be included in contingency.

		<b>PP PERIOD</b>	PROG PYMT	
CONTRACT	PP NO	то	AMOUNT	CONTR
CS155.1*	70	6/30/2016	\$ 24,327.00	CS
CS155.1*	71	9/30/2016	\$ 65,000.00	CS
CS155.1*	72	12/30/2016	\$ 50,000.00	CS
CS155.1*	73	3/31/2017	\$ 35,282.00	CS
CS155.2	137	7/31/2021	\$ 228,114.08	CS
CS155.2	138	8/31/2021	\$ 170,940.95	CI
CS155.2*	139	9/30/2021	\$ 170,940.95	CI
CS155.2*	140	10/31/2021	\$ 170,940.95	CI
CS155.2*	141	11/30/2021	\$ 170,940.95	C
CS155.2*	142	12/31/2021	\$ 170,940.95	C
CS155.3	133	4/30/2021	\$ 154,906.32	C
CS155.3	134	5/31/2021	\$ 147,159.33	C
CS155.3	135	6/30/2021	\$ 171,927.30	C.
CS155.3	136	7/31/2021	\$ 161,199.87	C.
CS155.3*	137	8/31/2021	\$ 161,199.87	C.
CS155.3*	138	9/30/2021	\$ 161,199.87	C.

		PP PERIOD	PROG PYMT
CONTRACT	PP NO	то	AMOUNT
CS155.3*	137	8/31/2021	\$ 161,199.87
CS155.3*	138	9/30/2021	\$ 161,199.87
CS155.3*	139	10/31/2021	\$ 161,199.87
CS155.3*	140	11/30/2021	\$ 161,199.87
CS155.3*	141	12/31/2021	\$ 161,199.87
CN1300	96	10/31/2021	\$ 3,785,897.20
CN1300	97	11/30/2021	\$ 2,755,144.73
CN1300	98	12/31/2021	\$ 5,760,142.79
CS149	150	5/31/2021	\$ 1,022,809.58
CS149	151	6/30/2021	\$ 1,379,419.32
CS149	152	7/31/2021	\$ 1,024,980.35
CS149	153	8/31/2021	\$ 1,192,282.52
CS149*	154	9/30/2021	\$ 1,250,000.00
CS149*	155	10/31/2021	\$ 1,250,000.00
CS149*	156	11/30/2021	\$ 1,250,000.00
CS149*	157	12/31/2021	\$ 1,250,000.00
other accruals*		12/31/2021	\$ (29,380,178.31)

\* Estimated Amount

\$ (4,760,881.82)

#### 2. CONTINGENCY ALLOCATIONS AND USAGE

The Contingency Drawdown Curve is shown in Report 7.3. Follows by Report 7.4 Contingency Management Trend Report with the Remaining Contingency after Approved Changes Deducted contingency items in column "i".

In this reporting period, CN1300 Station did not process any contract modifications. Refer to Report 7.5 for approved contract modifications and potential changes.

#### 3. BUDGET TRANSFERS

No budget transfers in this reporting period.

#### 4. <u>FORM B</u>

The Utilities Joint Trench Form B Details is listed in the Table A2 below. Total utilities joint trench Form B Reimbursement payment to three construction contracts is \$12.51 million.

TABLE A2: UTILITIES JOINT TRENCH FORM B DETAILS	[A] Mar 2015 BUDGET	[B] EXPENDED TO DATE	Associated Cost Account
1.3.491.07.040.02 - FORM B - CN1250			1.3.081.07.040.02 - 1UTL:SITEWORK:
UTILITY REIMBURSEMENT	(2,275,419)	2,463,325	UTILITIES & RELOC
1.3.491.08.040.02 - FORM B - CN1251			1.3.082.08.040.02 -
UTILITY REIMBURSEMENT	(7,618,412)	3,608,217	2UTL:SITEWORK:UTILITIES&RELOCATE
1.3.491.02.040.02 - FORM B - CN1252			1.3.083.02.040.02 - TUNN:Sitework:Utilities &
UTILITY REIMBURSEMENT	(254,050)	3,975,656	Relocate
1.3.491.04.040.02 - FORM B - CTS: CN1300			1.3.085.04.040.02 - CTS.1254: SITE
UTILITY REIMBURSEMENT	(451,703)	443,046	UTILITIES, UTILITY RELOCA
1.3.491.09.040.02 - FORM B - STS: CN1300			
UTILITY REIMBURSEMENT	(1,000,000)	1,053,691	
1.3.491.03.040.02 - FORM B - UMS:			1.3.084.03.040.02 - UMS.1253: SITE
CN1300 UTILITY REIMBURSEMENT	(528,370)	467,600	UTILITIES, UTILITY RELOCA
1.3.491.05.040.02 - FORM B - YBM:			1.3.086.05.040.02 - YBM.1255: SITE
CN1300 UTILITY REIMBURSEMENT	(100,000)	495,879	UTILITIES, UTILITY RELOCA
TOTAL	(12,227,954)	12,507,414	

#### 5. EARNED VALUE (EV) ANALYSIS

In December 2021 Report, the Preliminary Earned Value Analysis reports is based on the SFMTA December Schedule Update. The Planned Value, Earned Value, Actual Cost, Percent Complete and resulting indexes as follows:

#### **Preliminary December Earned Value**

Overall Budgeted Cost:	\$1,900,275,322
Planned Value:	\$1,593,491,019
Earned Value:	\$1,503,432,135
Actual Cost:	\$1,877,155,472
Schedule Performance Index (SPI):	0.94
Cost Performance Index (CPI):	0.80
Percent Complete:	94.4%

				SFM	SFMTA, EV Chart					
				DECEMBE	DECEMBER 31, 2021 Update	ate				
Activity ID	Activity Name	Start	Finish	Performance % Complete	Budgeted Total Cost	Planned Value Cost (PV)	Eamed Value Cost (EV)	Actual Total Cost (AC)	<u>8</u>	SPI
CENTRAL SUBWAY PROJECT	IAY PROJECT	03-Jun-03.A	15-Aug-24	94.35%	\$1,900,275,321.85	\$1,593,491,018.89	\$1,503,432,134.93	\$1,877,155,471.99	0.80	0.94
Preliminary Engineering Phase	neering Phase	03-Jun-03 A	07-Jan-10 A	100%	\$46,542,061.34	\$46,542,061.02	\$46,542,061.02	\$46,542,060.53	1.00	1.00
Final Design		08-Jan-10 A	17-Jun-13 A	100%	\$115,075,987.10	\$115,075,987.06	\$115,075,987.06	\$114,034,067.22	1.01	1.00
Light Rail Vehicles	S	15-Apr-13 A	21-Jun-22	8.25%	\$12,000,000.00	\$26,385,653.00	\$2,177,131.58	\$11,929,246.72	0.18	0.08
Real Estate		01-Aug-08 A	15-May-15 A	100%	\$32,140,417.71	\$37,405,895.00	\$37,405,895.00	\$30,612,838.53	1.22	1.00
Construction Phase	ISe	03-Jan-10 A	05-Jul-24	95.85%	\$1,670,593,426.70	\$1,358,561,966.32	\$1,302,231,060.27	\$1,674,037,258.99	0.78	0.96
Construction Support and Costs	prt and Costs	03-Jan-10 A	05-Jul-24	100.06%	\$259,589,090.00	\$199,862,849.06	\$199,979,685.74	\$259,101,381.22	0.77	1.00
Construction Utility (	Construction Utility Contract #1- MOS & Portal CN-1250	04-Jan-10 A	23-May-11 A	100%	\$11,968,150.00	\$11,968,150.00	\$11,968,150.00	\$11,968,150.00	1.00	1.00
Construction Utility (	Construction Utility Contract #2 - UMS CN-1251	12-Jan-11 A	15-Oct-12A	100%	\$20,669,081.47	\$20,794,582.00	\$20,794,582.00	\$20,669,081.47	1.01	1.00
Construction Tunnels CN-1252	els CN-1252	08-Jun-11 A	27-Dec-21	93.05%	\$233,511,253.03	\$251,069,047.23	\$233,608,974.28	\$233,511,253.34	1.00	0.93
Construction STS P-1256 ATCS	P-1256ATCS	20-May-14 A	07-Jul-22	53.87%	\$18,036,709.00	\$18,036,709.00	\$9,715,504.32	\$10,808,080.96	06.0	0.54
Construction STS P-XXXX Radio	P-XXXX Radio	27-Aug-19 A	15-Apr-22	0.8%	\$4,809,852.50	\$4,841,950.49	\$38,735.60	\$32,098.00	1.21	0.01
Construction CN-1300	300	03-Jun-13 A	07-Jul-22	96.96%	\$1,122,009,290.70	\$851,988,678.54	\$826,125,428.31	\$1,137,947,214.00	0.73	0.97
Unallocated Contingency	ingency	27-Dec-21	08-Sep-22	%0	\$23,923,429.00	\$9,519,456.49	\$0.00	\$0.00	0.00	0.00
Project Management	nent	09-Sep-22	15-Aug-24	%0	\$0.00	\$0.00	\$0.00	\$0.00	00.00	0.00

#### Earned Value Analysis and Definitions

**SPI** is a measure of schedule efficiency on a project. It is the ratio of earned value (EV) to planned value (PV). A SPI equal to or greater than one indicates more work was completed than planned and a value of less than one indicates less work was completed than planned. A value of less than 0.9 is unfavorable.

**CPI** is a measure of cost efficiency on a project. It is the ratio of earned value (EV) to actual cost value (AC). A CPI equal to or greater than one indicates a cost under run and a value of less than one indicates a cost overrun. A value of less than 0.9 is unfavorable.

Cost Element Group	Planned Value (Primavera)	Earned Value (Primavera)	Actual Cost (SFMTA Cost Accounting (SAP)
Prelim. Engineering	Expenditure Plan Level of Effort (LOE)	Equals to Planned Value (LOE)	Time Keeping; Vendor Accruals and Invoices
		Equals to Planned Value (LOE)	Time Keeping; Vendor Accruals and Invoices
Planned Delivery Date		Actual Delivery Date	Time Keeping; Vendor Accruals and Invoices
Real Estate	Expenditure Plan Level of Effort (LOE)	Equals to Planned Value (LOE)	Time Keeping; Vendor/ Material Accruals and Invoices
Construction	Schedule of Work	% Complete* x Budget at Completion (BAC)	Vendor Accruals and Invoices
Sub-Total	Performance Measurement Baseline (PMB)	Total Earned Value	Total Actual Cost
Below the Line	+ Contingency		
Total	Approved Budget		

The following earning rules are established for each of the phase:

#### 6. FUNDING SUMMARY

The Funding Available Table below shows the total awarded funds to date vs. the total committed funds from the Project's funding sources.

Funding Availa	ible Table	
	Fund	ing
	Committed Funding Sources	Total Awarded Funds to Date
Federal		
Sect. 5309-NS	\$942,200	\$965,321
Sect. 5307-OBAG	\$15,980	\$15,980
CMAQ	\$41,025	\$41,025
Federal Subtotal	\$999,205	\$1,022,326
State		
TCRP	\$14,000	\$14,000
State RIP	\$12,498	\$12,498
Prop. 1B (I-Bond) PTIMSE	\$308,601	\$312,236
Prop. 1A (HSR-Bond)	\$61,308	\$61,308
State Subtotal	\$396,407	\$400,042
Local		
LCTOP	\$4,000	\$4,000
Operating	\$4,970	\$311,424
MTA	\$0	\$475
Prop. B Pop Baseline	\$26,985	\$20,125
Prop. K	\$143,542	\$138,692
TSF Transit	\$3,191	\$3,191
Local Subtotal	\$182,688	\$477,907
CPT 544 Total	\$1,578,300	\$1,900,275

#### 7. LIST OF COST REPORTS

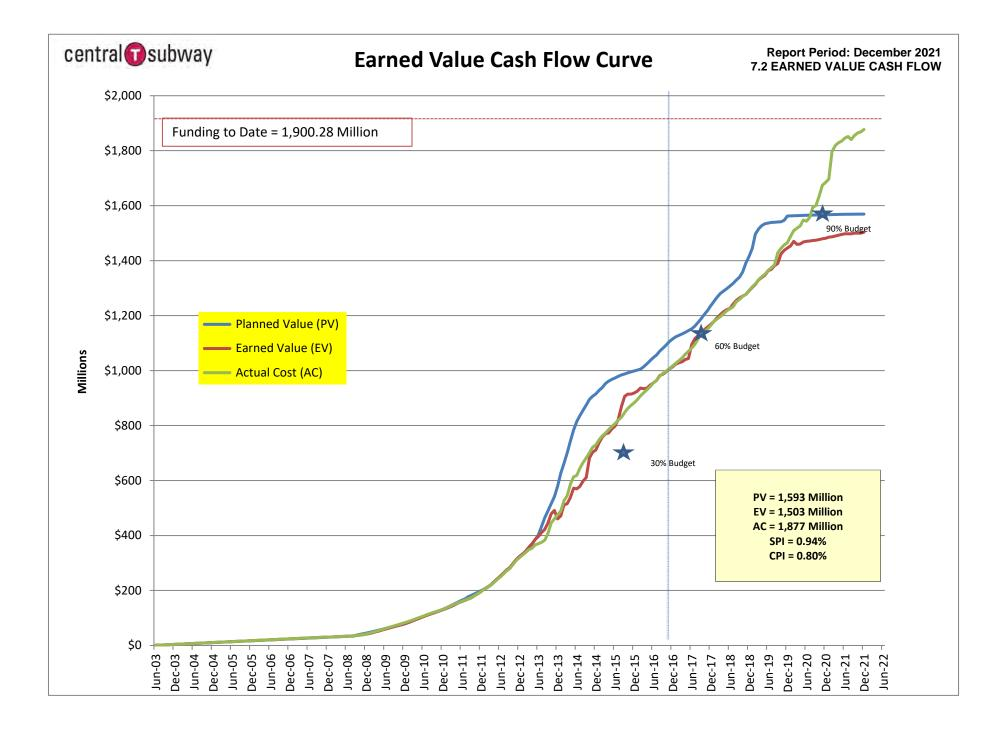
- 7.1 Program Project Budget
- 7.2 Earned Value Cash Flow
- 7.3 Contingency Drawdown Curve
- 7.4 Summary Contingency Management Trend Report
- 7.5 Detail Contingency Usage Report
- 7.6 Budget Revisions: Report sorted by Construction Packages & Soft Costs
- 7.7 Project Budget & Expenditure Report: Sorted by SCC Summary
- 7.8 Budget & Expenditure Report: Sorted by SCC Details
- 7.9 Detail Monthly Expenditure Report: grouped by Project Phase
- 7.10 Cost Report Notes

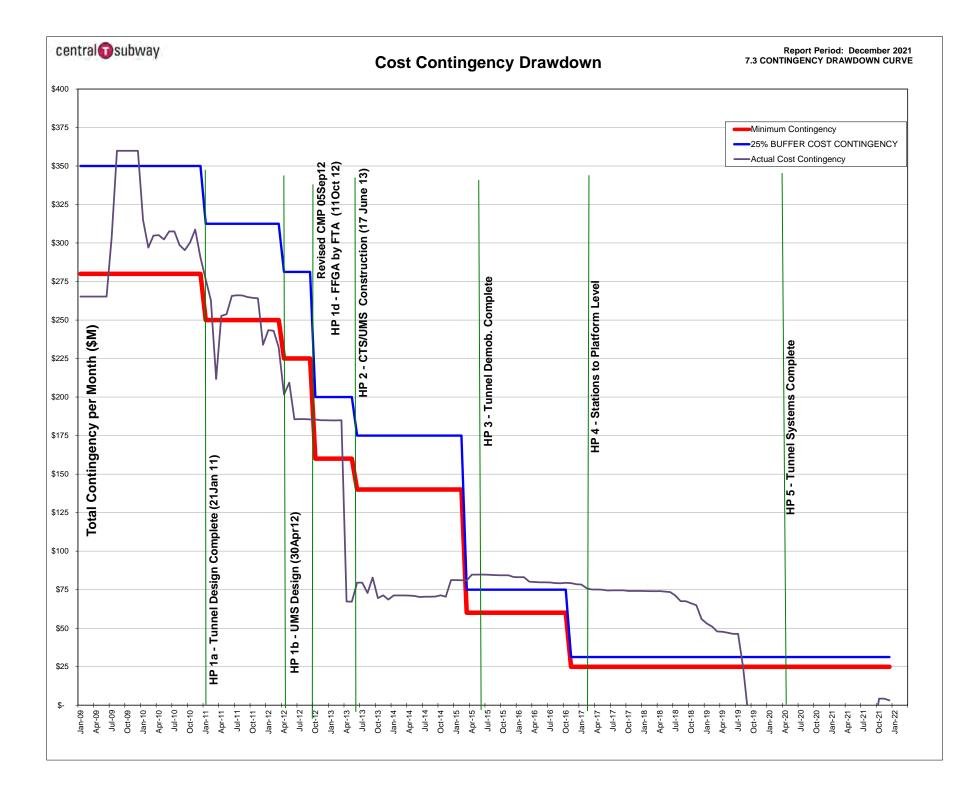
### central o subway

#### Connecting people. Connecting communities.

#### A. Central Subway Project

	Project	Name	Amount	РМ	Funding Source	Reporting	Cost Repo Notes
1	CPT544	Central Subway Project	\$1,601,008,106	J. Funghi	62% Fed, 30% State, 8% Local	yes	1
		Total:	\$1,601,008,106		· ·		
. 1	Related SF	MTA Capital Improvement Projects					
	Project	Name	Amount	РМ	Funding Source	Reporting	
2	CPT690	TBM Retrieval Shaft Relocation	\$9,700,000	Funghi/Magary	MTA Operating Funds	no	2
3	CPT718	Chinatown Metro Plaza	\$6,980,000	J. Funghi	Transbay Redevelopment	no	3
ļ	CPT665	Central Subway Project - Goodwill	\$2,367,750	K. Magary	I-Bond Interest	no	4
5	CPT705	MOH - Broadway/Sansome	\$8,000,000	K. Magary	MTA Operating Funds	no	5
		Total:	\$27,047,750				
		From	Amount	Index	Notes	Reporting	
			Amount	IIIUEX	Notes	Reporting	
L	2009-2016	Utility Co Form B Reimbursement	\$12,227,954		Construction contracts	yes	6
							6 7
	2017-2019 6/26/2013	Utility Co Form B Reimbursement PG&E - Power Feed Reimbursement BART Elevator	\$12,227,954 \$7,624,540 \$90,000	  68CPT544135B	Construction contracts	yes	
	2017-2019 6/26/2013 11/6/2013	Utility Co Form B Reimbursement PG&E - Power Feed Reimbursement BART Elevator Tutor Perini - CAD Files	\$12,227,954 \$7,624,540 \$90,000 \$2,500		Construction contracts Not yet bill PG&E	yes yes	7
	2017-2019 6/26/2013 11/6/2013 1/27/2014	Utility Co Form B Reimbursement PG&E - Power Feed Reimbursement BART Elevator Tutor Perini - CAD Files SFPUC - Sewer Main	\$12,227,954 \$7,624,540 \$90,000	  68CPT544135B	Construction contracts Not yet bill PG&E Not yet rec'd BART Funds	yes yes yes	7 8
	2017-2019 6/26/2013 11/6/2013 1/27/2014 8/27/2014	Utility Co Form B Reimbursement PG&E - Power Feed Reimbursement BART Elevator Tutor Perini - CAD Files SFPUC - Sewer Main SFMTA Traffic Effectiveness Project funded	\$12,227,954 \$7,624,540 \$90,000 \$2,500 \$2,925,296 \$694,651	 68CPT544135B 68CPT5441236 68W251 68W324/686D42	Construction contracts Not yet bill PG&E Not yet rec'd BART Funds Deposit to Design Index Certified in Contract 1300 Contract 1252 CMod #40	yes yes yes yes	7 8 9 10 11
2 3 4 5 7	2017-2019 6/26/2013 11/6/2013 1/27/2014 8/27/2014 9/27/2014	Utility Co Form B Reimbursement PG&E - Power Feed Reimbursement BART Elevator Tutor Perini - CAD Files SFPUC - Sewer Main SFMTA Traffic Effectiveness Project funded SFPUC - 24" Water Main	\$12,227,954 \$7,624,540 \$90,000 \$2,500 \$2,925,296 \$694,651 \$328,860	 68CPT544135B 68CPT5441236 68W251 68W324/686D42 68CPT544135A	Construction contracts Not yet bill PG&E Not yet rec'd BART Funds Deposit to Design Index Certified in Contract 1300 Contract 1252 CMod #40 Contract 1252 CMod #41	yes yes yes yes yes	7 8 9 10 11 12
2 3 4 5 7 3	2017-2019 6/26/2013 11/6/2013 1/27/2014 8/27/2014 9/27/2014 2/15/2015	Utility Co Form B Reimbursement PG&E - Power Feed Reimbursement BART Elevator Tutor Perini - CAD Files SFPUC - Sewer Main SFMTA Traffic Effectiveness Project funded SFPUC - 24" Water Main Chinatown Plaza Construction Estimate	\$12,227,954 \$7,624,540 \$90,000 \$2,500 \$2,925,296 \$694,651 \$328,860 \$75,000	 68CPT544135B 68CPT5441236 68W251 68W324/686D42 68CPT544135A 68CPT7181341	Construction contracts Not yet bill PG&E Not yet rec'd BART Funds Deposit to Design Index Certified in Contract 1300 Contract 1252 CMod #40 Contract 1252 CMod #41 Contract 1300 CMod #6	yes yes yes yes yes yes yes yes	7 8 9 10 11 12 13
2 3 4 5 7 3	2017-2019 6/26/2013 11/6/2013 1/27/2014 8/27/2014 9/27/2014 2/15/2015	Utility Co Form B Reimbursement PG&E - Power Feed Reimbursement BART Elevator Tutor Perini - CAD Files SFPUC - Sewer Main SFMTA Traffic Effectiveness Project funded SFPUC - 24" Water Main	\$12,227,954 \$7,624,540 \$90,000 \$2,500 \$2,925,296 \$694,651 \$328,860	 68CPT544135B 68CPT5441236 68W251 68W324/686D42 68CPT544135A	Construction contracts Not yet bill PG&E Not yet rec'd BART Funds Deposit to Design Index Certified in Contract 1300 Contract 1252 CMod #40 Contract 1252 CMod #41	yes yes yes yes yes yes yes	7 8 9 10 11 12
2 6 7 8 9	2017-2019 6/26/2013 11/6/2013 1/27/2014 8/27/2014 9/27/2014 2/15/2015 3/27/2015	Utility Co Form B Reimbursement PG&E - Power Feed Reimbursement BART Elevator Tutor Perini - CAD Files SFPUC - Sewer Main SFMTA Traffic Effectiveness Project funded SFPUC - 24" Water Main Chinatown Plaza Construction Estimate SFPUC - 24" Water Main Additional Work	\$12,227,954 \$7,624,540 \$90,000 \$2,500 \$2,925,296 \$694,651 \$328,860 \$75,000	 68CPT544135B 68CPT5441236 68W251 68W324/686D42 68CPT544135A 68CPT7181341	Construction contracts Not yet bill PG&E Not yet rec'd BART Funds Deposit to Design Index Certified in Contract 1300 Contract 1252 CMod #40 Contract 1252 CMod #41 Contract 1300 CMod #6	yes yes yes yes yes yes yes yes	7 8 9 10 11 12 13
2 3 1 5 7 3 9	2017-2019 6/26/2013 11/6/2013 1/27/2014 8/27/2014 9/27/2014 2/15/2015 3/27/2015 3/15/2016	Utility Co Form B Reimbursement PG&E - Power Feed Reimbursement BART Elevator Tutor Perini - CAD Files SFPUC - Sewer Main SFMTA Traffic Effectiveness Project funded SFPUC - 24" Water Main Chinatown Plaza Construction Estimate SFPUC - 24" Water Main Additional Work Support for North Beach Restoration, OCS and	\$12,227,954 \$7,624,540 \$90,000 \$2,500 \$2,925,296 \$694,651 \$328,860 \$75,000 \$112,102	 68CPT544135B 68CPT5441236 68W251 68W324/686D42 68CPT544135A 68CPT544135A 68CPT7181341 68W409	Construction contracts Not yet bill PG&E Not yet rec'd BART Funds Deposit to Design Index Certified in Contract 1300 Contract 1252 CMod #40 Contract 1252 CMod #41 Contract 1300 CMod #6 Contract 1252 CMod #48	yes yes yes yes yes yes yes yes yes	7 8 9 10 11 12 13 14
2 3 4 5 7 8 9 0	2017-2019 6/26/2013 11/6/2013 1/27/2014 8/27/2014 9/27/2014 2/15/2015 3/27/2015 3/15/2016 6/27/2016	Utility Co Form B Reimbursement PG&E - Power Feed Reimbursement BART Elevator Tutor Perini - CAD Files SFPUC - Sewer Main SFMTA Traffic Effectiveness Project funded SFPUC - 24" Water Main Chinatown Plaza Construction Estimate SFPUC - 24" Water Main Additional Work Support for North Beach Restoration, OCS and Streetlighting DPW - MOU for Water Line above YBM Station	\$12,227,954 \$7,624,540 \$90,000 \$2,500 \$2,925,296 \$694,651 \$328,860 \$75,000 \$112,102 \$155,468	 68CPT544135B 68CPT5441236 68W251 68W324/686D42 68CPT544135A 68CPT544135A 68CPT7181341 68W409 68T7373342D2/D3	Construction contracts Not yet bill PG&E Not yet rec'd BART Funds Deposit to Design Index Certified in Contract 1300 Contract 1252 CMod #40 Contract 1252 CMod #41 Contract 1300 CMod #6 Contract 1252 CMod #48 Contract 1252 CMod #51 Contract 1300 CMod #20	yes yes yes yes yes yes yes yes yes yes	7 8 9 10 11 12 13 14 15
1 2 3 4 5 6 7 8 9 10 11	2017-2019 6/26/2013 11/6/2013 1/27/2014 8/27/2014 9/27/2014 2/15/2015 3/27/2015 3/15/2016 6/27/2016 12/9/2016	Utility Co Form B Reimbursement PG&E - Power Feed Reimbursement BART Elevator Tutor Perini - CAD Files SFPUC - Sewer Main SFMTA Traffic Effectiveness Project funded SFPUC - 24" Water Main Chinatown Plaza Construction Estimate SFPUC - 24" Water Main Additional Work Support for North Beach Restoration, OCS and Streetlighting DPW - MOU for Water Line above YBM Station SFWD - 8' water line at the intersection of Fourth and	\$12,227,954 \$7,624,540 \$90,000 \$2,500 \$2,925,296 \$694,651 \$328,860 \$75,000 \$112,102 \$155,468 \$438,218	 68CPT544135B 68CPT5441236 68W251 68W324/686D42 68CPT544135A 68CPT7181341 68W409 68T7373342D2/D3 68W592	Construction contracts Not yet bill PG&E Not yet rec'd BART Funds Deposit to Design Index Certified in Contract 1300 Contract 1252 CMod #40 Contract 1252 CMod #41 Contract 1300 CMod #6 Contract 1252 CMod #48 Contract 1252 CMod #51 Contract 1300 CMod #20 Contract 1252 CMod #49 partial (\$2,102) and #60	yes yes yes yes yes yes yes yes yes yes	7 8 9 10 11 12 13 14 15 16





Connecting people. Connecting communities.

				CONTRACT COST					CONTINGENCY			BUDGET	VARIANCE	1
	COST ELEMENT	ORIGINAL CONTRACT VALUE / September 2013 SUPPLEMENTAL BUDGET	APPROVED CHANGES	CURRENT CONTRACT VALUE	POTENTIAL CHANGES	ESTIMATE AT COMPLETION (EAC)	ORIGINAL CONTINGENCY / Sep 2013 SUPPLE- MENTAL CONTINGENCY (Include CN 1250 & CN1251)	CONTINGENCY ADJUSTMENT TRANSFERS	REVISED AUTHORIZED CONTINGENCY (Include CN1250 & CN1251)	REMAINING CONTINGENCY AFTER APPROVED CHANGES DEDUCTED [h - b]	REMAINING CONTINGENCY AFTER POTENTIAL CHANGES DEDUCTED [i - d]	ORIGINAL CONTRACT VALUE + REVISED AUTHORIZED CONTINGENCY [a + h]	BUDGET - ESTIMATE AT COMPLETE [j-e]	Cost Report Notes
				[a + b]		[c + d]			[f + g]			[a + 11]	<u> </u>	
000 40 4	A CONSTRUCTION CONTRACT DA	a	b	c	d	e	f	g	h	i	j	j	k	<u> </u>
	50 CONSTRUCTION CONTRACT PAG													18
1250	UTILITY RELOCATION PACKAGE #1 Contract 1250 Department of	9,273,939	2,694,211	11,968,150		11,968,150	1,953,377	740,834	2,694,211			11,968,150		18
	Technology	, 166,756		166,756		166,756						166,756		
1251	UTILITY RELOCATION PACKAGE #2	16,832,550	3,836,531	20,669,081		20,669,081	5,367,297	(1,530,766)	3,836,531			20,669,081		19
	Contract 1251 Department of	75,615		75,615		75,615						75,615		
1252 1300	Technology GUIDEWAY TUNNEL STATIONS	233,584,015 839,676,400	<mark>(72,762)</mark> 304,970,114	233,511,253 1,144,646,514	- 628,105	233,511,253 1,145,274,619	23,658,464 20,000,000	<mark>(23,731,226)</mark> 280,369,599	(72,763) 290,869,599	(14,100,515)	(14,728,620)	233,511,253 1,130,545,999	(1) (14,728,620)	20
	1253 UNION SQUARE/MARKET ST STATION [UMS]	294,030,590	20,744,337	314,774,927	164,303	314,939,230	5,000,000	15,000,000	20,000,000	(744,337)	(908,640)	314,030,590	(908,640)	)
	1254 CHINA TOWN STATION [CTS]	247,567,810	157,529,850	405,097,660	261,557	405,359,217	5,000,000	139,679,388	144,679,388	(12,850,462)	(13,112,019)	392,247,198	(13,112,019)	) 22
	1255 YERBA BUENA/ MOSCONE STATION [YBM] 1256 SURFACE TRACKWORK &	158,089,000	4,889,959	162,978,959	154,795	163,133,754	5,000,000	10,000,000	15,000,000	10,110,041	9,955,246	173,089,000	9,955,246	
	SYSTEMS [STS]	139,989,000	121,805,969	261,794,969	47,449	261,842,418	5,000,000	115,690,211	111,190,211	(10,615,758)	(10,663,207)	251,179,211	(10,663,207)	)
OTHER		39,923,508	23,775,304	63,698,812		63,698,812	2,056,645	10,560,000	26,958,595	(6,316,709)	(6,316,709)	66,882,103	(6,316,709)	23
	SCC 10 - 50 Construction Sub-total 30 SOFT COSTS PACKAGES	1,139,532,783	335,203,399	1,474,736,181	628,105	1,475,364,286	53,035,782	266,408,441	324,286,173	(20,417,224)	(21,045,329)	1,463,818,956	(21,045,329)	) 24
60	ROW, LAND, EXISTING IMPROVEMENTS	36,511,799	(4,265,478)	32,246,321		32,246,321	1,000,000	(1,000,000)	0	0	0	32,246,321	0	25
70	VEHICLES	24,108,712	(7,308,712)	16,800,000		16,800,000	2,276,941	(7,076,941)	(4,800,000)		(4,800,000)	12,000,000	(4,800,000)	
80	PROFESSIONAL SERVICES SCC 60 - 80 Construction Sub-total	310,518,041 371,138,552	56,410,151 44,835,961	366,928,192 415,974,513	0	366,928,192 415,974,513	18,221,079 21,498,020	(16,862,657) (24,939,598)	1,358,422 (3,441,578)	1,358,422 (3,441,578)	1,358,422 (3,441,578)	368,286,614 412,532,935	1,358,422 (3.441,578)	26a
		571,150,552	44,035,901	415,514,515	0	413,314,313	21,430,020	(24,333,330)	(3,441,578)	(3,441,378)	(3,77,1,576)	412,332,833	(5,441,576)	1
SCC 90	UNALLOCATED CONTINGENCY						3,845,945	(261,295,781)	(257,449,836)	23,923,431	23,923,431	23,923,431	23,923,431	27
TOTAL		1,510,671,335	380,039,360	1,890,710,694	628,105	1,891,338,799	78,379,747	(19,826,938)	63,394,759	3,804,634	3,804,634	1,900,275,322	8,936,523	
	Note #17 - Adjusted Contract 1252 C		iency "column a" to	reflect construction contra	act modifications #20	) #40 #41 #48 #51 ar	d #60 were funded by oth	er funding sources				Total Project Budget timate At Completion Variance	1,900,275,322 1,891,338,799 (8,936,523)	

Variance (8,936,523) 30

Awarded NTE Amount Substantial Completion		839,676,400 Spring 2021				\$1,144,646,51 Spring 2021
·		UMS	CTS	YBM	STS	COST REPORT NOTES
Potential Changes		164,303	261,557	154,795	47,449	31
Change Order - Pending						
CTS COR 2554 Plaza Lvl Fireproofed			1,309			
CTS PCC 1025 SU13A Grout Protection			894			
CTS PCC 863 Stair Nosing			688			
Job Readiness - CTS			(195,000)			
Job Readiness - STS					(70,000)	
Job Readiness - UMS		(195,000)				
Job Readiness - YBM				(70,000)		
STS COR 2129 Confirm Revised Routin					2,250	
STS COR 2266 Escalator Ultra violet					0	
STS PCC 1019 OCS Revisions at CTS					4,595	
STS PCC 1020 ATCS Cable Mod at Lenn					1,501	
STS PCC 1046 SCADA HMI Laptop OCC					1,672	
STS PCC 974 OCS Modifications CTS					11,933	
UMS PCC 1028 Fusible Disconnect Swi		10,665			·	
YBM PCC 1000 Esc 1 & 2 Cladding Fla		,		9,507		
YBM PCC 1017 Rmv-Rlct Wire& Conduit				1,040		
YBM PCC 1045 LEO Operators				1,405		
YBM PCC 824 Station Signage Revise				20,223		
YBM PCC 916 Revisions to IV302				28,437		
YBM PCC 970 Non-compliance Rectific				35,716		
Change Order Request (COR)				, -		
COR 2656 UMS YBM ground test requir				58,223		
CTS COR 1042 SFWD Delay			89	,		
CTS COR 1966 Add'l Revision to Elev			198			
CTS COR 2165 Rebar at Stair 7 Slab			371			
CTS COR 2166 Layer of Rebar to CC A			756			
CTS COR 2330 Move Concrete Wall			635			
CTS COR 2350 Landscape Des. Issues			1,794			
CTS COR 2354 GFRC-1 Panel Det			3,161			
CTS COR 2363 Reloc. Switch Bank			9,530			
CTS COR 2385 Elev Rough Opening			1,227			
CTS COR 2398 GFRC Soffit			2,070			
CTS COR 2423 DBI Relocating Signs			1,236			
CTS COR 2433 H Beam Angle Rev			2,738			
CTS COR 2446 Chgs to Glass at Coil			5,829			
CTS COR 2447 EXP Joint Cover	1 of 10		3,158			

warded NTE Amount ubstantial Completion		839,676,400 Spring 2021				\$1,144,646,5 Spring 2021
		• •				COST REPOR
		UMS	CTS	YBM	STS	NOTES
CTS COR 2449 Circuit Breaker Change			2,401			
CTS COR 2453 Rail Mod Due to Damper			1,965			
CTS COR 2461 Vent Shaft Drainage			4,283			
CTS COR 2466 CTS Power for UPS Batt			2,764			
CTS COR 2477 Stair Glass & Framing			6,681			
CTS COR 2495 Demountable GFRC			1,715			
CTS COR 2499 PSC Added Esc Barrier			147			
CTS COR 2520 Beam Conflict Stair 6			1,154			
CTS COR 2530 GFRC Panels Over Doors			3,999			
CTS COR 2558 power for door operato			1,341			
CTS COR 2567 GFRC plate details			2,678			
CTS COR 2575 Rolling Gate Add Hardw			278			
CTS COR 2594 Parapet Wall at Plaza			14,045			
CTS COR 2606 anti static floor			891			
CTS COR 2611 location of switches			1,668			
CTS COR 2615 relocation of cmu wall			3,666			
CTS COR 2622 added bathroom accesso			618			
CTS COR 2624 V-rail at crosscut cav			2,084			
CTS COR 2651 Install LEO Door Opera			148			
CTS COR 2661 area of refuge conflic			8,539			
CTS COR 2665 changes tele enc			514			
CTS COR 2688 HSS support GL C			2,764			
GEN COR 1686 T&M Delay Impacts		248,367	,			
STS COR 1676 Pavement Renovation De		,			34	
STS COR 2002 All Stations Keying Sc					357	
STS COR 2362 Doors Project Delay Im					9,519	
STS COR 2383 Signal Power Wiring De					392	
STS COR 2390 Termination Details fo					1,274	
STS COR 2434 Facilitate Routing of					4,236	
STS COR 2441 SCADA PLC Cabinet Powe					1,747	
STS COR 2452 Revise Radio Mount due					1,307	
STS COR 2493 Elevator Cabs CCTV Cab					3,660	
STS COR 2517 CAT XQ425 Generator wi					1,149	
STS COR 2533 Excavation Permit to P					314	
STS COR 2543 Groundwater Intrusion					3,700	
STS COR 2601 Plumbing and Fire Perm					344	
STS COR 2620 TCP for the Installati					1,955	
STS COR 428 Sewer Roof Repair Detai	2 of 10				1,644	

Awarded NTE Amount Substantial Completion		839,676,400 Spring 2021				\$1,144,646,51 Spring 2021
		CTS	COST REPORT NOTES			
STS COR 487 Re inspection of 4th an		UMS	C13	YBM	<b>STS</b> 4,914	NOTES
UMS COR 2467 RPSC Change Door Stops		451			4,914	
UMS COR 2407 RPSC Change Door Stops UMS COR 2475 Acc Ctrl @ Door CN34B		617				
UMS COR 2500 Bart Powell New Elev E		737				
UMS COR 2566 revis sdwk pave grade		1,336				
UMS COR 2500 levis suw pave grade		60,592				
YBM COR 2375 Access control for eme		00,392		10,014		
YBM COR 2399 Beam and Door Conflict				1,169		
YBM COR 2399 Beam and Door Connict YBM COR 2425 Surface Level Exterior				967		
YBM COR 2423 Surface Level Extends				8,555		
YBM COR 2480 Metal panel cut-outs a				3,126		
YBM COR 2496 Elevator 3 & 4 Hoistwa				1,434		
YBM COR 2430 Elevator 3 & 4 Holstwar YBM COR 2633 Water Intrusion				1,434		
Negotiation				1,441		
COR 2659 CTS fire alr horn strobe			35			
CTS 2602 Station Agent Booth Cab Do			822			
CTS COR 1810 Aluminum Roll Up Door			022			
CTS COR 1827 PA Mounting Detail			0			
CTS COR 1898 Concrete Wall Rebar to			0			
CTS COR 1924 Main Power Grating			0			
CTS COR 2416 Rev Floor Mounting			1,797			
CTS COR 2484 Reloc.&Instl Sprinkler			164			
CTS COR 2487 Recess in Conc. Wall			383			
CTS COR 2516 Provide Specs Terrazzo			1,178			
CTS COR 2525 Provide OH Elect DD El			1,404			
CTS COR 2532 Provide SPEC & DES Det			922			
CTS COR 2538 PSC Provide REV Mounti			274			
CTS COR 2555 Power to Radio Cabinet			65			
CTS COR 2560 conflict with sprinkle			3,749			
CTS COR 2574 Finish on Concrete Wal			412			
CTS COR 2576 additional finish requ			992			
CTS COR 2577 thin paver at doors			341			
CTS COR 2582 GFRC Closure Trim at C			941			
CTS COR 2584 Painting GSM Coping			122			
CTS COR 2588 Stair 7 Handrail Termi			344			
CTS COR 2591 stair 6 col, beam, sla			619			
CTS COR 2595 added ss closure			7,123			
CTS COR 2596 wayfinding signage cha	3 of 10		22			

warded NTE Amount Ibstantial Completion		839,676,400 Spring 2021				\$1,144,646, Spring 2021	
					CTS YBM STS		
CTS COR 2598 Wood Trim Artwork Para			1,224		313	NOTES	
CTS COR 2604 cmoke door adj			115				
CTS COR 2605 sub 10 14 00 07 rev			157				
CTS COR 2611 location of switches			382				
CTS COR 2618 surface finish boxes			376				
CTS COR 2638 specs fm fire cabinet			373				
CTS COR 2639 parapet GSM coping			190				
CTS COR 2641 Stair 6 CMU Wall Suppo			235				
CTS COR 2645 TPO roof membrance sht			1,853				
CTS COR 2649 utility trough ceiling			4,125				
CTS COR 2650 revised electrical for			1,460				
CTS COR 2661 area of refuge conflic			1,799				
CTS COR 2664 surface F3 fixture			46				
CTS PCC 548 Spot Acceleration 2.15			0				
CTS PCC 593 Station Benches Change			0				
CTS PCC 924 Access for Pipes at CMU			1,508				
CTS PCC 932 Power to Rails			829				
CTS PCC 934 Re-groutable Hose Inje			32,750				
CTS PCC 943 Reactivate 12" AWSS			18,342				
CTS PCC 960 Cement Board for Terraz			2,385				
CTS PCC 966 Neg Grnd Disconnect Swi			5,803				
CTS PCC 973 Prtctv Fiberglass Pipe			22,033				
CTS PCC 989 Elevator-Escalator Room			70,345				
CTS PCC 993 12' Vehicular Lane			1,532				
STS COR 2549 DSC NOD Miss 2" Sleev			,		59		
STS COR 2557 Changes to End of Plat					2,668		
STS COR 2583 CTS Stair Interface, N					2,271		
STS COR 2586 & Direction to Tie In					427		
STS COR 2658 portal gate in conflic					217		
STS PCC 1003 Traction Power K-6 Tie					3,349		
STS PCC 1039 OCS Support Rev SB UMS					1,736		
STS PCC 1044 Additional UTP Extend					303		
STS PCC 504 Traffic Control Require				2,153			
STS PCC 790 4th Street Portal Gate					6,007		
STS PCC 803 Add COVID Monitoring					7,177		
STS PCC 807 Cross Passage Door Fram					2,533		
STS PCC 921 OCS Dead End Revisions					3,433		
STS PCC 942 location of Directional	4 of 10				0		

warded NTE Amount ubstantial Completion		839,676,400 Spring 2021				\$1,144,646,51 Spring 2021
		UMS	стѕ	YBM	STS	COST REPORT NOTES
STS PCC 957 ATCS RLB Support Mod			010		1,269	NOTED
STS PCC 980 Spot Acceleration					21,313	
UMS COR 2032 Mountaining Dtl Lght		1,236			21,010	
UMS COR 2297 Steel Ch @ Joint		312				
UMS COR 2512 Confirm Removal/Abando		2,204				
UMS COR 2559 Sprinkler under Plat		1,878				
UMS COR 2627 sub 10 14 00-005		0				
UMS COR 2663 powell ele tile change		617				
UMS PCC 1006 Bird Netting Placement		6,429				
UMS PCC 1027 Relocate S Pltfrm CCTV		16,526				
UMS PCC 1037 Glass Guardrail & Prec		300				
UMS PCC 1038 Install Limit Switch		4,810				
UMS PCC 802 DIt BART Faregate		(478)				
YBM COR 390 Chip Mezzanine Headwall		(		3,000		
YBM PCC 1010 Missing UPS Wiring				2,914		
YBM PCC 1016 Guardrail Esc Mchn Rm				986		
YBM PCC 1030 Resolution of Elec Con				4,560		
YBM PCC 1054 Additional Water Mitig				503		
YBM PCC 1056 CCTV Camera Relocation				1,067		
YBM PCC 748 Added FSDs in Sector 3				5,313		
YBM PCC 770 Revised Wall Panels				4,791		
YBM PCC 889 Replace Transformer T-1				7,700		
YBM PCC 910 Water Remediation				503		
YBM PCC 939 Finishes for Gaps at Es				0		
YBM PCC 994 Esc Mac Rm Sliding Door				1,638		
Proposed Contract Change (PCC)				1,000		
CTS PCC 1002 T.Arais Artwork Scp Ch			20,346			
CTS PCC 1015 Removal of Hand&Gurad			160			
CTS PCC 1024 X3 Fixture Rev Location			24			
CTS PCC 1026 TPS East Wall Leak			10,411			
CTS PCC 1035 Rev1 Details of Subgrit			15,879			
CTS PCC 486Rev 1 Structural Slab Cha			1,905			
CTS PCC 548 Spot Acceleration			100,000			
CTS PCC 728Rev 1 Rev to Restroom Plz			521			
CTS PCC 937 Switchgear Anchor in TP			250			
CTS PCC 946 Cavern Grout Equivalent			8,708			
CTS PCC 971 Sidewalk Blockout for S			250			
CTS PCC 987 Provide Branch Selector	5 of 10		0			

Awarded NTE Amount Substantial Completion		839,676,400 Spring 2021						
CTS PCC 992 Protection for Cables		UMS	<b>CTS</b> 646	YBM	STS	COST REPOR NOTES		
CTS PCC628 Police Officer at Powell			7,500					
CTS PCC746 GFRC Framing Support			361					
STS PCC 1021 Tunnel Leak Repair					44			
STS PCC 1023 Traffic Barrier Remova					1,222			
STS PCC 618 Mod Swoosh Arm P1 P2					471			
STS PCC 725 ATS for CP5 Sump Pump					1,609			
STS PCC 831 ATCS Equip Transport					2,493			
STS PCC 938 Electrical Cabinet Revi					23			
STS PCC 958 Asbestos Testing Abate					500			
STS PCC 978 Delete Tiles & Barriers					(168)			
UMS PCC 1004 EOP Gate Clearance		767						
UMS PCC 1034R1 Instl Rmvb Guardrail		540						
UMS PCC 930 Pwr for Gap Breaker Rm		399						
UMS PCC 941 EV Fan Damper Guardrail		1,000						
YBM PCC 1032 Eye Wash Sta Relocatio				1,130				
YBM PCC 817 Revise Spindle Length				500				
YBM PCC 933 Lighting Revisions in M				5,000				
YBM PCC 949 Dtls for Esc Cladding				1,356				
YBM PCC 982 Protection for Neg Rtrn				423				
pproved		20,744,337	157,529,850	4,889,959	121,805,969			
Contract Modification								
CMod # 14 YBM COR 036, 078				58,526				
CMod #017 CTS CORs 001 053 & 069			54,322					
CMod #018 CTS PCC 012			60,248					
CMod #021 STS CORs 48/52/114/233/252					18,221			
CMod #025 - Various CORs				59,113				
CMod #026 YBM COR 072				84,509				
CMod #027 UMS PCC 092		0						
CMod #028 CTS PCC 017.1			97,743					
CMod #029 STS PCC 009.1					(143,668)			
CMod #033 CTS Various CORs			56,422					
CMod #034 CTS Various CORs			19,334					
CMod #035 STS PCC 077					11,147			
CMod #037 CTS Various CORs			8,886					
CMod #038 STS Various CORs		aa a= (			52,553			
CMod #039 UMS Various CORs		23,271						
CMod #040 YBM Analytical Soil Test	6 of 10			3,655				

warded NTE Amount ubstantial Completion		839,676,400 Spring 2021				\$1,144,646,5 Spring 2021
			070	VDM	070	COST REPOR
CMod #049 STS DSC CORs		UMS	CTS	YBM	<b>STS</b> 136,728	NOTES
CMod #050 STS DSC CORs					67,036	
CMod #050 STS DSC CORs					17,035	
				E7 00C	17,035	
CMod #081 Various DSC CORs & PCCs				57,886		
CMod #082 YBM COR 385				21,170		
CMod #083 YBM Various Changes				27,270		
CMod #084 YBM Various Changes				12,156		
CMod #085 YBM COR 086 Existing AT&T				156,831		
CMod #086 YBM COR 1106				1,897		
CMod #1 BART Elevator Option 1 @ Pow		90,000				
Cmod #10 YBM PCC 042				64,287		
CMod #100 UMS PCC 102 Fire & Life		48,149				
CMod #101 YBM COR 75 Slurry Wall				22,423		
CMod #102 STS PCC 410 ATCS Ext Cable					125,412	
CMod #103 UMS PCC 345 Lead Paint		221,766				
CMod #104 CTS Soil CMod Suppl CMOD19			1,621,173			
CMod #105 UMS Schedule Recovery		732,979				
CMod #106 CTS COR 1080 Acceleration			970,131			
CMod #107 YBM PCC 446 COR 1425				1,500,787		
CMod #108 STS Various Changes					50,400	
CMod #109 YBM 109 Various CORs				33,471		
CMod #11 UMS PCC 002		12,997				
CMod #110 UMS COR 251 770 779 781		118,911				
CMod #111 STS PCC 457 Traffic Signal					38,012	
CMod #112 UMS Various Changes		337,401				
CMod #113 STS Various Changes		,			103,369	
CMod #114 YBM Various CORs				99,028	,	
CMod #115 CTS Various Force Accounts			25,026	,		
CMod #116 UMS COR 034/CCC 004 Type B		627,081	,			
CMod #117 YBM Various PCCs				111,027		
CMOD #118 YBM Various PCCs & CORs				421,616		
CMod #12 STS Traffic Control				121,010	1,032,302	
CMod #123 CTS PCC 050 Chinatown Plaz			9,360,183		1,002,002	
CMod #124 STS Delete ARS			0,000,100		(4,876,785)	
CMod #125 Omnibus					18,995,027	
CMod #125 Offinibus CMod #126 YBM Door Hardware PCC 318				1,648,534	10,000,027	
CMod #127 STS Office Lease				1,040,004	1,845,604	
CMod #127 STS Once Lease CMod #128 STS Radio System Revisions					1,666,735	
GIVIOU #120 313 RAUIO SYSTEIII REVISIONS	7 of 10	1			1,000,735	

Awarded NTE Amount Substantial Completion						\$1,144,646,514 Spring 2021
·		UMS	СТЅ	YBM	STS	COST REPORT NOTES
CMod #13 CTS COR 006			57,707			
CMod #130 ATCS					15,920,625	
CMod #131 PCC 569 EVAC Fire Alarm					1,210,445	
CMod #133 CTS Frontier Temper Claims			10,382,106			
CMod #136 Fire Alarm					6,976,834	
CMod #15 YBM COR 196				3,178		
CMod #16 UMS COR 184		8,261				
CMod #19 CTS COR 007, 026			2,274,225			
CMod #20 YBM PCC 047 and 45				364,562		
CMod #22 UMS PCC 045, 046		16,198				
CMod #23 UMS PCC 058		63,838				
CMod #3 CTS Work Safely Ard Power Po			25,956			
CMod #30 YBM Various CORs				334,165		
CMod #31 UMS COR 595		53,701				
CMod #32 YBM Various PCCs				92,934		
CMod #36 YBM Conflict with Waterline				14,484		
CMod #4 CTS-Force Account Change Or			130,000			
CMod #41 YBM Class 2 Conta. Material				40,250		
CMod #42 UMS Addl. Service Conduits		36,873				
CMod #43 UMS D85 Structural Pile		65,188				
CMod #44 UMS Grade 50 Steel		572,884				
CMod #46 YBM/CTS/UMS S.walk Hatches				35,489		
CMod #47 UMS Roof Deck Schedule		76,124				
CMod #48 UMS Undgrnd. Storage Tanks		97,817				
CMod #5 YBM Deletion of Comp Groutin				(1,833,869)		
CMod #51 YBM Various CORs and PCCs				24,875		
CMod #52 YBM Undgrnd. Storage Tanks				167,393		
CMod #54 UMS USG Underpinning		732,157				
CMod #55 YBM Archeological Discovery				102,734		
CMod #56 YBM Contaminated Material				106,923		
CMod #57 STS Crossover Materials					21,245	
CMod #58 STS DSC CORs					90,081	
CMod #59 CTS DSC CORs			66,592		,	
CMod #6 CTS Plaza Constr Supt Servi			75,000			
CMod #60 UMS USG Two Fuel Tanks		61,312	·			
CMod #61 YBM Various CORs		,		207,181		
CMod #62 UMS Wales and Waterproofing		277,714		•		
CMod #63 CTS DSC CORs	8 of 10	,	38,025			

warded NTE Amount Ibstantial Completion	839,676,400 Spring 2021				\$1,144,646,5 Spring 2021
	UMS	стѕ	YBM	STS	COST REPOR NOTES
CMod #64 STS DSC CORs and SFWD		010		52,570	NOTED
CMod #65 UMS Various CORs and PCCs	10,320			02,070	
CMod #66 STS Sewer Notching	10,020			66,949	
CMod #67 UMS Solar/Low-e Coating	23,290			00,040	
CMod #68 STS Various CORs	20,200			59,555	
CMod #69 UMS Various CORs	49,682			00,000	
CMod #70 YBM Various CORs	10,002		178,079		
CMod #71 UMS Haz and Asbestos Abate	81,907		110,010		
CMod #72 YBM COR 249, 566	01,007		74,694		
CMod #74 UMS PCC 39 12" Wtrln Reloc	336,236		7 1,00 1		
CMod #75 UMS COR 060 New 8" Wtr Line	58,672				
Cmod #76 YBM COR 806 Gardril credits	00,012		(9,611)		
CMod #77 STS Various Changes			(0,011)	56,629	
CMod #78 STS Various DSC CORs				191,175	
CMod #79 STS PCC 014 Traffic Signal				242,427	
CMod #80 STS Add'I Work to DSCs CORs				111,701	
CMod #87 CTS Var Slurry Wall Changes		3,596,000		,	
CMod #88 STS Various COR Misc Work		0,000,000		38,346	
CMod #89 YBM CORs 390,485 & 848			85,095	00,010	
CMod #9 YBM COR 10,15,16,18,20,25			126,663		
CMod #90 CTS DRB Reimbursement		1,296,364	120,000		
CMod #91 YBM PCC 069		1,200,001	84,537		
CMod #92 CTS PCC 233 & 26		1,126,478	01,007		
Cmod #93 STS Coordinate of ATCS Work		1,120,110		(18,036,709	)
Cmod #94 UMS Various Changes	46,057			(10,000,100	)
CMod #95 UMS Bart Elv Opt 2 Add Cost	400,000				
Cmod #96 UMS Comp Grout Quantities	775,000				
CMod #97 STS COR 322 Tunnel Cleaning	110,000			399,000	
CMod #98 YBM PCC 76 AWSS SSFM			163,113	000,000	
Cmod #99 UMS Various Changes	996,584		100,110		
CMod 073 - PCC 066 PB	000,001			96,516	
CMOD 24 STS PCC 23				108,053	
Cmod#119: UMS: Various Changes PCC 110, 124, 127 190, 191, 247, and 429	131,687			100,000	
Cmod#120: UMS: PCC 122R1 - UMS 1 1/2 inch Drain Piping Grout Details - Dowel					
Support	560,280				
Cmod#121: YBM: Various Changes COR 825, 1359, 1610 and PCC 320R1	000,200		142,904		
CMod#132 STS - CCC 105 Impacts of DSCs and Design Changes to Valverde			,001	11,800,000	
Cread#424, CTC, Organitare 4 Cattlement				, ,	
Cmod#134: STS - Omnibus 1 Settlement 9 of 10				29,848,737	

Awarded NTE Amount	839,676,400				\$1,144,646,514
Substantial Completion	Spring 2021				Spring 2021
	UMS	CTS	YBM	STS	COST REPORT NOTES
Cmod#135: UMS - Layne Claims	13,000,000				
Cmod#137: CTS - Global Settlement		93,600,000			
Cmod#138: STS - Omnibus 2 Settlement				53,000,000	
CMod#7 STS FACOs 016, 017 &COR 009				80,170	
CMod#8 STS PCC 006 ATT MH, PB&Trench				225,208	
Cmod#884 UMS - Automobile Bus Acceleration - dummy	0				
Cmod#885: CTS - Communications - dummy		1,347,927			
Cmod#886: YBM - Communications - dummy			0		
Cmod#889: STS - Automobile Bus Acceleration -dummy				0	
CTS CMod #122 Schedule Delay Costs		31,240,000			
STS CMod 045 PCC 008 Tunnel Lowering				107,285	
Grand Total	20,908,640	157,791,407	5,044,754	121,853,418	_

#### 7.6 BUDGET REVISIONS: REPORT SORTED BY CONSTRUCTION PACKAGES & SOFT COSTS

								Report Period: D	ecember 2021
		1	November 2021			December 2021			
Group by Contract & SCC	CATEGORY ITEM	November 2021 Base	November 2021 Allocated Contingency	November 2021 Base + Allocated Contingency (YOE)	December 2021 Base	December 2021 Allocated Contingency	December 2021 Base + Allocated Contingency (YOE)	BUDGET TRANSFERS [December 2021] vs. [November 2021]	Cost Report Notes
10-50	CONSTRUCTION CONTRACT PACKAGES	1,480,021,416	(21,044,408)	1,463,818,958	1,480,454,231	(21,477,223)	1,463,818,958	0	
1250	UTILITY RELOCATION PACKAGE #1 Contract 1250 Form B Credit	<u>12,134,906</u> (2,275,419)		12,134,906 (2,275,419)	<u>12,134,906</u> (2,275,419)		12,134,906 (2,275,419)	0	
1251	UTILITY RELOCATION PACKAGE #2 Contract 1251 Form B Credit	20,744,696 (7,618,412)		20,744,696	20,744,696 (7,618,412)		20,744,696 (7,618,412)	0	
1252	GUIDEWAY TUNNEL Contract 1252 Form B Credit	233,511,253 (254,050)	0	233,511,253 (254,050)	233,511,253 (254,050)	0	233,511,253	0	32
1300	CN1300 STATIONS TOTAL	1,144,213,699	(22,204,408)	1,122,009,291	1,144,646,514	(22,637,223)	1,122,009,291	0	33
1253: UMS	UNION SQUARE/MARKET STREET STATION [UMS]	314,774,927	(744,337)	314,030,590	314,774,927	(744,337)	314,030,590	0	
1254: CTS	UMS 1253 Form B Credit CHINA TOWN STATION [CTS] CTS 1254 Form B Credit	(528,370) 404,664,844 (451,703)	(12,417,646)	(528,370) 392,247,198 (451,703)	(528,370) 405,097,660 (451,703)	(12,850,462)	(528,370) 392,247,198 (451,703)	0 0 0	
1255: YBM	YERBA BUENA/ MOSCONE STATION [YBM] YBM 1255 Form B Credit	162,978,959 (100,000)	10,110,042	173,089,001 (100,000)	162,978,959 (100,000)	10,110,042	173,089,001	0	
1256: STS	SURFACE TRACKWORK & SYSTEMS [STS] STS 1256 SFPUC SEWER MAIN CREDIT	261,794,969	(19,152,467)	(100,000)	(100,000) 261,794,969 (2,925,296)	(19,152,467)	(100,000) 242,642,502 (2,925,296)	0	
	STS 1256 Form B Credit	(1,000,000)		(1,000,000)	(1,000,000)		(1,000,000)	0	
OTHER	OTHER CONSTRUCTION TOTAL	89,412,062	1,160,000	90,572,062	89,412,062	1,160,000	90,572,062	0	
40.06 40.08	PUBLIC ART PROGRAM CN1300 JOB READINESS PROGRAM - OUTREACH	8,175,555	1,160,000	9,335,555	8,175,555	1,160,000	9,335,555	0	33
40.02	MISC. CONSTR CONTRCT WK (TRACTION POWER FOR 1251)	258,202		258,202	258,202		258,202	0	
40.01	CONTRACT 1300 SOIL PROCESS	500,000		500,000	500,000		500,000	0	34
50.01	THALES T&S ATCS	487,972		487,972	487,972		487,972	0	
50.01	CN1266-2 Advanced Train Control System (ATCS) - Implementation CN1266-1 Advanced Train Control	25,007,930		25,007,930	25,007,930		25,007,930	0	34a
50.01	System (ATCS) - Equipment MTA FARE COLLECTION	3,425,424		3,425,424	3,425,424		3,425,424	0	34a
50.06	EQUIPMENT BART FARE COLLECTION	5,400,000		5,400,000	5,400,000		5,400,000	0	
50.06	EQUIPMENT	700,000		700,000	700,000		700,000	0	

#### 7.6 BUDGET REVISIONS: REPORT SORTED BY CONSTRUCTION PACKAGES & SOFT COSTS

								Report Period: D	ecember 2021		
		Ν	lovember 2021			December 2021	1				
Group by Contract & SCC	CATEGORY ITEM	November 2021 Base	November 2021 Allocated Contingency	November 2021 Base + Allocated Contingency (YOE)	December 2021 Base	December 2021 Allocated Contingency	December 2021 Base + Allocated Contingency (YOE)	BUDGET TRANSFERS [December 2021] vs. [November 2021]	Cost Report Notes		
40.02	JOB ORDER CONTRACTS (JOCS) - CONSTRUCTION	117,255		117,255	117,255		117,255	0			
40.08	AON RISK INSURANCE	26,778,757		26,778,757	26,778,757		26,778,757	0	34b		
40.02 40.08	PUBLIC AGENCIES UTILITY COORDINATION	3,713,215		3,713,215	3,713,215		3,713,215	0			
40.02	DEPARTMENT OF PARKING AND TRAFFIC (DPT)	1,200,000		1,200,000	1,200,000		1,200,000	0			
50.03	UNION SQUARE/ MARKET STREET STATION POWER FEED	2,959,826		2,959,826	2,959,826		2,959,826	0			
50.03	UNION SQUARE/ MARKET STREET STATIONS PERMANENT POWER	(2,350,000)		(2,350,000)	(2,350,000)		(2,350,000)	0			
50.03	CHINATOWN STATION POWER FEED	2,959,826		2,959,826	2,959,826		2,959,826	0			
50.03	CHINATOWN STATION PERMANENT POWER	(2,350,000)		(2,350,000)	(2,350,000)		(2,350,000)	0			
50.03	YERBA BUENA/ MOSCONE STATION [YBM] POWER FEED	3,125,222		3,125,222	3,125,222		3,125,222	0			
50.03	YERBA BUENA/ MOSCONE STATION [YBM] PERMANENT POWER	(2,368,540)		(2,368,540)	(2,368,540)		(2,368,540)	0			
50.03	SURFACE STATION POWER FEED	11,839		11,839	11,839		11,839	0			
50.04	COMMUNICATION CONNECTION COSTS	5,757,629		5,757,629	5,757,629		5,757,629	0			
50.05	CSP Radio Design	641,950		641,950	641,950		641,950	0	34c		
50.05	CSP Radio Cable	377,788		377,788	377,788		377,788	0	34c		
50.05	CSP Radio Design Procurement	3,822,212		3,822,212	3,822,212		3,822,212	0	34c		
60	ROW, LAND, EXISTING IMPROVEMENTS	32,246,321	0	32,246,321	32,246,321	0	32,246,321	0			
60.01	PURCHASE OR LEASE OF REAL ESTATE	30,065,810	0	30,065,810	30,065,810	0	30,065,810	0	35		
60.02	RELOCATION OF EXISTING HOUSEHOLDS	2,180,511		2,180,511	2,180,511		2,180,511	0			
70	VEHICLES	12,000,000	0	12,000,000	12,000,000	0	12,000,000	0			
70.01	LIGHT RAIL	12,000,000	0	12,000,000	12,000,000	0	12,000,000	0	36		
80	PROFESSIONAL SERVICES	366,928,190	1,358,422	368,286,612	366,928,190	1,358,422	368,286,612	0			
80.01	PRELIMINARY ENGINEERING	46,202,674		46,202,674	46,202,674		46,202,674	0			
80.02	FINAL DESIGN	61,318,331		61,318,331	61,318,331		61,318,331	0	ļ		
80.03	PROJECT MANAGEMENT FOR DESIGN & CONSTRUCTION	110,742,469	0	110,742,469	110,742,469	0	110,742,469	0	36a		

#### 7.6 BUDGET REVISIONS: REPORT SORTED BY CONSTRUCTION PACKAGES & SOFT COSTS

		lovombor 2021					Report Period: D	ecember 2021
	Г	November 2021		December 2021				
CATEGORY ITEM	November 2021 Base	November 2021 Allocated Contingency	November 2021 Base + Allocated Contingency (YOE)	December 2021 Base	December 2021 Allocated Contingency	December 2021 Base + Allocated Contingency (YOE)	BUDGET TRANSFERS [December 2021] vs. [November 2021]	Cost Report Notes
CONSTRUCTION ADMINISTRATION & MANAGEMENT	125,777,105	0	125,777,105	125,777,105	0	125,777,105	0	36a
INSURANCES	6,800,000		6,800,000	6,800,000		6,800,000	0	
LEGAL: PERMITS. REVIEW FEES BY OTHER AGENCIES	8,212,604		8,212,604	8,212,604		8,212,604	0	
SURVEYS, TESTING, INVESTIGATION. INSPECTION	933,100		933,100	933,100		933,100	0	
START-UP	6,941,907	1,358,422	8,300,329	6,941,907	1,358,422	8,300,329	0	
ALL SCC CATEGORIES 10 TO 80	1,891,195,927	(19,685,986)	1,876,351,891	1,891,628,742	(20,118,801)	1,876,351,891		37
UNALLOCATED CONTINGENCIES			23,923,434			23,923,434		38
TOTAL PROJECT COST 10 TO 100			1,900,275,326			1,900,275,326		
TOTAL CONTINGENCY								
BELOW OR ABOVE MINIMUM								
	CONSTRUCTION ADMINISTRATION & MANAGEMENT INSURANCES LEGAL: PERMITS. REVIEW FEES BY OTHER AGENCIES SURVEYS, TESTING, INVESTIGATION. INSPECTION START-UP ALL SCC CATEGORIES 10 TO 80 UNALLOCATED CONTINGENCIES TOTAL PROJECT COST 10 TO 100 TOTAL CONTINGENCY CONTINGENCY MINIMUM	CATEGORY ITEMNovember 2021 BaseCONSTRUCTION ADMINISTRATION & MANAGEMENT125,777,105INSURANCES6,800,000LEGAL: PERMITS. REVIEW FEES BY OTHER AGENCIES8,212,604SURVEYS, TESTING, INVESTIGATION. INSPECTION933,100START-UP6,941,907ALL SCC CATEGORIES 10 TO 801,891,195,927UNALLOCATED CONTINGENCIES1,891,195,927TOTAL PROJECT COST 10 TO 1001CONTINGENCY1	CATEGORY ITEMBaseAllocated ContingencyCONSTRUCTION ADMINISTRATION & MANAGEMENT125,777,1050INSURANCES6,800,0000LEGAL: PERMITS. REVIEW FEES8,212,6040BY OTHER AGENCIES8,212,6040SURVEYS, TESTING, INVESTIGATION. INSPECTION933,1000START-UP6,941,9071,358,422ALL SCC CATEGORIES 10 TO 801,891,195,927(19,685,986)UNALLOCATED CONTINGENCIES71TOTAL PROJECT COST 10 TO 10011CONTINGENCY11CONTINGENCY11CONTINGENCY11MANALOCATED CONTINGENCY11MARCHARD11CONTINGENCY11CONTINGENCY11MARCHARD11CONTINGENCY11CONTINGENCY11CONTINGENCY11CONTINGENCY11CONTINGENCY11CONTINGENCY11CONTINGENCY11CONTINGENCY11CONTINGENCY11CONTINGENCY11CONTINGENCY11CONTINGENCY11CONTINGENCY11CONTINGENCY11CONTINGENCY11CONTINGENCY11CONTINGENCY11CONTINGENCY11CONTINGENCY <t< td=""><td>CATEGORY ITEMNovember 2021 BaseNovember 2021 Allocated ContingencyNovember 2021 Base + Allocated Contingency (YOE)CONSTRUCTION ADMINISTRATION &amp; MANAGEMENT125,777,1050125,777,105INSURANCES6,800,0006,800,0006,800,000LEGAL: PERMITS. REVIEW FEES BY OTHER AGENCIES8,212,6048,212,604SURVEYS, TESTING, INVESTIGATION. INSPECTION933,100933,100START-UP6,941,9071,358,4228,300,329ALL SCC CATEGORIES 10 TO 80 UNALLOCATED CONTINGENCIES1,891,195,927(19,685,986)1,876,351,891UNALLOCATED CONTINGENCIES1,891,195,9271,900,275,3261TOTAL CONTINGENCY</td><td>CATEGORY ITEMNovember 2021 BaseNovember 2021 Allocated ContingencyNovember 2021 Base + Allocated Contingency (YOE)December 2021 BaseCONSTRUCTION ADMINISTRATION &amp; MANAGEMENT125,777,1050125,777,105INSURANCES6,800,0006,800,0006,800,000LEGAL: PERMITS. REVIEW FEES BY OTHER AGENCIES8,212,6048,212,604BY OTHER AGENCIES8,212,6048,212,604SURVEYS, TESTING, INVESTIGATION. INSPECTION933,100933,100START-UP6,941,9071,358,4228,300,329ALL SCC CATEGORIES 10 TO 801,891,195,927(19,685,986)1,876,351,891TOTAL CONTINGENCIES</td><td>December 2021November 2021 BaseNovember 2021 Allocated ContingencyNovember 2021 Base + Allocated Contingency (YOE)December 2021 BaseDecember 2021 Allocated ContingencyCONSTRUCTION ADMINISTRATION &amp; MANAGEMENT125,777,1050125,777,105December 2021 Base + Allocated Contingency (YOE)December 2021 BaseAllocated Contingency (YOE)CONSTRUCTION ADMINISTRATION &amp; MANAGEMENT125,777,1050125,777,105December 2021 Base + Allocated Contingency (YOE)INSURANCES6,800,000125,777,1050125,777,1050INSURANCES6,800,0006,800,0006,800,0000LEGAL: PERMITS. REVIEW FEES BY OTHER AGENCIES8,212,6048,212,6048,212,604SURVEYS, TESTING, INVESTIGATION. INSPECTION933,100933,100933,100933,100START-UP6,941,9071,358,4228,300,3296,941,9071,358,422ALL SCC CATEGORIES 10 TO 801,891,195,927(19,685,986)1,876,351,8911,891,628,742(20,118,801)UNALLOCATED CONTINGENCIES</br></td><td>CATEGORY ITEM         November 2021 Base         November 2021 Allocated Contingency         November 2021 Base + Allocated Contingency         December 2021 Base         December 2021 Base         December 2021 Base         December 2021 Base + Allocated Contingency         December 2021 Base + Allocated Contingency</td><td>November 2021         December 2021         December 2021         Base 2021         Base 2021         November 2021         Allocated Contingency         December 2021         Base + Allocated Contingency         Base + Allocated Contingency         Base + Allocated Contingency         December 2021         Base + Allocated Contingency         Base + Allocated Continsency         Base + Allocated Continsency</td></t<>	CATEGORY ITEMNovember 2021 BaseNovember 2021 Allocated ContingencyNovember 2021 Base + Allocated Contingency (YOE)CONSTRUCTION ADMINISTRATION & MANAGEMENT125,777,1050125,777,105INSURANCES6,800,0006,800,0006,800,000LEGAL: PERMITS. REVIEW FEES BY OTHER AGENCIES8,212,6048,212,604SURVEYS, TESTING, INVESTIGATION. INSPECTION933,100933,100START-UP6,941,9071,358,4228,300,329ALL SCC CATEGORIES 10 TO 80 UNALLOCATED CONTINGENCIES1,891,195,927(19,685,986)1,876,351,891UNALLOCATED CONTINGENCIES1,891,195,9271,900,275,3261TOTAL CONTINGENCY	CATEGORY ITEMNovember 2021 BaseNovember 2021 Allocated ContingencyNovember 2021 Base + Allocated Contingency (YOE)December 2021 BaseCONSTRUCTION ADMINISTRATION & MANAGEMENT125,777,1050125,777,105INSURANCES6,800,0006,800,0006,800,000LEGAL: PERMITS. REVIEW FEES BY OTHER AGENCIES8,212,6048,212,604BY OTHER AGENCIES8,212,6048,212,604SURVEYS, TESTING, INVESTIGATION. INSPECTION933,100933,100START-UP6,941,9071,358,4228,300,329ALL SCC CATEGORIES 10 TO 801,891,195,927(19,685,986)1,876,351,891TOTAL CONTINGENCIES	December 2021November 2021 BaseNovember 2021 Allocated ContingencyNovember 2021 Base + Allocated Contingency (YOE)December 2021 BaseDecember 2021 Allocated ContingencyCONSTRUCTION ADMINISTRATION & MANAGEMENT125,777,1050125,777,105December 2021 Base + Allocated Contingency (YOE)December 2021 BaseAllocated Contingency (YOE)CONSTRUCTION ADMINISTRATION & MANAGEMENT125,777,1050125,777,105December 2021 Base + Allocated Contingency (YOE)INSURANCES6,800,000125,777,1050125,777,1050INSURANCES6,800,0006,800,0006,800,0000LEGAL: PERMITS. REVIEW FEES BY OTHER AGENCIES8,212,6048,212,6048,212,604SURVEYS, TESTING, 	CATEGORY ITEM         November 2021 Base         November 2021 Allocated Contingency         November 2021 Base + Allocated Contingency         December 2021 Base         December 2021 Base         December 2021 Base         December 2021 Base + Allocated Contingency         December 2021 Base + Allocated Contingency	November 2021         December 2021         December 2021         Base 2021         Base 2021         November 2021         Allocated Contingency         December 2021         Base + Allocated Contingency         Base + Allocated Contingency         Base + Allocated Contingency         December 2021         Base + Allocated Contingency         Base + Allocated Continsency         Base + Allocated Continsency

# central subway

COST STATUS BY CATEGORY	SCC CODES	Sum of Supplemental 2013 Budget	BUDGET November 2021	BUDGET TRANSFERS	BUDGET December 2021	Sum of December 2021	Remaining Budget (Column H- Column I)	December 2021 EAC	December 2021 Contingency	Cost Report Notes
		А	В	С	D	E	F	G	Н	
GUIDEWAY & TRACK ELEMENTS	SCC 010	282,227,872	284,261,448	-	284,261,448	284,205,016	56,432	284,261,448	-	39
STATIONS, STOPS, TERMINALS, INTERMODAL	SCC 020	573,099,645	542,871,519	(432,815)	542,438,704	549,114,073	(6,675,369)	565,040,301	-	39
SITEWORK & SPECIAL CONDITIONS	SCC 040	235,514.097	507,149,098	-	507,149,098	528,514,905	(21,365,807)	505,540,122	-	39
SYSTEMS	SCC 050	90,774,397	129,536,893	432,815	129,969,708	111,596,763	18,372,945	120,522,415	-	39
ROW, LAND, EXISTING IMPROVEMENTS	SCC 060	37,511,799	32,246,321	-	32,246,321	30,718,744	1,527,577	32,246,321	-	
VEHICLES	SCC 070	26,385,653	12,000,000	-	12,000,000	11,929,247	70,753	16,800,000	-	
PRELIM ENGINEERING	SCC 080.01	46,202,673	46,202,674	-	46,202,674	46,202,675	(1)	46,202,674	-	
FINAL DESIGN	SCC 080.02	61,137,604	61,318,331	-	61,318,331	61,282,422	35,909	61,318,331	-	
PM FOR DESIGN &										
CONSTRUCTION	SCC 080.03 - 080.04		236,519,574	-	236,519,574	239,593,614	(3,074,040)	236,519,574	-	39
OTHER PROF SRVCS	SCC 080.05 - 080.08	24,416,118	24,246,033	-	24,246,033	13,998,014	10,248,019	22,887,611	-	
UNALLOC CONTINGENCY	SCC 090	3,883,480	23,923,431	-	23,923,431	-	23,923,431			39
Grand Total		1,578,300,000	1,900,275,322	(0)	1,900,275,322	1,877,155,472	23,119,850	1,891,338,797	-	



SFMTA

SCC DESCRIPTION	December 2021 BUDGET	December 2021 CTD
010 - GUIDEWAY & TRACK ELEMENTS	284,261,448	284,205,016
020 - STATIONS, STOPS, TERMINALS, INTERMODAL	542,438,704	549,114,073
040 - SITEWORK & SPECIAL CONDITIONS	507,149,098	528,514,905
050 - SYSTEMS	129,969,708	111,596,763
060 - ROW, LAND, EXISTING IMPROVEMENTS	32,246,321	30,718,744
070 - VEHICLES (number)	12,000,000	11,929,247
080 - PROFESSIONAL SERVICES (applies to Cats. 10-50)	368,286,612	361,076,724
090 - UNALLOCATED CONTINGENCY	23,923,431	0
Grand Total	1,900,275,322	1,877,155,472

SFMTA Municipal Transportation Agency

central subway

SCC DESCRIPTION	December 2021 BUDGET	December 2021 CTD
010.02-Guideway: At grade semi-exclusive (allows cross-traffic)	2,860,000	2,860,000
010.06-Guideway: Underground cut & cover	69,816,407	69,816,407
010.07-Guideway: Underground tunnel	200,374,315	200,322,315
010.09-Track: Direct fixation	6,761,089	6,756,657
010.12-Track: Special (switches, turnouts)	4,449,637	4,449,637
020.01-At-grade station, stop, shelter, mall, terminal, platform	7,602,857	6,946,667
020.02-Aerial station, stop, shelter, mall, terminal, platform	(19,152,467)	0
020.03-Underground station, stop, shelter, mall, terminal, platform	522,316,238	519,910,818
020.04-OTHER STATIONS, LANDING, TERMINALS: INTERMODAL, FERRY, TROLLEY, ETC	9,360,183	0
020.07-Elevators, escalators	22,311,892	22,256,588
040.01-Demolition, Clearing, Earthwork	12,754,615	12,502,015
040.02-Site Utilities, Utility Relocation	68,753,443	80,459,299
040.03-Haz. mat'l, contam'd soil removal/mitigation, ground water treatments	9,423,125	7,635,979
040.04-Environmental mitigation, e.g. wetlands, historic/archeologic, parks	1,122,899	629,790
040.05-Site structures including retaining walls, sound walls	2,706,431	2,706,431
040.06-Pedestrian / bike access and accommodation, landscaping	9,790,995	5,626,482
040.07-Automobile, bus, van accessways including roads, parking lots	6,579,099	27,539,938
040.08-Temporary Facilities and other indirect costs during construction	396,018,492	391,414,971
050.01-Train control and signals	38,688,008	32,128,659
050.02-Traffic signals and crossing protection	12,804,956	12,212,872
050.03-Traction power supply: substations	21,465,073	23,347,599
050.04-Traction power distribution: catenary and third rail	12,441,113	6,620,988
050.05-Communications	35,855,972	33,867,694
050.06-Fare collection system and equipment	6,100,000	841,265
050.07-Central Control	2,614,586	2,577,686
060.01-Purchase or lease of real estate	30,065,810	28,309,314
060.02-Relocation of existing households and businesses	2,180,511	2,409,430
070.01-Light Rail	12,000,000	11,929,247
080.01-Preliminary Engineering	46,202,674	46,202,675
080.02-Final Design	61,318,331	61,282,422
080.03-Project Management for Design and Construction	91,271,972	89,061,920
080.04-Construction Administration & Management	145,247,602	150,531,694
080.05-Professional Liability and other Non-Construction Insurance	6,800,000	6,340,196
080.06-Legal; Permits; Review Fees by other agencies, cities, etc.	8,212,604	6,560,876
080.07-Surveys, Testing, Investigation, Inspection	933,100	908,184
080.08-Start up	8,300,329	188,758
090.00-Unallocated Contingency	23,923,431	0
Grand Total	1,900,275,322	1,877,155,472

central subway

Connecting people. Connecting communities.

			ACTUA	L COSTS			
[A] Cost Account Description	[B]	[C]	[D]	[E]	<b>[F]</b>	[G]	COST
	Dec 2021	DDIOD	BBIOD	CURRENT	CUDDENT	VADIANCE	COST REPORT
	Budget (YOE)	PRIOR MONTH Total	PRIOR MONTH Monthly	CURRENT Monthly	CURRENT Total	VARIANCE (B - F)	NOTES
TOTAL PRELIMINARY ENGINEERING	46,542,061	46,542,061	0	0	46,542,061	0	40
	40,542,001	40,542,001	U	U	40,542,001	0	40
11 - SFMTA PROJECT MANAGEMENT	8,800,164	8,253,957	0	0	8,253,957	546,208	41
12 - SFMTA ENGINEERING SERVICES	11,425,594	11,425,594	0	0	11,425,594	0	42
16 - DEPARTMENT OF PARKING AND TRAFFIC (DPT)	921,906	802,883	0	0	802,883	119,023	12
21 - ARTS COMMISSION	1,500,570	1,500,570	0	0	1,500,570	0	43
22 - FIRE DEPARTMENT	33,825	35,343	0	0	35,343	(1,518)	10
23 - CITY ATTORNEY'S OFFICE	1,234,754	1,234,754	0	0	1,234,754	0	
24 - RISK MANAGEMENT	0	0	0	0	0	0	
26 - PLANNING	99,604	99,604	0	0	99,604	0	
27 - DEPARTMENT OF PUBLIC HEALTH (DPH)	4,420	4,420	0	0	4,420	0	
29 - CITY AUDITOR	336,735	336,735	0	0	336,735	0	44
32 - DPW - IDC ENGINEERING (HYDRAULIC)	3,336,432	3,336,432	0	0	3,336,432	0	
34 - DPW - IDC CONSTRUCTION (CAPTITAL)	17,462	17,462	0	0	17,462	0	
36 - DPW - BSM INFRASTRUCTURE (MAPPING)	76,549	76,549	0	0	76,549	0	
39 - DPW - PCS SITE ASSESSMENT & REMEDIATION (SAR)	13,993	13,993	0	0	13,993	0	
51 - 821 HOWARD STREET	1,005,653	1,005,653	0	0	1,005,653	0	
55 - 651 BRANNAN	2,294,910	2,294,910	0	0	2,294,910	0	45
63 - CENTRAL SUBWAY PARTNERSHIP - AECOM-EPC JV CONTRACT 149	26,793,234	26,793,234	0	0	26,793,234	0	46
66 - ANIL VERMA	395,204	395,204	0	0	395,204	0	47
67 - HILL INTERNATIONAL CONTRACT 156	6,716,294	6,716,294	0	0	6,716,294	0	48
68 - ARTHUR GALLAGER & CO. CS 164	6,800,000	6,340,196	0	0	6,340,196	459,804	
71 - TUNNEL/UTILITIES - CONTRACT # CONTRACT 155-1	5,469,336	5,469,336	0	0	5,469,336	0	49
72 - STATIONS - CONTRACT # CONTRACT 155-2	26,220,609	26,220,609	0	0	26,220,609	0	50
73 - SYSTEMS/INTEGRATION - CONTRACT 155-3	11,432,312	11,432,312	0	0	11,432,312	0	51
331 - BAY AREA RAPID TRANSIT (BART)	146,427	146,427	0	0	146,427	0	
332 - SAN FRANCISCO COUNTY TRANSPORTATION AUTHORITY (SFCTA)	0	81,597	0	0	81,597	(81,597)	
TOTAL FINAL DESIGN	115,075,988	114,034,067	0	0	114,034,067	1,041,921	
11 - SFMTA PROJECT MANAGEMENT	21,500,000	20,459,596	56,073	603,464	21,063,060	436,940	
1.3.011.01.080.03 - CM:SFMTA LABOR-PROJECT MANAGEMENT	21,500,000	20,459,596	56,073	603,464	21,063,060	436,940	
12 - SFMTA ENGINEERING SERVICES	2,923,582	3,398,051	2,669	197,088	3,595,139	(671,557)	
1.3.012.02.080.04 - CM: SFMTA LABOR-ENGINEERING CONTRACT 1252	123,582	57,648	0	0	57,648	65,934	
1.3.012.06.080.04 - CM: SFMTA LABOR-ENGINEERING CONTRACT 1300	2,800,000	3,340,403	2,669	197,088	3,537,491	(737,491)	
13 - SFMTA CONSTRUCTION MANAGEMENT	28,002,275	27,742,500	116,036	245,110	27,987,610	14,665	1
1.3.013.01.080.04 - CM:SFMTA LABOR-CONSTR. MANAGEM	28,002,275	27,742,500	116,036	245,110	27,987,610	14,665	
16 - DEPARTMENT OF PARKING AND TRAFFIC (DPT)	3,659,313	2,898,231	0	0	2,898,231	761,082	Ī
1.3.016.01.080.04 - DPT CONTRACT 1300 SUPPORT UMS	299,600	404,667	0	0	404,667	(105,067)	
1.3.016.01.080.04 - DPT CONTRACT 1300 SUPPORT CTS	274,900	168,124	0	0	168,124		
1.3.016.01.080.04 - DPT CONTRACT 1300 SUPPORT YBM	238,400	228,550	0	0	228,550	9,850	
1.3.016.01.080.04 - DPT CONTRACT 1300 SUPPORT STS	876,876	390,568	0	0	390,568	486,308	
1.3.016.02.040.08 - DPT: FIELD OPS TUNNEL [B84]	0	1,464	0	0	1,464	(1,464)	

central subway

Connecting people. Connecting communities.

		ACTUAL COSTS					
[A] Cost Account Description	[B]	[C]	[D]	[ <b>E</b> ]	[F]	[G]	COST
	Dec 2021 Budget (YOE)	PRIOR MONTH Total	PRIOR MONTH Monthly	CURRENT Monthly	CURRENT Total	VARIANCE (B - F)	REPORT NOTES
1.3.016.02.040.08 - DPT: FIELD OPS TUNNEL [B86]	0	204,261	0	0	204,261	(204,261)	1
1.3.016.06.040.02 - DPT:DPT TRAFFIC SHOP CONTRACT 1300	1,200,000	0	0	0	0	1,200,000	
1.3.016.08.040.08 - DPT:PCOS:2UTL [68A]	400,728	400,728	0	0	400,728	0	
1.3.016.08.040.08 - DPT:SSD CN:2UTL	0	108,020	0	0	108,020	(108,020)	
1.3.016.08.080.04 - DPT:SSD [1326]	252,536	252,536	0	0	252,536	0	
1.3.016.08.080.04 - DPT:SSD [13BN]	23,302	23,302	0	0	23,302	0	
1.3.016.08.080.04 - DPT:SSD [13CN]	963	963	0	0	963	0	
1.3.016.08.080.04 - DPT:SSD [B85]	92,008	92,008	0	0	92,008	0	
1.3.016.03.040.08 - PCOS:1300/UMS [68CPT544132W.CPT544132W]	0	163,411	0	0	163,411	(163,411)	1
1.3.016.04.040.08 - PCOS:1300/CTS [68CPT544132X.CPT544132X]	0	0	0	0	0	0	
1.3.016.05.040.08 - PCOS:1300/YBM [68CPT544132Y.CPT544132Y]	0	207,537	0	0	207,537	(207,537)	
1.3.016.09.040.08 - PCOS:1300/STS [68CPT544132Z.CPT544132Z]	0	252,092	0	0	252,092	(252,092)	
17 - MOTIVE POWER	2,195	0	0	0	0	2,195	
1.3.017.07.040.02 - PWR:SFMTA-MOTIVE POWER-UTL.REL	2,195	0	0	0	0	2,195	
18 - SFMTA OPERATIONS	400,000	155,852	0	0	155,852	244,148	
1.3.018.04.040.02 - OPS:SUPPORT TO CONTRACT 1300/CTS	100,000	67,354	0	0	67,354	32,646	
1.3.018.06.080.07 - OPS:SUPPORT TO CONTRACT 1300 - UMS O/L	50,255	73,817	0	0	73,817	(23,561)	
1.3.018.06.080.07 - OPS:SUPPORT TO CONTRACT 1300/UMS	249,745	14,681	0	0	14,681	235,063	
19 - OTHER SFMTA	1,000,000	945,836	0	0	945,836	54,164	
1.3.019.07.080.07 - OTH.MTA SFMTA-SURVEY; TSTG [6840]	1,800	1,720	0	0	1,720	80	
1.3.019.08.040.08 - OTH.MTA 1251 MATERIALS	150,000	126,149	0	0	126,149	23,851	
1.3.019.08.080.07 - OTH.MTA OPERATION SUPPORT DURI	848,200	817,966	0	0	817,966	30,234	
21 - ARTS COMMISSION	12,010,886	6,586,583	0	0	6,586,583	5,424,303	
1.3.021.01.040.06 - ARTS:CTYCO-ARTS COMMISSION CONSTRUCTION COSTS	3,769,932	0	0	0	0	3,769,932	
1.3.021.01.080.03 - ARTS:CTYCO-ARTS COMMISSION [1227]	1,719,387	388,167	0	0	388,167	1,331,220	52
1.3.021.01.080.04 - ARTS:CTYCO-ARTS COMMISSION [PWE335MPFUNA.CPT544122]	21,000	12,465	0	0	12,465	8,535	
1.3.021.06.080.03 - ARTS:CTYCO-ARTS COMMISSION PM [285MC.132J]	834,264	999,377	0	0	999,377	(165,113)	
1.3.021.01.080.03 - ARTS:CTYCO-ARTS COMMISSION [PWA335MPFUNA.CPT544132	10,149	11,093	0	0	11,093	(944)	
1.3.021.01.080.03 - ARTS:CTYCO-ARTS COMMISSION [PWE335MPFUNA.CPT544132]	4,439	4,439	0	0	4,439	0	
1.3.021.06.040.06 - ARTS:CTYCO-ARTS COMMISSION [68CPT5441327.CPT5441327]	1,393,660	1,397,606	0	0	1,397,606	(3,946)	
1.3.021.06.040.06 - ARTS:CTYCO-ARTS COMMISSION [285MCPFUNA.CPT5441327]	3,011,963	3,773,436	0	0	3,773,436	(761,473)	1
1.3.021.01.080.03 - ARTS:CTYCO-ARTS COMMISSION [132J]	86,091	0	0	0	0	86,091	
1.3.021.97.040.06 - ARTS:ARTS COMMISSION ALLOC CO	1,160,000	0			0	1,160,000	
23 - CITY ATTORNEY'S OFFICE	2,171,781	3,074,976	0	0	3,074,976	(903,195)	1
1.3.023.01.080.06 - ATTY:CN LEGAL-CITY ATTORNEY OF	2,171,781	3,074,976	0	0	3,074,976	(903,195)	
25 - PUBLIC UTILITIES COMMISSION SEWER	(2,925,296)	0	0	0	0	(2,925,296)	
1.3.025.09.040.02 - STS.1256: SITE UTILITIES SFPUC SEWER MAIN	(2,925,296)	0			0	(2,925,296)	1
26 - PLANNING	137,062	26,697	0	0	26,697	110,365	
1.3.026.01.080.06 - CM:CTYCO-PLANNING DEPARTMENT	137,062	26,697	0	0	26,697	110,365	1
28 - PUBLIC UTILITIES COMMISSION WATER	4,242,012	5,437,085	0	0	5,437,085	(1,195,073)	
1.3.028.02.040.02 - CM:CTYCO-PUBLIC UTIL COMM. (PUC)	0	4,745	0	0	4,745	(4,745)	
1.3.028.02.040.08 - PUC: FIELD OPERATIONS TUNNEL	398,400	528,347	0	0	528,347	(129,947)	
1.3.028.02.080.04 - PUC:MTA CSP CN1252 [470465]	105,000	91,587		0	91,587	1	
		2 of 10		Ŭ			

SFMTA Municipal Transportation Agency

			ACTUA	L COSTS			
[A] Cost Account Description	[B]	[C]	[D]	[ <b>E</b> ]	[F]	[G]	COST
	Dec 2021 Budget (YOE)	PRIOR MONTH Total	PRIOR MONTH Monthly	CURRENT Monthly	CURRENT Total	VARIANCE (B - F)	REPOR' NOTES
1.3.028.03.040.02 - PUC:CDD CONTRACT 1300/UMS SUPPORT	606,354	852,013	0	0	852,013	(245,659)	)
1.3.028.03.080.04 - PUC:CMB CONTRACT 1300/UMS INSPECTION	230,000	48,770	0	0	48,770	181,230	
1.3.028.04.040.02 - PUC:CDD CONTRACT 1300/CTS SUPPORT	271,755	245,688	0	0	245,688	26,067	
1.3.028.04.080.04 - PUC:CMB CONTRACT 1300/CTS INSPECTION	115,000	97,695	0	0	97,695	17,305	
1.3.028.05.040.02 - PUC:CDD CONTRACT 1300/YBM SUPPORT	450,282	860,157	0	0	860,157	(409,875)	)
1.3.028.05.080.04 - PUC:CMB CONTRACT 1300/YBM INSPECTION	184,000	155,783	0	0	155,783	28,217	
1.3.028.06.040.02 - PUC:CMB CONTRACT 1300/SFWD AWSS MATERIAL	225,079	474,781	0	0	474,781	(249,702)	)
1.3.028.07.040.02 - PUC:PUC CDD WATER CONNECTION CONTRACT 1250	248,035	291,501	0	0	291,501	(43,466)	)
1.3.028.07.080.04 - PUC:PUC CMB INSPECTION CONTRACT 1250	74,468	113,844	0	0	113,844	(39,376)	)
1.3.028.08.040.02 - PUC:PUC CDD WATER CONNECTION CONTRACT 1251 [3BB]	0	92,579	0	0	92,579	(92,579)	)
1.3.028.08.040.02 - PUC:PUC CDD WATER CONNECTION CONTRACT 1251 [445]	340,310	318,130	0	0	318,130	22,180	
1.3.028.08.080.04 - PUC:PUC CMB INSPECTION CONTRACT 1251	266,252	289,424	0	0	289,424	(23,172)	)
1.3.028.09.040.02 - PUC:CMB CONTRACT 1300/STS SUPPORT	520,077	507,749	0	0	507,749	12,328	
1.3.028.09.080.04 - PUC:CMB CONTRACT 1300/STS INSPECTION	207,000	464,294	0	0	464,294	(257,294)	)
32 - DPW - IDC ENGINEERING (HYDRAULIC)	1,150,459	560,763	0	0	560,763	589,696	
1.3.032.01.080.04 - CM:DPW:1424J-BUREAU OF ENGINEERING (BOE) [AB12]	(285,405)	(285,405)	0	0	(285,405)	0.00	1
1.3.032.03.080.04 - DPW IDC HYDRAULIC CN1300 UMS SUPPORT	297,938	130,415	0	0	130,415	167,523	
1.3.032.04.080.04 - DPW IDC HYDRAULIC CN1300 CTS SUPPORT	295,639	22,125	0	0	22,125	273,514	
1.3.032.05.080.04 - DPW IDC HYDRAULIC CN1300 YBM SUPPORT	301,882	58,932	0	0	58,932	242,950	
1.3.032.06.080.04 -1424J-BOE LABOR [PWE1X5MPFUNA.CPT544112B112]	85,275	85,275	0	0	85,275	0	53
1.3.032.06.080.04-1424J-BOE LABOR [PWE1X5MPFUNA.CPT544112C112]	109,658	109,658	0	0	109,658	0	54
1.3.032.06.080.04 -1424J-BOE LABOR [PWE1X5MPFUNA.CPT544112D112]	15,791	15,791	0	0	15,791	0	55
1.3.032.06.080.04 -1424J-BOE LABOR [PWE1X5MPFUNA.CPT544112E112]	11,193	11,193	0	0	11,193	0	56
1.3.032.06.080.04 -1424J-BOE LABOR [PWE1X5MPFUNA.CPT544112F112]	107,798	107,798	0	0	107,798	0	57
1.3.032.06.080.04 -1424J-BOE LABOR [PWE1X5MPFUNA.CPT544112G112]	21.690	47,917	0	0	47,917	(26.227)	58
1.3.032.08.080.04 - DPW.HYRDDPW-BOE IDC ENG SVC DC	9,000	0	0	0	0	9,000	
1.3.032.09.080.04 - DPW IDC HYDRAULIC CN1300 STS SUPPOR	180,000	257,065	0	0	257,065	(77,065)	)
34 - DPW - IDC CONSTRUCTION (CAPITAL)	6,703,969	6,345,071	0	0	6,345,071	358,898	
1.3.034.01.080.04 - DPW:BCM LABOR [2113]	2,140,142	2,140,142	0	0	2,140,142	0	1
1.3.034.02.080.04 - DPW:CONSTR:1252 CM [CD12]	1,207,603	1,207,603	0	0	1,207,603	0	
1.3.034.02.080.04 - DPW:CONSTR:1252 CM [13AC12]	138,397	138,397	0	0	138,397	0	
1.3.034.06.080.04 - DPW:SITE ASSESSMENT & REMEDIATION (SAR) [132112]	506,858	506,858	0	0	506,858	0	
1.3.034.06.080.04 - DPW:CONSTR:1300 CM [13CP12]	2,710,969	2,352,071	0	0	2,352,071	358,898	
36 - DPW - BSM INFRASTRUCTURE (MAPPING)	465,562	158,741	0	0	158,741	306,821	
1.3.036.01.080.04 - DPW:MPPG:DPW-BUREAU OF ST USE	367,129	32,680	0	0	32,680	334,449	1
1.3.036.02.080.04 - DPW:MPPG:1300-DPW-BUREAU OF ST USE [13CG12]	50,000	33,084	0	0	33,084	16,916	
1.3.036.02.080.06 - DPW:MPPG:DPW-BUREAU OF ST USE [13CF]	48,433	92,977	0	0	92,977	(44,544)	)
37 - DPW - PCS MATERIAL TESTING LABORATORY	83,100	0	0	0	0	83,100	1
1.3.037.01.080.07 - DPW.MTL.LABDPW-MATERIAL TESTIN	83,100	0	0	0	-	83,100	1
39 - DPW - PCS SITE ASSESSMENT & REMEDIATION (SAR)	613,853	438,455	0	0	-	175,398	1
1.3.039.01.080.04 - DPW:SITE ASSESSMENT & REMEDIATION (SAR) [2213]	92,459	92,459	0	0	92,459	0	1
1.3.039.01.080.04 - DPW:SITE ASSESSMENT & REMEDIATION (SAR) [2250]	78,400	78,400	0	0	78,400	0	
1.3.039.01.080.04 - DPW:SITE ASSESSMENT & REMEDIATION (SAR) [2250]	151,515	151,515		0	151,515	0	

		ACTUAL COSTS					
[A] Cost Account Description	[B]	[C]	[D]	[E]	<b>[F]</b>	[G]	COST
	Dec 2021	PRIOR	PRIOR	CUDDENT	CUDDENT	TA DI ANCE	REPORT
	Budget	PRIOR MONTH Total	PRIOR MONTH Monthly	CURRENT Monthly	CURRENT Total	VARIANCE (B - F)	NOTES
	(YOE)		ĩ	·		· · /	่
1.3.039.01.080.04 - DPW:SITE ASSESSMENT & REMEDIATION (SAR) [2313]	24,343	24,343	0	0	24,343	0	
1.3.039.01.080.04 - DPW:SITE ASSESSMENT & REMEDIATION	58,757	10,109	0	0	10,109	48,648	
1.3.039.01.080.04 - DPW:SITE ASSESSMENT & REMEDIATION (SAR) [CE13]	31,367	31,367	0	0	31,367	0	
1.3.039.01.080.04 - DPW:SITE ASSESSMENT & REMEDIATION (SAR) [CH13]	100,000	8,621	0	0	8,621	91,379	
1.3.039.01.080.04 - DPW:SITE ASSESSMENT & REMEDIATION (SAR)	17,000	0	0	0	0	17,000	
1.3.039.02.080.04 - DPW: SITE ASSESSMENT & REMEDIATION (SAR) - CN1252 [130	,	16,880	0	0	16,880	1,753	
1.3.039.02.080.04 - DPW: SITE ASSESSMENT & REMEDIATION (SAR) – CN1300 [13C		24,761	0	0	24,761	16,618	
46 - MACY'S WEST - SFPUC SEWER WORK	258,202	258,202	0	0	258,202	0	<u> </u>
1.3.046.08.040.02 - MCY.SWRC. CONTRACT: MACY'S-SEW	258,202	258,202	0	0	258,202	0	
51 - 821 HOWARD STREET	770,843	745,894	0	0	745,894	24,949	<u> </u>
1.3.051.01.080.03 - ODC.HWRD:ODCs - 821 HOWARD STR	696,753	692,970	0	0	692,970	3,783	
1.3.051.02.080.04 - ODC.HWRD:ODCs - TUNNEL CONTRACT 1252	10,000	1,056	0	0	1,056	8,944	
1.3.051.06.080.04 - ODC.HWRD:ODCs - STATION CONTRACT 1300	55,000	30,168	0	0	30,168	24,832	
1.3.051.06.080.04 - ODC.HWRD:W/MTA INST WTR SVC @ STS&YBM TRAILER	9,090	21,700	0	0	21,700	(12,610)	
55 - 651 BRANNAN	10,348	10,348	0	0	10,348	0	
1.3.055.01.080.03 - CM:ODCs - 651 BRANNAN STREET	10,348	10,348	0	0	10,348	0	59
63 - CENTRAL SUBWAY PARTNERSHIP - AECOM-EPC JV CONTRACT 149	83,748,067	86,689,857	1,250,000	1,416,209	88,106,066	(4,357,999)	
1.3.063.01.080.03 - CM:PM:AECOM.CS149 OM-EPC JV CS149-PM	5,017,804	5,017,804	0	0	5,017,804	0	60
1.3.063.01.080.04 - CM:AECOM.CS149OM-EPC JV CS-149 [3B]	1,969,213	1,969,213	0	0	1,969,213	(0)	
1.3.063.01.080.04 - CM:AECOM.CS149OM-EPC JV CS-149 [3E]	6,386,250	6,386,250	0	0	6,386,250	(0)	
1.3.063.01.080.03 - CM:AECOM.CS149OM-EPC JV CS-149 [3E][PM]	1,596,563	1,596,563	0	0	1,596,563	0	
1.3.063.01.080.04 - CM:AECOM.CS149OM-EPC JV CS-149 [3F]	4,101,465	4,101,466	0	0	4,101,466	(0)	
1.3.063.01.080.03 - CM:AECOM.CS149OM-EPC JV CS-149 [3F][PM]	1,025,366	1,025,366	0	0	1,025,366	0	
1.3.063.01.080.04 - CM:AECOM.CS149OM-EPC JV CS-149 [3G]	5,167,381	5,167,381	0	0	5,167,381	(0)	
1.3.063.01.080.03 - CM:AECOM.CS149OM-EPC JV CS-149 [3G][PM]	1,291,845	1,291,845	0	0	1,291,845	(0)	
1.3.063.01.080.04 - CM:AECOM.CS149OM-EPC JV CS-149 [3H]	4,380,849	4,380,849	0	0	4,380,849	(0)	
1.3.063.01.080.03 - CM:AECOM.CS149OM-EPC JV CS-149 [3H][PM]	1,095,212	1,095,212	0	0	1,095,212	(0)	
1.3.063.01.080.04 - CM:AECOM.CS149OM-EPC JV CS-149 [3i]	7,249,943	5,582,974	0	0	5,582,974	1,666,969	
1.3.063.01.080.03 - CM:AECOM.CS149OM-EPC JV CS-149 [3i][PM]	2,590,785	1,395,744	0	0	1,395,744	1,195,041	
1.3.063.01.080.04 - CM:AECOM.CS149OM-EPC JV CS-149 [3j]	7,000,000	6,081,401	0	0	6,081,401	918,599	
1.3.063.01.080.03 - CM:AECOM.CS149OM-EPC JV CS-149 [3j][PM]	2,000,000	1,520,350	0	0	1,520,350	479,650	
1.3.063.01.080.04 - CM:AECOM.CS149OM-EPC JV CS-149 [3m]	10,070,497	10,042,816	0	0	10,042,816	27,681	
1.3.063.01.080.03 - CM:AECOM.CS149OM-EPC JV CS-149 [3m][PM]	2,517,624	2,510,704	0	0	2,510,704	6,920	
1.3.063.01.080.04 - CM:AECOM.CS149OM-EPC JV CS-149 [3n]	2,400,000	9,173,853	1,000,000	1,132,967	10,306,820	(7,906,820)	
1.3.063.01.080.03 - CM:AECOM.CS149OM-EPC JV CS-149 [3n][PM]	600,000	2,293,463	250,000	283,242	2,576,705	(1,976,705)	
1.3.063.01.080.04 - CM:AECOM.CS149OM-EPC JV CS-149 [9B]	11,042	11,042	0	0	11,042	0	
1.3.063.01.080.04 - CM:AECOM.CS149OM-EPC JV CS-149 [9D]	515,694	515,694	0	0	515,694	(0)	
1.3.063.01.080.04 - CM:AECOM.CS149OM-EPC JV CS-149 [9E]	523,943	523,943	0	0	523,943	0	
1.3.063.01.080.04 - CM:AECOM.CS149OM-EPC JV CS-149 [9F]	461,196	461,196	0	0	461,196	0	
1.3.063.01.080.04 - CM:AECOM.CS149OM-EPC JV CS-149 [9G]	501,912	501,912	0	0	501,912	0	
1.3.063.01.080.04 - CM:AECOM.CS149OM-EPC JV CS-149 [9H]	1,219,093	1,219,093	0	0	1,219,093	(0)	
1.3.063.01.080.04 - CM:AECOM.CS149OM-EPC JV CS-149 [9i]	2,974,444	3,039,000	0	0	3,039,000	(64,556)	
1.3.063.01.080.04 - CM:AECOM.CS149OM-EPC JV CS-149 [9j]	3,000,000	2,275,598	0	0	2,275,598	724,402	I

		ACTUAL COSTS					
[A] Cost Account Description	[B]	[C]	[D]	[E]	[F]	[G]	COS
	Dec 2021 Budget (YOE)	PRIOR MONTH Total	PRIOR MONTH Monthly	CURRENT Monthly	CURRENT Total	VARIANCE (B - F)	REPC NOT
.3.063.01.080.04 - CM:AECOM.CS149OM-EPC JV CS-149 [9m]	1,500,000	1,455,059	0	0	1,455,059	44,941	
.3.063.01.080.04 - CM:AECOM.CS149OM-EPC JV CS-149 [9n]	1,000,000	474,121	0	0	474,121	525,879	
.3.063.01.080.04 - FD:CM:EPC JV CS49-PM [123A]	5,579,945	5,579,945	0	0	5,579,945	0	
.3.063.97.080.03 - AECOM.CS149 ALLOCAT CONTING	0					0	
64 - CN1300 JOB READINESS PROGRAM	1,060,000	956,145	0	0	956,145	103,855	6
.3.064.06.040.08 - CN1300 JOB READINESS PROGRAM	1,060,000	956,145	0	0	956,145	103,855	
7 - HILL INTERNATIONAL CONTRACT 156	3,031,391	2,848,817	(104,709)	0	2,848,817	182,574	
.3.067.01.080.03 - HILL.CS156:HILL INTL. CS-156 [1336]	920,426	920,426	0	0	920,426	0	
.3.067.01.080.03 - HILL.CS156:HILL INTL. CS-156 [1337]	533,148	533,148	0	0	533,148	0	
.3.067.01.080.03 - HILL.CS156:HILL INTL. [1330]	127,261	127,261	0	0	127,261	0	
.3.067.01.080.03 - HILL INTERNATIONAL CS156 AWP 2016 [68CPT5441340.CPT5441]	883,631	883,631	0	0	883,631	(0)	)
.3.067.01.080.03 - HILL INTERNATIONAL CS156 AWP 2017 [68CPT5441346.CPT5441]	566,925	384,352	(104,709)	0	384,352	182,573	
59 - BAYLAND SOIL PROCESS CONTRACT 175	500,000	255,144	0	0	255,144	244,856	6
.3.069.06.040.01 - BAYLAND.CS175:BAYLAND SOIL PROCESS [133K]	500,000	255,144	0	0	255,144	244,856	
1 - TUNNEL/UTILITIES - CONTRACT # CONTRACT 155-1	2,158,846	2,215,889	0	0	2,215,889	(57,043)	)
.3.071.01.080.04 - CM: CS155.1 DESIGN SUPPORT DURING CM [1232]	0	(87,201)	0	0	(87,201)	87,201	e
.3.071.02.080.04 - CM: CS155.1 DESIGN SUPPORT DURING CM [1332]	2,158,846	2,303,091	0	0	2,303,091	(144,245)	
2 - STATIONS - CONTRACT # CONTRACT 155-2	23,137,580	24,700,954	170,941	170,941	24,871,895	(1,734,315)	
.3.072.01.080.04 - CM: CS155.2 DESIGN SUPPORT DURING CM [1233]	51,351	64,777	0	0	64,777	(13,426)	) (
.3.072.01.080.04 - CM: CS155.2 DESIGN SUPPORT DURING CM [1233]	23,086,229	24,636,177	170,941	170,941	24,807,118	(1,720,889)	
3 - SYSTEMS/INTEGRATION - CONTRACT 155-3	7,988,979	8,771,726	171,927	107,563	8,879,289	(890,310)	<u></u>
.3.073.01.080.04 - CM: CS155.3 DESIGN SUPPORT DURING CM [1236]	90,000	89,791	0	0	89,791	209	<u></u>
.3.073.01.080.04 - CM: CS155.3 DESIGN SUPPORT DURING CM [1250]	7,898,979	8,681,935	171,927	107,563	8,789,498	(890,519)	
31 - UTILITIES RELOCATION #1 (PORTAL & MOS) - CONTRACT 1250	11,968,150	11,968,150	0	0	11,968,150	(890,519)	
.3.081.07.040.01 - UR1.CONTRACT 1250:SITEWORK: DEMOLIT	, ,	167,458	0	0	, ,	0	-
	167,458		-		167,458	0	
.3.081.07.040.02 - UR1.CONTRACT 1250:SITEWORK: UTILITI .3.081.07.040.03 - UR1.CONTRACT 1250:SITEWORK:HAZMAT	10,099,341 453,321	10,099,341 453,321	0	0	10,099,341 453,321	0	
.3.081.07.040.08 - UR1.CONTRACT 1250:SITEWORK:HAZMAT	1,248,030	1,248,030	0	0	1,248,030	0	
2 - UTILITIES RELOCATION #2 (UMS) - CONTRACT 1251	20,669,081	20,669,081	0	0	20,669,081	,	
	, ,	, ,	-		, ,	(0)	-
.3.082.08.040.01 - UR2.CONTRACT 1251:SITEWORK: DEMOLIT	752,240	752,240	0	0	752,240	0	
.3.082.08.040.02 - UR2.CONTRACT 1251:SITEWORK:UTILITI	10,202,543	10,202,543	ů	0	10,202,543	(0)	)
.3.082.08.040.03 - UR2.CONTRACT 1251:SITEWORK:HAZMAT	172,712	172,712	0	0	172,712	0	
3.082.08.040.05 - UR2.CONTRACT 1251:SITEWORK: STRUCTU	2,706,431	2,706,431	0	0	2,706,431	0	
.3.082.08.040.06 - UR2.CONTRACT 1251:SITEWORK:PEDESTRA	319,317	319,317	0	0	319,317	0	
.3.082.08.040.07 - UR2.CONTRACT 1251:SITEWORK:AUTO/BUS	190,362	190,362	0	0	190,362	0	
.3.082.08.040.08 - UR2.CONTRACT 1251:SITEWORK:TEMP FAC	6,325,476	6,325,476	\$	0	6,325,476	0	
GUIDEWAY TUNNELS TOTAL	233,511,253	233,511,253	0	0		0	_
3 - GUIDEWAY TUNNELS - CONTRACT # 1252 BASE	233,584,015	233,584,015	0	0	233,584,015	0	-
1.3.083.02.010.06 - CONTRACT 1252:GUIDEWAY:UNDERGRN'D CUT	60,446,425	60,446,425	0	0	60,446,425	0	
1.3.083.02.010.07 - CONTRACT 1252:GUIDEWAY:UNDERGROUND	105,423,090	105,423,090	0	0	105,423,090	0	
1.3.083.02.020.03 - CONTRACT 1252: STATIONS: UNDERGROUND	21,685,000	21,685,000	0	0	21,685,000	0	
1.3.083.02.040.01 - CONTRACT 1252:SITEWORK:DEMO CLEARING	2,440,000	2,440,000	0	0	2,440,000	0	
1.3.083.02.040.02 - CONTRACT 1252:SITEWORK:UTILITIES & RE	10,895,000	10,895,000 5 of 10	0	0	10,895,000	0	1

central subway

Connecting people. Connecting communities.

		ACTUAL COSTS					
[A] Cost Account Description	[B]	[C]	[D]	[E]	[F]	[G]	COST
	Dec 2021	PRIOR	PRIOR	CURRENT	CURRENT	VARIANCE	REPORT
	Budget (YOE)	PRIOR MONTH Total	MONTH Monthly	Monthly	Total	(B - F)	NOTES
1.3.083.02.040.03 - CONTRACT 1252:SITEWORK:HAZMAT&MITIGAT	(YOE) 200,000	200.000	0	0	200,000	0	
1.3.083.02.040.05 - CONTRACT 1252:SITEWORK:INZIMATEMITIGAT	300,000	300,000	0	0	300,000	0	
1.3.083.02.040.04 - CONTRACT 1252:SITEWORK:EEV/BKE ACCES	50,000	50,000	0	0	50,000	0	
1.3.083.02.040.00 - CONTRACT 1252:SITEWORK: AUTO/BUS ACCES	1,345,000	1,345,000	0	0	1,345,000	0	
1.3.083.02.040.08 - CONTRACT 1252:SITEWORK:TEMP FACILITIE	30,799,500	30,799,500	0	0	30,799,500	0	
83 - GUIDEWAY TUNNELS - CONTRACT # 1252 CMODs	(72,762)	(72,762)	0	0	(72,762)	0	67
1.3.083.83.010.06 - CONTRACT 1252: CONTRACT MOD	112,251	112.251	0	0	112.251	0	07
1.3.083.83.010.07 - CONTRACT 1252: CONTRACT MOD	1,810,094	1,810,094	0	0	1,810,094	0	
1.3.083.83.020.03 - CONTRACT 1252: CONTRACT MOD	1,004,156	1,004,156	0	ů O	1,004,156	0	
1.3.083.83.040.02 - CONTRACT 1252: CONTRACT MOD	1,035,588	1,035,588	0	0	1,035,588	0 (0)	
1.3.083.83.040.03 - CONTRACT 1252: CONTRACT MOD	453,475	453,475	0	0	453,475	0	
1.3.083.83.040.08 - CONTRACT 1252: CONTRACT MOD	(4,488,326)	(4,488,326)	0	0	(4,488,326)	0	
1.3.083.93.010.07 - CONTRACT 1252: TUNNEL ALLOC CONTING	0	0	0	0	0	0	68
CONTRACT 1300 - STATIONS, TRACKWORK AND SYSTEMS TOTAL	1.122.009.291	1,132,187,071	2.755.145	5,760,143	1.137.947.214	-15,937,923	69
84 - UNION SQUARE/MARKET STREET STATION (UMS) - WORK PACKAGE 1253	294,030,590	291,311,020	(1,500)	25,838	291,336,858	2,693,732	21
1.3.084.03.020.03 - UMS.1253: UNDERGROUD STATION	253,081,452	252.273.837	(1,500)	16,299	252,290,136	791,316	
1.3.084.03.020.07 - UMS.1253: ELEVATORS ESCALATOR	9,465,694	9,440,655	0	9,539	9,450,194	15,500	
1.3.084.03.040.01 - UMS.1253: DEMOLITION CLEARING	6,071,588	6,071,588	0	0	6,071,588	0	
1.3.084.03.040.02 - UMS.1253: SITE UTILITIES UTIL	4,360,395	4,360,395	0	0	4,360,395	0	
1.3.084.03.040.03 - UMS.1253: HAZARDOUS MATERIALS	550,000	6,936	0	0	6,936	543,064	
1.3.084.03.040.04 - UMS.1253: ENVIRONMENTAL MITIGA	244,500	194,500	0	0	194,500	50,000	
1.3.084.03.040.06 - UMS.1253: PEDESTRIAN/BIKE	18,969	18,969	0	0	18,969	0	
1.3.084.03.040.07 - UMS.1253: AUTOMOBILE BUS ACCE	1,158,410	1,058,410	0	0	1,058,410	100,000	
1.3.084.03.040.08 - UMS.1253: TEMPORARY FACILITIES	11,139,701	9,914,749	0	0	9,914,749	1,224,952	
1.3.084.03.050.02 - UMS.1253: TRAFFIC SIGNALS AND	4,773,076	4,773,076	0	0	4,773,076	0	
1.3.084.03.050.03 - UMS.1253: TRACTION POWER SUPPL	1,815,534	1,815,534	0	0	1,815,534	0	
1.3.084.03.050.04 - UMS.1253: TRACTION POWER DISTR	216,957	216,957	0	0	216,957	0	
1.3.084.03.050.05 - UMS.1253: COMMUNICATIONS	1,134,314	1,165,414	0	0	1,165,414	(31,100)	
84 - UNION SQUARE/MARKET STREET STATION (UMS) CMODs	20,744,337	20,744,337	0	0	20,744,337	0	
1.3.084.84.020.03 - CMOD:UMS.1253: UNDERGROUD STATION	1,832,330	1,832,330	0	0	1,832,330	0	
1.3.084.84.020.07 - CMOD:UMS.1253: ELEVATORS, ESCALATORS	490,000	490,000	0	0	490,000	0	
1.3.084.84.040.01 - CMOD:UMS.1253: DEMOLITION CLEARING	944,987	944,987	0	0	944,987	0	
1.3.084.84.040.02 - CMOD:UMS.1253: SITE UTILITIES UTIL	3,270,038	3,270,038	0	0	3,270,038	0	
1.3.084.84.040.03 - CMOD:UMS.1253: HAZARDOUS MATERIALS	349,730	349,730	0	0	349,730	0	
1.3.084.84.040.07 - CMOD:UMS.1253: AUTOMOBILE BUS ACCE	0	0	0	0	0	0	69a
1.3.084.84.040.08 - CMOD:UMS.1253: TEMPORARY FACILITIES	13,809,103	13,809,103	0	0	13,809,103	0	
1.3.084.84.050.05 - CMOD:UMS.1253: COMMUNICATIONS	48,149	48,149	0	0	48,149	0	
1.3.084.94.020.03 - UMS.1253: AC: ALLOC CONTING	(744,337)	0	0	0	0	(744,337)	41
85 - CHINATOWN STATION (CTS) - WORK PACKAGE 1254	247,567,810	241,493,693	0	116,931	241,610,624	5,957,186	
1.3.085.04.010.07 - CTS.1254: GUIDEWAY: UNDERGROUND TUNNEL	76,417,579	76,417,579	0	0	76,417,579	0	
1.3.085.04.020.03 - CTS.1254: UNDERGROUND STATION	133,001,053	127,943,207	0	106,931	128,050,138		
1.3.085.04.020.07 - CTS.1254: ELEVATORS ESCALATOR	6,812,856	6,792,348	0	0	6,792,348	,	
1.3.085.04.040.01 - CTS.1254: DEMOLITION CLEARING	400,000	400,000	0	0	400,000	0	

			ACTUA	L COSTS			
[A] Cost Account Description	[B]	[C]	[D]	[E]	[F]	[G]	COST
	Dec 2021	PRIOR	PRIOR	CURRENT	CURRENT	VARIANCE	REPOR
	Budget (YOE)	MONTH Total	MONTH Monthly	Monthly	Total	(B - F)	NOTES
1.3.085.04.040.02 - CTS.1254: SITE UTILITIES UTIL	6,001,718	6,001,718	0	0	6,001,718	0	
1.3.085.04.040.02 - CTS.1254: SITE OTILITIES OTIL 1.3.085.04.040.03 - CTS.1254: HAZARDOUS MATERIALS	350,000	47,389	0	0	47,389	302,611	
1.3.085.04.040.03 - CTS.1254: HAZARDOUS MATERIALS 1.3.085.04.040.04 - CTS.1254: ENVIRONMENTAL MITIGA	325,665	28,951	0	0	28,951	296,714	
1.3.085.04.040.04 - CTS.1254: ENVIRONMENTAL MITIGA	15,000	15,000	0	0	15,000	290,714	
1.3.085.04.040.00 - C13.1254: PEDESTRIAN/BIKE 1.3.085.04.040.07 - CTS.1254: AUTOMOBILE BUS ACCE	225,677	225,677	0	0	225,677	0	
1.3.085.04.040.07 - CTS.1254: ACTOMOBILE BUS ACCE	16,571,322	16,116,322	0	0	16,116,322	455,000	
			0	0			
1.3.085.04.050.02 - CTS.1254: TRAFFIC SIGNALS AND	1,599,593	1,668,156	0	0	1,668,156	(68,563) 0	
1.3.085.04.050.03 - CTS.1254: TRACTION POWER SUPPL	4,063,927	4,063,927	0	10,000	4,063,927	0	
1.3.085.04.050.04 - CTS.1254: TRACTION POWER DISTRIBUTION	124,481 1,658,938	114,481 1,658,938	0	10,000	124,481 1,658,938	0	
1.3.085.04.050.05 - CTS.1254: COMMUNICATIONS		, ,	8	•	, ,	0	<u> </u>
85 - CHINATOWN STATION (CTS) CMODs	157,529,850	147,403,639	12,750	293,485	147,697,124	9,832,725	71
1.3.085.85.020.03 - CMOD:CTS.1254: UNDERGROUND STATION	1,201,478	1,126,478	0	0	1,126,478	75,000	
1.3.085.85.020.04- CMOD:CTS.1254: OTHER STATIONS, LANDING, TERMINALS:	0.040.400						
INTERMODAL, FERRY, TROLLEY, ETC	9,360,183	0	0	0	0	9,360,183	
1.3.085.85.040.01 - CMOD:CTS.1254: POWER POLE	155,956	148,212	0	0	148,212	7,744	
1.3.085.85.040.02 - CMOD:CTS.1254: SITE UTILITIES UTIL	4,022,598	3,996,251	0	5,835	4,002,086	20,512	
1.3.085.85.040.03 - CMOD:CTS.1254: HAZARDOUS MATERIALS	3,895,399	3,895,399	0	0	3,895,399	0	
1.3.085.85.040.08 - CMOD:CTS.1254: TEMPORARY FACILITIES	137,546,308	137,176,286	12,750	736	137,177,023	369,286	
1.3.085.85.050.05 - CMOD:CTS.1254: COMMUNICATIONS	1,347,927	1,061,013	0	286,914	1,347,927	0	71a
1.3.085.95.020.03 - CTS.1254: AC: ALLOC CONTING	(12,850,462)	0	0	0	0	(12,850,462)	72
86 - YERBA BUENA MOSCONE STATION (YBM) - WORK PACKAGE 1255	158,089,000	156,323,913	20,637	28,846	156,352,759	1,736,241	
1.3.086.05.020.03 - YBM.1255: UNDERGROUND STATION	118,405,840	118,320,713	400	12,182	118,332,895	72,945	
1.3.086.05.020.07 - YBM.1255: ELEVATORS ESCALATOR	5,333,287	5,313,991	16,632	0	5,313,991	19,296	
1.3.086.05.040.01 - YBM.1255: DEMOLITION CLEARING	657,000	657,000	0	0	657,000	0	
1.3.086.05.040.02 - YBM.1255: SITE UTILITIES UTIL	7,163,278	7,163,278	0	0	7,163,278	0	
1.3.086.05.040.03 - YBM.1255: HAZARDOUS MATERIALS	2,629,439	1,887,969	0	0	1,887,969	741,471	73
1.3.086.05.040.04 - YBM.1255: ENVIRONMENTAL MITIGA	100,000	3,605	3,605	0	3,605	96,395	
1.3.086.05.040.06 - YBM.1255: PEDESTRIAN/BIKE	16,665	1	0	16,664	16,665	0	
1.3.086.05.040.07 - YBM.1255: AUTOMOBILE BUS ACCE	1,542,725	1,542,725	0	0	1,542,725	0	
1.3.086.05.040.08 - YBM.1255: TEMPORARY FACILITIES	15,564,753	14,758,619	0	0	14,758,619	806,134	
1.3.086.05.050.02 - YBM.1255: TRAFFIC SIGNALS AND	1,726,492	1,726,492	0	0	1,726,492	0	
1.3.086.05.050.03 - YBM.1255: TRACTION POWER SUPPL	3,708,425	3,708,425	0	0	3,708,425	0	
1.3.086.05.050.05 - YBM.1255: COMMUNICATIONS	1,241,096	1,241,095	0	0	1,241,095	1	
86 - YERBA BUENA MOSCONE STATION (YBM) CMODs	4,889,959	4,479,432	0	14,287	4,493,719	396,240	
1.3.086.86.020.03 - CMOD:YBM.1255: UNDERGROUND STATION	466,470	466,470	0	0	466,470	0	
1.3.086.86.020.07 - CMOD:YBM.1255: ELEVATORS ESCALATOR	210,055	210,055	0	0	210,055	0	
1.3.086.86.040.01 - CMOD:YBM.1255: DEMOLITION CLEARING	266,386	266,386	0	0	266,386	0	73
1.3.086.86.040.02 - CMOD:YBM.1255: SITE UTILITIES UTIL	3,570,282	3,159,755	0	14,287	3,174,042	396,240	
1.3.086.86.040.03 - CMOD:YBM.1255: HAZARDOUS MATERIALS	150,828	150,828	0	0	150,828	0	
1.3.086.86.040.04 - CMOD:YBM.1255: ENVIRONMENTAL MITIGA	102,734	102,734	0	0	102,734	0	
1.3.086.86.040.06 - CMOD:YBM.1255: PEDESTRIAN/BIKE	35,489	35,489	0	0	35,489	0	
1.3.086.86.040.08 - CMOD:YBM.1255: TEMPORARY FACILITIES	87,715	87,715	0	0	87,715	0	
1.3.086.86.050.05 - CMOD:YBM.1255: COMMUNICATIONS		0	0	0	0	0	73a

-			ACTUA	L COSTS			
[A] Cost Account Description	[B] Dec 2021	[C] PRIOR	[D] PRIOR	[E] CURRENT	[F] CURRENT	[G] VARIANCE	COST REPORT
	Budget (YOE)	MONTH Total	MONTH Monthly	Monthly	Total	(B - F)	NOTES
1.3.086.96.020.03 - YBM.1255: AC: ALLOC CONTING	10,110,042	0	0	0	0	10,110,042	74
87 - SURFACE TRACKWORK AND SYSTEMS -WORK PACKAGE 1256	139,989,000	135,105,038	75,199	410,553	135,515,591	4,473,409	
1.3.087.09.010.02 - STS.1256: GUIDEWAY: AT-GRADE SEMI-EXCLUSIVE (ALLOWS Q	2,860,000	2,860,000	0	0	2,860,000	0	
1.3.087.09.010.06 - STS.1256: GUIDEWAY: UNDERGROUND CUT & CVR	9,257,731	9,247,731	0	10,000	9,257,731	0	
1.3.087.09.010.07 - STS.1256: GUIDEWAY: UNDERGROUN	16,723,552	16,668,952	0	2,600	16,671,552	52,000	
1.3.087.09.010.09 - STS.1256: TRACK DIRECT FIXATION	6,761,089	6,756,657	0	0	6,756,657	4,432	
1.3.087.09.010.12 - STS.1256: TRACK: SPECIAL	4,449,637	4,449,637	0	0	4,449,637	0	
1.3.087.09.020.01 - STS.1256: AT-GRADE STATION	7,602,857	6,946,667	0	0	6,946,667	656,190	
1.3.087.09.040.02 - STS.1256: SITE UTILITIES, UTILITY RELOCA	17,464,046	14,777,505	0	22,545	14,800,050	2,663,996	
1.3.087.09.040.03 - STS.1256: HAZARDOUS MATERIALS	200,000	0	0	0	0	200,000	73
1.3.087.09.040.04 - STS.1256: ENVIRONMENTAL MITIGATION	50,000	0	0	0	0	50,000	73
1.3.087.09.040.07 - STS.1256: AUTOMOBILE BUS ACCE	2,116,925	2,116,924	0	0	2,116,924	1	
1.3.087.09.040.08 - STS.1256: TEMPORARY FACILITIES	13,896,832	13,866,368	0	0	13,866,368	30,464	
1.3.087.09.050.01 - STS.1256: TRAIN CONTROL AND SIGNALS	27,543,451	27,576,351	0	0	27,576,351	(32,900)	
1.3.087.09.050.02 - STS.1256: TRAFFIC SIGNALS AND	4,463,368	3,801,219	0	1,502	3,802,721	660,647	
1.3.087.09.050.03 - STS.1256: TRACTION POWER SUPPL	9,889,014	9,885,014	0	0	9,885,014	4,000	
1.3.087.09.050.04 - STS.1256: TRACTION POWER DISTRIBUTION	6,099,675	5,814,175	74,999	214,841	6,029,016	70,659	
1.3.087.09.050.05 - STS.1256: COMMUNICATIONS	7,996,237	7,810,152	200	109,065	7,919,217	77,020	
1.3.087.09.050.07 - STS.1256: CENTRAL CONTROL	2,614,586	2,527,686	0	50,000	2,577,686	36,900	
87 - SURFACE TRACKWORK AND SYSTEMS (STS) CMODs	121,805,969	135,326,000	2,648,059	4,870,203	140,196,203	(18,390,234)	
1.3.087.89.020.03 - CMOD:STS.1256: UNDERGROUND STATION	(4,876,785)	(4,876,785)	0	0	(4,876,785)	0	
1.3.087.89.040.01 - CMOD:STS.1256: DEMOLITION, CLEARING, EARTHWORK	399,000	399,000	0	0	399,000	0	
1.3.087.89.040.02 - CMOD:STS.1256: SITE UTILITIES, UTILITY RELOCA	1,482,322	1,472,227	0	10,095	1,482,322	0	
1.3.087.89.040.03 - CMOD:STS.1256: HAZARDOUS MATERIALS	18,221	18,221	0	0	18,221	0	
1.3.087.89.040.07 - CMOD:STS.1256: AUTOMOBILE BUS ACCE	0	17,415,829	2,504,694	3,645,011	21,060,840	(21,060,840)	
1.3.087.89.040.08 - CMOD:STS.1256: TEMPORARY FACILITIES	124,730,194	120,891,626	143,365	1,192,670	122,084,295	2,645,899	74a
1.3.087.89.050.01 - CMOD:STS.1256: TRAIN CONTROL	(17,776,769)	-17,801,477	0	0	-17,801,477	24,708	
1.3.087.89.050.02 - CMOD:STS.1256: TRAFFIC SIGNALS AND	242,427	220,000	0	22,427	242,427	0	
1.3.087.89.050.05 - CMOD:STS.1256: COMMUNICATIONS	17,587,360	17,587,360	0	0	17,587,360	0	
1.3.087.99.020.01 - STS.1256: AC: ALLOC CONTING	(19,152,467)	0	0	0	0	(19,152,467)	75
88 - STATIONS CONTRACT 1300	2,435,063	2,557,792	0	0	2,557,792	(122,729)	
1.3.088.06.080.04 - CN1300 CONSTRUCTION TRAILER [68CPT5441316.CPT5441316]	80,000	0	0	0	0	80,000	
1.3.088.06.080.04 - DT-CN1300 COMMUNICATIONS INSTALL [68CPT5441317.CPT544	1,430,594	1,784,103	0	0	1,784,103	(353,509)	
1.3.088.06.080.04 - MTA Communications - Business Liaison to support CN1300 CON[68C	420,000	345,739	0	0	345,739	74,261	
1.3.088.06.080.04 - IT-CN1300 Installation [68CPT5441319.CPT5441319]	448,371	382,655	0	0	382,655	65,716	
1.3.088.06.080.04 - CN1300 Installation Mainteanance [68CPT5441320.CPT5441320]	25,000	4,659	0	0	4,659	20,341	
1.3.088.06.080.04 - DT Support - Stations [68CPT544135.CPT5441325]	31,098	40,635	0	0	40,635	(9,537)	
141 - CONSTRUCTION ADMINISTRATION	0	0	0	0	0	0	l
1.3.141.97.080.04 - CONSTR.ADMIN:ALLOC CONTING	0	0			0	0	75a
142 - LEGAL/PERMITS	2,014,204	0	0	0	0	2,014,204	
1.3.142.01.080.06 - LGL.PRMTSF:LEGAL; PERMITS	2,014,204	0	0	0	0	2,014,204	İ
144 - STARTUP	8,300,329	188,758	0	0	188,758	8,111,571	
1.3.144.01.080.08 - STRT: STARTUP (SFMTA Transit)	6,941,907	,	-	0	1	, ,	

					ĺ		
[A] Cost Account Description	[B]	[C]	[D]	[E]	[ <b>F</b> ]	[G]	0.0.07
	Dec 2021						COST REPORT
	Budget	PRIOR MONTH Total	PRIOR MONTH Mandhlar	CURRENT	CURRENT Total	VARIANCE (B - F)	NOTES
	(YOE)	MONTH Total	MONTH Monthly	Monthly		. ,	
1.3.144.97.080.08 - STRTA: AC STARTUP ALLOC CONTIN	1,358,422	0			0	-,,	
151 - TEMPORARY LICENSE AGREEMENT	17,000	0	0	0	0	17,000	
1.3.151.01.080.06 - TEMP.LICPORARY LICENSE AGREEME	17,000	0	0	0	0	17,000	
170 - COMMUNICATIONS CONNECTIONS	10,599,579	2,899,593	0	0	2,899,593	7,699,986	
1.3.170.01.050.04 - COMM.CONNN:COMMUNICATION CONN	5,757,629	0	0	0	0	5,757,629	
1.3.170.01.050.05 - CSP Radio Design	641,950	641,950	0	0	641,950	0	
1.3.170.01.050.05 - CSP Radio Cable	377,788	337,643	0	0	337,643	40,145	
1.3.170.01.050.05 - CSP Radio Procurement	3,822,212	1,920,000	0	0	1,920,000	1,902,212	
181 - AON RISK INSURANCE CS 163	26,803,757	26,792,944	0	0	26,792,944	10,813	
1.3.181.01.040.08 - AON.CS163 AON RISK INS.	26,778,757	26,767,944	0	0	26,767,944	10,813	
1.3.181.01.080.03 - AON.CS171 AON RISK INS. STUDY	25,000	25,000	0	0	25,000	0	
191 - FARE COLLECTION CONTRACTOR	5,400,000	366,130	0	0	366,130	5,033,871	
1.3.191.01.050.06 - FARE.CONSUL:FARE COLLECTION	5,400,000	366,130	0	0	366,130	5,033,871	
192 - THALES T&S CENTRAL CONTROL	28,921,326	22,353,785	0	0	22,353,785	6,567,542	
1.3.192.01.050.01 - THALES T&S ATCS	487,972	106,179	0	0	106,179	381,793	
1.3.192.01.050.01 - CN1266-2 Advanced Train Control System (ATCS) - Implementation	25,007,930	19,130,974	0	0	19,130,974	5,876,956	
1.3.192.01.050.01 - CN1266-1 Advanced Train Control System (ATCS) - Equipment	3,425,424	3,116,632	0	0	3,116,632	308,792	
202 - JOC2-022.0	63,938	0	0	0	0	63,938	
1.3.202.01.040.02 - JOC2-022:15&22 POTHOLING UTIL1 LGHT FNDS	63,938	0	0	0	0	63,938	
203 - JOC2-029.0	53,317	0	0	0	0	53,317	
1.3.203.07.040.02 - JOC0292-029: RELOCATE VAULTS-S	53,317	0	0	0	0	53,317	
302 - PG&E	1,988,173	3,874,699	0	0	3,874,699	(1,886,526)	
1.3.302.03.050.03 - PGE PERMANENT POWER UMS	(2,350,000)	0	0	0	0	(2,350,000)	
1.3.302.03.050.03 - PGE POWER FEED UMS	2,959,826	1,305,477	0	0	1,305,477	1,654,349	
1.3.302.04.050.03 - PGE PERMANENT POWER CTS	(2.350.000)	0	0	0	0	(2.350.000)	
1.3.302.04.050.03 - PGE POWER FEED CTS	2,959,826	0	0	0	0	2,959,826	
1.3.302.05.050.03 - PGE PERMANENT POWER YBM	(2,368,540)	0	0	0	0	(2,368,540)	
1.3.302.05.050.03 - PGE POWER FEED YBM	3,125,222	2,569,222	0	0	2,569,222	556,000	
1.3.302.09.050.03 - PGE POWER FEED STS	11,839	0	0	0	0	11,839	
331 - BAY AREA RAPID TRANSIT (BART)	951,356	476,611	0	0	476,611	474,745	
1.3.331.01.080.04 - CM:SFMTA LABOR-ENG SVCS-IRP/BART/SF	50,000	33.152	0	0	33,152	16,848	
1.3.331.01.080.06 - CM: BAY AREA RAPID TRANSIT (BART) [122A]	901,356	443,459	0	0	443,459	457,897	
333 - AMERICAN PUBLIC TRANSP. ASSOCIATION (APTA) CS-APTA	146,500	62,112	0	0	62,112	84,388	
1.3.333.01.080.03 - APTA:APTA - IRP [2G]	46,500	31,054	0	0	31,054	15,446	
1.3.333.01.080.03 - APTA:APTA - IRP [2C]	100,000	31,058	0	0	31,058	68,942	
334 - BART FARE COLLECTION SYSTEM	700,000	475,136	0	0	475,136	224,864	
1.3.334.01.050.06 - BART:BART FARE COLLECTION EOP	700,000	475,136	0	0	475,136	224,864	
401 - ECONOMIC AND WORKFORCE DEVELOPMENT (EWD)	17,600	17,600	0	0	17,600	0	
1.3.401.01.080.04 - EWD: MAYORS OFFICE ECON DEV	17,600	17,600	0	0	17,600	0	
402 - DEPARTMENT OF TECHNOLOGY	242,371	250,534	0	0	250,534	(8,163)	
1.3.402.07.050.04 - DT:1UTL:COMM. CONNECTIONS	166,756	179,179	0	0	179,179	(12,423)	
1.3.402.07.050.04 - DT:101L:COMM. CONNECTIONS	· · · · · ·	71,354	0	0	,	N 1 1	
1.5.402.00.050.04 - D1.2011.COMINI.COMMECTIONS	75,615	/1,354	0	0	71,354	4,261	I

central subway

Connecting people. Connecting communities.

-			ACTUA	L COSTS			<u> </u>
[A] Cost Account Description	[B] Dec 2021 Budget	[C] PRIOR	[D] PRIOR	[E] CURRENT	[F] CURRENT	[G] VARIANCE	COST REPORT
	(YOE)	MONTH Total	MONTH Monthly	Monthly	Total	( <b>B</b> - <b>F</b> )	NOTES
404 - DEPARTMENT OF BUILDING INSPECTION (DBI)	1,204,081	1,204,081	0	0	1,204,081	0	1
1.3.404.01.080.06 - DPT OF BUILDING INSPECTION	1,204,081	1,204,081	0	0	1,204,081	0	1
491 - FORM B - REIMBURSEMENT	(12,227,954)	0	0	0	0	(12,227,954)	í
1.3.491.02.040.02 - FORMB - CONTRACT 1252 UTILITY REIMBUR	(254,050)	0	0	0	0	(254,050)	76
1.3.491.03.040.02 - FORMB - UMS:CONTRACT 1300 UTILITY REIMBURSEMENT	(528,370)	0	0	0	0	(528,370)	77
1.3.491.04.040.02 - FORMB - CTS:CONTRACT 1300 UTILITY REIMBURSEMENT	(451,703)	0	0	0	0	(451,703)	78
1.3.491.05.040.02 - FORMB - YBM:CONTRACT 1300 UTILITY REIMBURSEMENT	(100,000)	0	0	0	0	(100,000)	79
1.3.491.06.040.02 - FORMB - CONTRACT 1300 UTILITY REIMBUR	0	0	0	0	0	0	80
1.3.491.07.040.02 - FORMB - CONTRACT 1250 UTILITY REIMBUR	(2,275,419)	0	0	0	0	(2,275,419)	81
1.3.491.08.040.02 - FORMB - CONTRACT 1251 UTILITY REIMBUR	(7,618,412)	0	0	0	0	(7,618,412)	82
1.3.491.09.040.02 - FORMB - STS:CONTRACT 1300 UTILITY REIMBURSEMENT	(1,000,000)	0	0	0	0	(1,000,000)	83
TOTAL CONSTRUCTION PHASE	1,670,593,425	1,665,536,741	4,418,082	8,500,518	1,674,037,259	(3,443,834)	i
1.4.091.01.070.01 - LRVS: LIGHT RAIL VEHICLES RFP [34B]	1,325,000	1,319,773	0	0	1,319,773	5,227	Γ
1.4.091.01.070.01 - LRVS: LIGHT RAIL VEHICLES PROJECT MGT [68E]	828,009	828,009	0	0	828,009	(0)	1
1.4.091.01.070.01 - LRVS: LRV PROCUREMENT ODC	25,000	0	0	0	0	25,000	
1.4.091.01.070.01 - LRVS: LRV PROCUREMENT	9,821,991	9,781,465	0	0	9,781,465	40,526	
1.4.091.97.070.01 - LRVA:AC: VEHICLES ALLOC CONTI	0	0	0	0	0	0	26
TOTAL VEHICLES	12,000,000	11,929,247	0	0	11,929,247	70,753	
1.5.015.01.060.01 - RE: EASEMENT ACQUISIT	400,000	322,939	0	0	322,939	77,061	
1.5.015.01.060.01 - RE: REAL EST SITE ACQ	15,955,138	14,224,616	0	0	14,224,616	1,730,522	
1.5.015.01.060.01 - RE: REAL ESTATE	766,272	766,272	0	0	766,272	0	
1.5.015.01.060.01 - RE: REC & PARK MOU	6,987,624	7,057,399	0	0	7,057,399	(69,775)	1
1.5.015.01.060.01 - RE:-DEPT OF TRANSPOR	2,686,000	2,686,000	0	0	2,686,000	0	
1.5.015.01.060.01 - RE:-LICENSES FEES	400,000	381,311	0	0	381,311	18,689	
1.5.023.01.060.01 - ATTY:REAL ES	2,764,872	2,764,872	0	0	2,764,872	0	
1.5.101.01.060.02 - RES.RELO: RELOCATION COST	1,275,200	1,289,701	0	0	1,289,701	(14,501)	1
1.5.102.01.060.02 - COMM.RELO-RELOC COMMERCIAL	905,311	1,119,729	0	0	1,119,729	(214,418)	)
TOTAL ROW, LAND, EXISTING IMPROVEMENTS	32,140,418	30,612,840	0	0	30,612,840	1,527,578	
90 - CONTINGENCY		0	0	0	0	23,923,431	┣──
1.7.500.91.090.00 - UNALLOCATED CONTINGENCY	23,923,431	0	0	0	0	23,923,431	84
TOTAL ALLOCATED CONTINGENCY	25,925,451					25,925,431	84
TOTAL PROJECT COST	1,900,275,322	1,868,654,954	4,418,082	8,500,518	1,877,155,472	23,119,849	

# central subway

7.1 P	rogram Project Budget
1	The Central Subway Project (CSP) ( SFMTA Capital Program CPT 544 ) is defined in the FTA-SFMTA October 2012 Full Funding Grant Agreement with a budget of \$1.578 billion.
	The TBM Retrieval Shaft Relocation (SFMTA Capital Program CPT 690) is one of four capital projects that is related to CSP. These projects are reported for background information as needed outside of the main body of the Project Monthly Progress Report.
3	The Chinatown Plaza (CPT 718) is for Chinatown Station enhancement capital project. The project has funding outside of the Central Subway Project. The construction is carried out in Contract 1300 Contract Modifications.
4	CPT 665 is a Real Estate project to relocation in compliance with California regulations for business relocations but outside of the Central Subway Project as defined by the FTA FFGA.
5	CPT 705 is an SFMTA capital improvement between the Agency and community stakeholders outside of the Central Subway Project.
6	Utility company reimbursements (Form B) result in funds received for work carried out on behalf of utilities concurrent to CSP work to achieve efficiencies.
	PG&E Power Feed reimbursement funds are the refunds from PG&E when completion of Stations construction and switch to permanent power.
8	BART Elevator funds are reimbursements for work carried out on behalf of BART to install BART Powell Street Station elevator.
9	The Tutor Perini - CAD Files funds are the result of payments by the contractor for project documentation not included in the contract.
10	SFPUC Sewer Main funds are reimbursements for work carried out on behalf of San Francisco PUC (includes 10% construction contingency).
	Traffic Effectiveness Project funded Contract Modification #40 for Culvert, Street & Sidewalk Restoration in North Beach are reimbursements for work carried out in Contract 1252 on behalf of SFMTA SSD.
12	SFPUC 24" Water Main funds are reimbursements for work carried out in Contract 1252 Contract Modification #41 on behalf of San Francisco PUC (includes construction management cost).
1.3	SFPUC North Beach 24" Water Main Additional Work funds are reimbursements for work carried out in Contract 1252 Contract Modification #48 on behalf of San Francisco PUC (includes construction management cost).
14	CN1300 Contract Modification #6 is funded by Chinatown Plaza (CPT 718) project.
15	Traffic Effectiveness Project funded Contract Modification #51 for support for North Beach Restoration, OCS and Streetlighting which are reimbursements for work carried out in Contract 1252.
16	Public Works' funds are for reimbursements for work carried out on behalf of Public Works MOU for Water Line above YBM Station.
17	SFWD funded Contract Modification #60 for 8' water line at the intersection of Fourth and Jessie Street which are reimbursements for work carried out in Contract 1252.
17a	The Chinatown Plaza (CPT 718) is used for Chinatown Station enhancement. The project has funding outside of the Central Subway Project. The construction is carried out in Contract 1300 Contract Modifications. CMOD#123 is being partially funded by CPT718 funding.

# central o subway

7.4 C	ontingency Management Trend Report
18	In Oct 2014 Report, updated Contract 1250 contract cost to segregate contract amount and contract modification amount. Note that September 2013 Supplemental Authorized Contingency "column f" did not include completed contract.
19	In Oct 2014 Report, updated Contract 1251 contract cost to segregate contract amount and contract modification amount. Note that September 2013 Supplemental Authorized Contingency "column f" did not include completed contract.
20	Contract 1252 Original Contract Value "column a" and Original Contingency "column f" did not match September 2013 Supplemental due to Supplemental were used the revised value to reflect Contract Modifications #3-#18. Reduced Contract 1252 contingency to reflect CMod #20 for retrieval shaft relocation cost \$5.15M funded by CPT690, CMod #40 for Culvert, Street & Sidewalk Restoration cost \$694,651 funded by Traffic Effectiveness Project (TEP), and CMod #41 for install 24" Water Main in North Beach cost \$328,860 funded by SFPUC. In August 2015 report, release \$15M CN1252 Tunnel assigned contingency to program unallocated contingency. In March 2106 report, reduced Contract 1252 contingency by \$377,435 cost to reflect certification of five CMODS. CMod#49, #52 and #53 total \$221,967 are funded by CPS. CMod#51 Support for North Beach Restoration, OCS and Streetlighting cost of \$155,468 is being funded by TEP. Released \$155,468 CN1252 allocated contingency to program's unallocated contingency. In May 2016 report, reduced Contract 1252 contingency by \$185,913 cost to reflect certification of two CMODS. In July 2016 report, increased Contract 1252 contingency by \$15,259 cost to reflect certification of one CMOD. In October 2016 report, increased Contract 1252 contingency by \$131,715 cost to reflect certification of two CMODS.
21	BART Elevator scope and SFPUC Sewer Main scope is in Contract 1300; effort will be funded by BART. In January 2015 Report, corrected Station Contract value to match awarded amount. In March 2019, \$18,036,709 was taken out of original contract of \$879,676,400 due to ATCS no longer being done by Tutor hence new revised budget of \$861,639,691. In August 2019, used new methodology to report on the potential changes to our contract cost. See backup via SCC codes. The budget number in cell m14 has also been updated to reflect the true cost.
	In March 2016 Report, lowered Contract 1300 Stations CTS contingency by \$75,000 because Contract Modification #6 was funded by Project CPT718. In Nov 2016 report, reversed moving contingency.
23	In December 2017 Report, \$1,060,000 Job Readiness Budget is shown as an approved change in Column "b". In March 2019 report, \$18,036,709 taken out of Tutor contract (STS package) and put into unallocated contingency. We then used the same amount from unallocated contingency, \$18,036,709 and moved to its own line for the ATCS (advanced train control system) contract. As of March 2019, Tutor has not given us credit for the \$18,036,709 that is still sitting on the STS AL-14 bid item. That bid item should not be \$25M but instead be \$7,054,078 to reflect amount we have previously paid out. We will continue to monitor the STS-AL bid item to make sure Tutor corrects the amount. In August 2019, we are showing the \$4,841,950 from unallocated program contingency being moved to SCC 50 Systems category.
	In December 2017 Report, there is a change in Column "f" and Column "h" to reflect reporting to include CN1250 and CN1251. Prior to this, Column "f" and Column "h" reporting excluded CN1250 and CN1251.

# central subway

25	In April 2015 report, real estate budget stated in RAMP Rev5 is \$36.7M, including \$1M contingency. The cost workbook ROW & contingency budget reflects this with \$36,511,799 and \$1,000,000 respectively. Revised cost book ROW budget & contingency to be \$37,511,799. The \$4,265,478 Caltrans lease savings is allocated to ROW allocated contingency. In February 2017, released \$5,265,478 from completed phase Real Estate assigned contingency to program unallocated contingency. In September 2020, reprogrammed, re-aligned and re-adjusted the allocated STS contingency to increase by \$22,708,106 due to funding received.
26	In Dec 2014 Report, redistributed LRV budget to reflect recent firm bid cost per vehicle (\$3,327,250/unit) from vehicle procurement contract award. (SFMTA Board meeting 15JUL14, calendar item #11). Vehicle line item total budget remains unchanged, redistributed fund by reducing base amount to \$13,309,000, column "c" and increased allocated contingency column "h", by same amount. In Dec 2018 Report, increased LRV budget by \$3,491,000 to reflect final costs of vehicles (\$4,200,000/unit) for vehicle procurement contract to \$16,800,000. Reduced LRV contract and transferred the \$9,585,653 from LRV contingency to unprogrammed contingency.
26a	In July 2018 Report, increased SCC 80 Professional Services category budget by \$2,263,498 due to additional costs related to CN1300 stations; cost was transferred from program unallocated contingency. In August 2019 report, we are realigned and adjusted the allocated contingency for Professional Services and moved to approved changes column.
27	In Oct 2014 Report, made two corrections: i) revised Professional Services, Original Contract Value "column a" from \$310,518,041 to \$310,618,041, ii) revised Original Cogency. "column f" unallocated contingency from \$3,883,481 to \$3,845,945. In April 2015 report, used \$500K program contingency for CS-175 Bayland Soil Process contract. In August 2015 Report, added \$15M from Contract 1252. In March 2016 Report, the \$155,468 costs funded by other project offset credits added to program's unallocated contingency. In August 2016 Report, used \$15M to UMS contingency and \$5M to CTS contingency. In February 2017, increased \$5,265,478 from real estate contingency to program unallocated contingency and used \$1M for CN1300 Job Readiness Program contract. In July 2018 report, used \$2,263,498 to increase SCC 80 Professional Services category regarding matters related to stations from program unallocated contingency. In August 2019 report, used \$4,841,950 to increased SCC 50 Systems category regarding matters related to CSP Radio from program unallocated contingency.
28	The total Central Subway Project budget of \$1.578 billion, based on the October 2012 FFGA with the FTA, is the primary MPR report reference. In September 2020, the project budget increased from \$1.578 billion to \$1.601 billion due to additional funding. In October 2020, the project budget increased from \$1.601 billion to \$1.665 billion due to additional funding. In January 2021, the project budget increased from \$1.691 billion due to additional funding. In February 2021, the project budget increased from \$1.691 billion due to additional funding. In February 2021, the project budget increased from \$1.698 billion to \$1.698 billion due to additional funding. In March 2021, the project budget increased from \$1.698 billion due to additional funding. In April 2021, the project budget increased from \$1.806 billion to \$1.877 billion due to additional funding.
29	Estimate at Completion is shown at Column "e".
30	Estimate at Completion vs. Budget variance is shown at Column "k".
7.5 C	ontract Modification/Trend Log - Contract 1300 Stations
31	Reported all trend cost for Contractor Change Order Requests and Proposed Contract Change and applied probability to forecasted trends. In April 2016 Report, reviewed probability formula and adjusted cost. In May 2017, updated probability formula and adjusted cost.

# central central

7.6 B	udget Revisions: Report Sorted by Construction Packages
32	In Dec 2014 Report, reduced CN1252 allocated contingency by \$28K to execute Contract Modification #46, see Report 7.5 Detail Contingency Usage Report. In August 2015 report, release \$15M CN1252 Tunnel assigned contingency to program unallocated contingency. In March 2016 report, five contract modifications certified totaling \$377,435 of which \$155,468 is using another source of funding. Released \$155,648 from CN1252 Tunnel assigned contingency to program unallocated contingency. In May 2016 Report, reduced CN1252 allocated contingency by \$186K to execute Contract Modification #54 and #55, see Report 7.5 Detail Contingency Usage Report. In October 2016 Report, increased CN1252 allocated contingency by \$319,658 to execute three contract modifications (#57, #58 and #59), see Report 7.5 Detail Contingency Usage Report. In March 2018 Report, increased CN1252 allocated contingency by \$131,715 to execute two contract modifications (#61 and #62), see Report 7.5 Detail Contingency Usage Report. In December 2018 Report, released CN1252 allocated contingency of \$966,431 to program unallocated contingency.
33	In February 2017 report, initiated budget from program unallocated contingencies for CN1300 Job Readiness Program. CN1300 Job Readiness Program budget was part of CN1300 base value, a deduction contract modification will lower CN1300 contract value.
	In April 2015, initiated budget from program unallocated contingencies for CS-175 Bayland Soil Process contract, refer to Note 20.
34	
	In March 2019, initiated transfer due to budget being withdrawn from Tutor contract (STS package) to fund the Advanced Train
0.4	Control System contract amount of \$18,036,709. CN1266-2 Advanced Train Control System (ATCS) Implementation for
34a	\$14,611,285 and CN1266-1 Advanced Train Control System (ATCS) Equipment for \$3,425,424. In December 2018, initiated budget from program unallocated contingencies for AON Risk Insurance, refer to Note 20.
	In December 2010, initiated budget nom program unanocated contingencies for AON Misk insurance, refer to Note 20.
34b	
	In February 2017, released completed phase real estate assigned contingency \$5,265,478 to program unallocated contingency.
35	
	In Dec 2014 Report, redistributed LRV budget to reflect recent firm bid cost per vehicle (\$3,327,250/unit) from vehicle procurement contract award. (SFMTA Board meeting 15JUL14, calendar item #11). Vehicle line item total budget remains unchanged,
	redistributed fund by reducing base amount to \$13,309,000 and increased allocated contingency by same amount. In December
	2018 Report, adjusted budget from \$13,309,000 to \$16,800,000 from allocated contingency. Took the remaining allocated
	contingency of \$9,585,653 and moved it to program unallocated contingency. In January 2021, reduced the LRV budget by \$4.8M
20	and moved to CN1300 STS contingency. The adjusted budget for LRV went from \$16.8M to \$12M.
36	In August 2019 Report, utilized the contingency of \$16,862,657 from 80.03 Project Management budget and 80.04 Construction
	Management budget and redistributed funds to align with AECOM budget to reflect true costs plus additional \$12,000,000 in 2019
36a	annual work plan.

# central Csubway

#### Connecting people. Connecting communities.

contingency to CN1300 STS contingency.

38

In October 2016 report, 1252 program contingency increased by \$319,658 due to execution of three contract modifications as credit offsets. In November 2016 report, took away \$75,000 funding from program's unallocated contingency and moved to CTS allocated contingency. In February 2017 report, initiated budget from program unallocated contingencies for CN1300 Job Readiness Program. CN1300 Job Readiness Program budget was part of CN1300 base value, a deduction contract modification will lower CN1300 contract value. Also released \$5,265,478 assigned real estate contingency to program unallocated contingency. In June 2017, initiated budget from Contract 1251's contract value (true final administrative close out cost) to program unallocated contingency, a deduction contract modification that lowered CN1251's contract value by \$125,501. In March 2018 report, 1252 program contingency increased by \$131,715 due to execution of two contract modifications as credit offsets. In July 2018, increased SCC category Professional Services in 80.04 Construction Management by \$2,263,498 by reducing program unallocated contingency. In August 2019, increased SCC category Other Construction in 50.05 CSP Radio by \$4,841,950 by reducing program unallocated 37 contingency. In April 2015 report, program contingency decreased by \$500,000. In August 2015 report, release \$15M CN1252 Tunnel assigned contingency to program unallocated contingency. In March 2016 report, released \$155,468 from Contract 1252 Tunnel assigned contingency and \$75,000 from Contract 1300 Stations assigned contingency totaling \$230,956. In August 2016, released a total of \$20M unassigned contingency to assigned contingency; \$15M to CN1300 UMS station and \$5M to CTS station. In February 2017 report, initiated budget from program unallocated contingencies for CN1300 Job Readiness Program. CN1300 Job Readiness Program budget was part of CN1300 base value, a deduction contract modification will lower CN1300 contract value. Also released \$5,265,478 assigned real estate contingency to program unallocated contingency. In July 2017, increased program unallocated contingency by \$125,501 due to CN1251's revised contract value. In July 2018, reduced program unallocated contingency by \$2,263,498 to fund additional costs for SCC category Professional Services in 80.04 Construction Managment. In December 2018, reallocated CN1252 budget of 2,402,247 (due to closeout cmod reduction of 1,435,816 and contingency release of 966,430) and

LRV budget contingency of 9,585,653 and released a total of 11,987,900 to unprogrammed contingency. In August 2019, reducted program contingency by \$4,841,950 to fund additional costs for SCC category Other Construction in 50.05 to fund CSP Radio related services. In August 2020, used \$5.25M of unprogrammed contingency to fund AECOM 2020 AWP \$4.5M and AECOM 2020 ODC \$750K. In October 2020, added \$20,265, 846 to unprogrammed contingency. In January 2021, moved \$200K from unprogrammed

#### 7.7 Budget Expenditures by SCC Codes

In March 2017, added new columns for "Supplemental 2013 Budget" and "Remaining Budget". In April, added new column for "Contingency". In May 2017, added new column for "Report Note". In May 2017, breakdown the combined SCC codes 10 to 50 into individual row for 10, 20, 40, 50 categories. Assigned SCC code to all CN1300 potential changes. Contract 1300 Station assigned contingency SCC are 20.01 and 20.03. The budget transfer is using assigned contingency to process contract modifications. In June 2017, adjusted and realigned SCC codes. In July 2018, the budget transfer is using SCC 90 program unallocated contingency to process an increase in budget for category SCC 80.03-90.04 PM For Design & Construction. In March 2019, added \$18,036,709 from taking out the ATCS from Tutor contract. The budget transfer was used to create a stand alone line for ATCS work in 50.01 under Thales. In August 2020, used \$5.25M of unprogrammed contingency to create AECOM 2020 AWP \$4.5M and AECOM 2020 ODC \$750K. In October 2020, used \$32M of unprogrammed contigency to increase the contingencies for CN1300 CTS, YBM and STS station; increased AECOM 2020 AWP & ODC by \$6M; increased CS 155.2 by \$3,728,919 and added \$20,265,846 to 39 unprogrammed contingency. In January 2021, received \$26M funding and increased the contingency for CN1300 STS station: lowered the LRV budget by \$4.8M and reduced the unprogrammed programmed contingency by \$200K and transferred the \$5M to increased the contingency for CN1300 STS. In February 2021, received \$6.6M funding and increased contingency for CN1300 STS station. In March 2021, received \$108,266,568 funding and increased budget for ATCS by \$1M, contingency for CN1300 CTS station by \$93,961,494, fully funded CSDG by \$3,556,243, fully funded HNTB by \$3,160,710, AECOM 2020 AWP by \$2,588,121 and AECOM 2021 AWP by \$3M and ODC by \$1M. In April 2021, received \$71,600,000 funding and increased budget for ATCS by \$8.5M, PM \$1M, CM \$1M, \$29.1M to CTS contingency and \$32M to STS contingency. In October 2021, the current funding level to date has already been fully met which includes excess federal funds consisting of FTA 5309 Capital Investment Grant of \$23,121,562. The total revised project budget is currently \$1.900 billion, \$9 million above the original \$1.891 billion of the project budget due to extra funds received that will be included in contingency.

#### 7.9 Detail Monthly Expenditure Report

Phase 1 Preliminary Engineering

	In February 2017, line item budget was adjusted to line-up expenditures.
40	Famis cost for Preliminary Engineering (PE) is \$48,210,903.71. Cost Report for Preliminary Engineering (PE) is \$46,542,060. Some

Design cost reported in Famis were moved to Design Phase.

Phase 2 Design Phase

41 Famis cost adjustment to transfer Project Management cost from July 2013 to Phase 3 Construction Phase.

Famis Phase 1 PE Index Code: 357906.CPT5441112 cost is \$10,222,939

42 \$8,949,300 is reported in Cost Report Phase 1 PE and the balance of \$1,273,639 is reported in Phase 2 Design.

1.2.021.01.080.03 - FD:CTYCO-ARTS COMMISSION [357909ART001.CPT5441227]:

FAMIS: \$1,425,167

Cost Report: \$1,425,167 cost is reported in Phase 2 Design, 1.2.021.01.080.03

Cost Transfer: Remaining cost is reported in Phase 3 Construction, 1.3.021.01.080.03 - ARTS:CTYCO-ARTS COMMISSION 43 [357909ART001.CPT5441227]

In December 2016 Report, Central Subway Project has re-activated CSA Audit Work Order to perform overhead audit for three 44 consultant forms.

# central cost

	1.2.055.01.080.02 - FD:ODCs - 651 BRANNAN STREET [35CPT5441241.CPT5441241]:
	FAMIS: \$2,294,910
	Cost Report: \$2,294,910 1.2.055.01.080.02
	Cost Transfer: Future costs to be allocated to 1.3.055.01.080.02 - FD:ODCs - 651 BRANNAN STREET
45	[35CPT5441241.CPT5441241]
	1.2.063.01.080.03 - AECOM.CS149 OM-EPC JV CS149-PM [68CPT544133D.CPT544133D]:
	FAMIS: \$4,698,167
	Cost Report: \$4,698,167 on 1.2.063.01.080.03
46	Cost Transfer: Future costs to 1.3.063.01.080.03 - AECOM.CS149 OM-EPC JV CS149-PM [68CPT544133D.CPT544133D]
47	AVA Cost \$395,204 is reported in Phase 2 Final Design 1.2.066.01.080.03
48	In January 2017 Report, remove variance amount of (\$920,555) that was incorrectly reported in August 2016.
	1.2.071.01.080.02 - FD:FINAL DESIGN-DP1 [35CPT5441232.CPT5441232]:
	FAMIS: \$5,608,147
	Cost Report: \$5,469,336
49	Cost Transfer: \$138,811 to 1.3.071.01.080.04 - FD:FINAL DESIGN-DP1 [35CPT5441232.CPT5441232]
	1.2.072.01.080.02 - FD:FINAL DESIGN-DP2 [35CPT5441233.CPT5441233]:
	FAMIS: \$26,268,511
	COST REPORT: \$26,220,609
50	COST TRANSFER: \$47,902 to 1.3.072.01.080.04 - FD:FINAL DESIGN-DP2 [35CPT5441233.CPT5441233]
	1.2.073.01.080.02 - FD:FINAL DESIGN-DP3 [35CPT5441236.CPT5441236]:
	FAMIS: \$11,502,372
	COST REPORT: \$11,432,312
	COST TRANSFER: \$70,060 to 1.3.073.01.080.04 - CM: DP3 [35CPT5441236.CPT5441236]
Phase	e 3 Construction Phase
	1.3.021.01.080.03 - ARTS:CTYCO-ARTS COMMISSION [357909ART001.CPT5441227]:
	FAMIS: \$1,525,982
	Cost Report: \$1,425,167 1.2.021.01.080.03
52	Cost Transfer: any future costs to 1.3.021.01.080.03
	In January 2017 Report, revised SCC Code from 1.2.032.02.080.02 -1424J-BOE LABOR [PWE1X5MPFUNA.CPT544112B112] to
	1.3.032.06.080.04 to correct incorrect SCC assignment for DPW support to construction phase.
53	
	In January 2017 Report, revised SCC Code from 1.2.032.02.080.02 -1424J-BOE LABOR [PWE1X5MPFUNA.CPT544112C112] to
	1.3.032.06.080.04 to correct incorrect SCC assignment for DPW support to construction phase.
54	
	In January 2017 Report, revised SCC Code from 1.2.032.02.080.02 -1424J-BOE LABOR [PWE1X5MPFUNA.CPT544112D112] to
55	1.3.032.06.080.04 to correct incorrect SCC assignment for DPW support to construction phase.
	In January 2017 Report, revised SCC Code from 1.2.032.02.080.02 -1424J-BOE LABOR [PWE1X5MPFUNA.CPT544112E112] to
	1.3.032.06.080.04 to correct incorrect SCC assignment for DPW support to construction phase.
56	• • •
L	

# central cost

-	
	In January 2017 Report, revised SCC Code from 1.2.032.02.080.02 -1424J-BOE LABOR [PWE1X5MPFUNA.CPT544112F112] to
	1.3.032.06.080.04 to correct incorrect SCC assignment for DPW support to construction phase.
57	
	In January 2017 Report, revised SCC Code from 1.2.032.02.080.02 -1424J-BOE LABOR [PWE1X5MPFUNA.CPT544112G112] to
	1.3.032.06.080.04 to correct incorrect SCC assignment for DPW support to construction phase.
58	
00	1.3.055.01.080.02 - FD:ODCs - 651 BRANNAN STREET [35CPT5441241.CPT5441241]:
	FAMIS: \$2,294,910
50	Cost Report: \$2,294,910 1.2.055.01.080.02 - FD:ODCs - 651 BRANNAN STREET [35CPT5441241.CPT5441241]
59	Cost Transfer: Future costs to be allocated to 1.3.055.01.080.02
	1.3.063.01.080.03 - AECOM.CS149 OM-EPC JV CS149-PM [68CPT544133D.CPT544133D]:
	FAMIS: \$4,698,167
	Cost Report: \$4,698,167 on 1.2.063.01.080.03
60	Cost Transfer: Future costs to 1.3.063.01.080.03 - AECOM.CS149 OM-EPC JV CS149-PM [68CPT544133D.CPT544133D]
	In February 2017, transferred \$1,060,000 from programs unallocated contingency to initiate CN1300 JOB READINESS contracts,
61	(cost account code 1.3.064.06.040.08). A deductive Construction Modification to CN1300 will process.
62	Used \$500K program contingency for CS-175 Bayland Soil Process contract. Refer to Report Notes #20.
	1.3.071.01.080.04 - FD:FINAL DESIGN-DP1 [35CPT5441232.CPT5441232]:
	FAMIS: \$5,608,147
	Cost Report: \$5,469,336
63	Cost Transfer: \$138,811 to 1.3.071.01.080.04 - FD:FINAL DESIGN-DP1 [35CPT5441232.CPT5441232]
00	1.3.072.01.080.04 - FD:FINAL DESIGN-DP2 [35CPT5441233.CPT5441233]:
	FAMIS: \$26,268,511
	COST REPORT: \$26,220,609
64	
04	COST TRANSFER: \$47,902 to 1.3.072.01.080.04 - FD:FINAL DESIGN-DP2 [35CPT5441233.CPT5441233]
65	Contract 1251 Final cost is \$20,794,582.
00	In Marsh 2040, July 2040 and October 2040, contract 4050 medifications budget and extuals have been realized and adjusted to
00	In March 2016, July 2016 and October 2016, contract 1252 modifications budget and actuals have been realigned and adjusted to
66	reflect actuals costs.
	In March 2016, July 2016 and October 2016, contract 1252 modifications budget and actuals have been realigned and adjusted to
	reflect actuals costs.
68	Revised Contract 1252 allocated contingency SCC code from 040.08 to 010.07.
	In July 2015 Report, used Contract 1300 Contractor schedule to report budget and actual cost. The Standard Cost Categories
	(SCC) allocation changed from previous reports. In August 2015 Report, adjusted some of Contract 1300 Contractor SCC
	assignment to match most of previous SCC assignment. In March 2016, \$75,000 Cmod#6 subtracted from CN1300 Stations
	contingency (using CPT718 funding) and transferred to Program contingency; this lead to the total CN1300 Station budget being
	lowered. In September 2020, received \$22,708,106 from local funds and added to CN1300 Station budget thus resulted it in being
69	increased.
	In August 2020, based on Tutor's PP#82, there was a total of \$5,371,820 of costs that was not associated with bid item or cmod.
	Based on Tutor's spreadsheet, our CM team spread it across the four stations and attributed UMS with \$1,886,753 and having it sit
69a	in cost center 1.3.088.84.040.07.
	Revised Contract 1300/UMS allocated contingency SCC code from 040.08 to 020.03.
. •	8 of 10

# central cosubway

#### Connecting people. Connecting communities.

71 In March 2016 Report, reduced Contract 1252 contingency by \$377,435 cost to reflect certification of five CMODS.

In August 2020, based on Tutor's PP#82, there was a total of \$5,371,820 of costs that was not associated with bid item or cmod. Based on Tutor's spreadsheet, our CM team spread it across the four stations and attributed CTS with \$1,419,413 and having it sit in 71a cost center 1.3.088.85.050.05.

72 Revised Contract 1300/CTS allocated contingency SCC code from 040.08 to 020.03.

73 Negative Current or Prior Monthly expenditure is due to replenish allowance expenses by approved Contract Modifications.

In August 2020, based on Tutor's PP#82, there was a total of \$5,371,820 of costs that was not associated with bid item or cmod. Based on Tutor's spreadsheet, our CM team spread it across the four stations and attributed YBM with \$1,090,286 and having it sit in 73a cost center 1.3.088.86.050.05.

74 Revised Contract 1300/YBM allocated contingency SCC code from 040.08 to 020.03.

In August 2020, based on Tutor's PP#82, there was a total of \$5,371,820 of costs that was not associated with bid item or cmod. Based on Tutor's spreadsheet, our CM team spread it across the four stations and attributed STS with \$975,368 and having it sit in 74a cost center 1.3.088.89.040.07.

75 Revised Contract 1300/STS allocated contingency SCC code from 040.08 to 020.01.

In August 2019 Report, reallocated and aligned SCC 80 Professional Services category budget by \$2,956,812 due to additional 75a costs; cost was transferred from construction management allocated contingency.

76 Revised Form B Reimbursements SCC code from 900.01 to 040.02

77 Revised Form B Reimbursements SCC code from 900.01 to 040.02

78 Revised Form B Reimbursements SCC code from 900.01 to 040.02

79 Revised Form B Reimbursements SCC code from 900.01 to 040.02

80 Revised Form B Reimbursements SCC code from 900.01 to 040.02

81 Revised Form B Reimbursements SCC code from 900.01 to 040.02

82 Revised Form B Reimbursements SCC code from 900.01 to 040.02

83 Revised Form B Reimbursements SCC code from 900.01 to 040.02

# central cosubway

### Report Period: December 2021 REPORT 7.10 COST REPORT NOTES

#### Connecting people. Connecting communities.

Increase Program contingency \$1,023,508. Refer to Report Notes #11 and #12. In April 2015 report, program contingency decreased by \$500,000. Refer to Report Notes #20. In August 2015 report, release \$15M CN1252 Tunnel assigned contingency to program unallocated contingency. In March 2016 report, program unallocated contingency increased by \$230,468. In August 2016, released \$20M to CN1300 Construction assigned contingency from program unallocated contingency. In February 2017, used \$1,060,000 for CN1300 Job Readiness Program from unallocated contingency, refer to Note 30. Also, released \$5,265,478 assigned real estate contingency to program unallocated contingency, refer to Note 27. In July 2018 report, used \$2,263,498 to fund SCC 80 Professional Services category regarding matters related to stations from program unallocated contingency. In December 2018, moved \$11,987,900 from CN1252 and LRV contingency to program unallocated contingency. In March 2019, added \$18,036,709 from taking out the ATCS from Tutor contract. The budget transfer was used to create a stand alone line for ATCS work in 50.01 under Thales. In August 2019, used \$4,841,950 from program unallocated contingency to create CSP Radio Design, CSP Radio Cable, and CSP Radio Procurement in SCC 50 Systems category. Waiting for a contract modification to readjust the borrowed contingency from unprogramed contingency. In August 2020, used \$5.25M of unprogrammed contingency to create AECOM 2020 AWP \$4.5M and AECOM 2020 ODC \$750K. In September 2020, received \$22,708,106 in funding from local funds and re-aligned the allocated contingency so that it would decrease from \$76M in Aug to \$53M in Sep. In October 2020, used \$32M of unprogrammed contigency to increase the contingencies for CN1300 CTS, YBM and STS station; increased AECOM 2020 AWP & ODC by \$6M; increased CS 155.2 by \$3,728,919 and added \$20,265,846 to unprogrammed contingency. In November 2020, used \$13,000,000 from unprogrammed contingency to increase STS station contingency; increased a1266-2 atcs implementation budget by \$896,645 due to cmods 2 and 3; realigned the budgets for project management, construction management; added additional \$2M for CS 149 AWP and ODC; thus unprogrammed contingency was reducted by \$20,896,645. In October 2021, the current funding level to date has already been fully met which includes excess federal funds consisting of FTA 5309 Capital Investment Grant of \$23,121,562. The total revised project budget is currently \$1.900 billion, \$9 million above the original \$1.891 billion of the project 84 budget due to extra funds received that will be included in contingency.



# Appendix B

# **DETAIL SCHEDULE REPORTS**

### SCHEDULE HIGHLIGHTS

The Master Project Schedule (MPS) below includes progress through December 2021. The December 2021 Schedule Update submittal from Contract 1300 Contractor was not submitted as the CN1300 Contractor has not provided the updated corrections to their June 2017, through July 2018 Schedule Updates. The Contract 1300 schedule represented in this report is based on the SFMTA December 2021 Schedule Update.

The MPS shows a forecast Revenue Service Date of Summer 2022 based on a revised assessment of the overall schedule and the current project conditions related to work efficiency due to COVID. The revised Revenue Service Date of Summer 2022 has been shared with our funding partners and a revised request to extend the Full Funding Grant Agreement with the revised date has been submitted to Federal Transit Administration (FTA) for approval. The project continues to evaluate this date with potential impact from COVID restrictions. The schedule team is assessing the risk with these issues and identifying potential mitigation to reduce the risk to the overall schedule.

Currently we are experiencing day-to-day delays caused by TPC's electrical work in the tunnel and surface impacted by lack of resources. These issues have impacted TPC's Final Completion date, we have mitigated the delay by accelerating rail activation activities. TPC and SFTMA are working to reach scope and cost agreements for these contract modifications as TPC refuses to commence work without an approved Contract Modification. The controlling critical (longest) path of the MPS runs through the electrical activities in the tunnel and surface which are impacting the TPC's Startup and Testing and subsequently the rail activation process. The latest schedule shows the longest path running through the Surface, Tracks and Systems (STS).

SFMTA continues to meet with Contractor to discuss all schedule concerns and comments. TPC has not been able to correctly staff the project which could potentially delay the project. In order to achieve the Baseline work productivity, TPC needs to increase the number of crews assigned to electrical work, allowing concurrent work within the tunnel and stations in order to make this completion date possible. It also requires that the front-end portion of ATCS Startup and Testing is performed concurrently with TPC's Startup and Testing followed by ATCS software testing in coordination with SFMTA Operations.

Contract 1300 Contractor submitted fifty-four (54) Schedule Updates from December 2014 to July 2019. SFMTA rejected twenty-eight (28) Schedule Updates from January 2016 to April 2016 and June 2016 to July 2018 due to multiple and repetitive issues that vary from incorrect working sequences to unrealistic forecasted completion dates to artificially steering the schedule longest path through certain portions of the project. SFMTA approved as noted December 2014 through December 2015, and May 2016 Schedule Updates. Contractor has been directed to provide a Revised Schedule as required by the overall settlement agreement to maintain the forecasted project completion.

### Contract 1300 - WP1253 UMS / WP1254R CTS / WP1255 YBM / WP1256 STS:

The Contractor, Tutor Perini Corporation's (TPC) baseline schedule is incorporated into the master program schedule. The preliminary SFMTA Contract 1300 December 2021 schedule is used within the December Report. The SFMTA Contract 1300 December 2021 schedule is based on the approved baseline schedule logic with adjustments made as mentioned above. The SFMTA will continue to use the SFMTA Contract 1300 schedule update as a forecasting tool going forward until the Contract 1300 Contractor submits an acceptable schedule that addresses all SFMTA's scheduling concerns.

### Work Package P-1254R (CTS) has performed the following work this month:

- Continued testing Elevators 1, 2, 3, and 4
- Continued testing Escalators 1, 2, 3, 4, 5, and 6
- Continued Security System Testing
- Continued Testing Fire Alarm System components
- Continued train testing at Crossover Cavern and Train Platform
- Main Electrical room switchgear water damaged. NCN letter transmitted to Contractor. Repairs to electrical equipment performed by Contractor. Contractor provided repair documentation for review
- Cubic completed installing faregates at Concourse Level
- Continue installing Metal Art Panels at Upper Mezz Level South Wall and Concourse Level
   North Wall
- Continue mitigating water leaks at Station Headhouse
- Completed installing receptacles at Escalator pits
- Completed installing seismic bracing for Traction Power conduits at Underplatform level
- Contractor continued closing out internal punch list items
- Continue plaza parapet construction in preparation for plaza glass artwork
- Continued installing GFRC panels at Surface/Plaza level
- PG&E crew completed maintenance work at electrical vaults to address station water intrusion
- Continued street work (minor), ongoing monitoring and surveying

### Work Package P-1254R (CTS) will perform the following work next month:

- Complete testing Elevators 1, 2, 3 and 4
- Complete testing Escalators 1, 2, 3, 4, 5 and 6
- Cubic to install ticket vending machines
- Complete installation of Metal Art Panels at Upper Mezz Level South Wall and Concourse Level North Wall
- Continue mitigating water leaks at Station Headhouse
- Contractor continue closing out internal punch list items
- Complete Security System Testing
- Complete Access Control System Testing
- Complete Fire Alarm System Testing
- Complete HVAC System Testing

- Continue cavern grouting to embed waterproof membrane
- Complete installing GFRC panels at Surface/Plaza level
- Continue street work (minor), ongoing monitoring and surveying

vity ID	Activity Name	2021			2022			
		Dec	Jan	Feb	Mar	Apr	May	
ENTRAL SUBV	AY PROJECT							
onstruction Ph	ase							
Construction CN-130	0							
Construction CTS Sta	tion P-1254R							
Site Work / Utility Re	location							
Demolition			 					
Mechanical								
No 13-Location								
CTS.23.88.512	CTS_UP 04 - Emerg Fan Rm: Install - Tunnel Ventilation Fans (3 each)							
CTS.26.05.565	CTS_LM 13 - Elevator Closet: Install - Elevator Controller							
CTS.23.74.232	CTS_Roof - HVAC Area: Form\Pour\Cure - Concrete Pad for Condenser { HR-1 & HR					1		
CTS.23.05.140	CTS_UM Perform: HVAC: Test & Balance Upper Mezz Level							
Misc Metal			1					
Electrical			•					
Architectual Finishe	S							
No 13-Location						]		
CTS.08.11.554	CTS_PL 17 - Corridor - Install - Double Door & Hardware (PL-17B)		1					
CTS.10.14.155	CTS_MZ 02 - Install - Signage							
CTS.05.50.532	CTS_CN 02 - Station Agent Booth: Install - Red Metal Cladding							
CTS.12.10.100	CTS_CN Install: Art - Powder Coated Steel Panels - Concourse Ticketing Hall		<b>—</b>					
CTS.12.10.110	CTS_UM Install: Art - Powder Coated Steel Panels - Upper Mezzanine Landing							
CTS.12.10.140	CTS_CN Install: Art - Mosaic Panel Wall Art - Cross Cut Cavern End Wall							
CTS.12.10.170	CTS_Provide Structure As-Built Measurements - Platform							
CTS.12.10.180	CTS_UM Provide Structure As-Built Measurements -Upper Mezz							
CTS.12.10.045	CTS_CN Provide Structure As-Built Measurements - Concourse							
CTS.12.10.200	CTS_Provide Structure As-Built Measurements - Entrance Roof Level							
CTS.12.10.190	CTS_Provide Structure As-Built Measurements - Surface Level							
CTS.12.10.150	CTS_Install: Art - Composite Panel Wall Art - Above Stockton St Entrance							
CTS.12.10.160	CTS_Install: Art - Composite Glass Panel Wall Art - South Platform					1		
CTS.12.10.120	CTS_Install: Art - Composite Panel Wall Art - Above Washington St Entrance		 					
CTS.12.10.130	CTS_Install: Art - Composite Glass Panel Wall Art - North Platform							
CTS.01.64.230	CTS_CN Install:Owner Furnished Historical Display Cases							
CTS.01.64.235	CTS_CN Vendor Install:Owner Furnished Fare Gates							
CTS.01.64.240	CTS_CN Vendor Install:Owner Furnished Ticket Vending Machines							
Conveyances			 			ļ		
HeadHouse						1		
CTS.14.31.505	Startup & Inspect Escalators 3&4 (Concourse to Upper Mezz)							
Cross Cut Cavern			_					
CTS.14.24.285	CTS-PL 05: Startup & Test Elevators 1&2		-					
CTS.14.24.295	CTS-PL 05:Inspections - Elevators 1&2		I			1		

### Work Package P-1253 (UMS) has performed the following work this month:

- Begin water proofing of scallop walls at Platform level
- Begin installing door sweeps at Mezzanine level
- Begin connection and software installation to EOP panel
- Continued cleaning Escalator 1, 2, 3, 4,5, and 6
- Continued working on area of refuge at Platform level
- Continued installing blue light fixtures on Concourse level
- Continued preparation for state inspection of Elevator 4
- Continued installing reinforcements for unscheduled opening at Mezzanine level
- Continued installation of fare gates
- Continued general cleaning as required

# Work Package P-1253 (UMS) will perform the following work next month:

- Continue water proofing of scallop walls on Platform level
- Begin installation of handrail at ADA ramp on UMS plaza level
- Complete cleaning of emergency exit hatch on O'Farrell Street
- Perform internal inspection for elevator 1 &2
- Continue installing reinforcements for unscheduled openings at Mezzanine level
- Continue installation of fare gates
- Complete area of refuge work related to 30"x30" required opening
- Begin installation of antennas for service providers

ity ID	Activity Name	2021			2022			
		Dec	Jan	Feb	Mar	Apr	Мау	
ENTRAL SUB	WAY PROJECT							
onstruction P	hase							
Construction CN-1	300							
Construction UMS								
Administrative / M				-				
Engineering & Pro								
All Locations								
U1.14.24.340	UMS_ OP-02 Manufacture & Deliver Elevator at Powell							
U1.14.24.360	Review/ Approve Elevator100% Final Design Submittals SP-29							
Masonry			1					
Mechanical			1					
Electrical								
Union Square Sta	ation							
Station Platform	Footprint (Between Headwalls)							
UMS.08.85.0190	0 UMS_CN_Install Cable Tray For Artwork Power & Control - Sector 4		-					
UMS.08.85.0140	UMS_CN_Pull Wire From Enclosure Box to Artwork Fixture - Sector 3		•					
UMS.09.53.0460	UMS_CN - Concourse: Install Artwork Power & Control Enclosures Sector 3							
UMS.09.53.0470	0 UMS_CN - Concourse: Install Artwork Power & Control Enclosures Sector 4							
UMS.27.30.0100	0 UMS_PL_Install: Comm: Telephone System Platform Level							
UMS.27.51.0320	0 UMS_PSL_Comm: SSFD & Emerg Phone System Wire Pulls - Platform Strut Level		1					
UMS.27.51.0330	UMS_PSL_Comm: SSFD & Emerg Phone System Terminations - Platform Strut Leve		1					
UMS.09.53.0490	UMS_CN - Concourse: Pull Wire - Artwork Power & Control Enclosures to Fixtures Se		<b>—</b>					
UMS.09.53.0500	UMS_CN - Concourse: Pull Wire - Artwork Power & Control Enclosures To Fixtures S		<b>—</b>					
UMS.08.85.0210	UMS_CN_Pull Wire From Enclosure Box to Artwork Fixture - Sector 4							
UMS.09.53.0480	UMS_CN - Concourse: Install Artwork Power & Control Enclosures Sector 5							
UMS.09.53.0510	UMS_CN - Concourse: Pull Wire - Artwork Power & Control EnclosuresTo Fixtures Se							
UMS.27.30.0090	0 UMS_MZ_Install: Comm: Telephone System Equipment Mezzanine Level							
South Concourse	e - Stockton St		<b>I</b>					
North Concourse	- Stockton St							
Electrical - Transp	portation							
Architectual Finis	hes							
All Locations					1			
Union Square Ga	arage		=					
	Footprint (Between Headwalls)		=					
South Entrance (	Ellis)							
South Concourse	e - Stockton St							
UMS.01.64.023	5 UMS_Vendor Install:Owner Furnished Ticket Vending Machines South Concourse		-					
UMS.01.64.0245	5 UMS_Vendor Install:Owner Furnished Fare Gates South Concourse		-					
North Concourse	- Stockton St							
UMS.01.64.0255	5 UMS_Vendor Install:Owner Furnished Ticket Vending Machines North Concourse		-					

### Work Package P-1255 (YBM) has performed the following work this month:

- Completed punch list work Elevator 1, 2, 3 and 4 for construction and functionality testing
- Started installing emergency (ET) blue light phones at all levels

### Work Package P-1255 (YBM) has performed the following work this month:

- Complete installing signage
- Complete Station Agent Booth interior finish
- Install the remaining 1 VTM at Concourse level
- Complete Traction Power Gear Testing
- Complete Traction Power SCADA Testing
- Complete Deluge Spray Pattern demonstration with SFFD
- Complete terminating wire for blue light emergency phones
- Complete Daiken Testing of reworked systems
- Complete room pressure tests
- Complete Elevator and Escalator functionality tests
- Complete metal cladding installation at Escalator 1, 2 and 3
- Complete installing emergency phones at all levels

ivity ID	Activity Name	2021				2022			
		Dec		Jan	Feb	Mar	Apr	Мау	
CENTRAL SUBW	AY PROJECT								
Construction Pha	358								
Construction CN-130									
Construction YBM Sta									
Concrete/Shotcrete									
HeadHouse			+						
YBM.31.23.555	Geo foam fill Headhouse Surface Level								
YBM.03.30.570	F/R/P Roof - Headhouse/ Vent Shaft Level Structure								
Station Platform For	otprint (Between Headwalls)								
YBM.03.30.590	Metal Deck/ Railing Stair #3 from Platform to Concourse Level								
Electrical			+						
HeadHouse									
YBM.34.21.1225	YBM_IV 302 - Traction Power Rm: Energize DC TPSS Equipment								
No 13-Location									
YBM.34.22.0350	YBM_UP_Install: Elect: Pull Negative Feeder Cable, Coil & Protect(Traction Power)	]							
Electrical - Transport	tation								
No 13-Location									
YBM.34.22.0330	YBM_IV 302 - Traction Power Rm: Pull - Traction Power Cables Pullbox B-01 To PS(								
Conveyances									
HeadHouse									
YBM.14.21.125	Startup & Test Elevators #1, 2								
YBM.14.21.155	Startup & Test Elevators #3, 4								
Startup & Testing									
HeadHouse									
Y.4.545	YBM- Building Systems Start-up & Testing								
No 13-Disp									
HeadHouse		-							
YBM.21.12.375	YBM_MZ Install Fire Suppression System DSP & TSP Mains Mezzanine Headhouse								
YBM.07.81.100	Spray Applied Fireproofing (07 81 00)			_					
YBM.12.93.100	Install Site Furnishings- Bike Racks, Benches, Metal Seatings, Receptacles, Surface			I					
YBM.23.31.351	YBM_MZ_302 - Mech Rm:Startup & Test - HVAC:Exhaust Fan#1								
YBM.26.24.147	YBM_CN - Install Sewage Ejection Pump Control Panel Headhouse Concourse								
YBM.08.44.150	Install Skylight Glass (by others)								
YBM.12.93.120	Install Bollards, Surface Level								
YBM.09.09.900	Architectural Punchlist Work								
No 13-Location							i		

### Work Package P-1256 (STS) has performed the following work this month:

- Continued 4th/Brannan platform construction
- Continued streetlighting installation
- Continued surface signaling design and fabrication for 4th/King and Bluxome Crossover
- Continued trolley and light rail OCS installation on 4th Street
- Started traffic signal mast arm installation on 4th Street
- Completed installing grounding for mini power centers in tunnels
- Continued cross-bonding installation for CTS crossover
- Continued OCS, track and miscellaneous punch list work
- Continued ATCS and radio system testing

### Work Package P-1256 (STS) will perform the following work next month:

- Continue 4th/Brannan platform construction
- Complete streetlighting installation
- Continue surface signaling design and fabrication for 4th/King and Bluxome Crossover
- Continue OCS installation on surface
- Continue traffic signal work on 4th St.
- Continue cross-bonding installation for CTS crossover
- Continue OCS, track and miscellaneous punch list work
- Continue ATCS and radio system testing

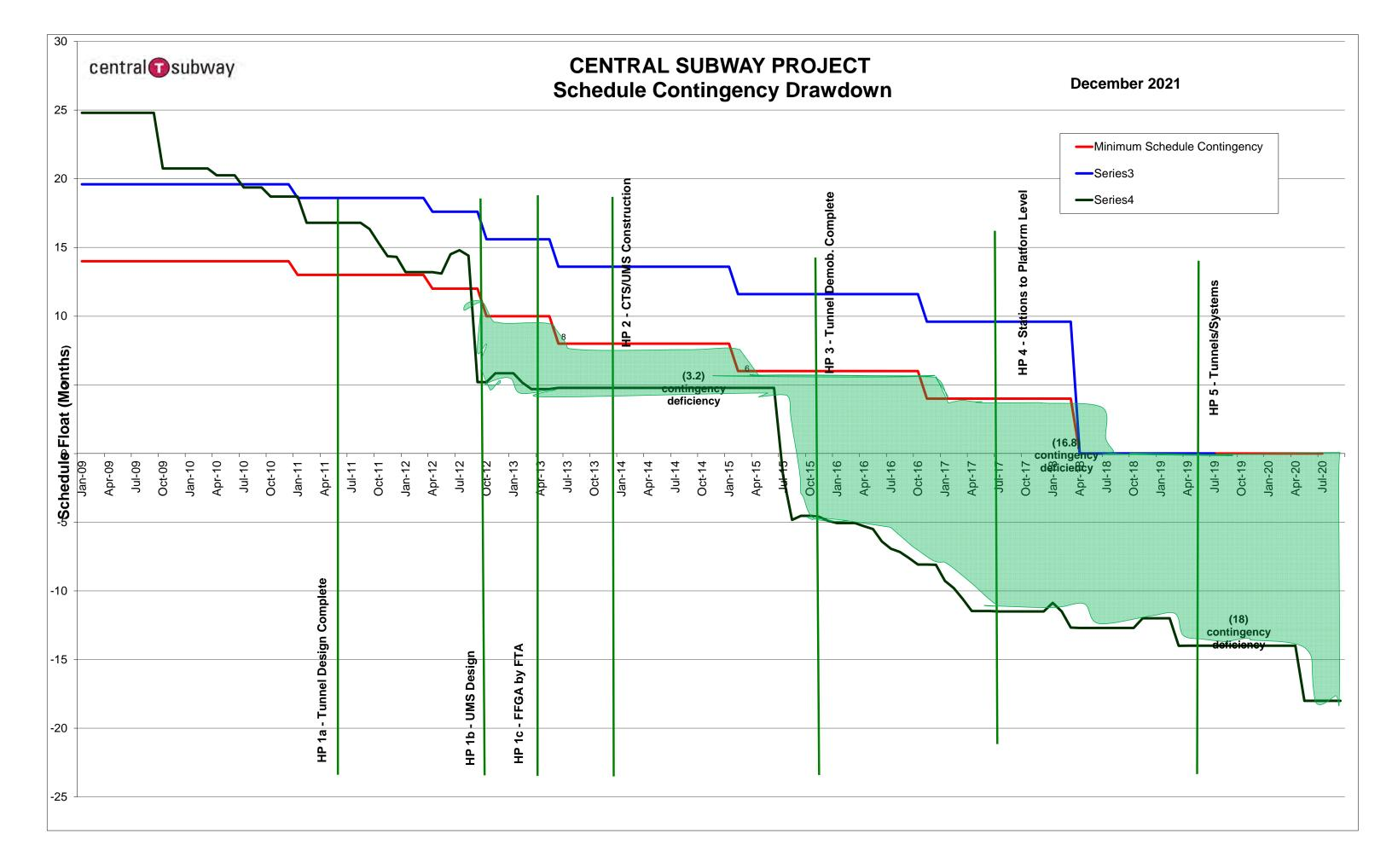
tivity ID	Activity Name	2021			2022			
		Dec	Jan	Feb	Mar	Apr	May	
CENTRAL SUBW	AY PROJECT							
Construction Pha	se							
Construction CN-130								
Construction STS P-1								
Concrete/Shotcrete			1					
Tunnel Concrete								
Electrical								
Chinatown Station								
Union Square Statio	n							
Moscone Station			📫 🔳					
Fourth/King Intersed	tion							
STS.34.42.1940	STS_Install: Surface Signaling - TS Case No.1 - 4th/King							
STS.34.42.1880	STS_Install: Surface Signaling - Interlocking Signals & Poles 21/23 - 4th/King		<b>_</b>					
STS.34.41.2120	STS_Install; Traffic Signal Displays 4th St/King							
Fourth Street								
STS.34.41.1990	STS_Demo/Salvage; Traffic Signals 4th St			1				
STS.34.41.2000	STS_Install; Traffic Signals 4th St							
STS.34.41.2030	STS_Pull & Terminate Traffic Signal Wiring 4th St							
STS.34.41.2040	STS_Install; Traffic Signal Controllers 4th St							
STS.34.23.2590	STS_Install: OCS System - Install OCS Trolley Wire In 4th St - Bluxome To Townsence		1					
STS.34.23.2570	STS_Install: OCS System - Install OCS Trolley Wire In 4th St - Freelon To Brannan							
STS.34.23.2560	STS_Install: OCS System - Install OCS Trolley Wire In 4th St - Welsh To FreeIon							
STS.34.23.2550	STS_Install: OCS System - Install OCS Trolley Wire In 4th St - Bryant to Welsh							
Fourth/Brannan Stat	tion							
STS.26.05.3510	STS_Install: Lighting - 4th/Brannan Station			-				
STS.01.64.100	STS_Install:Owner Next Bus Signs @ 4th/Brannon Station							
Harrison St								
Bryant St				•				
Brannan St								
HeadHouse								
Northbound Tunnel	-							
Southbound Tunnel	or Trackway							
No 13-Location							_	
STS.34.42.100	STS_Transportation: Surface Signaling System - Testing & Startup							
STS 33 11 21 a12	STS_Construct: AWSS Cistem Ring							
STS 34.42.390	STS_Install: Transportation: ATCS Central Equipment - Lennox OCC							
STS.RES8.2	STS_Temporary Resource Activity For Transfer to V8.2 DO NOT DELETE		_					
STS.10.41.100	STS_Install: Display Cases Between Windscreens							
STS 01 79 00 d	STS_Provide Training Courses							
STS 34.42.400	STS_Install: Transportation: ATCS Central Equipment - Transportation Mgmt Cente							

### SCHEDULE REVISIONS

The SFMTA Contract 1300 December 2021 schedule update was added this period to the Central Subway Project Master Schedule.


## LIST OF SCHEDULE REPORTS

- 1.1. Schedule Contingency Drawdown
- 1.2. Master Summary Schedule
- 1.3. Program Critical Path Schedule
- 1.4. Construction Contract Summary Schedule
- 1.5. Detail Schedule for Remaining Work



/ity ID	Activity Name	Original Duration		Finish				022		
_					Q4	Q1	Q2	Q3	Q4	
CENTRAL	SUBWAY PROJECT	5342	03-Jun-03 A	01-Sep-23						
Program I	Level Milestones	5364	03-Jun-03 A	09-Sep-22				Pr	rogram Level Miles	stones
PJD1000	Central Subway Project Start	0	03-Jun-03 A							
MS0004A	Tunnel Excavation Complete - Project Milestone #4A	0		05-Sep-14 A						
MS0019	Baseline Finish Date: 12-26-2018	0		09-Sep-22*				♦ Ba	aseline Finish Dat	e: 12-2
MS0009	CSP Revenue Service Date	0		09-Sep-22*				♦ C:	SP Revenue Servio	ce Date
Prelimina	ry Engineering Phase	2661	03-Jun-03 A	07-Jan-10 A						
Final Desi	gn	1811	08-Jan-10 A	17-Jun-13 A						
Light Rail	Vehicles	3355	15-Apr-13 A	21-Jun-22		-		Light Rail Vehicles	5	
Real Esta		3130	01-Aug-08 A	02-Jan-14 A						
Construct	ion Phase	3623	04-Jan-10 A	01-Sep-23						
-	on Support and Costs	4338	04-Jan-10 A	01-Sep-23						
	on Utility Contract #1- MOS & Portal CN-1250	505	04-Jan-10 A	23-May-11 A						
	on Utility Contract #2 - UMS CN-1251	643	12-Jan-11 A	15-Oct-12 A						
	on Tunnels CN-1252	1518	08-Jun-11 A	27-Dec-21		Construction Tun	nels CN-1252			
	on STS P-1256 ATCS	1825	20-May-14 A	07-Jul-22				Construction S	TS P-1256 ATCS	
	on STS P-XXXX Radio	195	27-Aug-19 A	15-Apr-22			Construction	STS P-XXXX Radio	)	
	on CN-1300	2395	03-Jun-13 A	07-Jul-22				Construction C	N-1300	
CN- 1300 N		2395	17-Jun-13 A	07-Jul-22				CN- 1300 Miles	stone	
	on UMS Station P-1253	2360	17-Jun-13 A	05-Jul-22				Construction U	MS Station P-1253	
	on CTS Station P-1255	2360	17-Jun-13 A	05-Jul-22					TS Station P-1254F	
		2360	10-Jun-13 A	05-Jul-22					BM Station P-1255	
	on YBM Station P-1255									
	on STS P-1256	2361	03-Jun-13 A	06-Jul-22				Construction S		
Project Sta	rt Up	65	05-Jul-22	09-Sep-22				Pr	roject Start Up	

SFMTA Central Subway Project	
Master Project Schedule	1
Summary Schedule - December 2021	1
	1



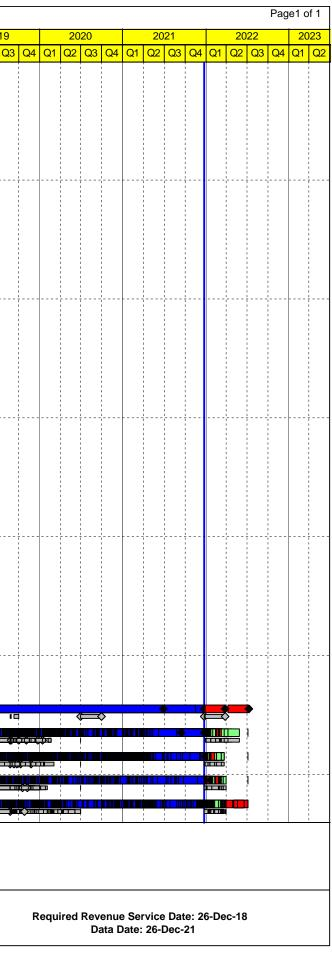
													Page 1	
tivity ID	Activity Name	Original Start	Finish	Total Float				2022			202			202
		2010001			Q4	Q1	Q2	Q3	Q4	Q1	Q2	Q3	Q4	Q1
<b>Program Level</b>	Milestones	0 09-Sep-22	09-Sep-22	-577			-							
MS0019	Baseline Finish Date: 12-26-2018	0	09-Sep-22*	-577				•	Baseline	Finish Da	te: 12-26-2	2018		
MS0009	CSP Revenue Service Date	0	09-Sep-22*	-577				•	CSP Rev	enue Serv	vice Date			
<b>Construction S</b>	TS P-1256 ATCS	50 08-Feb-20 A	07-Jul-22	-464	, , , ,									
STS.34.42.2620	ATSC Systems- Rest of Allowance	2 08-Feb-20 A	07-Jul-22	-464	1			I ATSC	Systems	-Rest of A	llowance			
STS.34.42.2640	ATSC Systems- Final Acceptance	50 24-Feb-20 A	05-Jul-22	-464				ATSC	Systems-	Final Acc	eptance			
CN- 1300 Miles	tone	90 29-Jun-21 A	07-Jul-22	-648										
MS-10	Substantial Completion - 1,700 Calendar Days (SP-4.B) { 10-Feb-18 }	0	29-Jun-21 A		ntial Corr	pletion - 1	,700 Ca	lendar Da	ys (SP-4.E	3) { 10-Fe	b-18 }			
C.Punch	Closeout Punchlist/Remaining Work	90 18-Nov-21 A	05-Jul-22	-646				Close	out Punch	list/Rema	ining Work	¢		
MS-20	Final Completion - 1,790 Calendar Days (SP-4C)	0	07-Jul-22*	-648				Final	Completio	n - 1,790 (	Calendar D	ays (SP-	4C)	
<b>Construction S</b>	TS P-1256	953 19-Dec-16 A	06-Jul-22	-463										
STS.34.42.1950	STS_Install: Surface Signaling - TS Case No.2 - 4th/Bluxome	7 19-Dec-16 A	28-Feb-22	-591	1	•	STS_Inst	all: Surfa	ce Signali	ng - TS Ca	ise No.2 - 4	4th/Bluxo	me	
STS.34.42.100	STS_Transportation: Surface Signaling System - Testing & Startup	30 21-Dec-21 A	30-Apr-22	-832	1	• •	📥 ST	S_Transp	ortation: S	Surface Si	ignaling Sy	rstem - Te	sting & S	startu
STS.34.42.425	Startup & Testing - Tunnel & ATSC Systems	47 02-May-22	05-Jul-22	-595				📫 Startı	ıp & Testir	ng - Tunne	& ATSC S	ystems		
STS 01 45 00 f	STS_Final Acceptance Inspection	1 05-Jul-22	06-Jul-22	-647				STS_	Final Acce	ptance In	spection			
Project Start U	p	65 05-Jul-22	09-Sep-22	-832							· · · · · · · · · · · · · · · · · · ·			
STU1010	S&S Certification / Pre-Revenue Activities	47 05-Jul-22	08-Sep-22	-577					S&S Cert	tification /	Pre-Rever	nue Activi	ties	
BUF0018	Muni Float	0 09-Sep-22	09-Sep-22	-577			1	1	Muni Floa	at				

SFMTA Central Subway Project Master Project Schedule Longest Path - December 2021Update	Required

#### ed Revenue Serive Date 26-Dec-18 Data Date 26-Dec-21

tivity Name	Original	Start	Finish		2	012		201	3			201	4		2	015			20	)16			201	7		2	018			2019
	Duration			Q1	Q2	Q3 Q	4 Q1	Q2	Q3	Q4	Q1	Q2 (	23 C	4 Q	I Q2	2 Q3	Q4	Q1	Q2	Q3	Q4	Q1 (	Q2 (	23 C	24 C	21 Q2	Q3	Q4	Q1	Q2 Q3
CENTRAL SUBWAY PROJECT	2923	08-Jun-11 A	07-Jul-22																											
Construction Phase	2923	08-Jun-11 A	07-Jul-22																											
Construction Tunnels CN-1252	1518	08-Jun-11 A	15-May-15 A																											
1252 Tunnel Contract BIH	1518	08-Jun-11 A	15-May-15 A																											
Contract Milestones	1437	08-Jun-11 A	15-May-15 A	**		8						**	•		*		-													
General Conditions	1480	01-Aug-11 A	15-May-15 A			- <u></u>											· <del> </del>													
4th & Bryant St TBM Launch Box Construction	686	30-Mar-12 A	02-Jun-14 A						_								-		1											
Moscone Station Headwalls	430	14-May-12 A	20-Sep-13 A	_													1		1 1 1 1											
UMS Station Headwalls	425	24-Jul-12 A	22-Nov-13 A	_																										
UMS - Remove Geary to Ellis OCS	5	24-Jul-12 A	26-Jul-12 A	_		ļ											-		1											
UMS - Setup Traffic Control for Headwall Construction	1	30-Jul-12 A	30-Jul-12 A		+ - -												· <del> </del>													
North Headwall	237	27-Feb-13 A	22-Nov-13 A														- - - -							1						
South Headwall	404	31-Jul-12 A	22-Nov-13 A							<b>! !</b>							-		1											
4th St and Market Compensation Grouting	707	28-Jan-13 A	30-Apr-15 A														-		1											
Southbound Tunneling	451	27-Apr-13 A	13-Oct-14 A	_									<b>P</b>																	
Ellis St Compensation Grouting	561	31-Jul-12 A	09-May-14 A		+   					<b>8 1</b>	ļļ	8					· <del>1</del>							<del> </del>						
Green St Compensation Grouting	320	05-Aug-13 A	30-Jun-14 A	_								🕏																		
Retrieval Shaft	1070	31-Oct-11 A	20-Mar-15 A						«(O)				<b>P</b>				-													
Cross Passage 1-5	339	22-Mar-14 A	16-Apr-15 A	_															1											
Cross Passage 1	79	14-Jun-14 A	13-Sep-14 A																											
Cross Passage 2	105	10-May-14 A	09-Sep-14 A	+	+   							<b></b>					· <del> </del>		·					+			·			
Cross Passage 3	127	31-Mar-14 A	28-Aug-14 A								ļ	! .	8																	
Cross Passage 4	114	22-Mar-14 A	31-Jul-14 A										•				-		1											
Cross Passage 5	277	31-May-14 A	16-Apr-15 A																											
Portal Structure	196	02-Sep-14 A	15-Apr-15 A														-		1											
Contract Close Out	307	03-Mar-14 A	15-May-15 A		+							<u> </u>					+							· <del> </del> - ·						
Construction CN-1300	2395	03-Jun-13 A	07-Jul-22	_															-					1						
CN- 1300 Milestone	2395	17-Jun-13 A	07-Jul-22					8														-					-			_
Construction UMS Station P-1253	2360	17-Jun-13 A	05-Jul-22	_																										
Construction CTS Station P-1254R	2360	17-Jun-13 A	05-Jul-22	_																										
Construction YBM Station P-1255	2360	10-Jun-13 A	05-Jul-22					÷																						
Construction STS P-1256	2361	03-Jun-13 A	06-Jul-22	-				i i			• i																			

SFMTA Central Subway Project	
Master Project Schedule	
Contracts Summary Schedule- December 2021 Update	



ty ID	Activity Name	Original Duration	Start	Finish	Total Float	Q4	Q	1	Q2
ENTRAL SUBW	AY PROJECT	3794	04-Jan-10 A	05-Jul-24	29	Q4			Q2
Light Rail Vehicle		1444	29-Aug-16 A	21-Jun-22	-520				
Construction Pha			04-Jan-10 A		29				1
				05-Jul-24	41				
Construction Support Construction STS P-1				05-Jul-24	-464				1
Construction CN-1300			11-Aug-14 A		2				 
CN- 1300 Milestone			Ŭ	25-Mar-22	-731				
No 13-Disp			26-Dec-21	25-Mar-22	-731				
Construction UMS Sta	ntion P-1253		29-Mar-18 A		82				1
Mechanical		7	09-Nov-20 A	31-Jan-22	-484				1
Mezzanine Level		7	09-Nov-20 A	31-Jan-22	-484				
UMS.23.31.9992B	B UMS_MZ_Balance HVAC - Mezzanine Level	7	09-Nov-20 A	31-Jan-22	-484		🗖 🗖 им	S_MZ_Balanc	e HVAC - Mezzanine
Electrical		852	07-May-18 A	12-Jan-22	-476				
Concourse Level		852	07-May-18 A	12-Jan-22	-476				
UMS.08.85.0190	UMS_CN_Install Cable Tray For Artwork Power & Control - Sector 4	5	07-May-18 A	31-Dec-21	-480		UMS_CN_Ins	tall Cable Tray	For Artwork Power &
UMS.08.85.0260	UMS_CN_Install Cable Tray For Artwork Power & Control - Sector 6	5	21-May-18 A	31-Dec-21	-470		UMS_CN_Ins	tall Cable Tray	For Artwork Power &
UMS.08.85.0140	UMS_CN_Pull Wire From Enclosure Box to Artwork Fixture - Sector 3	2	27-Dec-21	28-Dec-21	-480		UMS_CN_Pull	Wire From En	closure Box to Artwo
UMS.09.53.0460	UMS_CN - Concourse: Install Artwork Power & Control Enclosures Sector 3	3	27-Dec-21	29-Dec-21	-491		UMS_CN - Cor	ncourse: Insta	all Artwork Power & C
UMS.09.53.0470	UMS_CN - Concourse: Install Artwork Power & Control Enclosures Sector 4	3	27-Dec-21	29-Dec-21	-486		UMS_CN - Cor	ncourse: Insta	all Artwork Power & C
UMS.09.53.0490	UMS_CN - Concourse: Pull Wire - Artwork Power & Control Enclosures to Fixtures Sector 3	5	30-Dec-21	05-Jan-22	-491		UMS_CN-C	Concourse: Pu	ull Wire - Artwork Pov
UMS.09.53.0500	UMS_CN - Concourse: Pull Wire - Artwork Power & Control Enclosures To Fixtures Sector 4	5	30-Dec-21	05-Jan-22	-486		UMS_CN-C	Concourse: Pu	ull Wire - Artwork Pov
UMS.08.85.0280	UMS_CN_Pull Wire From Enclosure Box to Artwork Fixture - Sector 6	2	03-Jan-22	04-Jan-22	-470		UMS_CN_P	ull Wire From E	Enclosure Box to Art
UMS.08.85.0210	UMS_CN_Pull Wire From Enclosure Box to Artwork Fixture - Sector 4	2	03-Jan-22	04-Jan-22	-480		UMS_CN_P	ull Wire From E	Énclosure Box to Art
UMS.09.53.0480	UMS_CN - Concourse: Install Artwork Power & Control Enclosures Sector 5	3	06-Jan-22	10-Jan-22	-491		UMS_CN -	Concourse: I	Install Artwork Powe
UMS.09.53.0510	UMS_CN - Concourse: Pull Wire - Artwork Power & Control EnclosuresTo Fixtures Sector 5	5	06-Jan-22	12-Jan-22	-491		UMS_CN	- Concourse:	Pull Wire - Artwork F
Mezzanine Level			30-Dec-21	03-Jan-22	-484				
Electrical - Transpo	rtation	828	29-Mar-18 A	31-Dec-21	-510				1
Startup & Testing		40		15-Mar-22	-515				1 1 1
Platform Level				15-Mar-22	-515				
UMS.01.80.9900	UMS- Building Systems Start-up & Testing			15-Mar-22	-515			UN	S-Building Systems
No 13-Disp			26-Nov-18 A		118				1 1 1
Construction CTS Stat			26-Jan-16 A		119				
Site Work / Utility Re	elocation		16-Sep-19 A		-476				1
Surface Level CTS.34.41.138	CTS_SU Exterior - Set & Hook up - Traffic Signal Light @ Stockton Street		16-Sep-19 A 16-Sep-19 A	19-Jan-22 06-Jan-22	-476 -497			ta	Lashum Traffia Cim
CTS.26.56.100	CTS_SU Exterior - Set & Hook up - Street Light @ Stockton Street		17-Jan-22	19-Jan-22	-497				Hook up - Traffic Sig et & Hook up - Stree
Mechanical	CTO_SO EXICITO SEL & HOOK UP - STICEL LIGHT & STOCKTON STICEL		27-Dec-21	31-Dec-21	-470		- 015_5	U Exterior - Se	at a nook up - Stree
Lower Mezz Level			27-Dec-21	31-Dec-21	-493				1 1 1
CTS.26.05.565	CTS LM 13 - Elevator Closet: Install - Elevator Controller		27-Dec-21	31-Dec-21	-493		CTS IM 13 -	Elevator Close	et: Install - Elevator
Electrical			27-Feb-20 A	07-Jan-22	-483				
Lower Mezz Level			27-Feb-20 A	06-Jan-22	-482				 
CTS.28.31.412	CTS_LM 03 - Storage Rm: Set & Hook up - Fire Alarm Preaction Cabinet	9	27-Feb-20 A	06-Jan-22	-482		CTS LM 03	3 - Storage Rm	: Set & Hook up - F
CTS.28.31.413	CTS_LM 09 - Corridor - Set & Hook up - Fire Alarm Clean Agent Control Panel	9	27-Feb-20 A	06-Jan-22	-482			-	et & Hook up - Fire A
Platform Level		10	28-Feb-20 A	07-Jan-22	-513		_		
CTS.28.31.132	CTS_PL 17 - Corridor - Install - Fire Alarm Clean Agent Control Panel	5	28-Feb-20 A	31-Dec-21	-513		CTS_PL 17 -	Corridor - Insta	all - Fire Alarm Clean
CTS.28.31.133	CTS_PL 17 - Corridor - Install - Fire Alarm Preaction Cabinet	5	06-Mar-20 A	07-Jan-22	-513		CTS_PL 17	- Corridor - Ins	stall - Fire Alarm Prea
Architectual Finishe	25	29	25-Oct-21 A	13-Jan-22	-472				
Surface Level			07-Jan-22	13-Jan-22	-472				
CTS.12.10.150	CTS_Install: Art - Composite Panel Wall Art - Above Stockton St Entrance	5	07-Jan-22	13-Jan-22	-472			•	posite Panel Wall Art
CTS.12.10.120	CTS_Install: Art - Composite Panel Wall Art - Above Washington St Entrance	5	07-Jan-22	13-Jan-22	-472		CTS_Inst	all: Art - Comp	posite Panel Wall Art
				A Central Sul ster Project \$		ct			Requ

		Page 1 of 4	
20	22		23
	Q3	Q4	ג1
Level			
Control	Sector 4		
Control -			
k Fixture -			
	losures Sector 3		
	losures Sector 4		
	rol Enclosures to Fixtures Secto	r 3	
	rol Enclosures To Fixtures Secto		
	- Sector 6		
	e - Sector 4		
	Enclosures Sector 5		
	ntrol EnclosuresTo Fixtures Se	rtor 5	
Start-up 8	Testing		
nal Light @	Stockton Street		
Light @ S	tockton Street		
Controller			
		· · · · · · · · · · · · · · · · · · ·	
	reaction Cabinet		
arm Clean	Agent Control Panel		
Agent Con	tral Danal		
Agent Con		· 	
	lict		
- Above St	ockton St Entrance		
	ashington St Entrance		
, 100 46 44			L
	nue Serive Date 26-Dec-18 a Date: 26-Dec-21		

D	Activity Name	Origina		Finish	Total				2022	
		Duration	ו		Float	Q4	Q1	Q2	Q3	Q4
Concourse Level		5	5 25-Oct-21 A	13-Jan-22	-472					
CTS.12.10.100	CTS_CN Install: Art - Powder Coated Steel Panels - Concourse Ticketing Hall	5	5 25-Oct-21 A	13-Jan-22	-472			owder Coated Steel Panels -		
CTS.12.10.140	CTS_CN Install: Art - Mosaic Panel Wall Art - Cross Cut Cavern End Wall	5	5 20-Dec-21 A	13-Jan-22	-472	<b>–</b>   <b>–</b> c	TS_CN Install: Art - I	Nosaic Panel Wall Art - Cross (	Cut Cavern End Wall	
Platform Level			5 07-Jan-22	13-Jan-22	-472					
Conveyances		26	6 19-Jul-21 A	21-Jan-22	-503					
Concourse Level			5 19-Jul-21 A	21-Jan-22	-503					
CTS.14.31.505	Startup & Inspect Escalators 3&4 (Concourse to Upper Mezz)		5 19-Jul-21 A		-503		Startup & Inspect E	scalators 3&4 (Concourse to l	Jpper Mezz)	
Platform Level			1 13-Sep-21 A		-503					
CTS.14.24.285	CTS-PL 05: Startup & Test Elevators 1&2		1 13-Sep-21 A		-503			& Test Elevators 1&2		
CTS.14.24.295	CTS-PL 05:Inspections - Elevators 1&2		1 20-Sep-21 A		-503		CTS-PL 05:Inspectio	ns - Elevators 1&2		
No 13-Disp			1 26-Jan-16 A		129					
Construction YBM Stat	ion P-1255		5 26-Nov-18 A		-518					
Conveyances		145	5 13-Apr-20 A	21-Jan-22	-508					
All Levels			5 13-Apr-20 A		-508					
YBM.14.21.125	Startup & Test Elevators #1, 2	5	5 13-Apr-20 A	21-Jan-22	-508		Startup & Test Elev	/ators #1, 2		
YBM.14.21.155	Startup & Test Elevators #3, 4	5	5 26-Nov-20 A	21-Jan-22	-508		Startup & Test Elev	vators #3, 4		
Startup & Testing		40	) 21-Dec-20 A	18-Mar-22	-518					
Platform Level		40	21-Dec-20 A	18-Mar-22	-518					
Y.4.545	YBM- Building Systems Start-up & Testing	40	) 21-Dec-20 A	18-Mar-22	-518		Letter A	BM- Building Systems Start-u	p & Testing	
No 13-Disp		2135	5 26-Nov-18 A	18-Mar-22	-518					
Construction STS P-12	56	2162	2 11-Aug-14 A	05-Jul-22	2					
Engineering & Procu	rement	Ę	5 11-Aug-14 A	26-Nov-21 A						
Tunnel Concrete		3	3 17-Jul-18 A	28-Dec-21	-507	0				
Electrical		1383	3 20-Apr-16 A	30-Apr-22	49					
No 13-Level		1383	3 20-Apr-16 A	30-Apr-22	49					
STS.34.42.2280	STS_Install: Train Control - Train Control Conduit - & JB's NB Union Square to Chinatown		1 20-Apr-16 A	· ·	-520	STS	Install: Train Control	- Train Control Conduit - & JB	s NB Union Square to Chinatown	
STS.34.42.2320	STS_Install: Train Control - Train Control Conduit - & JB's SB Union Square to Chinatown	14	1 21-Apr-16 A	07-Jan-22	-520				B's SB Union Square to Chinatown	
STS.34.42.2310	STS_Install: Train Control - Train Control Conduit - & JB's SB Portal To Moscone		, 1 20-Mar-17 A		-517			Train Control Conduit - & JB's		
STS.34.41.1990	STS_Demo/Salvage; Traffic Signals 4th St		5 17-Apr-17 A		-497			ge; Traffic Signals 4th St		
STS.34.41.2000	STS_Install; Traffic Signals 4th St		5 24-Apr-17 A		-497		STS_Install; Trat			
STS.34.41.2030	STS Pull & Terminate Traffic Signal Wiring 4th St		6 24-Apr-17 A		-497			Terminate Traffic Signal Wirin	a 4th St	
STS.34.41.2110	STS_Install; Traffic Signal Displays 4th St/Brannan		5 19-Jun-17 A		-497			raffic Signal Displays 4th St/Br		
STS.34.41.2040	STS_Install; Traffic Signal Controllers 4th St		1 09-Oct-17 A		-497				annan	
STS.26.05.3510	STS Install: Lighting - 4th/Brannan Station						_	Signal Controllers 4th St		
			0 19-Feb-18 A		-530		-	nting - 4th/Brannan Station		
STS.34.42.2300	STS_Install: Train Control - Train Control Conduit - & JB's SB Moscone to Union Square		3 12-Mar-18 A		-517	STS_Ir	· · · · · <b>_</b> · · · · · · · · · · · · · · · ·		SB Moscone to Union Square	
STS.34.41.2010	STS_Install; Traffic Signal Displays 4th S/Bryant		6 07-Jan-19 A		-497		_ /	Traffic Signal Displays 4th S/Br		
STS.34.42.0580	STS_Install: Train Control - Train Control Cable Loop System SB Portal To Moscone		1 13-May-19 A		-530			ol - Train Control Cable Loop S	· · · · · ·	
STS.34.42.0520	STS_Install: Train Control - NB Switch Machines @ Chinatown Crossover		2 19-Aug-19 A		-507			NB Switch Machines @ China		
STS.34.42.1940	STS_Install: Surface Signaling - TS Case No.1 - 4th/King		5 26-Feb-20 A		-510		•	aling - TS Case No.1 - 4th/King		
STS.34.42.1880	STS_Install: Surface Signaling - Interlocking Signals & Poles 21/23 - 4th/King	8	3 06-Jul-20 A	05-Jan-22	-513	STS	Install: Surface Sig	naling - Interlocking Signals &	Poles 21/23 - 4th/King	
STS.20.71.525	STS_Prepare\Submit: Sub-Systems Maintainability Demonstration - Surface Signalling Systems	20	20-Sep-21 A	10-Feb-22	117		STS_Prepare	Submit: Sub-Systems Maint	ainability Demonstration - Surface Signa	Iling Systems
STS.34.23.2590	STS_Install: OCS System - Install OCS Trolley Wire In 4th St - Bluxome To Townsend	2	2 11-Oct-21 A	05-Jan-22	-513	STS	_Install: OCS Syster	n - Install OCS Trolley Wire In	4th St - Bluxome To Townsend	
STS.34.23.2570	STS_Install: OCS System - Install OCS Trolley Wire In 4th St - Freelon To Brannan	2	2 11-Oct-21 A	07-Jan-22	-474	STS	S_Install: OCS Syste	m - Install OCS Trolley Wire In	4th St - Freelon To Brannan	
STS.34.23.2560	STS_Install: OCS System - Install OCS Trolley Wire In 4th St - Welsh To FreeIon	2	2 11-Oct-21 A	11-Jan-22	-474		TS_Install: OCS Syst	em - Install OCS Trolley Wire I	n 4th St - Welsh To Freelon	
STS.34.23.2550	STS_Install: OCS System - Install OCS Trolley Wire In 4th St - Bryant to Welsh	4	11-Oct-21 A	17-Jan-22	-474	• •	STS_Install: OCS Sy	stem - Install OCS Trolley Wire	In 4th St - Bryant to Welsh	
STS.34.42.100	STS_Transportation: Surface Signaling System - Testing & Startup	30	21-Dec-21 A	30-Apr-22	-832			<u></u>	tion: Surface Signaling System - Testing	& Startup
STS.34.42.0690	STS_Install: Train Control - Remote Feed Boxes- SB Portal to Moscone	1	1 27-Dec-21	27-Dec-21	-509	STS In	stall: Train Control -	Remote Feed Boxes- SB Porta		
STS.34.42.0490	STS_Install: Train Control - Remote Feed Boxes- NB Portal to Moscone	1	1 27-Dec-21	27-Dec-21	-509			Remote Feed Boxes- NB Porta	1	
STS.34.42.0510	STS_Install: Train Control - ATSC Entry Point Signage - Portal		1 27-Dec-21	27-Dec-21	-509	. –		ATSC Entry Point Signage - Po		
STS.34.42.2160	STS_Install: Train Control - ATSC 5KVA UPS Battery Cabinet - Union Square Station Control Room		2 27-Dec-21	28-Dec-21	-511				net - Union Square Station Control Roo	m
STS.34.42.0500	STS_Install: Security - NB Portal Intrusion Devices		2 27-Dec-21	28-Dec-21	-522					
					1	-  313_lr	istall. Security - INB I	Portal Intrusion Devices		
		One Mor	Ма	A Central Sub aster Project S emaining Wor	Schedule	r 2021 Update		-	venue Serive Date 26-Dec-18 ata Date: 26-Dec-21	

ט	Activity Name	Original Start Duration	Finish	Total Float			
STS 04 40 0070	STR. Instally Train Constrol. Train Constrol Dull ATCO Miles & Codels MD Darted To Manager		20 Dec 04		Q4		Q2
STS.34.42.2370 STS.34.42.1060	STS_Install: Train Control - Train Control Pull ATSC Wire & Cable NB Portal To Moscone STS_Install: Train Control - Axle Counter Electronics Boxes/Track Heads SB Moscone to Union Squa	4 27-Dec-21 6 27-Dec-21	30-Dec-21 03-Jan-22	-509 -518			rol - Train Control Pull ATSC
STS.34.42.0480	STS_Install. Train Control - Axle Counter Electronics Boxes/Track Heads 3B Moscone to Onion Squares STS_Install. Train Control - Axle Counter Electronics Boxes/Track Heads NB Portal to Moscone	6 27-Dec-21	03-Jan-22	-518			trol - Axle Counter Electroni
STS 34.42.390	STS_Install. Transportation: ATCS Central Equipment - Lennox OCC	15 27-Dec-21		-524			trol - Axle Counter Electroni
			14-Jan-22				portation: ATCS Central Eq
STS.34.42.1070 STS.34.42.0710	STS_Install: Train Control - Remote Feed Boxes/Track Heads SB Moscone to Union Square STS_Install: Train Control - SB ATSC Entry Point Signage - Portal	1 28-Dec-21 1 28-Dec-21	28-Dec-21 28-Dec-21	-509 -510			ol - Remote Feed Boxes/Tra
				i		-	ol - SB ATSC Entry Point Sig
STS.34.42.0880	STS_Install: Train Control - Remote Feed Boxes- NB Moscone to Union Square	1 28-Dec-21	28-Dec-21	-509		. –	ol - Remote Feed Boxes- N
STS.34.42.0900	STS_Install: Train Control - ATSC Entry Point Signage - Moscone Station	1 28-Dec-21	28-Dec-21	-509			ol - ATSC Entry Point Signa
STS.34.42.2330	STS_Install: Train Control - Train Control Pull ATSC Wire & Cable SB Portal To Moscone	4 28-Dec-21	31-Dec-21	-510			rol - Train Control Pull ATSC
STS.34.42.1440	STS_Install: Train Control - Remote Feed Boxes- SB Union Square to Chinatown	1 28-Dec-21	29-Dec-21	-509			ol - Remote Feed Boxes- Sl
STS.34.42.1090	STS_Install: Train Control - SB ATSC Entry Point Signage - Moscone	1 29-Dec-21	29-Dec-21	-510			ol - SB ATSC Entry Point Si
STS.34.42.1260	STS_Install: Train Control - Remote Feed Boxes- NB Union Square to Chinatown	1 29-Dec-21	29-Dec-21	-509			ol - Remote Feed Boxes- N
STS.34.42.1270	STS_Install: Train Control - ATSC Entry Point Signage - Union Square Station	1 29-Dec-21	29-Dec-21	-509			ol - ATSC Entry Point Signa
STS.34.42.2170	STS_Install: Train Control - ATSC Communication Cable Termination Frame - Union Square Station (	4 29-Dec-21	03-Jan-22	-511			trol - ATSC Communication
STS.34.42.0600	STS_Install: Train Control - Train Control Signals - SB Portal to Moscone	6 29-Dec-21	05-Jan-22	-528		STS_Install: Train Cor	ntrol - Train Control Signals
STS.34.42.0790	STS_Install: Train Control - Train Control Signals - NB Moscone to Union Square	6 29-Dec-21	05-Jan-22	-522		STS_Install: Train Cor	ntrol - Train Control Signals
STS.34.42.1810	STS_Install: Train Control - Remote Feed Boxes- SB Chinatown to North Limits	1 29-Dec-21	30-Dec-21	-509		STS_Install: Train Contr	rol - Remote Feed Boxes- S
STS.34.42.1630	STS_Install: Train Control - Remote Feed Boxes- NB Chinatown to North Limits	1 30-Dec-21	30-Dec-21	-509		STS_Install: Train Contr	rol - Remote Feed Boxes- N
STS.34.42.1640	STS_Install: Train Control - ATSC Entry Point Signage - Chinatown	1 30-Dec-21	30-Dec-21	-509		STS_Install: Train Conti	rol - ATSC Entry Point Signa
STS.34.42.1460	STS_Install: Train Control - SB ATSC Entry Point Signage - Union Square	1 30-Dec-21	30-Dec-21	-510		STS_Install: Train Conti	rol - \$B ATSC Entry Point Si
STS.34.42.1820	STS_Install: Train Control - SB ATSC Entry Point Signage - Chinatown	1 31-Dec-21	31-Dec-21	-510		STS_Install: Train Cont	rol - SB ATSC Entry Point S
STS.34.42.2250	STS_Install: Train Control - Train Control Conduit - & JB's NB Chinatown to North Limits	5 03-Jan-22	07-Jan-22	-515		STS_Install: Train Co	ontrol - Train Control Condui
STS.34.42.2340	STS_Install: Train Control - Train Control Pull ATSC Wire & Cable SB Moscone to Union Square	13 03-Jan-22	19-Jan-22	-510		STS_Install: Trair	n Control - Train Control Pul
STS.34.42.1800	STS_Install: Train Control - Axle Counter Electronics Boxes/Track Heads SB Union Square to Chinat	6 03-Jan-22	11-Jan-22	-518		STS_Install: Train C	Control - Axle Counter Electro
STS.34.420.870	STS_Install: Train Control - Axle Counter Electronics Boxes/Track Heads- NB Moscone to Union Squ	6 04-Jan-22	11-Jan-22	-524		STS_Install: Train C	Control - Axle Counter Electr
STS.34.42.0980	STS_Install: Train Control - Train Control Signals - SB Moscone to Union Square	6 06-Jan-22	13-Jan-22	-528		STS_Install: Train (	Control - Train Control Signa
STS.34.42.1170	STS_Install: Train Control - Train Control Signals - NB Union Square to Chinatown	6 06-Jan-22	13-Jan-22	-522			Control - Train Control Signa
STS.34.42.0960	STS_Install: Train Control - Train Control Cable Loop System SB Moscone to Union Square	12 07-Jan-22	24-Jan-22	-530			ain Control - Train Control C
STS.34.42.1700	STS_Install: Train Control - Train Control Cable Loop System SB Union Square to Chinatown	14 07-Jan-22	26-Jan-22	-530			rain Control - Train Control C
STS.34.41.2120	STS_Install; Traffic Signal Displays 4th St/King	3 10-Jan-22	12-Jan-22	-497			Signal Displays 4th St/King
STS.34.42.2290	STS_Install: Train Control - Train Control Conduit - & JB's SB Chinatown to North Limits	5 10-Jan-22	14-Jan-22	-520			Control - Train Control Cond
STS.34.42.1430	STS Install: Train Control - Axle Counter Electronics Boxes/Track Heads SB Chinatown to North Limi	1 11-Jan-22	12-Jan-22	-518			Control - Axle Counter Electr
STS.34.42.1250	STS_Install: Train Control - Axle Counter Electronics Boxes/Track Heads NB Union Square to Chinat	6 11-Jan-22	19-Jan-22	-524			n Control - Axle Counter Ele
STS.34.41.2100	STS_Install; Traffic Signal Displays 4th St/Harrison	3 13-Jan-22	17-Jan-22	-497			c Signal Displays 4th St/Har
STS.34.42.1540	STS Install: Train Control - Train Control Signals - NB Chinatown to North Limits	3 14-Jan-22	18-Jan-22	-522		<b>-</b>	n Control - Train Control Sign
STS.34.42.1720	STS_Install: Train Control - Train Control Signals - SB Union Square to Chinatown	6 14-Jan-22	21-Jan-22	-528			in Control - Train Control Sig
STS.10.41.100	STS Install: Display Cases Between Windscreens	5 17-Jan-22	21-Jan-22	-493			play Cases Between Winds
STS.34.42.2020	STS_Install: Train Control - ATSC Emergency Feed In Device - Moscone Station Control Room	3 18-Jan-22	20-Jan-22	-497		_	n Control - ATSC Emergenc
STS.34.42.1620	STS_Install: Train Control - Axle Counter Electronics Boxes/Track Heads NB Chinatown to North Limi	1 19-Jan-22	20-Jan-22	-524			-
STS.34.42.2010	STS_Install: Train Control - ATSC Feed In Device - Moscone Station Control Room	3 21-Jan-22	25-Jan-22	-497			n Control - Axle Counter Ele
STS.34.42.2010	STS_Install: Train Control - ATSC Power Panels - Moscone Station Control Room	3 21-Jan-22	25-Jan-22	-497			ain Control - ATSC Feed In
STS.01.64.100	STS_Install: Main Control - ATSC Fower Fahlers - Moscorie Station Control Room	5 21-Jan-22	25-Jan-22 27-Jan-22	-497			ain Control - ATSC Power P
							wner Next Bus Signs @ 4th
STS 34 42 39 c	STS_Fab\Deliver: Transportation: ATCS Central Equipment (34 42 39)	10 21-Jan-22	30-Jan-22	-698			iver: Transportation: ATCS
STS.20.71.535	STS_Prepare\Submit: Sub-Systems Maintainability Demonstration -Facility SCADA Systems (FSS)	20 22-Jan-22	10-Feb-22	147			pare\Submit: Sub-Systems
STS.20.71.515	STS_Prepare\Submit: Sub-Systems Maintainability Demonstration - PCC SCADA Equipment	40 22-Jan-22	02-Mar-22	127		-	S_Prepare\Submit: Sub-Sy
STS.34.42.1350	STS_Install: Train Control - Train Control Signals - SB Chinatown to North Limits	3 24-Jan-22	26-Jan-22	-528			rain Control - Train Control S
STS.34.42.2120	STS_Install: Train Control - ATSC Power Panels - Chinatown Station Control Room	4 24-Jan-22	27-Jan-22	-499			rain Control - ATSC Power F
STS.34.42.2030	STS_Install: Train Control - ATSC Transformer - Moscone Station Control Room	2 26-Jan-22	27-Jan-22	-497			rain Control - ATSC Transfor
STS.34.42.1330	STS_Install: Train Control - Train Control Cable Loop System SB Chinatown to North Limits	2 27-Jan-22	28-Jan-22	-530			Frain Control - Train Control
STS.34.42.2110	STS Install: Train Control - ATSC Transformer - Chinatown Station Control Room	2 28-Jan-22	31-Jan-22	-499		Install	Train Control - ATSC Transfe

SFMTA Central Subway Project	
Master Project Schedule	Required R
One Month Back & Remaining Work - December 2021 Update	I
	Master Project Schedule

		Page 3 of 4	
20	22		23
	Q3	Q4	ג1
C Wire &	Cable NB Portal To Moscone		
onics Boxe	s/Track Heads SB Moscone to	Union Square	
onics Boxe	s/Track Heads NB Portal to Mo	scone	
Equipmen	t - Lennox OCC		
Track Head	ds SB Moscone to Union Squa	re	
Signage -	Portal		
NB Mosco	ne to Union Square		
nage - Mo	scone Station		
SC Wire &	Cable SB Portal To Moscone		
SB Union	Square to Chinatown		
Signage -	Moscone		
NB Union	Square to Chinatown		
nage - Uni	on Square Station		
on Cable 1	ermination Frame - Union Squa	are Station Control Room	
ls - SB Po	rtal to Moscone		
ls - NB Mo	oscone to Union Square		
SB China	town to North Limits		
NB China	town to North Limits		
nage - Ch	inatown		
Signage -	Union Square		
Signage	- Chinatown		
uit - & JB	s NB Chinatown to North Limits	5	
Pull ATSC V	Vire & Cable SB Moscone to U	nion Square	
ctronics Bo	xes/Track Heads SB Union Sq	uare to Chinatown	
ctronics Bo	xes/Track Heads- NB Moscone	to Union Square	
nals - SB	Moscone to Union Square		
nals - NB	Union Square to Chinatown		
Cable Lo	pp System SB Moscone to Uni	on Square	
l Cable Lo	op System SB Union Square to	b Chinatown	
g			
nduit - & 、	JB's SB Chinatown to North Lin	hits	
ctronics B	oxes/Track Heads SB Chinatow	n to North Limits	
Electronics	Boxes/Track Heads NB Union	Square to Chinatown	
larrison			
ignals - N	B Chinatown to North Limits		
Signals - S	B Union Square to Chinatown		
dscreens			
ncy Feed	In Device - Moscone Station Co	ontrol Room	
Electronics	Boxes/Track Heads NB Chinat	own to North Limits	
n Device -	Moscone Station Control Roor	'n	
Panels - I	Moscone Station Control Room		
th/Branno	n Station		
S Central	Equipment (34 42 39)		
ns Maintair	hability Demonstration -Facility	SCADA Systems (FSS)	
Systems N	aintainability Demonstration -	PCC SCADA Equipment	
•	SB Chinatown to North Limits		
r Panels -	Chinatown Station Control Roc	m	
former - M	oscone Station Control Room		
ol Cable Lo	oop System SB Chinatown to N	lorth Limits	
	Chinatown Station Control Rooi	·	
			·

red Revenue Serive Date 26-Dec-18 Data Date: 26-Dec-21

vity ID	Activity Name	Original Start	Finish	Total				2022	
		Duration	Duration	Float	Q4	Q1	Q2	Q3	Q4
STS.34.42.2540	STS_Install: Train Control - ATSC Wire Pulls & Terminations - Moscone Station Control Room	15 28-Jan-22	17-Feb-22	-497		STS_Install:	Train Control - ATSC Wire	Pulls & Terminations - Moscone S	tation Control Room
STS 34.42.400	STS_Install: Transportation: ATCS Central Equipment - Transportation Mgmt Center (TMC)	15 31-Jan-22	18-Feb-22	-498		STS_Install	Transportation: ATCS Cer	ntral Equipment - Transportation I	Mgmt Center (TMC)
STS.34.41.2130	STS_Install; Traffic Signal Displays 5th St/Brannan	3 01-Feb-22	03-Feb-22	-497		STS_Install; Traf	fic Signal Displays 5th St/Br	annan	
STS.34.42.2520	STS_Install: Train Control - ATSC Wire Pulls & Terminations - Chinatown Station Control Room	15 01-Feb-22	21-Feb-22	-499				Pulls & Terminations - Chinatow	h Station Control Room
Startup & Testing		47 02-May-22	05-Jul-22	-595					     
Platform Level		47 02-May-22	05-Jul-22	-595					1 1 1
STS.34.42.425	Startup & Testing - Tunnel & ATSC Systems	47 02-May-22	05-Jul-22	-595				Startup & Testing - Tunnel	& ATSC Systems
No 13-Disp		2119 25-Nov-14 A	20-Jun-22	13					 
No 13-Level		2119 25-Nov-14 A	20-Jun-22	13					
<b>Unallocated Con</b>	tingency	182 27-Dec-21	08-Sep-22	-577					

SFMTA Central Subway Project	
Master Project Schedule	Required
One Month Back & Remaining Work - December 2021 Update	

ired Revenue Serive Date 26-Dec-18 Data Date: 26-Dec-21



# Appendix C

# PROJECT SCOPE AND FUNDING OVERVIEW

## **Project Overview**

The Central Subway Project will construct a modern, efficient light-rail line that will improve public transit in San Francisco. This new 1.7-mile extension of Muni's T Third Line will provide direct connections to major retail, sporting and cultural venues while efficiently transporting people to jobs, educational opportunities and other amenities throughout the city.

The Central Subway Project is Phase 2 of the San Francisco Municipal Transportation Agency's (SFMTA) Third Street Light Rail Transit Project. Phase 1 of the project constructed a 5.1-mile light -rail line along the densely populated 3rd Street corridor. It began revenue service in April 2007, restoring light-rail service to a high transit-ridership area of San Francisco for the first time in 50 years.

The Central Subway Project will extend the T Third Line from the 4th Street Caltrain Station to Chinatown, providing a direct, rapid transit link from the Bayshore and Mission Bay areas to So-Ma, Union Square and downtown.

Four new stations will be built along the 1.7-mile project alignment—an above-ground station at 4<sup>th</sup> and Brannan streets and three underground stations at Moscone Center, Union Square and Chinatown.

The Central Subway will run through the burgeoning technology and digital-media hub in SoMa, where dozens of companies have taken up residence along the 4th Street corridor. Increased



## Project Overview - continued

transit options will attract new employers – the Central Subway makes travel more convenient throughout the corridor and improves connections to downtown, local and regional rail and the Muni bus system.

The Central Subway Project will contribute to San Francisco's economic competitiveness and help secure the city's status of a regional, national and global hub. It will provide a pollution-free transit option that will reduce the environmental impact of transportation in the city, save natural resources, reduce traffic congestion and improve public transit for thousands of San Franciscans.

## **Funding Overview**

The Central Subway Project is funded by the federal government, the State of California, the Metropolitan Transportation Commission, the San Francisco County Transportation Authority (SFCTA) and the City and County of San Francisco.

The majority of funding for the Central Subway Project is expected to be provided by the Federal Transit Administration's (FTA) New Starts program, with a total commitment over the life of the project of \$942.2 million. To date, \$41 million in Department of Transportation Congestion Mitigation and Air Quality Improvement Program funds have been committed and expended.

With the addition in the December 2013 MPR of work to relocate the retrieval site for two tunnel boring machines (TBMs), the SFMTA's baseline budget for the Central Subway Project is \$1.588 billion. In total, about half of the Third Street Light Rail Transit Project's funding is from federal sources, with the remaining half from state and local sources. This is in line with the expectations of the FTA for New Starts-financed programs.

The table below summarizes the local, state and federal fund sources for both phases of the T Third Line including with the addition of the retrieval shaft to the Phase 2 totals.

	T Third (Phase 1)	Central Subway (Phase 2 + Retrieval Shaft Relocation)	Total (Phase 1 + Phase 2 + Retrieval Shaft Relocation)	Percentage of Total
Federal	\$123.380	\$983.225	\$1,106.605	49.5%
State	\$160.700	\$471.100	\$631.800	28.2%
Local	\$364.380	\$133.675	\$498.055	22.3%
Total	\$648.460	\$1,588.000	\$2,236.460	100.0%

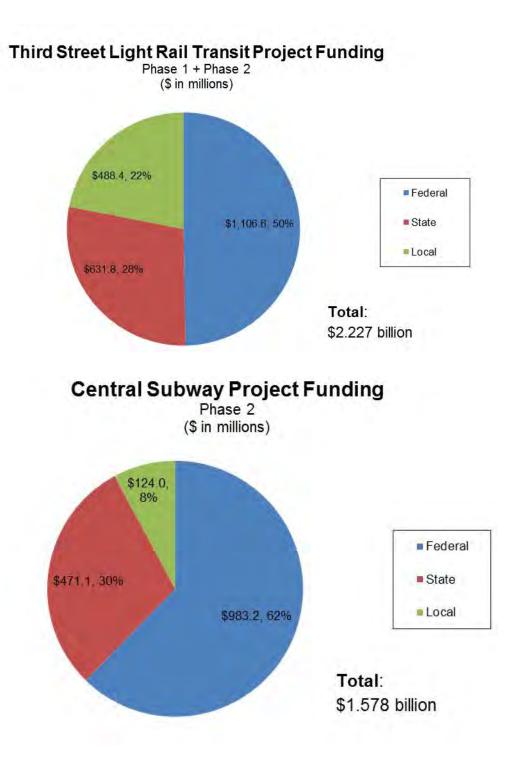
All amounts in millions of dollars

The six charts that follow summarize use of fund sources by phase and with the addition of the retrieval shaft relocation additional budget and funding:

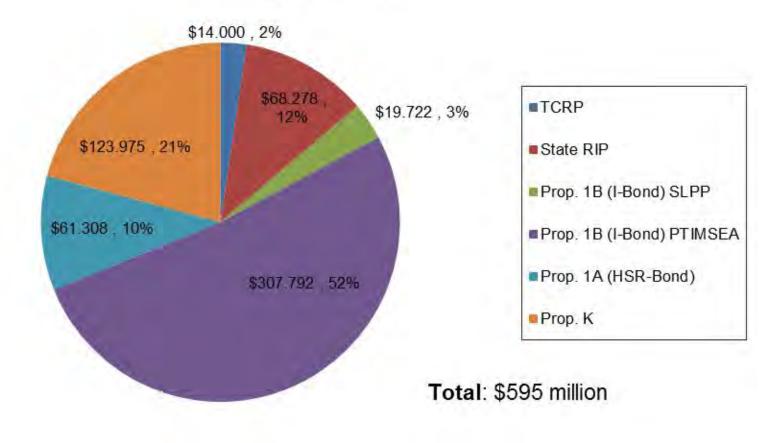
• Phase 1 + Phase 2 of the T Third Line federal, state and local funding percentages previous to the addition of the retrieval shaft relocation budget and funding in December 2013.

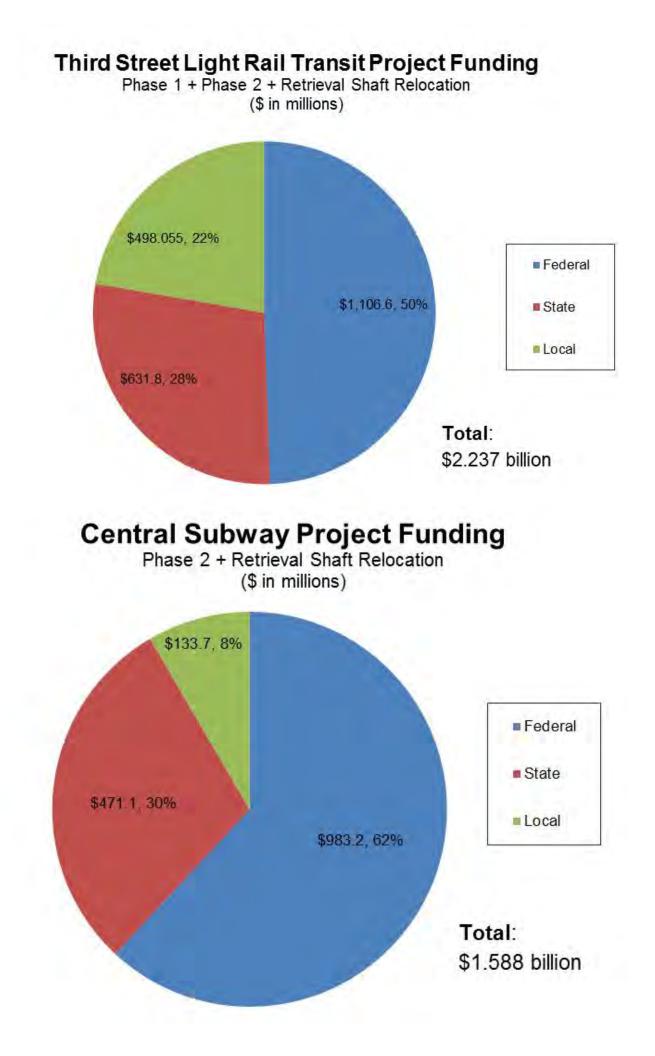
# Funding Overview - continued

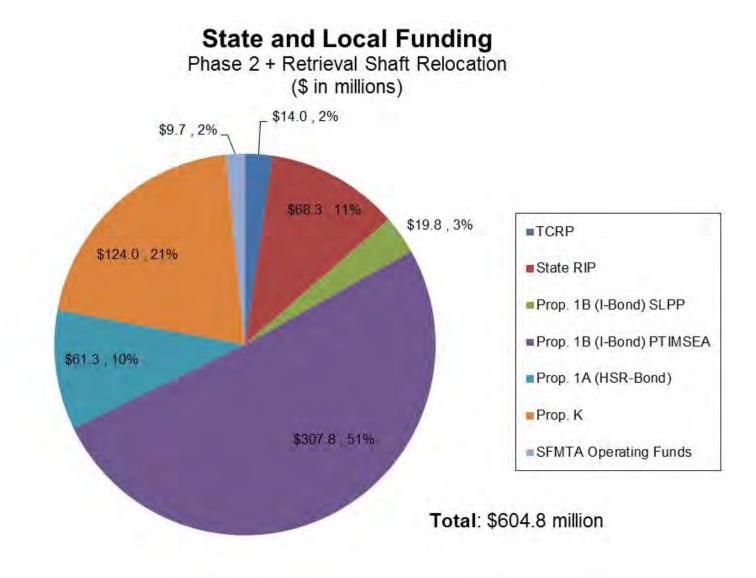
- Phase 2 Central Subway Project only total funding source percentages previous to the addition of the retrieval shaft relocation budget and funding.
- Phase 2 Central Subway Project only detail of the six State and Local funding sources previous to the addition of the retrieval shaft relocation.
- The next three charts that follow are the above three data sets above with the retrieval shaft relocation budget and funding added to the overall presentation.



State and Local Funding Phase 2 (\$ in millions)









# Appendix D

## **COMPLETED CONTRACTS**

# **Moscone Station and Portal Utility Relocation**

### Contract 1250

Contractor: Synergy Project Management, Inc.

Budget/Expenditures				
Category	Amount			
Original Budget	\$11,227,316			
Expenditures Final	\$11,968,150			
Utility Reimbursements	(\$2,275,419)			
Final Program Cost	\$9,692,731			
Budget Impact (Underrun)	(\$1,534,585)			

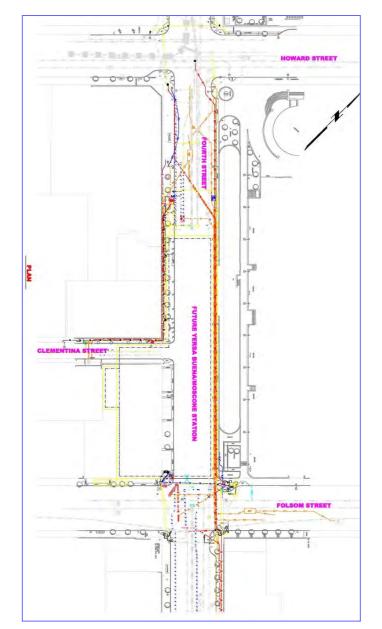
Contract Details				
Contract Awarded: No	ovember 17, 2009			
Notice to Proceed:	January 4, 2010			
Substantial Completion:	June 23, 2011			
Contract Award Value:	\$ 9,273,939			
Modifications Final :	\$ 2,694,211			
Final Contract Value:	\$11,968,150			

## Status

- Work complete
- Project closeout administration and documentation
- Final Completion Date: June 23, 2011

## Description

This project relocates utilities within the footprint of the proposed Yerba Buena/Moscone Station and the 4th Street Portal where the tunnel boring machines will descend underground. Also included is installation of building protections and monitoring of buildings adjacent to utility trenches.



# **Union Square/Market Street Station Utility Relocation**

#### Contract 1251

Contractor: Synergy Project Management, Inc.

Budget/Expenditures				
Category	Amount			
Original Budget	\$22,199,847			
Expenditures Final	\$20,669,081			
Utility Reimbursements	(7,413,510)			
Final Program Costs	\$13,176,169			
Budget Impact (Underrun)	(\$9,023,678)			


Contract Details	
Contract Awarded:	December 7, 2010
Notice to Proceed:	January 12, 2011
Substantial Completion:	August 16, 2012
Contract Award Value:	\$16,832,550
Modifications Final:	\$3,836,531
Final Contract Value:	\$20,669,081

## Status

- Final completion on October 15, 2012
- Completed punch list work
- Project Final Acceptance on November 15, 2013
- Completed final construction contract administrative closeout in June 2017

#### Description

This project relocates utilities for the Union Square/Market Street Station and temporarily reroutes existing trolley coach lines around the construction.



#### Contract 1277 Contractor: MH Construction

#### Work Description

Demolish and clear the former Pagoda Theater for use the site to recover the tunnel boring machines when tunnels are completed in 2015. Locate and supply contractor facilities and installations. Obtain permits and approvals and coordinate work with City agencies and utility companies. Furnish and install signs and distribute notices to the local community prior to commencing with construction, cleanup and remove of debris from the site.

- Contract funded by SFMTA Operating funds
- Work was substantially completed September 24, 2013
- Completed administrative closeout in June 2016

Budget/Expenditures				
Category	Amount			
Current Budget	\$648,976			
Expenditures to Date	\$648,976			

Contract Details	
Contract Awarded:	June 12, 2013
Notice to Proceed:	July 15, 2013
Substantial Completion:	Sept. 24, 2013
Contract Award Value:	\$498,995
Modifications to Date:	\$149,981
Current Contract Value:	\$648,976



#### Contract 1252 Contractor: Barnard Impregilo Healy Joint Venture

#### **Description of Work**

1.5-mile twin bore tunnels from Hwy I-80 to North Beach using two tunnel boring machines (TBMs). Contractor procurement and installation of the TBMs; construction of the TBM launch box and retrieval shaft excavation support; Yerba Buena/Moscone Station and Union Square/Market Street Station end walls; tunnel excavation and installation of precast segmental lining, the 4th Street portal transition to the surface and cross passages. Throughout, settlement monitoring and protection of existing utilities, buildings and BART tunnels.

#### Status

- Final Completion Date: May 15, 2015
- Completed administrative closeout in November 2018

Budget/Expenditures		
Category	Amount	
Current Budget	\$239,973,354	
Other Project Budget	\$5,150,000	
Other Offset Credits	\$1,312,101	
Expenditures Final	\$233,511,253	

Con	tract	Details

Contract Awarded:	June 28, 2011
Notice to Proceed 1:	January 27, 2012
Notice to Proceed 2:	March 14, 2012
Partial NTP 3:	April 12, 2012
Notice to Proceed 3:	October 15, 2012
Substantial Completion:	April 15, 2015
Contract Award Value:	\$233,584,015
Modifications to Date:	\$6,389,339
Final Contract Value:	\$239,973,354





# Appendix E

## **SBE PARTICIPATION**

Quarterly Report

Current Report: October 2021 to December 2021

# central subway

#### Connecting people. Connecting communities.

#### PROGRAM SUPPORT CONTRACTS – SBE PARTICIPATION

Appendix E presents the Central Subway Program Small Business Enterprise or SBE goals and the actual SBE participation achieved to date – as of December 31, 2021.<sup>1</sup>

#### CS Program SBE Summary Table for Professional Services and Construction Contracts

The summary compares the dollar value of the Base Contracts, the SBE Contract Goals, the percent and dollar value expended to date and the SBE actual participation to date.

				Α	в	С	D	E	F	G
	Contract No.	Contractor	Services/Segment	Contract Amount	SFMTA SBE Contract Goal	Contract Expenditur e to Date (Est.)	SBE Actual to Date	SBE Contract \$s <u>= A * B</u>	SBE Amount to Date '= C * D	Contractor's SBE Goal (in Bid)
A	Project Pr	ofessional Servi	ces Contracts	millions		millions		millions	millions	
1	149	CS Partnership	Project Management	\$127.58	30%	\$116.86	32.3%	\$38.27	\$37.69	31.4%
2	156	Hill International	Project Controls Task 1	\$17.11	26%	\$10.12	29.3%	\$4.45	\$2.96	26.0%
3	155-1	PB Telemon	Tunnels Design	\$7.94	30%	\$7.90	30.2%	\$2.38	\$2.39	31.6%
4	155-2	CS Design Group	Stations Design	\$54.78	30%	\$52.35	31.2%	\$16.43	\$16.33	36.4%
5	155-3	HNTB, Inc B&C	Systems, Track & Surface Station Design	\$20.68	30%	\$20.68	25.9%	\$6.20	\$5.36	30.0%
	Subtotal P	ofessional Service	5	\$228.09		\$207.91		\$67.74	\$64.73	
В	Project Co	onstruction Con	tracts	millions		millions		millions	millions	
1	1250	Synergy Inc	Utility Relocation 1	\$11.97	20%	\$11.97	97.2%	\$2.39	\$11.63	96.4%
2	1251	Synergy Inc	Utility Relocation 2	\$20.70	20%	\$20.70	87.4%	\$4.14	\$18.10	94.9%
3	1252	він	Tunnels and Portal - in Construction	\$239.97	6%	239.97	5.8%	\$14.40	\$13.88	6.1%
4	1277	MH Construction	Pagoda Demolition	\$0.65	100%	\$0.65	100.0%	\$0.65	\$0.65	100.0%
5	1300	Tutor-Perini	Stations/Track/Systems - in Construction	\$ 1,144.65	20%	\$1,144.67	17.3%	\$228.93	\$198.43	25.5%
	Subtotal C	onstruction Contra	cts	\$1,417.94		\$1,417.96		\$250.51	\$242.68	
	Contract	Contractor	Services/Segment	Base Contract	SFMTA Goal	Expenditur es	SBE Actual	= A * B	= C * D	Bid Goal
				Α	В	С	D	E	F	G

CS Program SBE Summary Table for Professional Services and Construction Contracts

#### SBE Summary Table Notes and Sources:

a) Column A is the base contract amount awarded. Column B is the Agency SBE goal percent for each contract awarded.

The SFMTA SBE Contract Goals are also on the Central Subway web site under the listing of on-going contracts – see "**Closed and Awarded Contracts**" at this link: <u>http://centralsubwaysf.com/content/closed-and-awarded-contracts</u>

 b) Column C shows each contract's current amount expended to date (estimated) including accruals. Column D is the actual SBE percent level of each contract based on payments to date.
 Column E is the expected SBE dollar amount when the contract amount is completed and the SFMTA SBE goal achieved using this calculation: Columns A \* B = Column E, the SBE Expected \$ Amount.

Column F is the actual SBE dollar amount out of the total contract expenditure to date:

<sup>&</sup>lt;sup>1</sup> An SBE is a for-profit, small business concern with a three (3) year average gross revenue not exceeding \$14 million or \$12 million, depending on the scope of work to be performed, that is certified under any of the following programs: the State of California's Small Business Program with the Department of General Services ("State Program"), the City and County of San Francisco's LBE Program ("City Program"), or the California Unified Certification Program ("Federal DBE program").

# central central

#### Connecting people. Connecting communities.

Columns C \* D = Column F, the SBE Expended \$ Amount.

The source of the SBE Actual percent to date and dollar amounts are Progress Payment Applications and Contractor's monthly submittals that may include the current estimated accruals. The BIH SBE percent is from the contractor's progress payment #40, Form 6.

- c) Column G, the Contractor's SBE Goal in the submitted bid, is background information that is not calculated in the table. The table source of the Contractor's SBE Goals is from the SFMTA Contract Compliance Office. A Contractor's SBE goal in the bid is one source used by SFMTA Contract Compliance to assess and propose the Agency's SBE goal for a contract.
- d) The three constructions contracts shown in **bold type**, **1250**, **1251** and **1277**, with gray background, are completed contracts. Little to no changes will be shown in future reports.
- e) The SBE Hill International Actual to Date SBE participation is 29.3% for the overall SFMTA contract. The Hill International data is for the Central Subway Task 1 portion of the Hill International contract to provide SFMTA Project Controls services and systems.
- f) The SBE SFMTA goal for Contract 1300 Tutor-Perini is 20% SBE with a provision of 50% for trucking.

The 1300 Tutor-Perini SBE percent Actual is based on the SBE data provided in Progress Payment #98 December 2021, SFMTA SBE FORM No. 6.

g) The SBE SFMTA goal for Contract 1277 MH Construction was based on an SBE set-aside.

#### **SBE Participation Details**

The two tables that follow present the Central Subway's professional services and construction contract amounts, expenditures and SBE levels with additional details.

#### Active Professional Services Contracts - SBE Participation Details

	As of:	12/31/2021
Contract:	Project Management and Construction management	
Contract No.	CS-149 Central Subway Partnership*	
Status:	On-going	
	Base Contract Value	\$97,715,988
	Approved Change Orders	-0-
	Current Contract Value	\$127,578,071
	Expended to Date (est.)	116,856,789
	% Expended	91.6%
	SBE SFMTA Goal	30.0%
	SBE Participation	32.3%
-	Project Controls Cost and	
Contract:	Schedule Support	
Contract No.	CS 156 Hill International Task 1*	
Status:	On-going	
	Base Contract Value	\$17,112,873
	Approved Change Orders	-0-
	Current Contract Value	\$17,112,873
	Expended to Date (est.)	\$10,115,598
	% Expended	59.1%
	SBE SFMTA Goal	26.0%
	SBE Participation	29.3%

	Design Package 1 for CNs 1250, 1251 and 1252 Tunnels	
Contract No.	CS-155-1 PB / Telemon*	
Status:	Design is completed. Construction support ongoing	
	Base Contract Value	\$5,795,000
	Approved Change Orders (7)	\$2,145,159
	Current Contract Value	\$7,940,159
	Expended to Date (est.)	\$7,904,713
	% Expended	99.6%
	SBE SFMTA Goal	30.0%
	SBE Participation	30.2%

	Design Package 2 for 1253 UMS, 1254 CTS, 1255 YBM	
Contract No.	CS-155-2 Central Subway	
Status:	Design is completed. Construction support ongoing	
	Base Contract Value	\$39,949,948
	Approved Change Orders (6)	\$14,829,744
	Current Contract Value	\$54,779,692
	Expended to Date (est.)	52,353,516
	% Expended	95.6%
		30.0%
	SBE Participation	31.2%

Contract:	DP 3 Systems, Track work,	
Contract No.	CS-155-3 HNTB-B&C*	
Status:	Design is completed. Construction support ongoing	
	Base Contract Value	22,710,127
	Approved Change Orders (9)	\$2,735,209
	Current Contract Value	\$25,445,336
	Expended to Date (est.)	20,678,237
	% Expended	81.3%
	SBE SFMTA Goal	30.0%
	SBE Participation	25.9%

\* denotes accrual

# central central

Connecting people. Connecting communities.

#### Active and Completed Construction Contracts - SBE Participation Details

	Data as of:	12/31/2021
Contract:	Synergy Inc Utility Relocation	
Contract No.	1250	
	Contract is completed and clos	sed out
	Base Contract Value	\$9,273,939
	Approved Change Orders	\$2,694,211
	Final Contract Value	\$11,968,150
	% Expended	100%
	SBE SFMTA Goal	20%
	SBE Participation To Date	97.2%
Contract:	Synergy Inc Utility Relocation 2	2 UMS
Contract No.		-
Status:	Contract is completed and clos	
	Base Contract Value	\$16,832,550
	Approved Change Orders	3,836,531
	Final Contract Value	\$20,699,081
	% Expended	100%
	SBE SFMTA Goal	20.0%
	SBE Participation To Date	87.4%
Contract:	Pagoda Palace Demolition / MI	H Construction
Contract No.	1277	
Status:	Contract is completed and clos	sed out
	Base Contract Value	\$498,995
	Approved Change Orders	\$149,981
	Final Contract Value	\$648,976
	% Expended	100%
	SBE SFMTA Goal	100%
	SBE Participation To Date	100%
	OBE I ditiolpation to Date	10070
Contract	Tunnels Barnard/Impregilo/Ha	lov
Contract No.		ley
	Contract is completed and clos	sod out
518183.	Base Contract Value	\$233,584,015
	Approved Change Orders	\$6,389,339
	Current Contract Value	\$239,973,354
	Expended to Date (est.)	\$239,973,354
	% Expended	100%
	SBE SFMTA Goal	6.0%
	SBE Participation To Date	5.8%
		0.070
Contract:	Stations and Systems / Tutor F	Perini
Contract No.		
Status:		
Jiaius.	0 0	¢000 676 400
	Base Contract Value	\$839,676,400 \$304,970,114
	Approved Change Orders	
	Current Contract Value	\$1,144,646,514
	Expended to Date (est.)	1,144,670,352
	% Expended	97.0%
	SBE SFMTA Goal	20.0%
	SBE Participation To Date	17.3%

Photos on the next page:

(top to bottom) December 2021: At Chinatown Station, view of surface station taken at crosswalk between Stockton Street and Washington Street. Concourse agent booth fare gate and light fixtures at Union Square Market Street Station. At Yerba Buena/Moscone Station, a view Surface Headhouse birds. View of tunnel blue lights installed at Surface, Track, and Systems station.

# central <br/> subway

Central Subway Project Office 530 Bush Street, Suite 400 San Francisco, CA 94108 Email: central.subway@sfmta.com



	SFMTA.com/CentralSubway
$\bigcirc$	Twitter.com/SFMTA_Muni
•	Facebook.com/SFMTA.Muni
You	Youtube.com/SFMTAMuniTaxiStreets
0	SFMTA.com/CentralSubwayBlog
$\bigcirc$	SFMTA.com/CentralSubwayPhotos

This document is published by the SFMTA and the City and County of San Francisco as a service to individuals and agencies interested in the Central Subway Project. Funding for the Central Subway is made possible through funds provided by the Federal Transit Administration, the State of California, the Metropolitan Transportation Commission and the San Francisco County Transportation Authority.



