
# central **T**subway

# Stockton Street Reopened! Chinatown: Stockton Street between Jackson and Clay



# **Progress Report**

August 2019













This page intentionally left blank

# **Table of Contents**

Executive Summary5
Key Milestones6
Costs and Schedule7
Costs7
Earned Value Analysis7
Schedule Highlights8
Master Project Schedule 11
Contracts & Construction
Contract 1300 Stations, Surface, Track and Systems13
Work Package1254 Chinatown Station14
Work Package1253 Union Square / Market Street Station
Work Package1255 Yerba Buena / Moscone Station
Work Package1256 Systems, Trackwork & Stations
Program Components
Community Outreach27
Quality Assurance
Risk Management
Program Safety & Security 32
Technical Capacity
Staffing
Third-Party Agreements and Licenses
LRV Procurement
Current Construction Activity and Progress Photos

See Table of Content page that follows for Cover Photo captions.

# Table of Contents - continued

#### Appendices

Appendix A: Cost Report A	<b>\1</b>
Appendix B: Schedule Report E	31
Appendix C: Program Overview of Scope and Funding C	21
Appendix D: Completed Contracts	<b>)</b> 1
Appendix E: SBE Participation by Contract (Reported Quarterly)E	<b>E1</b>

Central Subway Project Contact Information......E5



<u>Cover photo:</u> With a view from Washington Street south, Stockton Street reopened to the hustle and bustle of traffic. More photos can be found starting on page 37.

<u>Above photo</u>: Dampers for the high-volume ventilation and tunnel exhaust system are being assembled on the mezzanine level of the Yerba Buena/Moscone Station box.

See the Appendix E final page for CS websites hyperlinks and public outreach on line resources. The Project main web site is at: <u>http://www.centralsubwaysf.com/</u>



Formwork has been installed to build reinforced concrete walls for a stairwell at the north end of the Chinatown Station platform.

# **Executive Summary**

**Chinatown Station** - Completed applying vermiculite and installing GFRC panels at North and South Platform Caverns. Continued installing traction power conduits and fire sprinkler piping at North and south Platform Caverns. Completed constructing formwork, installing rebar, and placing concrete for Upper Mezzanine level slabs at Headhouse. Completed installing box struts at Upper Mezzanine level at Headhouse. Completed installing Stair 5A. Completed northbound OCS restoration on Stockton Street. Reopened Stockton Street between Washington and Clay. Continued street work (minor), ongoing monitoring and surveying.

**Union Square/Market Street Station** - Platform Station: Continued construction of stairs and elevators. Continued glass enclosure around elevators. Continued to install overhead plumbing, fire protection piping, and overhead fixture and electrical. Continued installation of unistrut grid for ceiling panels, overhead conduits/piping and LED Artwork. North Concourse: Continued installation of overhead fixture and electrical. Continued cement plaster finish in various rooms. Continued installation of clean agent piping and control panel, dampers, electrical lights and overhead electrical in main electrical annex room. South Concourse: Continued installation of unistrut for ceiling panels, overhead conduits/piping, and LED Artwork.

**Yerba Buena/Moscone Station -** Placed concrete for sidewalk on 4th Street and temporary fencing. Continued installing Elevators 1 and 2. Installed glass railing at openings in Station Concourse. Installed electrical wiring in the Concourse Headhouse. Began placing moisture treatment for flooring on the Station Concourse. Continued installing light fixtures on the Station Platform and Concourse. Continued installing dampers in the Mezzanine level. Finished installing tactile pavers at Station Platform.


**Surface, Track and Systems**– Continued traction power conduit and other electrical conduit installation inside tunnel. Continued tunnel lighting installation. Continued walkway installation inside tunnel. Continued track installation on 4th Street. Continued 4th/Brannan platform construction. Continued 4th/King pavement renovation.

Total project costs to date are \$1,385.36 million, an increase of \$10.99 million over last month. The total cost to date equals 87.78% of the total project budget of \$1.578 billion. The program is in the process of reevaluating the overall program schedule and cost.

The Stations Contractors' Safety Reports should show any accidents that may occur during the current month. The rates of work site accident incidents by the man hours worked continue to be below industry standards - see tables on page 33.


# **Key Milestones**

## Major structural work in Chinatown




Workers have finished most major floor slabs and reinforced concrete walls

MILESTONE	DATE EXPECTED
General	
Revenue Service	Summer 2021
Contract 1300 Stations, S tems	Surface, Track, Sys-
Notice to Proceed (NTP 1)	June 17, 2013 (A)
Notice to Proceed (NTP 2)	January 12, 2014 (A)
Substantial Completion	June 29, 2020



Crews continue building out interior walls by building forms for footings



Electrical, ventilation, and signaling systems are being installed

# **Costs and Schedule**

## Costs (See Appendix A for Details)

The Current Cost Estimate (CCE) for the Central Subway Project is **\$1.578 billion** in year of expenditure dollars (\$YOE). This total project cost is shown at the top of Report 7.1, Program Project Budget. This capital cost projection incorporates allocated and unallocated contingencies to cover the risks associated with the project completion.

Total net incurred costs for the project are \$1,385.36 million, a \$10.99 million increase over last month. The cost to date figure reflects expenditures through FAMIS 786 Report (\$1,350.54 million) plus the utilities joint trench Form B Reimbursement payment (\$12.51 million), invoices currently being processed (\$16.97 million) and estimates of outstanding pay requests (\$5.38 million). This incurred amount equals 87.78% of the total project budget of \$1.578 billion.

The current funding level to date is \$1,550.03 million and includes FTA 5307 Urbanized Area Formula Grants \$15,980,000 FY2019/2020 appropriated in August 2019. This represents 98.2% of the total project budget and we anticipate the addition of \$28,750,000 to complete the funding of the program.

# **Earned Value Analysis**

In August 2019 Report, the Preliminary Earned Value Analysis reports is based on the SFMTA August Schedule Update. The Planned Value, Earned Value, Actual Cost, Percent Complete and resulting indexes as follows:

#### **Preliminary August Earned Value**

Overall Budgeted Cost:	\$1,578,300,000
Planned Value:	\$1,553,856,349
Earned Value:	\$1,381,623,694
Actual Cost:	\$1,385,361,008
Schedule Performance Index (SPI):	0.89
Cost Performance Index (CPI):	1.00
Percent Complete:	87.5%

\*August 2019 Notice: The City continues to experience problems that were caused by error and inaccuracy from the transition from FAMIS to Financial System Project (FSP). An updated methodology has been implemented within the financial reporting that will provide more accurate figures for transactions occurring in fiscal year 2019.

As we continue to address these data quality problems through data cleaning, you will continue to see monthly fluctuations as we detect and remove errors and inconsistencies from data in order to improve on the quality of data so that we will be able to report accurate data.

# Schedule Highlights

The Master Project Schedule (MSP) below includes progress through August 2019. The August 2019 Schedule Update submittal from Contract 1300 Contractor was not submitted as the CN1300 Contractor has not provided the updated corrections to their June 2017 through July 2018 Schedule Updates. The Contract 1300 schedule represented in this report is based on the SFMTA August 2019 Schedule Update.

The MPS shows a forecast Revenue Service Date of Summer 2021 based on a revised assessment of the overall schedule and the current project conditions. The revised schedule will be evaluated with the FTA during a risk schedule workshop in October.

The controlling critical (longest) path of the MPS runs through the electrical activities within the tunnel which are impacting the TPC's Startup and Testing and subsequently the rail activation process. The latest schedule shows the longest path running through the Surface, Tracks and Systems (STS).

SFMTA continues to meet with Contractor to discuss all schedule concerns and comments. TPC has not been able to correctly staff the project which could potentially delay the project. In order to achieve the Baseline work productivity, TPC needs to increase the number of crews assigned to electrical work, allowing concurrent work within the tunnel and stations in order to make this completion date possible. It also requires that the front end portion of ATCS Startup and Testing is performed concurrently with TPC's Startup and Testing followed by ATCS software testing in coordination with SFMTA Operations.

Contract 1300 Contractor submitted fifty-four (54) Schedule Updates from December 2014 to July 2019. SFMTA rejected twenty eight (28) Schedule Updates from January 2016 to April 2016 and June 2016 to June 2018 due to multiple and repetitive issues that vary from incorrect working sequences to unrealistic forecasted completion dates to artificially steering the schedule longest path through certain portions of the project. SFMTA approved as noted December 2014 through December 2015, and May 2016 Schedule Updates. Contractor has been directed to provide a Revised Schedule as required by the overall settlement agreement to maintain the forecasted project completion.

#### Contract 1300 - WP1253 UMS / WP1254R CTS / WP1255 YBM / WP1256 STS:

The Contractor, Tutor Perini Corporation's (TPC) baseline schedule is incorporated into the master program schedule. The preliminary SFMTA Contract 1300 August 2019 schedule is used within the August Report. The SFMTA Contract 1300 August 2019 schedule is based on the approved baseline schedule logic with adjustments made as mentioned above. The SFMTA will continue to use the SFMTA Contract 1300 schedule update as a forecasting tool going forward until the Contract 1300 Contractor submits an acceptable schedule that addresses all of SFMTA scheduling concerns.



Crews continue fitting steel brackets for glass elevator panels, as well as other interior elements on the platform level of Yerba Buena/Moscone Station.

# Schedule Highlights - Continued

#### Work Package P-1254R (CTS) has performed the following work this month:

- Completed applying vermiculite and GFRC panel brackets at North and South Platform Caverns
- Continued installing traction power conduits and fire sprinkler piping at North and South Platform Caverns
- Completed constructing formwork, installing rebar, and placing concrete for Upper Mezzanine level slabs at Headhouse
- Completed installing box struts at Upper Mezzanine level at Headhouse
- Completed installing Stair 5A
- Continued installing Stair 5
- Continued electrical switchgear installation on the concrete pads and HVAC ductwork installation at Headhouse Platform level
- Continued Emergency Ventilation fan installation on the Concrete pads at Headhouse Under Platform level
- Continued CMU wall curb installation on the Headhouse Underplatform Level, Platform Level, Lower Mezanine and Upper mezzanine Levels.
- Continued shotcrete for slurry walls, install drain mat and waterproofing for Intermediate, Lower Mezzanine, and Upper Mezzanine levels at Headhouse
- Completed construction for PG&E permanent power tie-in on Stockton Street
- Continue constructing Concourse walls at North Platform Cavern
- Continue waterproofing installation for North and South Cavern Headwalls
- Completed Northbound OCS restoration on Stockton Street
- Continued removing temp wales and bracing at Headhouse
- Reopened Stockton Street between Washington and Clay
- Continued street work (minor), ongoing monitoring and surveying

#### Work Package P-1253 (UMS) has performed the following work this month:

- Platform Station: Continued construction of stairs and elevators. Continued glass enclosure around elevators. Continued to install overhead plumbing, fire protection piping, and overhead fixture and electrical. Continued installation of unistrut grid for ceiling panels, overhead conduits/piping and LED Artwork. Continued to install speaker and lighting system at Platform Strut Level. Continued installation of lights on top and bottom of wales. Continued installation of escalators. Continued installation of Platform level to trackway stairs. Began installation of floor drains on Concourse level
- North Concourse: Continued installation of overhead fixture and electrical. Continued cement plaster finish in various rooms. Continued installation of clean agent piping and control panel, dampers, electrical lights and overhead electrical in main electrical annex room. Continued installation of platform walls and deck at temporary man lift opening
- South Concourse: Continued installation of overhead electrical. Continued installation of unistrut for ceiling panels, overhead conduits/piping and LED artwork. Continued installation of ceiling glass panels. Began cement plaster layout and framing

# Schedule Highlights - Continued

• Street/Surface: Completed pavement renovation work on Stockton Street between Geary and Post Streets. Continued waterproofing and began installation of precast architectural concrete elements for USG terrace level. Began preparation for the installation of the rustic terrazzo sidewalk on the corner of Geary and Stockton Streets

#### Work Package P-1255 (YBM) has performed the following work this month:

- Placed concrete for sidewalk on 4<sup>th</sup> street and temporary fencing
- Continued installing Elevators 1 and 2
- Installed glass railing at openings and began placing moisture treatment for flooring in the Station Concourse
- Installed electrical wiring in the Concourse Headhouse
- Continued installing lighting fixtures on the Station Platform and Concourse
- Continued installing dampers in the Mezzanine level
- Finished installing tactile pavers at Platform level and Station Platform
- Installed CMU door frames throughout the station
- Installed sound dampers in Station Mezzanine
- Continued installing fireproofing, sprinkler system, and concrete floor in Headhouse Concourse

#### Work Package P-1256 (STS) has performed the following work this month:

- Continued traction power conduit and other electrical conduit installation inside tunnel
- Continued tunnel lighting installation
- Continued walkway installation inside tunnel
- Continued track installation in tunnel
- Continued track installation on 4<sup>th</sup> Street
- Continued 4<sup>th</sup>/Brannan platform construction
- Continued 4<sup>th</sup>/King pavement renovation



Rebar and formwork are installed to continue building the north staircase leading to and from the concourse level and Union Square/Market Street Station platform.

Ny ID Activity Name Dirightan Start Duration CENTO AL SUID MAY DID LECT 4736 05-0									
50 362F	an Finish	2019	-	1	2020		-	2021	
	03-Jun-03.4 29-Jul-21	3	5	77	3	4	3	CENTRU CENTRU	CENTRAL SUBWAY PRO
4328 03	03-Jun-03 A 23-Jul-21			-			-	Program	Program Level Mileston
0 03	03-Jun-03 A					Ī			
Tunnel Excavation Complete - Project Milestone #4A	05-Sep-14 A								
0	29-Jul-21*						-	Baseline	<ul> <li>Baseline Finish Date: 12</li> </ul>
0	29-Jul-21+				+			CSP Rev	<ul> <li>CSP Revenue Service D:</li> </ul>
381 03	C3-Jun-03 A 07-Jan-10 A						•••••		
1611 08	08-Jan-10 A 17-Jun-13 A								
2509 15	15-Apr-13 A 26-Fub-20			Light Rall Vehicles	*		(		
3130 01	01-Aug-08 A 02-Jan-14 A								
2017 04	04-Jan-10 A 25-Jul-21							Construction Phase	ction Phase
3486 04	04-Jan-10 A 25-Jul-21							Construct	Construction Support at
Construction Utility Contract #1- MOS & Portal CN-1250 505 04	04-Jan-10 A 23-May-11 A					-			
Construction Utility Contract #2 - UMS CN-1251 643 12-	12-Jan-11 A 15-Oct-12 A								
1518 08	08-Jun-11 A. 26-Aug-19	Con	Construction Tunnels CN-1252	25					
1697 20	20-May-14 A 16-Sep-20					Construction STS P-1256 ATCS	1256 ATCS		
217 26	26-Aug-19 30-Jun-20	1			Construction STS P-XXXX R	rs P-X00X Radio			
1838 03	03-Jun-13 A 27-Sep-20				Ĭ	Construction CN-1300	300		
18981	17-Jun-13 A 27-Sep-20				Ĭ	CN-1300 Milestone		)	
1835 17	17-Jun-15 A 30-Jun-20				Construction U	Construction UMS Station P-1253	_		
1835 17	17-Jun-15 A 30-Jun-20				Construction C	Construction CTS Station P-1254R	2		
1835 10-	10-Jun-13 A. 30-Jun-20				Construction Y	Construction YBM Station P-1255			
1835 03	03-Jun-15 A 30-Jun-20				Construction STS P-1256	TS P-1256			
395 29	29-Jun-20 29-Jul-21					ł		Project Start Up	start Up
484 26	26-Aug-13 29-Jul-21	1						Unalloca	Unallocated Contingen
Cost Activity Unallocated Contingency (LOE) - 1.7.500.95.030.00 - 484 26	26-Aug-19 23-Jul-21				+			Cost Ac	Cost Activity Unallocate



A partially-completed ceiling panel array can now be seen above a worker carrying a piece of steel framing used as part of interior construction inside the south concourse for Union Square/Market Street Station.

# **Contracts & Construction**

# **Construction Contracts In Progress**

#### Contract 1300: Combined Work Packages 1253, 1254, 1255, 1256

- Contractor:
- Tutor Perini Corporation
- Amount: \$861.64 million
- Contract Status: 85.57% complete construction

# **Contracts Completed**

**Contract 1250: Moscone Station and Portal Utilities Relocation** 

Contract 1251: Union Square/Market Street Station Utility Relocation

Contract 1277: Pagoda Theater Site Demolition (Funded separately from the CS Project budget)

Contract 1252: Central Subway Tunneling

Contract SBE Participation (Updated Quarterly) See Appendix E

#### See Appendix D

# **Stations, Surface, Track and Systems**

Contract 1300 Contractor: Tutor-Perini Corporation

# **Description of Work**

The Contract 1300 scope is to construct the Central Subway's three subway stations, one surface station, construct the 2,000 feet of surface track, and install track and operating systems throughout the new alignment. The separate station and systems work packages are presented in the following pages.

Work includes station finishes, AC and DC substations, elevators, escalators, lighting, emergency ventilation fans, HVAC fire alarm/ suppression/ protection, Cutter Soil Mixing, secant pile bottom up and Sequential Excavation Method construction, settlement monitoring, building protection, connecting to and modifying the BART Powell Street Station, PA, CCTV, signage, installation of fare collection equipment and station start-up and commissioning.

Contract D	etails		
Contract Awarded:	May 21, 2013	Budget/Expe	nditures⊾
Notice to Proceed:	June 17, 2013	Current Budget	\$861,639,691
Substantial Completion:	June 29, 2020	Other Project Offset	\$3,123,097
Contract Award Value:	\$839,676,400	Credits	
Modifications to Date (\$):	\$7,169,271	Expenditures to Date	\$735,065,802
Modifications to Date (Days):	870		
Current Contract Value:	\$846,845,671		

# 1300 Summary Schedule

Activity Name	2	)13			2	)14			20	15			20	16			20	117			20	18			2	)19
	2	Q3	Q4	Q1	Q2	Q3	Q4	Q1	Q2	Q3	Q4	Q1	Q2	Q3	Q4	Q1	Q2	Q3	Q4	Q1	Q2	Q3	Q4	Q1	Q2	Q3
CENTRAL SUBWAY PROJECT																										
Construction Phase																										
Construction CN-1300																										
CN-1300 Milestone	(			•	 	1 1	_			(																
Construction UMS Station P-1253							ł											1							ļ	ļ
Construction CTS Station P-1254R																									i 	ļ
Construction YBM Station P-1255							İ																			
Construction STS P-1256		i 	i               				i          <b>  </b> 		i              		i                		i IH		i 		i 	ļ	i        		i    				i ,	

# **Chinatown Station**

#### Contract 1300 - Work Package 1254R

#### Description of Work

This Work Package is to construct one subway station. Includes station finishes, AC and DC Traction Power substations elevators, escalators, lighting, emergency ventilation fans, HVAC fire alarm/ suppression/ protection, slurry wall top-down construction, settlement monitoring, building protection, PA, CCTV, signage, installation of fare collection equipment and station start-up and commissioning.

#### **Current Work Status**

- Completed applying vermiculite and GFRC panel brackets at North and South Platform Caverns
- Continued installing traction power conduits and fire sprinkler piping at North and South Platform Caverns
- Completed constructing formwork, installing rebar, and placing concrete for Upper Mezzanine level slabs at Headhouse
- Completed installing box struts at Upper Mezzanine level at Headhouse
- Completed installing Stair 5A
- Continued installing stair 5
- Continued electrical switchgear installation on the concrete pads and HVAC ductwork installation at Headhouse Platform level
- Continued Emergency Ventilation fan installation on the Concrete pads at Headhouse Under Platform level
- Continued CMU wall curb installation on the Headhouse Underplatform Level, Platform Level, Lower Mezanine and Upper mezzanine Levels.
- Continued shotcrete for slurry walls, install drain mat and waterproofing for Intermediate, Lower Mezzanine, and



Upper Mezzanine levels at Headhouse

- Completed construction for PG&E permanent power tie-in on Stockton Street
- Continue constructing Concourse walls at North Platform Cavern
- Continue waterproofing installation for North and South Cavern Headwalls
- Completed Northbound OCS restoration on Stockton Street
- Continued removing temp wales and bracing at Headhouse
- Reopened Stockton Street between Washington and Clay
- Continued street work (minor), ongoing monitoring and surveying

#### Work Expected Next Month

- Complete installing Southbound rail at North/South Platform Caverns
- Complete waterproofing installation for North/South headwall
- Complete North Platform Cavern Concourse Walls
- Continue installing GFRC panels at North and South Platform Caverns
- Continue installing Escalator 1 & 2 at North Platform Cavern

# **Chinatown Station**

## Contract 1300 - Work Package 1254R

## Work Expected Next Month

#### (continued)

- Continue electrical switchgear installation at Headhouse Platform level
- Complete installing rebar, electrical, and plumbing for Upper Mezzanine level slabs at Headhouse
- Complete shotcrete for slurry walls, install drain mat and waterproofing for Concourse level at Headhouse
- Continue shotcrete for slurry walls, install drain mat and waterproofing for Intermediate, Lower Mezzanine and Upper Mezzanine levels at Headhouse
- Complete permanent paving for Southbound Stockton Street
- Complete Southbound OCS relocation on Stockton Street
- Begin stair 2 construction
- Begin rebar installation, formwork, and concrete for North/South Cavern Headwalls
- Begin Arch closure composite wall and GFRC panel installation at Concourse level

#### Three Month Look Ahead

- Complete rail installation at Platform Cavern
- Complete GFRC panel installation at Platform Cavern
- Begin Elevator 1 & 2 installation
- Complete construction of Stair 1, 2, and 3
- Continue Escalator 1 & 2 installatoin
- Begin installation of Escalator 3, 4, 5, and 6
- Concourse, Intermediate, Lower Mezzanine, Upper Mezzanine levels at Headhouse: Complete shotcrete on slurry walls, install drain mat, waterproof on shotcrete walls,



build CMU partition walls

- Under Platform Level and Platform Level at Headhouse: CMU partition walls
- Complete installing mechanical, electrical, plumbing, at Headhouse Underplatform and Platform Levels.
- Continue installing mechanical, electrical, plumbing at Intermediate, Lower Mezzanine, and Upper Mezzanine levels at Headhouse
- Complete construction of Street level at Headhouse
- Begin Plaza level work
- Abandon dewatering wells on Stockton
   Street
- Begin street utility work on Washington
   Street



#### **Station Construction Progress Section**



# Chinatown Station Construction Status - Continued

Contract I	Details	Budget/Expe	nditures ⊾
Contract Awarded:	May 21, 2013	Current Budget	\$257,567,810
Notice to Proceed:	June 17, 2013	Other Project Offset Credits	\$75,000
Substantial Completion:	June 29, 2020		
Contract Award Value:	\$247,567,810	Expenditures to Date	\$221,617,630
Modifications to Date (\$):	\$11,599,633		
Modifications to Date (Days):	870		
Current Contract Value:	\$259,167,443		

# CTS Three Month Schedule

Activity ID	Activity Name			2019		
		Aug	Sep	Oct	Nov	Dec
CENTRAL SUBV	VAY PROJECT					
Construction Pha	99					
Construction CN-13						
Construction CTS St						
Administrative / Mile						
Preconstruction						
Site Work / Utility Re	location					
Demolition						
Excavation & Suppo	rt					
Tunnel / Cavern Mini	ing					
Cavern Lining						
Concrete/Shotcrete						-
Structural Steel			1			
Masonry						
Mechanical						
Entrance Roof Leve	el					
Surface Level						
Upper Mezz Level						1
Lower Mezz Level						
Concourse Level				į <b>– – –</b>		
Platform Level						
CTS.21.22.528	CTS_Platform - Aux Communication & TCU/TCS Install - Clean Agent Tank - 2 e:		•			
CTS.23.74.500	CTS_PL 09 - Aux Comm Rm: Install - Fan Coil Unit { PL-2 } - Sector 3		•			
CTS.21.22.530	CTS_Platform - Aux Communication & TCU/TCS Install - Clean Agent Panel - 1 e		1			
CTS.23.31.614	CTS_PL 03 - Aux Elect Rm: Install - HVAC: Ductwork		8			
CTS.23.31.581	CTS_PL 03 - Aux Elect Rm: Install - HVAC: Diffusers & Grilles		1			
C.3.880	South Emergency Egress Tunnel M.E.P					
CTS.23.31.467	CTS_PL 21 - Aux Elect Rm: Install - HVAC: Ductwork					
CTS.23.31.589	CTS_PL 21 - Aux Elect Rm: Install - HVAC: Diffusers & Grilles		<u> </u>			
CTS.23.36.140	CTS_PL 03 Install: HVAC: Air Terminal Units North Platform					
CTS.23.31.666	CTS_PL 18 - Main Elect Rm: Install - HVAC: Ductwork					
CTS.23.31.700	CTS_PL 15 - Traction Power Rm: Install - HVAC: Ductwork					
CTS.23.31.570	CTS_PL 15 - Traction Power Rm: Install - HVAC: Diffusers & Grilles		· -			
CTS.23.31.612	CTS_PL 17 - Corridor: Install - HVAC: Ductwork					
CTS.23.31.619	CTS_PL 18 - Main Elect Rm: Instal - HVAC: Diffusers & Griles					
CTS.22.13.555	CTS_PL 08 - Mens Restroom: Rough In - Wall Plumbing Pipe					
CTS.23.31.575	CTS_PL 17 - Corridor: Install - HVAC: Diffusers & Grilles		_			
CTS.23.36.130 CTS.22.13.502	CTS_Install: HVAC: Air Terminal Units Headhouse Platform Level					
	CTS_PL 07 - Womens Restroom: Rough In - Wall Plumbing Pipe	-	-			
C.3.860	North Emergency Egress Tunnel M.E.P					

Schedule: Contract 1300 August 2019 Update

#### Contract 1300 Work Package1253

# **Description of Work**

This Work Package is to construct one subway station. Includes station finishes, AC and DC Traction Power substations elevators, escalators, lighting, emergency ventilation fans, HVAC fire alarm/ suppression/ protection, slurry wall top-down construction, settlement monitoring, building protection, PA, CCTV, signage, installation of fare collection equipment and station start-up and commissioning.

#### **Current Status This Month**

- Platform Station: Continued construction of stairs and elevators. Continued glass enclosure around elevators. Continued to install overhead plumbing, fire protection piping, and overhead fixture and electrical. Continued installation of unistrut grid for ceiling panels, overhead conduits/ piping and LED Artwork. Continued to install speaker and lighting system at Platform Strut Level. Continued installation of lights on top and bottom of wales. Continued installation of escalators. Continued installation of Platform level to trackway stairs. Began installation of floor drains on Concourse level
- North Concourse: Continued installation of overhead fixture and electrical. Continued cement plaster finish in various rooms. Continued installation of clean agent piping and control panel, dampers, electrical lights and overhead electrical in main electrical annex room. Continued installation of platform walls and deck at temporary man lift opening
- South Concourse: Continued installation of overhead electrical. Continued installation of unistrut for ceiling panels, overhead conduits/piping and LED artwork. Continued installation of ceiling glass panels. Began cement plaster layout and framing
- Street/Surface: Completed pavement renovation work on Stockton Street between Geary and Post Streets. Continued waterproofing and began installation of precast



architectural concrete elements for USG terrace level. Began preparation for the installation of the rustic terrazzo sidewalk on the corner of Geary and Stockton Streets

#### Work Expected Next Month

Platform Station: Continue installation of stairs and elevators. Continue installation of alass enclosure around elevators. Continue installation of escalator. Continue installation of overhead plumbing, fire protection piping, and overhead fixture and electrical. Continue to install speaker and lighting system at Platform Strut level. Continue preparation for terrazzo flooring on Platform level. Continue installation of curved ceiling hangers/ metal panels. Continue installation of tactile warning strip, directional tile and photo luminescent strip at Platform edge. Continue installation of floor drains on Concourse level. Continue installation of Platform level to trackway stairs

# **Union Square/Market Street Station**

#### Contract 1300 Work Package1253

# Work Expected Next Month (continued)

curved ceiling hangers/metal panels. Continue installation of tactile warning strip, directional tile and photo luminescent strip at Platform edge. Continue installation of floor drains on Concourse level. Continue installation of Platform level to trackway stairs

- North Concourse: Continue installation of fire sprinklers on Intermediate Strut, Mezzanine, and Concourse level. Prepare for energization at main electrical room
- South Concourse: Continue installation of ceiling glass panels. Continue installation of overhead electrical. Continue installation of escalators. Continue cement plaster layout and framing
- Street/Surface: Complete installation of the rustic terrazzo sidewalk on the corner of Geary and Stockton Streets. Begin demolition, installation of granite curb, brick sidewalk, and pedestrian ramps north of Market Street. Continue installation of precast architectural concrete elements for USG terrace level

#### Three Month Look Ahead


- Platform Station: Complete construction of stairs and escalators. Complete CMU wall construction. Complete deck installation. Complete all structural concrete Complete installation of fireproofwork. Complete installation of overhead ing. plumbing, fire protection piping and overhead fixture and electrical. Complete terrazzo flooring. Complete installation of artwork on Concourse and Platform level. Complete installation of ceiling panels
- North Concourse: Energize main electrical room. Complete and connect all ventilation fans and equipment for inspection and test-




ing. Complete installation of fire alarm system in USG. Complete terrazzo flooring. Complete installation of ceiling panels.

- South Concourse: Complete construction of the south escalators and stairs. Complete terrazzo flooring
- Street/Surface: Complete installation of granite curb, brick sidewalk, and pedestrian ramps north of Market Street. Complete installation of glass roof walk artwork on USG Terrace level. Complete installation of precast architectural concrete elements for USG terrace level. Complete installation of traffic cabinets and permanent traffic signals. Complete installation of the rustic terrazzo sidewalk on corner of Geary and Stockton Streets. Begin installation of permanent historic street lights

#### **Station Excavation and Construction Progress Section**





## Union Square Market Street Station Construction - Continued

Contract Det	ails	Budget/Expend	ditures 🔺
Contract Awarded:	May 21, 2013	Current Budget	\$314,030,590
Notice to Proceed:	June 17, 2013	Expenditures to Date	\$275,333,016
Substantial Completion:	June 29, 2020		
Contract Award Value:	\$294,030,590		
Modifications to Date (\$):	\$7,052,370		
Modifications to Date (Days):	870		
Current Contract Value:	\$301,082,960		

# UMS Three Month Schedule

iy ID	Activity Name			2019			2020	1
		Aug	Sep	Oct	Nov	Dec	Jan	
ENTRAL SUB	WAY PROJECT		1					
Construction Ph	ase							
Construction CN-13	300							
Construction UMS S							1.0	
Administrative / Mil	lestones							
Preconstruction								
Engineering & Proc	curement	_						
Site Work / Utility R	elocation			1.0				
Drilled Shafts			1					
Concrete/Shotcrete								
Structural Steel								
Masonry Mechanical								
Mechanical Surface Level								
All Levels		1		1000	- C			
Concourse Level		***********	amamadd			-	200100	••••
UMS.22.11.0220	UMS_CN_Install_Sump Pump							
UMS.22.11.0160	UMS_CN_Instail Floor Hydrants Concourse Level							
UMS.23.74.0475	UMS CN Install Fan Coil Unit #12		<u> </u>					
UMS.21.12.0255	UMS_CN_Install DSP &TSP Risers in Chase - Down To Mezz Lvl - Concourse S							
UMS.23.74.0865	UMS_CN_Install Refrigerant Piping - FCU-#12 to Branch Selector Unit #12	***********			******			
UMS.23.34.0275	UMS_CN_Install HVAC Aux Comm Rm Supply Fan SF-007							
UMS 23.34.285	UMS_CN_Install HVAC Elec Closet Supply Fan SF-004							
UMS.22.13.0120	UMS_CN07 - Connect Surface Drainage to Exisiting 8" Sewer Lateral.							
UMS.23.73.0315	UMS_CN_Install Air Cooled Condensing Unit #2							
UMS.23.31.0305	UMS_CN_09 Install HVAC Duct Branches Mech Rm							
UMS 23.34.0295	UMS_CN_21 - Install HVAC Elec Closet Supply Fan SF-008							
UMS.23.74.0535	UMS CN Install Fan Coil Unit #18	_	<b>-</b>					
UMS.23.34.0315	UMS_MZ_Install HVAC Elec Closet Supply Fan SF-003							
UMS.23.73.0325	UMS_CN_Install Air Cooled Condensing Unit #3							
UMS.23.34.0305	UMS_CN_Install HVAC Elec Closet Supply Fan SF-005	1						••••
UMS.21.12.0305	UMS_MZ_Instal DSP &TSP Mains - Mezzanine Sector 3		<b></b>					
UMS 23.73.0335	UMS_CN_Install Air Cooled Condensing Unit #4							
UMS 23.31.0150	UMS_CN_Install HVAC - Misc Duct Concourse Level Sectors 3-6							
UMS.23.31.0285	UMS_CN_Install HVAC Supply Main SF-001 to Cooling Units							
UMS.21.12.0215	UMS_CN_Install DSP Drops & FHCs - Concourse Sector 3							
UMS.22.11.0150	UMS CN09 Install DCW - Sector 2							
UMS 23.31.0235	UMS_CN_Install HVAC Exhaust Main EXF-001 to Exhaust Air Plenum							
UMS.21.13.0246	UMS_CN_Install_Pre-Action Fire Suppression System Piping & Detectors - Main I		51					
UMS 23.74.0945	UMS_CN_Instal Refrigerant Rack Piping - ACCU's to Chase @ A/16							
UMS 08 90 0360	UMS Install Louvers For Vent Shaft @ Stair #1							

Schedule: Contract 1300 August 2019 Update

## Contract 1300 - Work Package 1255

# Description of Work

This Work Package is to construct one subway station. Includes station finishes, AC and DC Traction Power substations elevators, escalators, lighting, emergency ventilation fans, HVAC fire alarm/ sup-pression/ protection, slurry wall top-down construction, settlement monitoring, building protection, PA, CCTV, signage, installation of fare collection equipment and station start-up and commissioning.

## **Current Status**

- Placed concrete for sidewalk on 4<sup>th</sup> street and temporary fencing
- Continued installing Elevators 1 and 2
- Installed glass railing at openings in the Station Concourse
- Installed electrical wiring in the Concourse Headhouse
- Began placing moisture treatment for flooring on the Station Concourse
- Continued installing lighting fixtures on the Station Platform and Concourse
- Continued installing dampers in the Mezzanine level
- Finished installing tactile pavers at Platform level and Station Platform
- Installed CMU door frames throughout the station
- Installed sound dampers in Station Mezzanine
- Continued installing fireproofing, sprinkler system, and concrete floor in Headhouse Concourse

## Work Expected Next Month

- Continue installing Elevators 1 and 2
- Complete installing Escalators 3 and 4
- Continue installation of Headhouse Vent Shaft
- Continue placing concrete floor at Headhouse Mezzanine
- Continue installing sound dampers in Station Mezzanine




- Install restroom fixtures and place ceramic tiles for bathrooms in Headhouse Concourse
- Continue installing metal wall and ceiling in Station Concourse
- Begin installing conduits and boxes at 5 line in Headhouse Invert
- Begin installing terrazzo finish at Station Platform
- Continue installing traction power equipment at Station Invert
- Continue placing concrete floor at Headhouse Mezzanine

## Three Month Look Ahead

- Continue interior finishes on Mezzanine & Concourse Levels within Station Box
- Continue placement of stairs within Station and Headhouse
- Begin installation of sculpture at Surface
   Level
- Complete installation of artwork in Headhouse Concourse
- Install cabs for Elevators 1 and 2

#### **Station Excavation and Construction Progress Section**



# Yerba Buena Moscone Station Construction - Continued

Contract 1	Details
Contract Awarded:	May 21, 2013
Notice to Proceed:	June 17, 2013
Substantial Completion:	June 29, 2020
Contract Award Value:	\$158,089,000
Modifications to Date (\$):	\$3,098,521
Modifications to Date (Days):	870
Current Contract Value:	\$161,187,521

Budget/Expe	nditures 🔺

Current Budget	\$163,089,000
Other Project Offset Credits	\$415,331
Expenditures to Date	\$145,220,372

# YBM Three Month Schedule

tyID	Activity Name	2019					2020 Jan	
		Aug	Sep	Oct	Nov	Dec	Jan	
CENTRAL SUB	WAY PROJECT			1				
Construction Ph	ase							
Construction CN-1	772							
Construction YBM S								
Preconstruction			_					
Excavation & Supp	ort			1				****
Concrete/Shotcrete		_						
Electrical								
Concourse Level								
Mezzanine Level		Sanna a						
YBM 26:24,1280	YBM_MZ 301 - Aux Elect Rm: Terminations - Elect Panel LCP3							
YBM 26.24 1260	YBM_MZ 301 - Aux Elect Rm: Terminations - Elect Panel E3P							
YBM 26.24.0360	YBM_MZ 301 - Aux Bect Rm: Terminations - Bect Panel 3HL (Public Ltg, Spares)							
YBM.26.24.0370	YBM_MZ 301 - Aux Elect Rm: Terminations - Elect Panel E3HL							
YBM.26.24.0380	YBM_MZ 301 - Aux Elect Rm: Energize Panels		<u> </u>					
YBM.26.24.1610	YBM_MZ 306 -Staging Rm: Energize - 4.16kv MCC-TV							
Platform Level								
YBM 26.24,1180	YBM_PL 106 - Aux Elect Rm: Terminations - Panelboard LCP-1N (Lighting Contro	_	1.00					
YBM.26.24.1370	YBM_PL 207 - Aux Elect Rm: Terminations - Panelboard 1SHL	_						
YBM.26.24.1100	YBM_PL 106 - Aux Elect Rm: Terminations - Panelboard 1NHL		•					
YBM.26.24.1130	YBM_PL 106 - Aux Elect Rm: Terminations - Panelboard E1NHL		-	1			1	
YBM.26.12.0630	YBM_PL 207 - Aux Elect Rm: Terminations - Transformer T-9 & Disconnect Switcl		1					
YBM.26.24.1400	YBM_PL 207 - Aux Elect Rm: Terminations - Panelboard E1SHL						6	
YBM.26.24,1430	YBM_PL 207 - Aux Elect Rm: Terminations - Panelboard LCP-1S							
YBM.34.22.0320	YBM_PL 001_Terminate NB Cable Positive Feeder Box PS05 (From PB-02)			1				
YBM 34.22.0300	YBM_PL 001_Terminate SB Cable - Positive Feeder Box PS06 (From PB-01)			1				
YBM 34.22.0280	YBM_PL 001_Terminate SB Cable - Positive Feeder Box PS02 to PS08							
YBM 34.22.0310	YBM_PL 001_Terminate NB Cable - Positive Feeder Box PS01 (From PB-02)			1				
YBM 34.22.0290	YBM_PL 001_Terminate NB Cable - Positive Feeder Box PS01 to PS04							
YBM.26.24.1570	YBM_PL 106 - Energize Aux Elect Rm Panelboards			1				
YBM.26.11.0961	YBM_PL 207 - Aux Elect Rm: Energize Panelboards			1				
YBM.34.22.0250	YBM_PL 001_Termimate SB Cable - Positive Feeder Box PS03 (From PB-01)			1				
Under Platform Le								
Electrical - Transpo Conveyances	nauon							
All Levels	-			• • • • • • • • • • • • • • • • • • • •				
YBM 14.31.147	Escalator #1.2 Finish from Platform to Concourse Level							
YBM 14 21,115	Install Bevators #1.2		( <b>1</b>	1				
YBM.14.31.137	Electrical/ Terminate Escalator #1.2 from Platform to Concourse Level		100					
YBM 14.31.167	Assemble/ Install Escalator #3.4 from Concourse to SurfaceLevel							
YBM 14.31.187				· • • • • • • • • • • • • • • • • • • •				1111

## Contract 1300 - Work Package 1256

# **Description of Work**

This Work Package is to construct one Surface Station. Includes light rail track and systems, track invert, track safety walkways; light rail track and systems constructed on the 2,000 foot surface for the alignment from the tunnel portal, south to the tie-in to the existing Muni T-Line at Fourth and King Streets; and the surface Fourth and Brannan Street (FBS) Station.

## **Current Status**

- Continued traction power conduit and other electrical conduit installation inside tunnel
- Continued tunnel lighting installation
- Continued walkway installation inside tunnel
- Continued track installation in tunnel
- Continued track installation on 4<sup>th</sup> Street
- Continued 4<sup>th</sup>/Brannan platform construction
- Continued 4<sup>th</sup>/King pavement renovation

## Work Expected Next Month

- Continue 4<sup>th</sup>/Brannan platform construction
- Continue traction power conduit and other electrical conduit installation inside tunnel
- Continue tunnel lighting installation
- Continue walkway installation inside tunnel
- Continue track installation inside tunnel
- Continue track installation on 4<sup>th</sup> Street



## Three Month Look Ahead

- Complete OCS/street light pole installation
- Start OCS support/wire installation in tunnel and on 4<sup>th</sup> Street
- Complete pavement renovation at 4<sup>th</sup>/ Brannan intersection
- Continue 4<sup>th</sup>/Brannan platform construction
- Continue surface track installation
- Complete track installation inside tunnel
- Continue walkway installation inside tunnel
- Continue electrical conduit installation inside tunnel
- Continue tunnel lighting installation
- Continue pulling traction power cables on 4<sup>th</sup> Street

## Systems, Trackwork, & Surface Station Construction - Continued

Contract I	Details	Budget/Expenditures		
Contract Awarded:	May 21, 2013			
Notice to Proceed:	June 17, 2013	Current Budget	\$126,952,290	
Substantial Completion:	June 29, 2020	Other Project Offset Credits	\$2,632,766	
Contract Award Value:	\$139,989,000	Expenditures to Date	\$92,894,784	
Modifications to Date (\$):	(\$14,581,253)			
Modifications to Date (Days):	870			
Current Contract Value:	\$125,407,747			

# Systems, Track and Surface Station Three Month Schedule

Aug         Bep         Oct         Nov         Dec         Jan         Fe           Construction Phase         Constructin Phase	Activity ID	Activity Name	2019				2020		
Construction Phase Construction CltA1300 Conserved State 15 P. 556 Percentification Concrete Structure 15 P. 6156 Concrete Structure 15 P. 6157 Concrete Str			Aug	Sep	Oct	Nov	Dec	Jan	Feb
Construction C14-1380 Preconstruction Concrete/Shotcrete Trance/Concrete/Shotcrete Trance/Concrete/Shotcrete Trance/SystemWork Electrical Electrical Electrical Concrete/Shotcrete Chinatom Station Union Square Station Concrete/ShotCrete Chinatom Station Control State Futh/Stret Futh/Str	CENTRAL SUB	WAY PROJECT							
Construction C14-1380 Preconstruction Concrete/Shotcrete Trance/Concrete/Shotcrete Trance/Concrete/Shotcrete Trance/SystemWork Electrical Electrical Electrical Concrete/Shotcrete Chinatom Station Union Square Station Concrete/ShotCrete Chinatom Station Control State Futh/Stret Futh/Str	Construction Ph	ase							
Construction \$13 P 1256 Perconstruction Concrete Structural Steel Electrical Electrical Track System Work No 12-Disp Charlorem Station Union Square Station Moscore Station Fourth/Rightensection Four									
ConcreteShotexte Tunnel Concrete Structural Steel Electrical Electrical Trasbyoyth Track System Work No 13-Disp Chinatom Station Union Station Union Station Fourth/Rightersection Fourth/Rightersection Fourth/Rightersection Fourth/Rightersection Fourth/Rightersection Fourth/Rightersection Fourth/Rightersection Steel Streat Transby State Brannan St Transby State Transby State Transby State Fourth/Rightersection Station Harrison St Brannan St Transby State Stat									
Concrete/Shotcrete         Structural Steel         Electrical         Electrical         Trackwork         Tack System Work         No 12-Disp         Chinadown Station         Musscene Station         Moscone Station         Fourth King Intersection         Fourth Stret         Statural Turnel Electrical - Decrital Alles - NB Chinatown t         STS 2.00.51400       STS_instal: Turnel Electrical - Electrical Power Conduit & Jiss - NB Chinatown t         STS 2.00.51400       STS_instal: Turnel Electrical - Electrical Power Conduit & Jiss - NB Chinatown t         STS 2.00.51400       STS_instal: Turnel Electrical - Electrical Power Conduit & Jiss - NB Chinatown t         STS 2.00.51400       STS_instal: Turnel Electrical - Min-Power Conduit & Jiss - NB C	Preconstruction								
Structural Steel         Electrical         Electrical-Transportation         Trackwork         Track System Work         No 13:01sp         Chinatown Station         Moscone Station         Fourth/Rightersection         Fourth/Rightersection         Fourth/Street         Street Street         Fourth/Street         Street Street         Fourth/Street         Street Street         Street Street         Street Street         Street Street         Street Street         Street Street Street         Street Street Street Street Street Street Street Street Street Street Street Street Street Street Street Street Street Street Street Street Street Street Street Street Street Street Street Street Street Street Street Street Street Street Street Street Street Street Street Street Street Street Street Street Street Street Street Street Street Street Street Street Street Street Street Street Street Street Street Street Street Street Street Street Street Street Street Street Street Street Street Street Street Street Street Street Stree	Concrete/Shotcrete								
Electrical Transportation Trackwork Track System Work No 13:01p Chinatown Station Union Square Station Government FourthNign Intersection Fourthal FourterSection FourthNign Intersection FourthNign Intersection FourthNign Intersection FourthAll FourterSection FourthNign Intersection FourthAll FourterSection FourthNign Intersection FourthAll FourterSection FourthNign Intersection FourthAll FourterSection FourthAll FourterSection FourthNign Intersection FourthAll FourterSection	Tunnel Concrete				į.				
Electrical - Transportation         Track Visitem Work         Not 30:Disp         Chinatown Station         Union Square Station         Moscone Station         Fourth/King Intersection         Fourth/King Intersection         Fourth/King Intersection         Fourth/King Intersection         Fourth/Street         Strazeo/Street         Strazeo									
Track System Work     Image: Station       Union System Work     Image: Station       Union System Station     Image: Station       Fourth/King Intersection     Image: Station       Brannan St     Image: Station       Townsend St     Image: Station       Northbound Tunnel Exercical - Unisitut For Condult & Signal Supports - NB Online     Image: Station       STS 206.051400     STS_Instat: Tunnel Exercical - Emerg FIJSPFD Tel/Buck Lights - NB Online       STS 206.05740     STS_Instat: Tunnel Exercical - Emerg FIJSPFD Tel/Buck Lights - NB Online       STS 206.05400     STS_Instat: Tunnel Exercical - Emerg FIJSPFD Tel/Buck Lights - NB Online       STS 206.05400     STS_Instat: Tunnel Exercical - Emerg FIJSPFD Tel/Buck Lights - NB Online       STS 206.05400     STS_Instat: Tunnel Exercical - Train Control Contat: - A BP Portati To Moose       STS 206.05400     STS_Instat: Tunnel Exercical - Train Control Contat: - A BP Portati To Moose       STS 206.05400     STS_Instat: Tunnel Exercical - Fuerg FIJSPP A BP Rotatia To Moose									
Track System Work         No 13-Disp         Chinatown Station         Union Square Station         Moscone Station         Fourth/King Intersection         Fourth/King Intersection         Fourth/King Intersection         Fourth/Street         Fifth Street         Street         Fourth/Street         Fourth/Street         Fourth/Street         Fourth/Street         Fourth/Street         Fourth/Street         Fourth/Street         Street         Street         Townsend St         Morthbound Tunnel or Trackway         STS 20.06.1400       STS_Instat: Tunne Electrical - Electrical Power Conduit & JB's - NB Chink to the Street Stre		rtation							
No 13-Disp         Chinatown Station         Union Synams Station         Fourth/King Intersection         Brannan St         Townsend St         Northbound Tunnel or Trackway         STS 20.05 1470       STS_Instat: Tunnel Electrical - Electrical Power Conduit & JB's - NB Chinatown t         STS 20.05 1470       STS_Instat: Tunnel Electrical - Electrical Power Conduit & JB's - NB Portal To Mis         STS 20.05 1470       STS_Instat: Tunnel Electrical - Min-Power Centers EPF-EPP - NB Portal To Mis         STS 20.05 1470       STS_Instat: Tunnel Electrical - Min-Power Centers EPF-EPP - NB Portal To Mis         STS 20.05 1470       STS_Instat: Tunnel Electrical - Power Conduit & JB's NB Noticone to         STS 20.05 4400       STS_Instat: Tunnel Electrica						_			
Chinatown Station Union Square Station Fourth/King Intersection Fourth/King Intersection Fourth/Street Fourth/Stre	· · ·								
Moscone Station         Fourth/King Intersection         Fourth/Street         Fifth Street         Fourth/Branna Station         Harrison St         Bryant St         Brannan St         Townsend St         Northbound Tunnel or Trackway         STS 26.05.1470         STS_Instati. Tunnel Electrical - Unistrut For Conduit & Signal Supports - NB Ohis         STS 26.05.1470         STS_Instati. Tunnel Electrical - Electrical Power Conduit & JB's - NB Portal To Mc         STS 26.05.1470         STS_Instati. Tunnel Electrical - Electrical Power Conduit & JB's - NB Portal To Mc         STS 26.05.1470         STS_Instati. Tunnel Electrical - Min-Power Centeris EP1-EP0 - NB Portal To Moscone         STS 26.05.0440       STS_Instati. Tunnel Electrical - Min-Power Centeris EP1-EP0 - NB Portal To Moscone         STS 26.05.0440       STS_Instati. Tunnel Electrical - Min-Power Centeris EP1-EP0 - NB Portal To Moscone         STS 26.05.0440       STS_Instati. Tunnel Electrical - Min-Power Centeris EP1-EP0 - NB Portal To Moscone         STS 26.05.0440       STS_Instati. Tunnel Electrical - Nin-Power Centeris EP1-EP0 - NB Portal To Moscone         STS 28.05.0400       STS_Instati. Tunnel Electrical - Pul/Terminate Power & Lighting - NB Portal To Moscone         STS 28.05.0400       STS_Instati. Tunnel Electrical - Pul/Terminate Power & Lighting - NB Portal To		n							
Moscone Station         Fourth Street         Fourth Street         Fourth Street         Fourth Street         Fourth Street         Fourth/Street         Fourth/Street         Fourth/Street         Fourth/Street         Fourth/Street         Fourth/Street         Fourth/Street         Bryant St         Bryant St         Brannan St         Townsend St         Northbound Tunnel or Trackway         STS 2.00.51470         STS_Instat: Tunnel Electrical - Unistrut For Conduit & Signal Supports - NB Chinatown tr         STS 2.00.51470         STS_Instat: Tunnel Electrical - Electrical Power Conduit & JB's - NB Chinatown tr         STS 2.00.51470       STS_Instat: Tunnel Electrical - Districal Power Conduit & JB's - NB Notal To Moscone         STS 2.00.5170       STS_Instat: Tunnel Electrical - Min-Power Centers EPI-EP9 - NB Chinatown tr        STS 2.00.5170       STS_Instat: Tunnel Electrical - Min-Power Centers EPI-EP9 - NB Chinatown tr        STS 2.00.5170       STS_Instat: Tunnel Electrical - Min-Power Centers EPI-EP9 - NB Chinatown tr        STS 2.00.5170       STS_Instat: Tunnel Electrical - Min-Power Centers EPI-EP9 - NB Chinatown tr        STS 2.00.5100       STS_Instat: Tunnel Electrical - Min-Power Centers EPI-EP9 - NB Chinatown t         STS 2.	Union Square Sta	tion							
Fourth Street       Image: Street Stree	Moscone Station								
Fifth Street         FourthBranan Station         Harrison St         Bryant St         Brannan St         Townsend St         Northbound Tunnel or Trackway         STS 28.05.1470         STS_1stalt         Tunnel Electrical - Unistrut For Conduit & Signal Supports - NB Chinx         STS 28.05.1470         STS_1stalt         Tunnel Electrical - Electrical Power Conduit & JB's - NB Orbinx         STS 28.05.1470         STS_1stalt         Tunnel Electrical - Mini-Power Centers EP1-EP1 - NB Portal To Ms         STS 28.05.01400         STS_1stalt         Tunnel Electrical - Mini-Power Centers EP1-EP1 - NB Portal To Ms         STS 28.05.0170       STS_Instalt         STS 28.05.0100       STS_Instalt         STS 28.05.0100       STS_Instalt <td></td> <td>section</td> <td></td> <td>-</td> <td><b>—</b></td> <td></td> <td></td> <td></td> <td></td>		section		-	<b>—</b>				
Fourth/Brannan Station       I         Harrison St       Image: Station St         Brannan St       Image: Station St         Townsend St       Image: Station St         STS 28.05.1470       STS_Instat: Tunnel Electrical - Unistrut For Conduit & Signal Supports - NB Chin:         STS 28.05.1470       STS_Instat: Tunnel Electrical - Electrical Power Conduit & JB's - NB Chinatown tt         STS 28.05.01400       STS_Instat: Tunnel Electrical - Electrical Power Conduit & JB's - NB Moscone to         STS 28.05.01400       STS_Instat: Tunnel Electrical - Romer Centers EP1-EP0 - NB Portal To Moscone         STS 28.05.01470       STS_Instat: Tunnel Electrical - Nini-Power Centers EP1-EP0 - NB Portal To Moscone         STS 28.05.01470       STS_Instat: Train Control - ATSC Entry Point Signage - Portal         STS 28.05.01570       STS_Instat: Train Control - ATSC Entry Point Signage - Portal         STS 28.05.0400       STS_Instat: Train Control - ATSC Entry Point Signage - Portal         STS 28.05.0400       STS_Instat: Train Control - ATSC Entry Point Signage - Moscone Staton         STS 28.05.0400       STS_Instat: Tunnel Electrical - Rever & Lighting - NB Portal To Moscone         STS 28.05.0400       STS_Instat: Tunnel Electrical - Rever & Lighting - NB Portal To Moscone         STS 28.05.0400       STS_Instat: Tunnel Electrical - Nini-Power Conduit & JB's - NB Moscone tt         STS 28.05.04000       STS_Instat: Tunnel Elect					i i i i				
Harrison St Bryant St Brannan St Townsend St Northbound Tunnel or Trackway STS.28.05.1470 STS_Instalt. Tunnel Electrical - Unistrut For Conduit & Jigs - NB China to St STS.28.05.1470 STS_Instalt. Tunnel Electrical - Electrical Power Conduit & Jigs - NB China to St STS.28.05.0740 STS_Instalt. Tunnel Electrical - Electrical Power Conduit & Jigs - NB China to St STS.28.05.0740 STS_Instalt. Tunnel Electrical - Electrical Power Conduit & Jigs - NB Portal To Mc STS.28.05.0740 STS_Instalt. Tunnel Electrical - Electrical Power Conduit & Jigs - NB Portal To Mc STS.28.05.0740 STS_Instalt. Tunnel Electrical - Beetrical Power Conduit & Jigs - NB Portal To Mos STS.28.05.0740 STS_Instalt. Tunnel Electrical - Mini-Power Centers EP1-EP9 - NB Portal To Mos STS.28.05.0740 STS_Instalt. Tunnel Electrical - Mini-Power Centers EP1-EP9 - NB Portal To Mos STS.28.05.0170 STS_Instalt. Train Control - ATAIC Entry Point Signage - Portal STS.28.05.0400 STS_Instalt. Tunnel Electrical - Traction Power Conduit - A Jigs NB Portal To Mos STS.28.05.0400 STS_Instalt. Tunnel Electrical - Functional - ATSC Entry Point Signage - Moscone to STS.28.05.0400 STS_Instalt. Tunnel Electrical - Functional - ATSC Entry Point Signage - Moscone to STS.28.05.0400 STS_Instalt. Tunnel Electrical - Electrical Lighting Conduit & JB's - NB Union Squar STS.28.05.0400 STS_Instalt. Tunnel Electrical - Electrical Job Signage - Moscone to STS.28.05.0400 STS_Instalt. Tunnel Electrical - Electrical Job Signage - Moscone to STS.28.05.0400 STS_Instalt. Tunnel Electrical - Electrical Job Signage - Moscone to STS.28.05.0400 STS_Instalt. Tunnel Electrical - Electrical Job Signage - Moscone to STS.28.05.0400 STS_Instalt. Tunnel Electrical Job Signage - Moscone to STS.28.05.0400 STS_Instalt. Tunnel Electrical - Electrical Job Signage - Moscone to STS.28.05.0400 STS_Instalt. Tunnel Electrical - Electrical Job Signage - Moscone to STS.28.05.0400 STS_Instalt. Tunnel Electrical Job Signage - Moscone to STS.28.05.0400 STS_Instalt. Tunnel Electrical Job Signag									
Bryant St         Brannan St         Townsend St         Northbound Tunnel or Trackway         STS.26.05.1470       STS_Instal: Tunnel Electrical - Distrut For Conduit & JB's - NB Chinatown tt         STS.26.05.1490       STS_Instal: Tunnel Electrical - Electrical Power Conduit & JB's - NB Chinatown tt         STS.26.05.1470       STS_Instal: Tunnel Electrical - Electrical Power Conduit & JB's - NB Moscore to         STS.26.05.0740       STS_Instal: Tunnel Electrical - Electrical Power Conduit & JB's - NB Moscore to         STS.26.05.0740       STS_Instal: Tunnel Electrical - Mini-Power Centers EP1-EP9 - NB Portal To Mos         STS.26.05.0740       STS_Instal: Tunnel Electrical - Mini-Power Centers EP50-EP63 - NB Chinatown t         STS.26.05.0740       STS_Instal: Tunnel Electrical - Mini-Power Centers EP50-EP63 - NB Chinatown t         STS.26.05.0740       STS_Instal: Tunnel Electrical - Mini-Power Centers EP50-EP63 - NB Chinatown t         STS.26.05.0400       STS_Instal: Tunnel Electrical - Mini-Power Centers EP50-EP63 - NB Chinatown t         STS.26.05.0400       STS_Instal: Tunnel Electrical - Mini-Power Centers EP50-EP63 - NB Chinatown t         STS.26.05.0405       STS_Instal: Tunnel Electrical - Nore Conduit - NB Portal to Moscone         STS.26.05.0406       STS_Instal: Tunnel Electrical - Mini-Power A Lighting - NB Portal to Moscone         STS.26.05.0400       STS_Instal: Tunnel Electrical - Mini Power A Lighting - NB Portal To Mos <td></td> <td>tation</td> <td></td> <td></td> <td>5</td> <td></td> <td></td> <td></td> <td></td>		tation			5				
Brannan St         Townsend St         Northbound Tunnel or Trackway         STS 26.05.1470       STS_Instal: Tunnel Electrical - Unistrut For Conduit & Signal Supports - NB Chinatown tr         STS 26.05.1470       STS_Instal: Tunnel Electrical - Electrical Power Conduit & JB's - NB Chinatown tr         STS 26.05.1470       STS_Instal: Tunnel Electrical - Electrical Power Conduit & JB's - NB Moscone to         STS 26.05.0470       STS_Instal: Tunnel Electrical - Electrical Power Conduit & JB's - NB Moscone to         STS 26.05.0440       STS_Instal: Tunnel Electrical - Mini-Power Centers EP1-EP9 - NB Portal To Mos         STS 26.05.0440       STS_Instal: Train Control - Train Control Conduit - A JB's NB Portal To Moscone         STS 26.05.0440       STS_Instal: Train Control - ATSC Entry Point Signage - Portal         STS 28.05.0405       STS_Instal: Tunnel Electrical - Mini-Power Conduit - NB Portal To Moscone         STS 28.05.0406       STS_Instal: Tunnel Electrical - Mini-Power Conduit - NB Portal To Moscone         STS 28.05.0406       STS_Instal: Tunnel Electrical - Point Signage - Portal         STS 28.05.0406       STS_Instal: Tunnel Electrical - Point Signage - Moscone Station         STS 28.05.0400       STS_Instal: Tunnel Electrical - Electrical Lighting Conduit & JB's - NB Moscone t         STS 28.05.0400       STS_Instal: Tunnel Electrical - Electrical Lighting Conduit & JB's - NB Moscone t         STS 28.05.04000       STS_Instal: Tun					-	-			
Townsend St         STS 26.05.1470       STS_Instalt. Tunnel Electrical - Unistrut For Conduit & Signal Supports - NB Chint         STS 26.05.1470       STS_Instalt. Tunnel Electrical - Bectrical Power Conduit & JB's - NB Chinatown tt         STS 26.05.1490       STS_Instalt. Tunnel Electrical - Emerg Tel/SFFD Tel/Blue Lights - NB Portal To Mt         STS 26.05.0740       STS_Instalt. Tunnel Electrical - Bectrical Power Conduit & JB's - NB Moscone to         STS 26.05.0740       STS_Instalt. Tunnel Electrical - Mini-Power Centers EF1-EP9 - NB Portal To Moscone         STS 26.05.0740       STS_Instalt. Tunnel Electrical - Mini-Power Centers EF50-EP63 - NB Chinatown t         STS 28.05.1570       STS_Instalt. Tunnel Electrical - Mini-Power Centers EP50-EP63 - NB Chinatown t         STS 28.05.01405       STS_Instalt. Tunnel Electrical - Mini-Power Conduit - NB Portal To Moscone         STS 28.05.01570       STS_Instalt. Tunnel Electrical - Mini-Power Conduit - NB Portal To Moscone         STS 28.05.01405       STS_Instalt. Tunnel Electrical - Foreconduit - NB Portal to Moscone         STS 28.05.01405       STS_Instalt. Tunnel Electrical - Power & Lighting - NB Portal To Mos         STS 28.05.01400       STS_Instalt. Tunnel Electrical - Power & Lighting - NB Portal To Moscone         STS 28.05.04000       STS_Instalt. Tunnel Electrical - Power & Lighting - NB Portal To Moscone         STS 28.05.04000       STS_Instalt. Tunnel Electrical - Power & Lighting Conduit & JB's - NB Moscone to				-					
STS.28.05.1470       STS_Instait: Tunnel Electrical - Unistrut For Conduit & Signal Supports - NB Chinatown tr         STS.28.05.1490       STS_Instait: Tunnel Electrical - Electrical Power Conduit & JB's - NB Orhal To Mr         STS.28.05.01970       STS_Instait: Tunnel Electrical - Electrical Power Conduit & JB's - NB Moscone to         STS.28.05.0440       STS_Instait: Tunnel Electrical - Electrical Power Conduit & JB's - NB Moscone to         STS.28.05.0440       STS_Instait: Tunnel Electrical - Mini-Power Centers EP1-EP9 - NB Portal To Mosi         STS.28.05.0440       STS_Instait: Train Control - Train Control Conduit - & JB's NB Portal To Mosi         STS.28.05.04570       STS_Instait: Train Control - Train Control Conduit - & JB's NB Portal To Mosi         STS.28.05.0405       STS_Instait: Train Control - ATSC Entry Point Signage - Portal         STS.28.05.0405       STS_Instait: Tunnel Electrical - Nini-Power Conduit - NB Portal To Mosi         STS.28.05.0405       STS_Instait: Tunnel Electrical - Nini-Power Conduit - NB Portal To Mosi         STS.28.05.0406       STS_Instait: Tunnel Electrical - Power Conduit - NB Portal To Mosi         STS.28.05.0406       STS_Instait: Tunnel Electrical - Power Conduit - NB Portal To Mosi         STS.28.05.0400       STS_Instait: Tunnel Electrical - Power & Lighting Conduit & JB's - NB Moscone to         STS.28.05.0400       STS_Instait: Tunnel Electrical - Electrical - Miniper Conduit & JB's - NB Union Squat         STS.28.05.0400       STS_Insta									
STS 26.05.1400       STS_Instalt       Tunnel Electrical - Electrical Power Conduit & JB's - NB Chinatown tx         STS 26.05.1470       STS_Instalt       Tunnel Electrical - Emerg Tel/SFFD Tel/Blue Lights - NB Portal To Mx         STS 26.05.0740       STS_Instalt       Tunnel Electrical - Electrical Power Conduit & JB's - NB Moscone to         STS 26.05.0440       STS_Instalt       Tunnel Electrical - Mini-Power Centers EP1-EP9 - NB Portal To Mosi         STS 26.05.0440       STS_Instalt       Train Control - Train Control Conduit - & JB's NB Portal To Mosione         STS 26.05.1570       STS_Instalt       Tunnel Electrical - Mini-Power Centers EP59-EP63 - NB Chinatown t         STS 26.05.0405       STS_Instalt       Tunnel Electrical - Mini-Power Centers EP59-EP63 - NB Chinatown t         STS 26.05.0405       STS_Instalt       Tunnel Electrical - Mini-Power Conduit - NB Portal To Moscone         STS 26.05.0405       STS_Instalt       Tunnel Electrical - Traction Power Conduit - NB Portal to Moscone         STS 26.05.0405       STS_Instalt       Tunnel Electrical - Pul/Terminate Power & Lighting - NB Portal To Moc         STS 26.05.4040       STS_Instalt       Tunnel Electrical - Electrical Lighting Conduit & JB's - NB Moscone t         STS 26.05.4040       STS_Instalt       Tunnel Electrical - Electrical Lighting Conduit & JB's - NB Union Squat         STS 26.05.4020       STS_Instalt       Tunnel Electrical - Electrical JB's - NB Union Squat	Northbound Tunn	el or Trackway							
STS.28.05.1970       STS_Instal: Tunnel Electrical - Emerg TeVSFFD TeVBlue Lights - NB Portal To Mc         STS.28.05.0740       STS_Instal: Tunnel Electrical - Biectrical Power Conduit & JB's - NB Moscone to         STS.28.05.0440       STS_Instal: Tunnel Electrical - Mini-Power Centers EP1-EP9 - NB Portal To Mosi         STS.34.42.2270       STS_Instal: Train Control - Train Control Conduit - & JB's NB Portal To Moscone         STS.28.05.1570       STS_Instal: Tunnel Electrical - Mini-Power Centers EP59-EP63 - NB Chinatown t         STS.34.42.0510       STS_Instal: Tunnel Electrical - Traction Power Conduit - NB Portal To Moscone         STS.28.05.0405       STS_Instal: Tunnel Electrical - Traction Power Conduit - NB Portal to Moscone         STS.28.05.0405       STS_Instal: Tunnel Electrical - Traction Power Conduit - NB Portal to Moscone         STS.28.05.0405       STS_Instal: Tunnel Electrical - Traction Power Conduit - NB Portal to Moscone         STS.28.05.0405       STS_Instal: Tunnel Electrical - Pul/Terminate Power & Lighting - NB Portal To Moc         STS.28.05.0406       STS_Instal: Tunnel Electrical - Electrical Lighting Conduit & JB's - NB Moscone tr         STS.28.05.0400       STS_Instal: Tunnel Electrical - Electrical Lighting Conduit & JB's - NB Union Squar         STS.28.05.0820       STS_Instal: Tunnel Electrical - Electrical Johner Conduit & JB's - NB Union Squar         STS.28.05.0820       STS_Instal: Tunnel Electrical - Mini Power Centers EP11-EP29 - NB Moscone to         STS	STS.26.05.1470	STS_Install: Tunnel Electrical - Unistrut For Conduit & Signal Supports - NB China		1					
STS.28.05.0740       STS_Install: Tunnel Electrical - Electrical Power Conduit & JB's - NB Moscone to         STS.28.05.0440       STS_Install: Tunnel Electrical - Mini-Power Centers EP1-EP9 - NB Portal To Mosi         STS.34.42.2270       STS_Install: Train Control - Train Control Conduit - & JB's NB Portal To Moscone         STS.28.05.1570       STS_Install: Tunnel Electrical - Mini-Power Centers EP59-EP63 - NB Chinatown t         STS.34.42.2010       STS_Install: Tunnel Electrical - Mini-Power Centers EP59-EP63 - NB Chinatown t         STS.28.05.0405       STS_Install: Tunnel Electrical - Traction Power Conduit - NB Portal to Moscone         STS.28.05.0405       STS_Install: Tunnel Electrical - Traction Power Conduit - NB Portal to Moscone         STS.28.05.0405       STS_Install: Tunnel Electrical - Traction Power & Lighting - NB Portal To Moc         STS.28.05.0405       STS_Install: Tunnel Electrical - Pull/Terminate Power & Lighting - NB Portal To Moc         STS.28.05.0400       STS_Install: Tunnel Electrical - Electrical Lighting Conduit & JB's - NB Moscone tx         STS.28.05.0400       STS_Install: Tunnel Electrical - Electrical Lighting Conduit & JB's - NB Union Squar         STS.28.05.0820       STS_Install: Tunnel Electrical - Electrical - Electrical - Electrical - Electrical - Electrical - Pull - Electrical - Electrical - Electrical Power Conduit & JB's - NB Union Squar         STS.28.05.0820       STS_Install: Tunnel Electrical - Mini Power Centers EP11-EP29 - NB Moscone to         STS.34.42.1270       STS_In	STS.26.05.1490	STS_Install: Tunnel Electrical - Electrical Power Conduit & JB's - NB Chinatown to							
STS.26.05.0440       STS_Install: Tunnel Electrical - Mini-Power Centers EP1-EP9 - NB Portal To Mosi         STS.34.42.2270       STS_Install: Train Control - Train Control Conduit - & JB's NB Portal To Moscone         STS.26.05.1570       STS_Install: Tunnel Electrical - Mini-Power Centers EP59-EP63 - NB Chinatown t         STS.34.42.2010       STS_Install: Tunnel Electrical - Mini-Power Centers EP59-EP63 - NB Chinatown t         STS.26.05.0405       STS_Install: Train Control - ATSC Entry Point Signage - Portal         STS.26.05.0405       STS_Install: Tunnel Electrical - Traction Power Conduit - NB Portal to Moscone         STS.26.05.0405       STS_Install: Tunnel Electrical - Traction Power Conduit - NB Portal To Moscone         STS.26.05.3000       STS_Install: Tunnel Electrical - Pul/Terminate Power & Lighting - NB Portal To Moscone         STS.26.05.4040       STS_Install: Tunnel Electrical - Electrical Lighting Conduit & JB's - NB Moscone t         STS.26.05.4040       STS_Install: Tunnel Electrical - Electrical Lighting Conduit & JB's - NB Union Squar         STS.26.05.4080       STS_Install: Tunnel Electrical - Electrical Lighting Conduit & JB's - NB Union Squar         STS.26.05.0820       STS_Install: Tunnel Electrical - Electrical Power Centers EP11-EP29 - NB Moscone to         STS.28.05.0820       STS_Install: Tunnel Electrical - Mini Power Centers EP11-EP29 - NB Moscone to         STS.34.42.1270       STS_Install: Train Control - ATSC Entry Point Signage - Union Square Station	STS.26.05.1970	STS_Install: Tunnel Electrical - Emerg Tel/SFFD Tel/Blue Lights - NB Portal To Mc							
STS.34.42.2270       STS_Install: Train Control - Train Conduit - & JB's NB Portal To Moscone         STS.26.05.1570       STS_Install: Tunnel Electrical - Mini-Power Centers EP59-EP63 - NB Chinatown t         STS.34.42.0510       STS_Install: Train Control - ATSC Entry Point Signage - Portal         STS.26.05.0405       STS_Install: Tunnel Electrical - Traction Power Conduit - NB Portal to Moscone         STS.26.05.0405       STS_Install: Tunnel Electrical - Traction Power Conduit - NB Portal to Moscone         STS.26.05.3900       STS_Install: Tunnel Electrical - Traction Power & Lighting - NB Portal To Moc         STS.34.42.0900       STS_Install: Train Control - ATSC Entry Point Signage - Moscone Station         STS.26.05.4040       STS_Install: Tunnel Electrical - Electrical Lighting Conduit & JB's - NB Moscone tx         STS.26.05.4040       STS_Install: Tunnel Electrical - Electrical Lighting Conduit & JB's - NB Union Squar         STS.26.05.1120       STS_Install: Tunnel Electrical - Electrical Power Conduit & JB's - NB Union Squar         STS.26.05.020       STS_Install: Tunnel Electrical - Electrical Power Conduit & JB's - NB Union Squar         STS.26.05.020       STS_Install: Tunnel Electrical - Mini Power Centers EP11-EP29 - NB Moscone to         STS.34.42.1270       STS_Install: Train Control - ATSC Entry Point Signage - Union Square Station		-		•					
STS.28.05.1570       STS_Instalt: Tunnel Electrical - Mini-Power Centers EP59-EP63 - NB Chinatown t         STS.34.42.0510       STS_Instalt: Train Control - ATSC Entry Point Signage - Portal         STS.28.05.0405       STS_Instalt: Tunnel Electrical - Traction Power Conduit - NB Portal to Moscone         STS.28.05.0405       STS_Instalt: Tunnel Electrical - Traction Power Conduit - NB Portal to Moscone         STS.28.05.0405       STS_Instalt: Tunnel Electrical - Pul/Terminate Power & Lighting - NB Portal To Mo:         STS.34.42.0900       STS_Instalt: Train Control - ATSC Entry Point Signage - Moscone Station         STS.28.05.4040       STS_Instalt: Tunnel Electrical - Electrical Lighting Conduit & JB's - NB Moscone t         STS.28.05.4040       STS_Instalt: Tunnel Electrical - Electrical Lighting Conduit & JB's - NB Union Squat         STS.28.05.1120       STS_Instalt: Tunnel Electrical - Electrical Power Conduit & JB's - NB Union Squat         STS.28.05.0820       STS_Instalt: Tunnel Electrical - Nini Power Centers EP11-EP29 - NB Moscone to         STS.34.42.1270       STS_Instalt: Train Control - ATSC Entry Point Signage - Union Square Station		-							
STS.34.42.0510       STS_Install: Train Control - ATSC Entry Point Signage - Portal         STS.26.05.0405       STS_Install: Tunnel Electrical - Traction Power Conduit - NB Portal to Moscone         STS.26.05.3900       STS_Install: Tunnel Electrical - Pul/Terminate Power & Lighting - NB Portal To Mo:         STS.34.42.0900       STS_Install: Train Control - ATSC Entry Point Signage - Moscone Station         STS.26.05.4040       STS_Install: Tunnel Electrical - Electrical Lighting Conduit & JB's - NB Moscone tx         STS.26.05.4040       STS_Install: Tunnel Electrical - Electrical Lighting Conduit & JB's - NB Union Squar         STS.26.05.1120       STS_Install: Tunnel Electrical - Pul/Terminate Power Conduit & JB's - NB Union Squar         STS.26.05.0820       STS_Install: Tunnel Electrical - Electrical - Pul/Terminate Power Conduit & JB's - NB Union Squar         STS.26.05.0820       STS_Install: Tunnel Electrical - Electrical Power Conduit & JB's - NB Union Squar         STS.34.42.1270       STS_Install: Tunnel Electrical - Mini Power Centers EP11-EP29 - NB Moscone to         STS.34.42.1270       STS_Install: Train Control - ATSC Entry Point Signage - Union Square Station		-							
STS.28.05.0405       STS_Install: Tunnel Electrical - Traction Power Conduit - NB Portal to Moscone         STS.28.05.3900       STS_Install: Tunnel Electrical -Pul/Terminate Power & Lighting - NB Portal To Mo:         STS.34.42.0900       STS_Install: Train Control - ATSC Entry Point Signage - Moscone Station         STS.28.05.4040       STS_Install: Tunnel Electrical - Electrical Lighting Conduit & JB's - NB Moscone tx         STS.28.05.4040       STS_Install: Tunnel Electrical - Electrical Lighting Conduit & JB's - NB Union Squat         STS.28.05.1120       STS_Install: Tunnel Electrical - Electrical Power Conduit & JB's - NB Union Squat         STS.28.05.0820       STS_Install: Tunnel Electrical - Electrical Power Conduit & JB's - NB Union Squat         STS.28.05.0820       STS_Install: Tunnel Electrical - Mini Power Centers EP11-EP29 - NB Moscone to         STS.34.42.1270       STS_Install: Train Control - ATSC Entry Point Signage - Union Square Station		-		I .					
STS.28.05.3900       STS_Instalt: Tunnel Electrical -Pul/Terminate Power & Lighting - NB Portal To Mo:         STS.34.42.0900       STS_Instalt: Train Control - ATSC Entry Point Signage - Moscone Station         STS.26.05.4040       STS_Instalt: Tunnel Electrical - Electrical Lighting Conduit & JB's - NB Moscone tr         STS.26.05.4060       STS_Instalt: Tunnel Electrical - Electrical Lighting Conduit & JB's - NB Union Squar         STS.26.05.1120       STS_Instalt: Tunnel Electrical - Electrical Power Conduit & JB's - NB Union Squar         STS.26.05.020       STS_Instalt: Tunnel Electrical - Electrical Power Centers EP11-EP29 - NB Moscone to         STS.34.42.1270       STS_Instalt: Tunnel Electrical - Mini Power Centers EP11-EP29 - NB Moscone to				I I					
STS.34.42.0900       STS_Instal: Train Control - ATSC Entry Point Signage - Moscone Station         STS.26.05.4040       STS_Instal: Tunnel Electrical - Electrical Lighting Conduit & JB's - NB Moscone tr         STS.26.05.4060       STS_Instal: Tunnel Electrical - Electrical Lighting Conduit & JB's - NB Union Squa         STS.26.05.1120       STS_Instal: Tunnel Electrical - Electrical Power Conduit & JB's - NB Union Squa         STS.26.05.0820       STS_Instal: Tunnel Electrical - Mini Power Centers EP11-EP29 - NB Moscone to         STS.34.42.1270       STS_Instal: Train Control - ATSC Entry Point Signage - Union Square Station		-		-					
STS.26.05.4040       STS_Instal: Tunnel Electrical - Electrical Lighting Conduit & JB's - NB Moscone tr         STS.26.05.4060       STS_Instal: Tunnel Electrical - Electrical Lighting Conduit & JB's - NB Union Squa         STS.26.05.1120       STS_Instal: Tunnel Electrical - Electrical Power Conduit & JB's - NB Union Squar         STS.26.05.0820       STS_Instal: Tunnel Electrical - Mini Power Centers EP11-EP29 - NB Moscone to         STS.34.42.1270       STS_Instal: Train Control - ATSC Entry Point Signage - Union Square Station									
STS.26.05.4000       STS_Install: Tunnel Electrical - Electrical Lighting Conduit & JB's - NB Union Squar         STS.26.05.1120       STS_Install: Tunnel Electrical - Electrical Power Conduit & JB's - NB Union Squar         STS.26.05.0820       STS_Install: Tunnel Electrical - Mini Power Centers EP11-EP29 - NB Moscone to         STS.34.42.1270       STS_Install: Train Control - ATSC Entry Point Signage - Union Square Station	STS.34.42.0900	STS_Install: Train Control - ATSC Entry Point Signage - Moscone Station							
STS.26.05.1120       STS_Install: Tunnel Electrical - Electrical Power Conduit & JB's - NB Union Squar         STS.26.05.0820       STS_Install: Tunnel Electrical - Mini Power Centers EP11-EP29 - NB Moscone to         STS.34.42.1270       STS_Install: Train Control - ATSC Entry Point Signage - Union Square Station	STS.26.05.4040	STS_Install: Tunnel Electrical - Electrical Lighting Conduit & JB's - NB Moscone to		-					
STS.26.05.0820       STS_Install: Tunnel Electrical - Mini Power Centers EP11-EP29 - NB Moscone to         STS.34.42.1270       STS_Install: Train Control - ATSC Entry Point Signage - Union Square Station	STS.26.05.4060	STS_Install: Tunnel Electrical - Electrical Lighting Conduit & JB's - NB Union Squa							
STS.34.42.1270 STS_Install: Train Control - ATSC Entry Point Signage - Union Square Station	STS.26.05.1120	STS_Install: Tunnel Electrical - Electrical Power Conduit & JB's - NB Union Squar							
	STS.26.05.0820	STS_Install: Tunnel Electrical - Mini Power Centers EP11-EP29 - NB Moscone to							
STS.34.42.0490 STS_Install: Train Control - Remote Feed Boxes - NB Portal to Moscone	STS.34.42.1270	STS_Install: Train Control - ATSC Entry Point Signage - Union Square Station	[	I				[	
	STS.34.42.0490	STS_Install: Train Control - Remote Feed Boxes- NB Portal to Moscone		1					

Schedule: Contract 1300 August 2019 Update

# **Program Components**

# Community Outreach

#### Outreach public information, events and presentations for August 2019 include:

- Conducted Chinatown Mechant's Meeting
- Conducted Community Advisory Group Meeting
- Continued noise and dust mitigation meetings with Tutor Perini and community stakeholders
- Ongoing outreach to merchants and residents
- Conducted meetings and face-to-face visits with various merchant stakeholders along the alignment
- Preparation and dissemination of construction notices
- Produced quarterly construction update video and other multimedia content
- Responded to constituent complaints

#### **Outreach in Support of Mitigation and Monitoring**

- Team members participated in weekly progress to address neighborhood concerns
- Outreach and communication efforts continue in Chinatown, Union Square, and SOMA
- Weekly photo documentation of project work and editing
- Outreach team members met with SF Arts Commission representatives to align public art completion strategy
- Weekly construction update emails sent to list of approximately 700 residents and stakeholders

Central Subway Media Coverage							
Date	Title (with link to story)	Source	Reporter/ Writer				
8/11/2019	New Central Subway director shares his strategy to speed up project	San Francisco Examiner	Joe Fitzger- ald Rodri- guez				
8/14/2019	SFMTA to take second vote on Rose Pak Central Subway name	San Francisco Examiner	Joe Fitzger- ald Rodriguez				
8/20/2019	Opponents of 'Rose Pak' station name in Chinatown protest prior to board vote	San Francisco Chronicle	Rachel Swan and Jill Tucker				
8/20/2019	SFMTA Board Must Back Rose Pak	BeyondChron	Randy Shaw				
8/20/2019	SFMTA board votes to name Muni Chinatown Cen- tral Subway station after Rose Pak	KTVU Channel 2	Amber Lee				
8/21/2019	New Chinatown station to be named for Rose Pak, but opponents vow to keep fighting	San Francisco Examiner	Joe Fitzgerald Rodriguez				
8/30/2019	SFMTA Reopens Stockton Street to Traffic	SFMTA	SFMTA				

#### Media Coverage

# Quality Assurance

Quality Assurance monthly activity of oversight, surveillance, audits, proactive feedback and QA records actively involves the Project construction management staff, the resident engineers, the prime construction contractor and their subcontractors.

#### Stations and Systems Contract CN1300 Quality Assurance Monitoring Activities

- QA observation of all work in progress for all work packages
- QA observations of QC inspection, testing and documentation by Smith Emery for all work packages
- QA observation of station construction at CTS, UMS, and YBM
- QA observation of STS invert and plinth concrete placement and track installation
- QA observation of STS rail preparation and installation
- QA review of TPC's Quality Control (QC) Daily Inspection Reports posted to project records CM13 which includes TPC's Specialty Subcontractor's QC checklists, associated documentation and Smith Emery inspection and testing reports provided by TPC's subcontractor that provides laboratory and inspection services – including special inspections required for the City of San Francisco's Department of Building Inspection (DBI) for all permitted work
- QA participation in definable feature of work preparatory and initial phase meetings as scheduled by the contractor's QC manager
- QA participation in Weekly Work Package Progress Meetings for STS, YBM, UMS and CTS
- QA participation in Monthly Project Risk Mitigation, Safety and Security, and weekly Construction Management Board (CMB) meetings as scheduling constraints allow

#### **Document comment and review:**

- QA staff reviews quality related submittals, other submittals and Requests for Information (RFIs) as needed and requested to support the RE's and CM administration of the QCP
- QA staff performs random checks of the Contractor's independent field testing laboratory reports and results as provided by the Contractor's testing laboratory which includes concrete cylinders, shotcrete cores, and shotcrete C1550 flexural specimens
- Contractor Non Conformance Reports (CNCR) Status as indicated in the TPC QC CNCR Log:
  - Initial: 5 CNCRs are currently posted to the CNCR Log as INITIAL entries. (-1 change from July 2019) (C1300 is required to generate a CNCR within 24 hours of becoming aware of what appears to be nonconforming work).
  - Dispositioned (not acceptable): 23 CNCRs are currently posted to the CNCR Log as DISPOSITIONED (NOT ACCEPTABLE) and have been returned to the Contractor because the RE's review of the Contractor's proposed disposition determined that the proposed disposition is not appropriate and must be revised). (no change from July 2019)
  - Dispositioned: 25 CNCRs are currently posted to the CNCR Log as DISPOSITIONED and are being reviewed by associated SFMTA RE to verify that the Contractor's proposed disposition is appropriate.) (+8 from July 2019)
  - Approved: 45 CNCRs are currently posted to the CNCR Log as APPROVED because the suggested REPAIR dispositions have been approved and the CNCRs will remain

open until the approved REPAIR procedure is performed. (-4 from July 2019)

- Closed: 338 CNCRs are currently posted to the CNCR Log as CLOSED. (+7 from July 2019)
- Voided: 48 CNCRs are currently posted to the CNCR Log as VOIDED (subsequent evaluation of the INITIAL CNCRs determined that a CNCR is not warranted). ( no change from July 2019)
- 484 CNCRs are currently posted to the CNCR Log. (+10 from July 2019)

#### Notice of Non-compliance (NCN):

• Project QA has issued 29 NCNs

#### Audits:

- Previously, Project QA performed an audit of the Contractor's compliance with specified requirements for Project Coordination and Management Staff. The audit resulted in five findings and five Corrective Action Requests
- During this period, Project QA initiated an audit of the Contractor's compliance with document control and quality records requirements for the period

#### QA Issues:

- The Contactor does not have the required QC staff. Currently there are three vacancies
- The Contractor does not have QC on the site at all times during construction as required
- The Contractor continues to perform work in some instances prior to receipt of approved required submittals (including coordination and shop drawings) and RFIs with or without knowledge of the Contractors QC or responsible production supervision. This presents potential risk

#### QA Concerns:

- The contractor continues to furnish and install OCS poles without meeting prerequisite certification requirements. Project QA issued STS NCN 003. The Contractor has not responded
- The Contractor continues to VOID CNCRs without demonstrating that the work meets Contract requirements
- The Contractor is not identifying all nonconforming work as required by Contract
- The Contractor continues to perform CNCR repairs prior to receiving approval of the proposed repair procedures
- The untimely identification and mitigation (SFMTA approval) of "last minute items" remains an ongoing challenge to all involved and often generates nonconforming work. Project quality has not suffered to date; however the aforementioned concern remains
- Project schedule compression demands disrupting RE, design staff priorities, and work flows as mentioned above; quality has not suffered but the concern remains
- CNCR 354, which documents that standard strength and not high strength 115 RE rail has been furnished and installed by Tutor Perini Corporation (TPC) the C1300 Contractor. CNCR 354 was dispositioned as Use-As-Is and was then rejected by SFMTA and returned to TPC QC to address the requirements of 34 11 14 *Rail*. SFMTA wrote a letter to TPC directing the removal of the nonconforming rail. SFMTA QA was informed by TPC's Project Manager that CNCR 354 would be void-

ed. SFMTA QA's concern is that that CNCR 354 was voided by TPC perceived ambiguities in the Contract Documents without consideration of other Contract Document requirements. Nonco-fromance Notice NCN CT-001 was issued, directing TPC to reinstate CNCR 354. This issue is being closely monitored by SFMTA

#### **Other Program QA Practices Implemented:**

- Close-out of Corrective Action Requests: Close outs continued as required from Quality Assurance staff's audits, surveillances and PMOC quarterly reviews. The status is tracked in the Corrective Action Log that is available to the project team and the FTA PMOC
- Project QA continues to hold weekly meetings with the Resident Engineers, Assistant Resident Engineers, and QA inspectors of all stations to review project quality assurance procedures and requirements and to discuss contractor quality control requirements

# **Risk Management**

Risk Mitigation Management Meeting No.119 was held on Tuesday, August 6, 2019. The members of the Risk Assessment Committee will review the top risks item in accordance with the risk summary sheet, which have been given a rating by The Committee of six and above.

During the monthly meeting, thirty-six (36) construction risks, two (2) revenue service risk and one (1) remaining requirement risk, will be tracked on the Project's Risk Register, in addition to, establishing strategies for mitigation and evaluating potential unforeseen issues or conditions.

The Committee will continue to follow risks and risks will be monitored and statuses updated with the use of the risk mitigation status sheets, providing monthly updates by the Risk owner to demonstrate the assigned mitigation strategy is being implemented.

Risk #	Risk Description	Risk Rating	Contract
99	Breakdown in relationships between SFMTA and Contractors during construction results in increased claims and delays to the overall construction schedule.	23	STA
240	Unresolved Assignment of Schedule Delay Responsibility (may lead to increase cost for the Program)	12	STA
255	Water leaks at YBM station	10	YBM
251	Physical activities missing (not defined) in the schedule / identify activities of undefined scope	8	STA
205	Prolong period of CMod's creates additional cost/causes bad blood between Resident Engineer and Contractor	8	STA
257	Systems Test Integration between components	8	RSD
253	Do not have adequate resources defined to do the work	6	STA
238	Quality Program is ineffective in processing the nonconformance items causing schedule impacts	6	STA
229	CN1300 System Acceptance Testing	6	STA
230	SFMTA Commissioning Coordination (inaccurate time for coordination or participation from Muni Ops)	6	STA

#### Top Risks

# Program Safety & Security

The San Francisco Municipal Transportation Agency is committed to the highest practical level of safety and security standards and practices in the public transit industry. The Safety and Security Management Plan (SSMP) components are reported on below as appropriate including, Safety and Security Committee, the Fire Life Safety and Security Committee the Construction Conformance Verification and Documentation and Contractor Safety and Security.

#### Project Management/Construction Management (PMCM) Team

Safety bulletin boards have subjects covering the daily job briefings. Weekly safety meetings are held on a weekly basis so all staff has an opportunity to attend. We hold a "bagel break" once a month to help generate interest and attendance at the meetings. These monthly meetings have helped to create a real team environment.

#### Safety Summary for the 1300 Stations Systems Track Construction Package

In August, there were a total of seven incidents. All seven were first aids. They consisted of three incidents of foreign objects in eye, a strained left shoulder, chipped tooth, sore muscles, and a right thumb injury.

In addition, TPC's construction sites have experienced a recent spike in crime, resulting in several weekend break-ins which involved lost equipment. They have recently apprehended a suspect, however, this has not resulted in less criminal behavior. To combat the issue, TPC management has installed steel doors as a preventive measure and additive deterrence to criminals.

#### Table 1300 Stations Construction Safety Record

Table 1300 below summarizes the Month to Date and Project to Date for the Stations, Systems and Track Construction contractor and subcontractors.

#### Next Month Look Ahead

#### 1300 Contract

- 1. At CTS, we continue to install traction power conduits, fire sprinkler piping, electrical switchgear installation on the concrete pads, and HVAC ductwork installation
- 2. At UMS, we continue to install stairs, elevators, escalators, overhead plumbing, fire protection piping, and overhead fixture and electrical
- 3. At the YBM station, we continue to install elevators, electrical wiring, light fixtures, dampers, fireproofing, sprinkler system, and concrete floor
- 4. At the STS station, we continue traction power conduit and other electrical conduit installation inside the tunnel.

# Program Safety & Security - continued

Project Safety Record - Contract 1300						
Through Month End AUGUST 2019	OSHA Recordable Accidents, <3.4 Lost Time Cases, <1.6					
JOB TO DATE	Tutor	Subs	Total Project	Rate*		
OSHA Recordable Accidents	17	6	23	1.18		
Job Transfer or Restricted Duty Cases	0	0	0	0.00		
Lost Time Cases	6	1	7	0.36		
Total Project Incidents	23		30	1.54		
Man Hours Worked Through M/E August 2019	1,878,408	2,023,493	3,901,901			


YEAR TO DATE (Month ,Day, Year to Month, Day, Year)	Tutor	Subs	Total Project	Rate*
OSHA Recordable Accidents	16	2	18	6.91
Job Transfer or Restricted Duty Cases	0	0	0	0.00
Lost Time Cases	6	0	0	0.00
Total Project Incidents	1	0	0	0.00
Man Hours Worked Through M/E August 2019	273,158	247,771	520,929	

\* Rate is calculated based on number of incidents divided by total number of man hours worked multiplied by 200,000 man hours. OSHA Recordable Accidents - 2008 Construction Industry Rate for Highway, Street, and Bridge Construction = 3.9

\*Classifications change at a later date due to additional information becoming available, thereby, changing the numbers on the chart. For example, what was once classified as an accident can become a first aid which leads it to no longer being recordable.

# **Technical Capacity**

In August 2019, David Consalvo has assumed the role of Program and Construction Manager for the Central Subway Project, including assisting with duties associated with that of a resident engineer as well as expertise in Systems implementation. The Program is still considering candidates for STS Resident Engineer, a Change Order Administrator and is interested in identifying additional candidates for supplementation of the team in the areas of Office Engineer and persons with expertise in MEP Coordination.



A worker pauses along the south stairs leading to the station platform from the concourse level. Three escalators are being installed adjacent to this staircase.

# Staffing

The Central Subway Staffing Table shows Planned and Actual full-time equivalent staff (FTEs) working on the Program by organizational function and responsibility.

	Jun-2	2019	July	2019	Aug-	2019
	Planned	Actual	Planned	Actual	Planned	Actual
Project Management						
Program Management	6.60	4.70	6.60	5.20	6.60	5.70
Quality Assurance	1.80	1.00	1.80	1.00	1.80	1.00
Contract Administration	1.40	13.40	1.40	13.40	1.40	13.40
Community Outreach	5.50	2.50	5.50	2.50	5.50	2.50
Finance	2.00	0.00	2.00	0.00	2.00	0.00
Project Controls	4.80	4.65	4.80	4.65	4.80	4.65
Subtotal	22.10	26.25	22.10	26.75	22.10	27.25
Construction Management						
CM - CN 1252	0.00	0.00	0.00	0.00	0.00	0.00
CM - CN 1300	21.55	26.45	21.55	26.45	21.55	29.00
Design Support - CN 1252	0.00	0.00	0.00	0.00	0.00	0.00
Design Support - CN 1300	9.00	9.00	9.00	9.00	9.00	9.00
Subtotal	30.55	35.45	30.55	35.45	30.55	38.00
Start Up						
Start Up / Safety & Security	5.95	0.20	5.95	1.20	5.95	1.20
Subtotal	5.95	0.20	5.95	1.20	5.95	0.20
Total	58.60	61.90	58.60	63.40	58.60	65.45


# **Third-Party Agreements**

No activity in this reporting month.

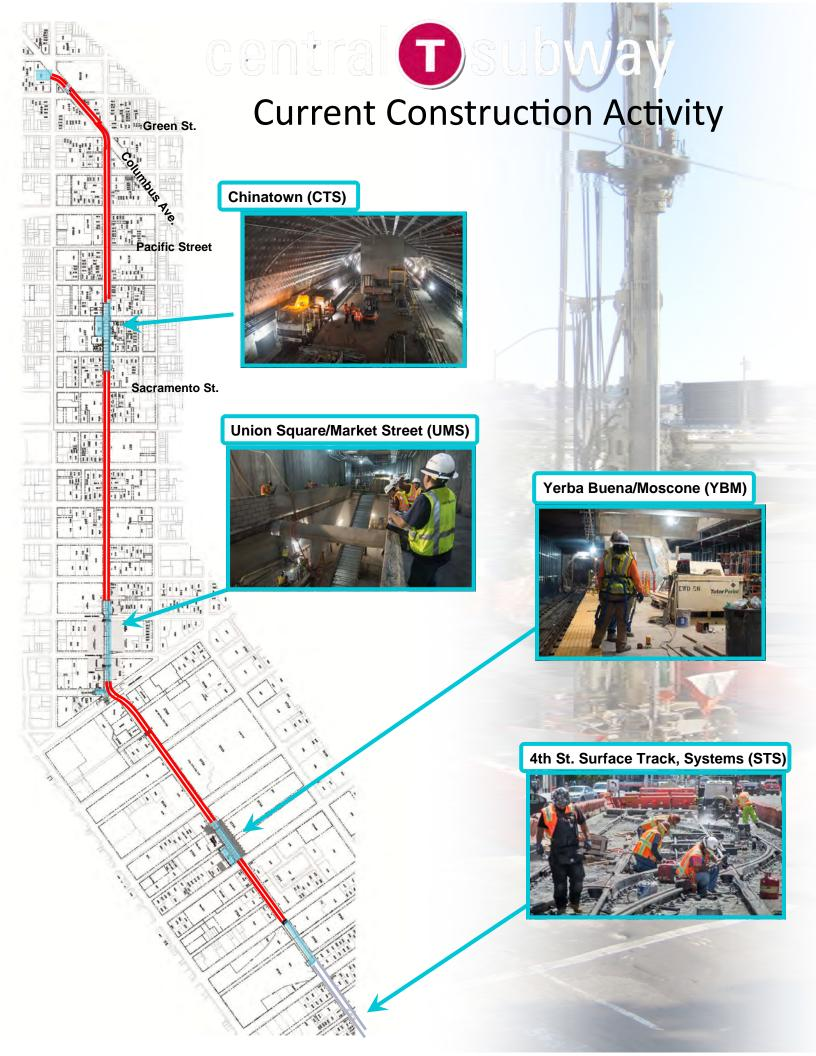
# **LRV Procurement**

SFMTA has initiated a new light rail vehicle procurement to acquire up to 260 vehicles over the next 15 years. The scope includes the design, manufacture, delivery and testing of up to 260 light rail vehicles together with associated services, spare parts, special tools, training and documentation. This includes an initial delivery of 24 cars, scheduled for delivery from 2017 - 2018 to supplement the fleet when the SFMTA's Third Street Phase 2 - Central Subway Project extension opens.

The delivery of 24 vehicles related to Central Subway has been completed.



A worker uses a track spacing gauge at a crossover switch recently installed at 4th and Bluxome.




# CTS




Looking south, a yellow light flashes on a utility vehicle preparing to ferry scaffolding materials out of the Chinatown station cavern.



A worker operates a conduit threading machine while associates install lengths of conduits nearby, inside the Chinatown Station headhouse.




Workers head for the crew elevator toward the end of their shift, looking north inside the Chinatown Station headhouse.



A crew installs sections of rebar which will tie future interior walls to the underlying floor slab, on the north upper mezzanine level inside the headhouse for Chinatown Station.

# UMS




Engineers look over work at the north end of the Union Square/Market Street Station concourse, where interior walls and the concourse-to-platform staircase are being built.




Steel framing for walls and ceiling panels is being added to the south concourse for Union Square/Market Street Station.

## UMS-continued




A worker loads up pieces of cribbing used alongside the southbound track adjacent to the Union Square/Market Street Station platform.




A temporary floor has been built atop struts above the platform level of Union Square/Market Street Station. This allows for workers to more easily install interior design elements and utilities which will be suspended from the ceiling.  $\begin{array}{c} 41 \end{array}$ 

## YBM




Workers stand by recently-installed hazard warning/tactile paving tiles along the northbound track side of Yerba Buena/Moscone Station.




Dampers for the high-volume ventilation and tunnel exhaust system are being assembled on the mezzanine level of the Yerba Buena/Moscone Station box.

## YBM - continued



Steel framing for the Yerba Buena/Moscone Station entrance structure has been installed, as seen from across 4th Street at Clementina.




Brackets and conduits are installed on the west side of the Yerba Buena/Moscone Station's concourse level.



A crew cleans and prepares track segments along 4th Street between Bluxome and Townsend prior to pouring the final topping slab of color tinted concrete.



Workers diligently remove pieces of construction debris from between rails at a track crossover just south of Bluxome on 4th Street.



A worker uses an electric jackhammer to remove excess material from between rails at a crossover switch near 4th and Bluxome.



Two workers inside the southbound tunnel between Union Square/Market Street Station and Chinatown Station roll a section of pipe up to be placed as part of utility work inside the tunnel.



Connecting people. Connecting communities.

## Appendix A

## **DETAIL COST REPORTS**

\*August 2019 Notice: The City continues to experience problems that were caused by error and inaccuracy from the transition from FAMIS to Financial System Project (FSP). An updated methodology has been implemented within the financial reporting that will provide more accurate figures for transactions occurring in fiscal year 2019.

#### 1. PROJECT COST

The Current Cost Estimate (CCE) for the Central Subway Project is **\$1.578 billion** in year of expenditure dollars (\$YOE). This total project cost is shown at the top of Report 7.1, Program Project Budget. This capital cost projection incorporates allocated and unallocated contingencies to cover the risks associated with the project completion.

Total net incurred costs for the project are \$1,385.36 million, a \$10.99 million increase over last month. The cost to date figure reflects expenditures through FAMIS 786 Report (\$1,350.54 million) plus the utilities joint trench Form B Reimbursement payment (\$12.51 million), invoices currently being processed (\$16.97 million) and estimates of outstanding pay requests (\$5.38 million). This incurred amount equals 87.8% of the total project budget of \$1.578 billion.

The current funding level to date is \$1,550.03 million and includes Prop B Population Baseline \$15,980,000 Federal Transit Administration 5307 Formula Funds appropriated in August 2019. This represents 98% of the total project budget.

		PP PERIOD	PROG PYMT				PP PERIOD	PP PERIOD	PP PERIOD PROG PYN
CONTRACT	PP NO	то	AMOUNT	CONTRACT		PP NO	PP NO TO	PP NO TO	PP NO TO AMOUNT
CS155.1*	69	3/31/2016	\$ 13,280.00	CS155.3*		111	111 6/30/2019	111 6/30/2019 \$	111 6/30/2019 \$ 46,96
CS155.1*	70	6/30/2016	\$ 24,327.00	CS155.3*		112	112 7/31/2019	112 7/31/2019 \$	112 7/31/2019 \$ 46,96
CS155.1*	71	9/30/2016	\$ 65,000.00	CS155.3*		113	113 8/31/2019	113 8/31/2019 \$	113 8/31/2019 \$ 46,96
CS155.1*	72	12/30/2016	\$ 50,000.00	CN1300		67	67 7/31/2019	67 7/31/2019 \$	67 7/31/2019 \$ 7,971,61
CS155.1*	73	3/31/2017	\$ 35,282.00	CN1300		68	68 8/31/2019	68 8/31/2019 \$	68 8/31/2019 \$ 8,011,27
CS155.2	109	3/31/2019	\$ 305,102.03	CS149*	12	25	25 4/30/2019	25 4/30/2019 \$	25 4/30/2019 \$ 1,198,77
CS155.2	110	4/30/2019	\$ 228,566.07	CS149*	126		5/31/2019	5/31/2019 \$	5/31/2019 \$ 1,198,77
CS155.2	111	5/31/2019	\$ 282,682.53	CS149*	127		6/30/2019	6/30/2019 \$	6/30/2019 \$ 1,198,77
CS155.2*	112	6/30/2019	\$ 282,682.53	CS149*	128		7/31/2019	7/31/2019 \$	7/31/2019 \$ 1,198,77
CS155.2*	113	7/31/2019	\$ 282,682.53	CS149*	129		8/31/2019	8/31/2019 \$	8/31/2019 \$ 1,198,77
CS155.2*	114	8/31/2019	\$ 282,683.53	CS156*	95		10/31/2018	10/31/2018 \$	10/31/2018 \$ 20,70
CS155.3	108	3/31/2019	\$ 64,357.18	CS156*	96		11/30/2018	11/30/2018 \$	11/30/2018 \$ 20,70
CS155.3	109	4/30/2019	\$ 60,479.08	CS156*	97		12/31/2018	12/31/2018 \$	12/31/2018 \$ 20,70
CS155.3	110	5/31/2019	\$ 46,965.45	other accruals*			8/31/2019	8/31/2019 \$	8/31/2019 \$ (1,856,13)

\* Estimated Amount

\$ 22,347,740.06

#### 2. <u>CONTINGENCY ALLOCATIONS AND USAGE</u>

The current Total Project Contingency is **\$24.20 million**. The Contingency Drawdown Curve is shown in Report 7.3. Follows by Report 7.4 Contingency Management Trend Report with the Remaining Contingency after Approved Changes Deducted contingency items in column "j".

In this reporting period, CN1300 Station processed one contract modification in the amount of \$421,616. Refer to Report 7.5 for approved contract modifications and potential changes.

#### 3. BUDGET TRANSFERS

CN1300 Station processed one contract modification in the amount of \$421,616 in SCC 40 category. We also moved \$4,841,950 from unallocated contingency to SCC 50 category to reflect Radio related work. In addition, \$16,862,657 was reallocated from allocated contingency in SCC 80 category to realign and readjust 80.03 and 80.04 Project Management and Construction Management costs respectively. There is a net budget transfer of \$0 in this reporting period due to the further drill down of SCC 10-50 categories; allocated contingency is in SCC 20 category. When a contract modification is processed, the funds are drawn from allocated contingency. Refer to Report 7.7 Column C for budget transfers.

#### 4. <u>FORM B</u>

The Utilities Joint Trench Form B Details is listed in the Table A2 below. Total utilities joint trench Form B Reimbursement payment to three construction contracts is \$12.51 million.

TABLE A2: UTILITIES JOINT TRENCH FORM B DETAILS	[A] Mar 2015 BUDGET	[B] EXPENDED TO DATE	Associated Cost Account
1.3.491.07.040.02 - FORM B - CN1250			1.3.081.07.040.02 - 1UTL:SITEWORK:
UTILITY REIMBURSEMENT	(2,275,419)	2,463,325	UTILITIES & RELOC
1.3.491.08.040.02 - FORM B - CN1251			1.3.082.08.040.02 -
UTILITY REIMBURSEMENT	(7,618,412)	3,608,217	2UTL:SITEWORK:UTILITIES&RELOCATE
1.3.491.02.040.02 - FORM B - CN1252			1.3.083.02.040.02 - TUNN:Sitework:Utilities &
UTILITY REIMBURSEMENT	(254,050)	3,975,656	Relocate
1.3.491.04.040.02 - FORM B - CTS: CN1300			1.3.085.04.040.02 - CTS.1254: SITE
UTILITY REIMBURSEMENT	(451,703)	443,046	UTILITIES, UTILITY RELOCA
1.3.491.09.040.02 - FORM B - STS: CN1300			
UTILITY REIMBURSEMENT	(1,000,000)	1,053,691	
1.3.491.03.040.02 - FORM B - UMS:			1.3.084.03.040.02 - UMS.1253: SITE
CN1300 UTILITY REIMBURSEMENT	(528,370)	467,600	UTILITIES, UTILITY RELOCA
1.3.491.05.040.02 - FORM B - YBM:			1.3.086.05.040.02 - YBM.1255: SITE
CN1300 UTILITY REIMBURSEMENT	(100,000)	495,879	UTILITIES, UTILITY RELOCA
TOTAL	(12,227,954)	12,507,414	

#### 5. EARNED VALUE (EV) ANALYSIS

In August 2019 Report, the Preliminary Earned Value Analysis reports is based on the SFMTA August Schedule Update. The Planned Value, Earned Value, Actual Cost, Percent Complete and resulting indexes as follows:

#### **Preliminary July Earned Value**

Overall Budgeted Cost:	\$1,578,3,00,000
Planned Value:	\$1,553,856,349
Earned Value:	\$1,381,623,694
Actual Cost:	\$1,385,361,008
Schedule Performance Index (SPI):	0.89
Cost Performance Index (CPI):	1.00
Percent Complete:	87.5%

Motion         Andinate         <				SFM	SFMTA, EV Chart					
Saft         Frien         Reformance is compete compete         Budged foat cost         Permer taue cost (PV)         Emerid taue cost (EV)         Acta foat cost (PO)           BJ-Jun-JDA         H-Ju-Z2         B7.46%         515.63.00.01.00         51.55.35.53.91.01.5         51.53.55.561.01.01         51.55.561.01.02         54.55.2061.02         54.55.2061.02         54.65.52.061.02         54.65.52.061.02         54.65.52.061.02         54.65.52.061.02         54.65.52.061.02         54.65.52.061.02         54.65.52.061.02         54.65.52.061.02         54.65.52.061.02         54.65.52.061.02         54.65.52.061.02         54.65.52.061.02         54.65.52.061.02         54.65.52.061.02         54.65.52.061.02         54.65.52.061.02         54.65.52.061.02         54.65.52.061.02         54.65.52.061.02         54.65.52.061.02         54.65.52.061.02         54.65.52.061.02         54.65.52.061.02         54.65.52.061.02         54.65.52.061.02         54.65.52.061.02         54.65.52.061.02         54.65.52.061.02         54.65.52.061.02         54.65.52.061.02         54.65.52.061.02         54.65.52.061.02         54.65.52.061.02         54.65.52.061.02         54.65.52.061.02         54.65.52.061.02         54.65.52.061.62.04         54.65.52.061.62.04         54.65.52.061.62.04         54.65.52.061.62.04         54.65.52.061.62.04         54.65.52.061.62.04         54.65.52.061.62.04.52.06         54.65.52.061.62.04.52.06         <				AUGUS	r 31, 2019 Updai	e				
IC-Lun-13A         14-M-23         81_A65         51_578_300000         51_558_563_9105         51_381_62464.00         51_386_551,007.82           03-Lun-03A         07-Jan-10A         100%         \$46,542,061.02         \$46,542,061.02         \$46,542,061.02         \$46,542,061.02         \$46,542,061.02         \$46,542,061.02         \$46,542,061.02         \$46,542,061.02         \$46,542,061.02         \$46,542,061.02         \$46,542,061.02         \$46,542,061.02         \$46,542,061.02         \$46,542,061.02         \$46,542,061.02         \$46,542,061.02         \$46,542,061.02         \$46,542,061.02         \$46,542,061.02         \$46,542,061.02         \$46,542,061.02         \$46,542,061.02         \$46,542,061.02         \$46,542,061.02         \$46,542,061.02         \$46,542,061.02         \$46,542,061.02         \$46,542,061.02         \$46,542,061.02         \$46,542,061.02         \$46,542,061.02         \$46,542,061.02         \$46,542,061.02         \$46,542,061.02         \$46,542,061.02         \$46,542,061.02         \$46,542,061.02         \$46,542,061.02         \$46,542,061.02         \$46,542,061.02         \$46,542,061.02         \$46,542,061.02         \$46,542,061.02         \$46,542,061.02         \$46,542,061.02         \$46,542,061.02         \$46,542,061.62         \$46,542,061.62         \$46,542,061.62         \$46,542,061.62         \$46,542,061.62         \$46,542,061.62         \$46,542,061.62         \$46,542,62	Activity ID Activity Name	Start	Finish	Performance % Complete	Budgeted Total Cost	Planned Value Cost (PV)	Earned Value Cost (EV)	Actual Total Cost (AC)	8	8
ee         03-Jun-03         07-Jan-10         100%         \$46,542,061.32         \$46,542,061.02         \$46,542,061.02         \$46,542,061.02         \$46,542,061.02         \$46,542,061.02         \$46,542,061.02         \$46,542,061.02         \$46,542,061.02         \$46,542,061.02         \$46,542,061.02         \$46,542,061.02         \$46,542,061.02         \$46,542,061.02         \$46,542,061.02         \$46,542,061.02         \$46,542,061.02         \$46,542,061.02         \$46,542,061.02         \$46,542,061.02         \$46,542,061.02         \$46,542,061.02         \$46,542,061.02         \$46,542,061.02         \$46,542,061.02         \$46,542,061.02         \$46,542,061.02         \$46,542,061.02         \$46,542,061.02         \$46,542,061.02         \$46,542,061.02         \$46,542,061.02         \$46,542,061.02         \$46,542,061.02         \$46,542,061.02         \$46,542,061.02         \$46,542,061.02         \$46,542,061.02         \$46,542,061.02         \$46,542,061.02         \$46,542,061.02         \$46,542,061.02         \$46,542,061.02         \$46,542,061.02         \$46,542,061.02         \$46,542,061.02         \$46,542,061.02         \$46,542,061.02         \$46,542,061.02         \$46,542,061.02         \$46,542,061.02         \$46,542,061.02         \$46,542,061.02         \$46,542,061.02         \$46,542,061.02         \$46,542,061.02         \$46,542,061.02         \$46,542,061.02         \$46,542,061.02         \$46,562,00         \$46,562,00<	CENTRAL SUBWAY PROJECT	03-Jun-0		87.46%	\$1,578,300,000.00	\$1,553,856,349.05	\$1,381,623,694.00	\$1,385,361,007.82	1.00	0.89
Image: Number Name         Image:	Preliminary Engineering Phase	03-Jun-0		100%	\$46,542,061.34	\$46,542,061.02	\$46,542,061.02	\$46,542,060.53	<u>1</u> 8	10; 10;
IS-Apr-13A         26-Feb-20         8.25%         \$16,800,000.00         \$20,385,653.00         \$2,177,131.58         \$11,929,246.72           01-Aug-08A         IS-May-15A         100%         \$22,140,417.71         \$37,405,865.00         \$20,751,645.53         \$11,929,246.75         \$11,929,246.75         \$11,929,246.75         \$11,929,246.75         \$11,929,246.75         \$11,929,246.75         \$11,929,246.75         \$11,929,246.75         \$11,929,246.75         \$11,929,246.75         \$11,929,246.75         \$11,929,246.75         \$11,929,246.75         \$11,929,246.75         \$11,929,246.75         \$11,929,246.75         \$20,547,064.55         \$11,929,246.75         \$20,547,064.55         \$11,929,246.75         \$20,547,064.55         \$11,929,246.75         \$20,547,064.55         \$11,929,346.75         \$11,929,346.75         \$20,547,064.55         \$11,929,346,75         \$11,929,346,75         \$20,547,064.55         \$11,929,346,75         \$11,929,346,75         \$11,929,346,75         \$11,929,346,75         \$11,929,346,75         \$11,929,346,75         \$11,929,346,75         \$11,929,346,75         \$11,929,346,75         \$11,929,346,75         \$11,929,346,75         \$11,929,346,76         \$11,929,346,76         \$11,929,346,76         \$11,929,346,76         \$11,929,346,76         \$11,929,346,76         \$11,929,346,76         \$11,929,346,76         \$11,929,346,76         \$11,929,346,76         \$11,929,346,76	Final Design	08-Jan-1		100%	\$115,075,987.10	\$115,075,987.06	\$115,075,987.06	\$113,960,962.17	101	1.00
01 Aug-08 A         15 May-15 A         100%         \$22,140,417.11         \$37,405,695.00         \$37,405,695.00         \$30,543,064.53           02-Jan-10A         05-Mar-22         87.70%         \$1,360,272,96.48         \$1,180,422,619.34         \$1,182,395,683.87           03-Jan-10A         05-Mar-22         87.70%         \$1,360,527,296.48         \$1,182,395,683.87         \$1,80,422,619.34         \$1,182,395,683.87           0.0-Jan-10A         05-Mar-22         87.70%         \$1,369,277,296.48         \$1,182,395,683.87         \$1,80,422,619.34         \$1,182,395,683.87           0.0-Jan-10A         05-Mar-22         62.22%         \$2016,91,617         \$1,80,422,619.34         \$1,80,422,619.34         \$1,80,422,619.34         \$1,81,397,06           0.0-Jun-11A         15-Oct+12A         100%         \$1,968,150.00         \$1,968,160.00         \$20,794,682.00         \$20,794,682.00         \$20,794,682.00         \$16,804,79         \$20,794,782.00         \$16,804,79         \$10,806,166,147         \$10,806,166,147         \$20,794,682.00         \$20,796,420         \$20,796,420.00         \$20,796,420.00         \$20,796,420.00         \$20,666,902.00         \$20,796,420.00         \$20,666,902.00         \$20,796,420.00         \$20,796,420.00         \$20,796,420.00         \$20,706,420.41         \$21,996,460.41         \$21,996,420.41         \$20,796,420.00	Light Rail Vehicles	15-Apr-1(		8.25%	\$16,800,000.00	\$26,385,653.00	\$2,177,131.58	\$11,929,246.72	0.18	0.08
C3-Jan-10A         C5-Mar-20         87.78%         51.360,957,266.48         51,160,422,619.34         51,182,395,683.87           NOS 8 Fenal CH-12D         C3-Jan-10A         C5-Mar-20         22.22%         211,1192,100.14         517,3,886,45.4.55         518,432,070.17         518,182,000           NOS 8 Fenal CH-12D         C3-Jan-10A         C6-Mar-20         22.22%         211,0192,100.14         517,3,886,45.4.55         518,432,070.17         518,185,000           NOS 8 Fenal CH-12D         C4-Jan-10A         C6-Mar-10A         100%         \$11,968,150.00         \$11,968,160.00         \$11,968,160.00         \$11,968,160.00         \$11,968,160.00         \$11,968,160.00         \$11,968,160.00         \$11,968,160.00         \$11,968,160.00         \$11,968,160.00         \$11,968,160.00         \$11,968,160.00         \$11,968,160.00         \$11,968,160.00         \$11,968,160.00         \$11,968,160.00         \$11,968,160.00         \$11,968,160.00         \$11,968,160.00         \$11,968,160.00         \$11,968,160.00         \$11,968,160.00         \$11,968,160.00         \$11,968,160.00         \$11,968,160.00         \$11,968,160.00         \$11,968,160.00         \$11,968,160.00         \$11,968,160.00         \$11,968,160.00         \$11,968,160.00         \$11,968,160.00         \$11,968,166.00         \$11,968,166.00         \$11,968,166.00         \$11,968,166.00         \$11,968,166.00	Real Estate	01-Aug-0		100%	\$32,140,417.71	\$37,405,895.00	\$37,405,895.00	\$30,543,064.53	13	100
Line         D3-Jun-1DA         C6-Mar-2D         S2.20%         S10(192/02674         S173,686,454.25         S184,322/07017         S181,181,387.06           MOS & Fenal CW-250         D4-Jan-1DA         Z3-May-11A         100%         S11,966,150.00         S11,966,160.01         S11,966,150.00	Construction Phase	03-Jan-1		87.78%	\$1,360,858,864.85	\$1,318,927,296.48	\$1,180,422,619.34	\$1,182,395,683.87	<del>8</del> :	0.89
MOS & Perial CH-120         Di-Lilar-11A         23-May-11A         100%         \$11,966,160.00         \$11,966,160.00         \$11,966,160.00         \$11,966,160.00         \$11,966,160.00         \$11,966,160.00         \$11,966,160.00         \$11,966,160.00         \$11,966,160.00         \$11,966,160.00         \$11,966,160.00         \$11,966,160.00         \$11,966,160.00         \$11,966,160.00         \$11,966,160.00         \$11,966,160.00         \$11,966,160.00         \$11,966,160.00         \$11,966,160.00         \$11,966,160.00         \$11,966,160.00         \$11,966,160.00         \$11,966,160.00         \$11,966,160.00         \$11,966,160.00         \$11,966,160.00         \$11,966,160.00         \$11,966,160.00         \$11,966,160.00         \$11,966,160.00         \$11,966,160.00         \$11,966,160.00         \$11,966,160.00         \$11,966,160.00         \$11,966,160.00         \$11,966,160.00         \$11,966,160.00         \$11,966,160.00         \$11,966,160.00         \$11,966,160.00         \$11,966,160.00         \$11,966,160.00         \$11,966,160.00         \$11,966,160.00         \$11,966,160.00         \$11,966,160.00         \$11,966,160.00         \$11,966,160.00         \$11,966,160.00         \$11,966,160.00         \$11,966,160.00         \$11,966,160.00         \$11,966,160.00         \$11,966,160.00         \$11,966,160.00         \$11,966,160.00         \$11,966,160.00         \$11,966,160.00         \$11,966,160.00         \$11,966,160.00 <td>Construction Support and Costs</td> <td>03-Jan-1</td> <td></td> <td>92.22%</td> <td></td> <td>\$173,986,454.25</td> <td>\$184,322,070.17</td> <td>\$181,181,397.06</td> <td>1.02</td> <td>1.06</td>	Construction Support and Costs	03-Jan-1		92.22%		\$173,986,454.25	\$184,322,070.17	\$181,181,397.06	1.02	1.06
-UNS CM-1261 12-Uan-11A 15-Oct-12A 100% \$20 669 (61.47 \$20 734,52.00 \$20 754,52.00 \$20 668 061.47 0 1 1 1 1 1 1 1 1 1 1 1 1 1 1 1 1 1 1	Construction Utility Contract #1- MOS &	ortal CN-1260		100%		\$11,968,150.00	\$11,968,150.00	\$11,968,150.00	8	1.00
08-Jun-11A         28-Aug-19         80.05%         \$233,511,253,00         \$251,068,667.29         \$233,616,684.28         \$233,511,253,04           0         20-May-14         16-Sep-20         19,7%         \$16,066,061.06         \$21,066,667.29         \$203,617,053,04           0         20-May-14         16-Sep-20         19,7%         \$16,066,061.06         \$10,000,060.06         \$21,09,643,60         \$2000         \$2000           0         26-Aug-19         30-Jun-20         0%         \$4,841,660,40         \$000         \$2000         \$2000         \$2000         \$2000         \$2000         \$2000         \$2000         \$2000         \$2000         \$2000         \$2000         \$2000         \$2000         \$2000         \$2000         \$2000         \$2000         \$2000         \$2000         \$2000         \$2000         \$2000         \$2000         \$2000         \$2000         \$2000         \$2000         \$2000         \$2000         \$2000         \$2000         \$2000         \$2000         \$2000         \$2000         \$2000         \$2000         \$2000         \$2000         \$2000         \$2000         \$2000         \$2000         \$2000         \$2000         \$2000         \$2000         \$2000         \$2000         \$2000         \$2000         \$2000<	Construction Utility Contract #2 - UMS C	-1261		100%		\$20,794,582.00	\$20,794,582.00	\$20,669,081.47	<u>10</u>	1.00
2D-May-14         16-Sep-20         19.7%         \$16.06/T06.00         \$10.600.06         \$27.29643.60         \$30.00           x         26-May-19         30-Jun-20         0%         \$4,84,560.49         \$0.00         \$0.00         \$0.00         \$0.00           03-Jun-13         27-Sep-20         66.57%         \$861,660.691.12         \$860,201,662.04         \$727,589,779.29         \$736,665,602.00           26-Mug-19         29-Jul-21         0%         \$6,682,669.00         \$9,519,466.49         \$0.00         \$0.00           30-Jul-21         14-Jul-23         0%         \$0.00         \$0.00         \$0.00         \$0.00	Construction Tunnels CN-1252	08-Jun-1		93.05%		\$251,068,967.23	\$233,608,894.28	\$233,511,253.34	9; 8	0.93
26-Aug-19         30-Um-20         0%         54 Ret (560.49         50.00         50.00         50.00         50.00         50.00         50.00         50.00         50.00         50.00         50.00         50.00         50.00         50.00         50.00         50.00         50.00         50.00         50.00         50.00         50.00         50.00         50.00         50.00         50.00         50.00         50.00         50.00         50.00         50.00         50.00         50.00         50.00         50.00         50.00         50.00         50.00         50.00         50.00         50.00         50.00         50.00         50.00         50.00         50.00         50.00         50.00         50.00         50.00         50.00         50.00         50.00         50.00         50.00         50.00         50.00         50.00         50.00         50.00         50.00         50.00         50.00         50.00         50.00         50.00         50.00         50.00         50.00         50.00         50.00         50.00         50.00         50.00         50.00         50.00         50.00         50.00         50.00         50.00         50.00         50.00         50.00         50.00         50.00         50.00 <td>Construction STS P-1258 ATCS</td> <td>20-May-1</td> <td></td> <td>19.7%</td> <td></td> <td>\$10,808,080.96</td> <td>\$2,129,643.60</td> <td>\$0:00</td> <td>0.0</td> <td>0.20</td>	Construction STS P-1258 ATCS	20-May-1		19.7%		\$10,808,080.96	\$2,129,643.60	\$0:00	0.0	0.20
00-1un-13 /r 27-Sep-20         66.57%         8661,603,661 12         8660,301,062.04         8727,569,279.28         8736,666,602.00           snoy         26-Aug-19         29-Jul-21         0%         \$6,882,669.00         \$9,519,466.49         \$0.00         \$0.00           snoy         30-Jul-21         14-Jul-23         0%         \$0.00         \$0.00         \$0.00         \$0.00	Construction STS P-XXXX Radio	26-Aug-		%0		\$0.00	\$0.00	20:00	0.0	0.00
ancy 26-Aug-19 29-Jul-21 0% \$6,882,669.00 \$9,519,456.49 \$0.00 \$0.00 \$0.00 \$0.00 \$0.00 \$0.00 \$0.00 \$0.00 \$0.00 \$0.00 \$0.00 \$0.00 \$0.00 \$0.00 \$0.00 \$0.00 \$0.00 \$0.00 \$0.00 \$0.00 \$0.00 \$0.00 \$0.00 \$0.00 \$0.00 \$0.00 \$0.00 \$0.00 \$0.00 \$0.00 \$0.00 \$0.00 \$0.00 \$0.00 \$0.00 \$0.00 \$0.00 \$0.00 \$0.00 \$0.00 \$0.00 \$0.00 \$0.00 \$0.00 \$0.00 \$0.00 \$0.00 \$0.00 \$0.00 \$0.00 \$0.00 \$0.00 \$0.00 \$0.00 \$0.00 \$0.00 \$0.00 \$0.00 \$0.00 \$0.00 \$0.00 \$0.00 \$0.00 \$0.00 \$0.00 \$0.00 \$0.00 \$0.00 \$0.00 \$0.00 \$0.00 \$0.00 \$0.00 \$0.00 \$0.00 \$0.00 \$0.00 \$0.00 \$0.00 \$0.00 \$0.00 \$0.00 \$0.00 \$0.00 \$0.00 \$0.00 \$0.00 \$0.00 \$0.00 \$0.00 \$0.00 \$0.00 \$0.00 \$0.00 \$0.00 \$0.00 \$0.00 \$0.00 \$0.00 \$0.00 \$0.00 \$0.00 \$0.00 \$0.00 \$0.00 \$0.00 \$0.00 \$0.00 \$0.00 \$0.00 \$0.00 \$0.00 \$0.00 \$0.00 \$0.00 \$0.00 \$0.00 \$0.00 \$0.00 \$0.00 \$0.00 \$0.00 \$0.00 \$0.00 \$0.00 \$0.00 \$0.00 \$0.00 \$0.00 \$0.00 \$0.00 \$0.00 \$0.00 \$0.00 \$0.00 \$0.00 \$0.00 \$0.00 \$0.00 \$0.00 \$0.00 \$0.00 \$0.00 \$0.00 \$0.00 \$0.00 \$0.00 \$0.00 \$0.00 \$0.00 \$0.00 \$0.00 \$0.00 \$0.00 \$0.00 \$0.00 \$0.00 \$0.00 \$0.00 \$0.00 \$0.00 \$0.00 \$0.00 \$0.00 \$0.00 \$0.00 \$0.00 \$0.00 \$0.00 \$0.00 \$0.00 \$0.00 \$0.00 \$0.00 \$0.00 \$0.00 \$0.00 \$0.00 \$0.00 \$0.00 \$0.00 \$0.00 \$0.00 \$0.00 \$0.00 \$0.00 \$0.00 \$0.00 \$0.00 \$0.00 \$0.00 \$0.00 \$0.00 \$0.00 \$0.00 \$0.00 \$0.00 \$0.00 \$0.00 \$0.00 \$0.00 \$0.00 \$0.00 \$0.00 \$0.00 \$0.00 \$0.00 \$0.00 \$0.00 \$0.00 \$0.00 \$0.00 \$0.00 \$0.00 \$0.00 \$0.00 \$0.00 \$0.00 \$0.00 \$0.00 \$0.00 \$0.00 \$0.00 \$0.00 \$0.00 \$0.00 \$0.00 \$0.00 \$0.00 \$0.00 \$0.00 \$0.00 \$0.00 \$0.00 \$0.00 \$0.00 \$0.00 \$0.00 \$0.00 \$0.00 \$0.00 \$0.00 \$0.00 \$0.00 \$0.00 \$0.00 \$0.00 \$0.00 \$0.00 \$0.00 \$0.00 \$0.00 \$0.00 \$0.00 \$0.00 \$0.00 \$0.00 \$0.00 \$0.00 \$0.00 \$0.00 \$0.00 \$0.00 \$0.00 \$0.00 \$0.00 \$0.00 \$0.00 \$0.00 \$0.00 \$0.00 \$0.00 \$0.00 \$0.00 \$0.00 \$0.00 \$0.00 \$0.00 \$0.00 \$0.00 \$0.00 \$0.00 \$0.00 \$0.00 \$0.00 \$0.00 \$0.00 \$0.00 \$0.00 \$0.00 \$0.00 \$0.00 \$0.00 \$0.00 \$0.00 \$0.00 \$0.00 \$0.00 \$0.00 \$0.00 \$0.00 \$0.00 \$0.00 \$0.00 \$0.00 \$0.00 \$0.00 \$0.00 \$0.00 \$0.00 \$0.00 \$0.00 \$0.00 \$0.00 \$0.00 \$0.00 \$0.00 \$0.00 \$0.00 \$0.00 \$0.00 \$0.00 \$0.00 \$0.00 \$0.00 \$0.00 \$0.00 \$0.00 \$0.00 \$0.00 \$0.00 \$0.0	Construction CN-1300	03-Jun-1		85.57%		\$850,301,062.04	\$727,599,279.29	\$735,065,802.00	0.99	0.86
30-Jul-21 14-Jul-23 0% \$0.00 \$0.00 \$0.00 \$0.00	Unallocated Contingency	26-Aug-		%0	\$6,882,669.00	\$9,519,456.49	\$0.00	\$0:00	80	000
	Project Management	30-Jul-2		%0	\$0.00	\$0.00	\$0.00	\$0:00	80	000

#### **Earned Value Analysis and Definitions**

**SPI** is a measure of schedule efficiency on a project. It is the ratio of earned value (EV) to planned value (PV). A SPI equal to or greater than one indicates more work was completed than planned and a value of less than one indicates less work was completed than planned. A value of less than 0.9 is unfavorable.

**CPI** is a measure of cost efficiency on a project. It is the ratio of earned value (EV) to actual cost value (AC). A CPI equal to or greater than one indicates a cost under run and a value of less than one indicates a cost overrun. A value of less than 0.9 is unfavorable.

Cost Element Group	Planned Value (Primavera)	Earned Value (Primavera)	Actual Cost (SFMTA Cost Accounting (SAP)
Prelim. Engineering	Expenditure Plan Level of Effort (LOE)	Equals to Planned Value (LOE)	Time Keeping; Vendor Accruals and Invoices
Final Design	Expenditure Plan Level of Effort (LOE)	Equals to Planned Value (LOE)	Time Keeping; Vendor Accruals and Invoices
Procurement	Planned Delivery Date	Actual Delivery Date	Time Keeping; Vendor Accruals and Invoices
Real Estate	Expenditure Plan Level of Effort (LOE)	Equals to Planned Value (LOE)	Time Keeping; Vendor/ Material Accruals and Invoices
Construction	Schedule of Work	% Complete* x Budget at Completion (BAC)	Vendor Accruals and Invoices
Sub-Total	Performance Measurement Baseline (PMB)	Total Earned Value	Total Actual Cost
Below the Line	+ Contingency		
Total	Approved Budget		

The following earning rules are established for each of the phase:

#### 6. FUNDING SUMMARY

The Funding Available Table below shows the total awarded funds to date vs. the total committed funds from the Project's funding sources.

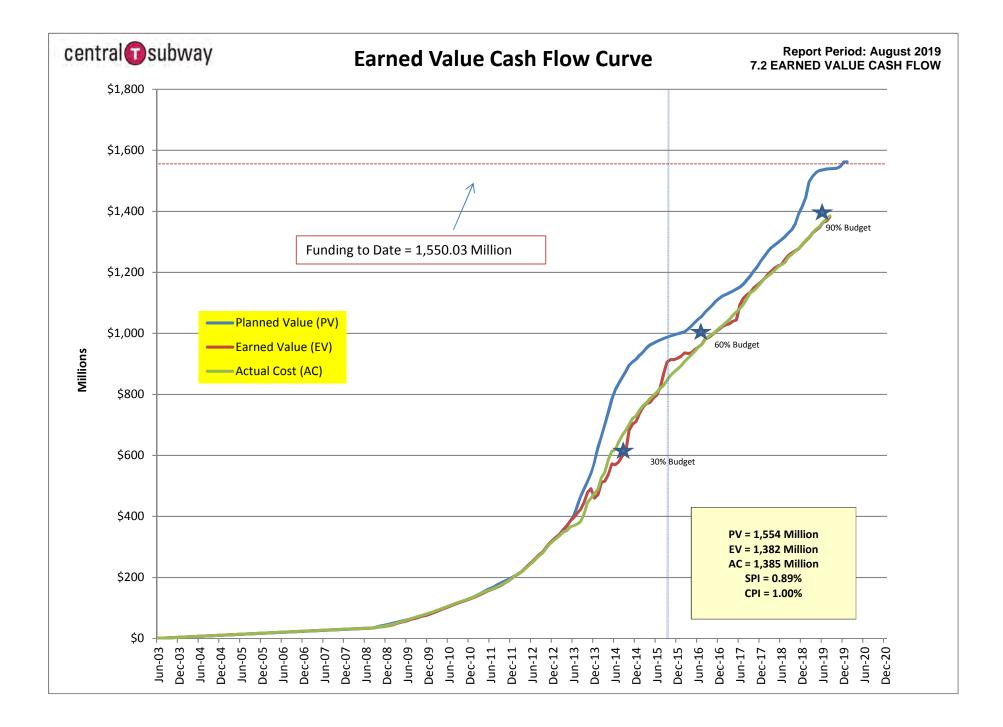
Funding Avail	able Table	
	Fun	ding
	Committed Funding Sources	Total Awarded Funds to Date
Federal		
Sect. 5309-NS	\$942,200	\$942,200
Sect. 5307-OBAG	\$15,980	\$15,980
CMAQ	\$41,025	\$41,025
Federal Subtotal	\$999,205	\$999,205
State		
TCRP	\$14,000	\$14,000
State RIP	\$12,498	\$12,498
Prop. 1B (I-Bond) PTIMSE	\$308,601	\$307,792
Prop. 1A (HSR-Bond)	\$61,308	\$61,308
State Subtotal	\$396,407	\$395,598
Local		
LCTOP	\$4,000	\$0
Operating	\$4,970	\$0
MTA	\$0	\$475
Prop. B Pop Baseline	\$26,985	\$16,055
Prop. K	\$143,542	\$138,692
TSF Transit	\$3,191	\$0
Local Subtotal	\$182,688	\$155,222
CPT 544 Total	\$1,578,300	\$1,550,025

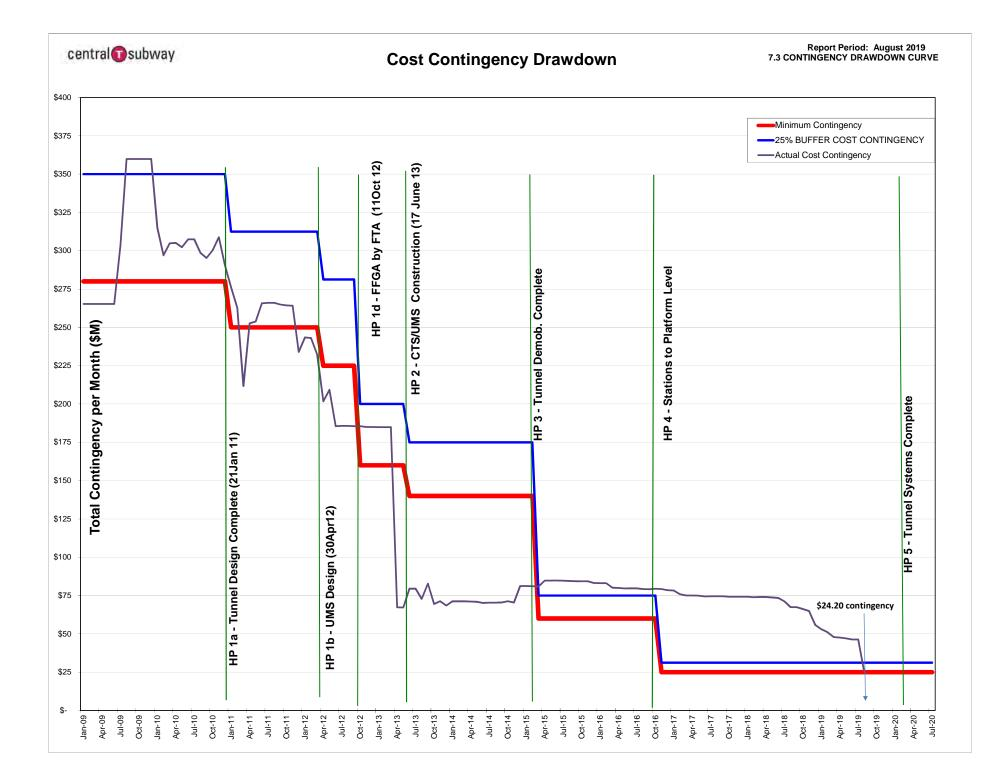
#### 7. LIST OF COST REPORTS

- 7.1 Program Project Budget
- 7.2 Earned Value Cash Flow
- 7.3 Contingency Drawdown Curve
- 7.4 Summary Contingency Management Trend Report
- 7.5 Detail Contingency Usage Report
- 7.6 Budget Revisions: Report sorted by Construction Packages & Soft Costs
- 7.7 Project Budget & Expenditure Report: Sorted by SCC Summary
- 7.8 Budget & Expenditure Report: Sorted by SCC Details
- 7.9 Detail Monthly Expenditure Report: grouped by Project Phase
- 7.10 Cost Report Notes

## central <br/> subway

	Project	Name	Amount	РМ	Funding Source	Reporting	Cost Repor Notes
1	CPT544	Central Subway Project	\$1,578,300,000	J. Funghi	62% Fed, 30% State, 8% Local	yes	1
		Total:	\$1,578,300,000				
. R	elated SF	MTA Capital Improvement Projects					
	Project	Name	Amount	PM	Funding Source	Reporting	
2	CPT690	TBM Retrieval Shaft Relocation	\$9,700,000	Funghi/Magary	MTA Operating Funds	no	2
3	CPT718	Chinatown Metro Plaza	\$6,980,000	J. Funghi	Transbay Redevelopment	no	3
4	CPT665	Central Subway Project - Goodwill	\$2,367,750	K. Magary	I-Bond Interest	no	4
5	CPT705	MOH - Broadway/Sansome	\$8,000,000	K. Magary	MTA Operating Funds	no	5
		Total:	\$27,047,750				
. c	entral Su	bway Project - Project Offset Credits From	Amount	Index	Notes	Reporting	
		From				Reporting	
1	2009-2016	From Utility Co Form B Reimbursement	\$12,227,954		Construction contracts	yes	6
1 2	2009-2016 2017-2019	From Utility Co Form B Reimbursement PG&E - Power Feed Reimbursement	\$12,227,954 \$7,624,540		Construction contracts Not yet bill PG&E	yes yes	7
1 2 3	2009-2016 2017-2019 6/26/2013	From Utility Co Form B Reimbursement PG&E - Power Feed Reimbursement B BART Elevator	\$12,227,954 \$7,624,540 \$90,000	  68CPT544135B	Construction contracts Not yet bill PG&E Not yet rec'd BART Funds	yes yes yes	7 8
1 2 3 4	2009-2016 2017-2019 6/26/2013 11/6/2013	From Utility Co Form B Reimbursement PG&E - Power Feed Reimbursement B BART Elevator Tutor Perini - CAD Files	\$12,227,954 \$7,624,540 \$90,000 \$2,500	  68CPT544135B 68CPT5441236	Construction contracts Not yet bill PG&E Not yet rec'd BART Funds Deposit to Design Index	yes yes yes yes	7 8 9
1 2 3 4 5	2009-2016 2017-2019 6/26/2013 11/6/2013 1/27/2014	From Utility Co Form B Reimbursement PG&E - Power Feed Reimbursement B BART Elevator Tutor Perini - CAD Files SFPUC - Sewer Main	\$12,227,954 \$7,624,540 \$90,000 \$2,500 \$2,925,296	 68CPT544135B 68CPT5441236 68W251	Construction contracts Not yet bill PG&E Not yet rec'd BART Funds Deposit to Design Index Certified in Contract 1300	yes yes yes yes yes	7 8 9 10
1 2 3 4 5	2009-2016 2017-2019 6/26/2013 11/6/2013 1/27/2014 8/27/2014	From Utility Co Form B Reimbursement PG&E - Power Feed Reimbursement BART Elevator Tutor Perini - CAD Files SFPUC - Sewer Main SFMTA Traffic Effectiveness Project funded	\$12,227,954 \$7,624,540 \$90,000 \$2,500 \$2,925,296 \$694,651	 68CPT544135B 68CPT5441236 68W251 68W324/686D42	Construction contracts Not yet bill PG&E Not yet rec'd BART Funds Deposit to Design Index Certified in Contract 1300 Contract 1252 CMod #40	yes yes yes yes yes yes	7 8 9 10 11
1 2 3 4 5 5 7	2009-2016 2017-2019 6/26/2013 11/6/2013 1/27/2014 8/27/2014 9/27/2014	From Utility Co Form B Reimbursement PG&E - Power Feed Reimbursement BART Elevator Tutor Perini - CAD Files SFPUC - Sewer Main SFMTA Traffic Effectiveness Project funded SFPUC - 24" Water Main	\$12,227,954 \$7,624,540 \$90,000 \$2,500 \$2,925,296 \$694,651 \$328,860	 68CPT544135B 68CPT5441236 68W251 68W324/686D42 68CPT544135A	Construction contracts Not yet bill PG&E Not yet rec'd BART Funds Deposit to Design Index Certified in Contract 1300 Contract 1252 CMod #40 Contract 1252 CMod #41	yes yes yes yes yes yes yes	7 8 9 10 11 12
1	2009-2016 2017-2019 6/26/2013 11/6/2013 1/27/2014 8/27/2014 9/27/2014 2/15/2015	From Utility Co Form B Reimbursement PG&E - Power Feed Reimbursement BART Elevator Tutor Perini - CAD Files SFPUC - Sewer Main SFPUC - Sewer Main SFPUC - 24" Water Main Chinatown Plaza Construction Estimate SFPUC - 24" Water Main Additional Work	\$12,227,954 \$7,624,540 \$90,000 \$2,500 \$2,925,296 \$694,651	 68CPT544135B 68CPT5441236 68W251 68W324/686D42	Construction contracts Not yet bill PG&E Not yet rec'd BART Funds Deposit to Design Index Certified in Contract 1300 Contract 1252 CMod #40	yes yes yes yes yes yes	7 8 9 10 11
1 2 3 5 5 7 3 9	2009-2016 2017-2019 6/26/2013 11/6/2013 1/27/2014 8/27/2014 9/27/2014 2/15/2015 3/27/2015	From Utility Co Form B Reimbursement PG&E - Power Feed Reimbursement BART Elevator Tutor Perini - CAD Files SFPUC - Sewer Main SFMTA Traffic Effectiveness Project funded SFPUC - 24" Water Main Chinatown Plaza Construction Estimate	\$12,227,954 \$7,624,540 \$90,000 \$2,500 \$2,925,296 \$694,651 \$328,860 \$75,000	 68CPT544135B 68CPT5441236 68W251 68W324/686D42 68CPT544135A 68CPT7181341	Construction contracts Not yet bill PG&E Not yet rec'd BART Funds Deposit to Design Index Certified in Contract 1300 Contract 1252 CMod #40 Contract 1252 CMod #41 Contract 1300 CMod #6	yes yes yes yes yes yes yes yes	7 8 9 10 11 12 13
1 2 3 4 5 5 7 8	2009-2016 2017-2019 6/26/2013 11/6/2013 1/27/2014 8/27/2014 9/27/2014 2/15/2015 3/27/2015 3/15/2016	From Utility Co Form B Reimbursement PG&E - Power Feed Reimbursement BART Elevator Tutor Perini - CAD Files SFPUC - Sewer Main SFMTA Traffic Effectiveness Project funded SFPUC - 24" Water Main Chinatown Plaza Construction Estimate SFPUC - 24" Water Main Additional Work Support for North Beach Restoration, OCS and	\$12,227,954 \$7,624,540 \$90,000 \$2,500 \$2,925,296 \$694,651 \$328,860 \$75,000 \$112,102	 68CPT544135B 68CPT5441236 68W251 68W324/686D42 68CPT544135A 68CPT544135A 68CPT7181341 68W409	Construction contracts Not yet bill PG&E Not yet rec'd BART Funds Deposit to Design Index Certified in Contract 1300 Contract 1252 CMod #40 Contract 1252 CMod #41 Contract 1300 CMod #6 Contract 1252 CMod #48	yes yes yes yes yes yes yes yes	7 8 9 10 11 12 13 14





Connecting people, Connecting communities,

				CONTRACT COST				C	ONTINGENCY			BUDGET	VARIANCE	
	COST ELEMENT	ORIGINAL CONTRACT VALUE / September 2013 SUPPLEMENTAL BUDGET	APPROVED CHANGES	CURRENT CONTRACT VALUE [a + b]	POTENTIAL CHANGES	ESTIMATE AT COMPLETION (EAC) [C + d]	ORIGINAL CONTINGENCY / Sep 2013 SUPPLE- MENTAL CONTINGENCY (Include CN 1250 & CN1251)		REVISED AUTHORIZED CONTINGENCY (Include CN1250 & CN1251) [f + g]	REMAINING CONTINGENCY AFTER APPROVED CHANGES DEDUCTED [h - b]	REMAINING CONTINGENCY AFTER POTENTIAL CHANGES DEDUCTED [i - d]	ORIGINAL CONTRACT VALUE + REVISED AUTHORIZED CONTINGENCY [a + h]	BUDGET ESTIMATE AT COMPLETE [j-e]	Cost Report Notes
		а	b	c	d	е	f	g	h	i	j	j	k	
	50 CONSTRUCTION CONTRACT PAC			-										
1250	UTILITY RELOCATION PACKAGE #1	9,273,939	2,694,211	11,968,150		11,968,150	1,953,377	740,834	2,694,211			11,968,150		18
	Contract 1250 Department of Technology	166,756		166,756		166,756						166,756		
1251	UTILITY RELOCATION PACKAGE #2	16,832,550	3,836,531	20,669,081		20,669,081	5,367,297	(1,530,766)	3,836,531			20,669,081		19
	Contract 1251 Department of Technology	75,615		75,615		75,615						75,615		
1252 1300	GUIDEWAY TUNNEL	233,584,015	(72,762)	233,511,253	-	233,511,253	23,658,464	(23,731,226)	1 1 1 1 1 1 1 1 1 1 1 1 1 1 1 1 1 1 1	44704000	(005.04.4)	233,511,253	(1)	20
1300	STATIONS 1253 UNION SQUARE/MARKET ST STATION [UMS]	839,676,400 294,030,590	7,169,271 7,052,370	846,845,671 301,082,960	15,089,233 5,445,643	861,934,905 306,528,603	20,000,000 5,000,000	20,000,000 15,000,000	21,963,291 20,000,000	14,794,020 12,947,630	<mark>(295,214)</mark> 7,501,987	861,639,691 314,030,590	<mark>(295,214)</mark> 7,501,987	21
	1254 CHINA TOWN STATION [CTS]	247,567,810	11,599,633	259,167,443	1,486,802	260,654,246	5,000,000	5,000,000	10,000,000	(1,599,633)	(3,086,436)	257,567,810	(3.086.436)	22
	1255 YERBA BUENA/ MOSCONE STATION [YBM]	158,089,000	3,098,521	161,187,521	4,402,811	165,590,332	5,000,000	.,,.	5,000,000	1,901,479	(2,501,332)	163,089,000	(2,501,332)	
	1256 SURFACE TRACKWORK & SYSTEMS [STS]	139,989,000	(14,581,253)	125,407,747	3,753,977	129,161,724	5,000,000		(13,036,709)	1,544,544	(2,209,433)	126,952,291	(2,209,433)	
OTHER		38,239,187	23,938,659	62,177,846		62,177,846	1,160,000	1,060,000	25,098,659	1,160,000	1,160,000	63,337,846	1,160,000	23
	SCC 10 - 50 Construction Sub-total 80 SOFT COSTS PACKAGES	1,137,848,462	37,565,911	1,175,414,372	15,089,233	1,190,503,606	52,139,137	(3,461,158)	53,519,929	15,954,020	864,786	1,191,368,391	864,786	24
SCC 60-8	ROW, LAND, EXISTING		_											
60	IMPROVEMENTS	36,511,799	(4,265,478)	32,246,321		32,246,321	1,000,000	(1,000,000)	0	0	0	32,246,321	0	25
70	VEHICLES	24,108,712	(7,308,712)	16,800,000		16,800,000	2,276,941	(2,276,941)		0	0	16,800,000	0	26
80	PROFESSIONAL SERVICES	310,518,041	19,126,155	329,644,196		329,644,196	18,221,079	(16,862,657)	1,358,422	1,358,422	1,358,422	331,002,618	1,358,422	26a
	SCC 60 - 80 Construction Sub-total	371,138,552	7,551,965	378,690,517	0	378,690,517	21,498,020	(20,139,598)	1,358,422	1,358,422	1,358,422	380,048,939	1,358,422	
SCC 90	UNALLOCATED CONTINGENCY						3,845,945	7,608,606	11,454,551	6,882,669	6,882,669	6,882,669	6,882,669	27
TOTAL		1,508,987,014	45,117,876	1,554,104,889	15,089,233	1,569,194,123	77,483,102	(15,992,150)	66,332,902	24,195,111	9,105,877	1,578,299,999	9,105,876	
												Total Project Budget imate At Completion	1,578,300,000 1,569,194,123	

**1,569,194,123** 29 **9,105,876** 30 Estimate At Completion Variance

Note #17 - Adjusted Contract 1252 Guideway Tunnel contingency "column g" to reflect construction contract modifications #20, #40, #41,#48, #51 and #60 were funded by other funding sources.

Connecting people. Connecting communities.

Awarded NTE Amount Substantial Completion	\$839,676,400 6/29/2020				\$846,845,671 6/29/2020
	UMS	CTS	YBM	STS	COST REPORT NOTES
Potential Changes	5,445,643	1,486,802	4,402,811	3,753,977	31
Change Order - Pending					
CTS COR 824 Multiple Setups, Standb		692			
CTS COR 994 FACO#01,10,11 & Alw 13		13,160			
Job Readiness - CTS		(195,000)			
Job Readiness - STS				(70,000)	
Job Readiness - UMS	(195,000)				
Job Readiness - YBM			(70,000)		
STS COR #89 Extra Sewer Work				7,781	
STS COR #91 PG&E Vault Conf 16" Wtr				34,149	
STS COR 1194 Unkwn MH Incor MH				1,433	
STS COR 736 Addition Rein Handholes				2,953	
STS COR 844 4th & King Trcwrk Shtdn				0	
STS COR 846 Util Conf w/ 78" SW Crw				5,613	
STS PCC 151 LED Street Lamps				13,757	
STS PCC 326 Train Control Cab As-Bu				15,994	
STS PCC 473 ATCS Install Manual				1	
UMS COR 1056 Embed Steel Plates	222				
UMS COR 1076 Unkwn Conduits & Conc	3,571				
UMS COR 1336 Water Test at Ellis	70				
UMS COR 1397 Added Rebar for Condui	1,179				
UMS COR 1494 Wax Tap Ends N 8" WM	376				
UMS COR 1500 Unkwn Obstr w Culvrt	436				
UMS COR 1507 Existing Concrete Wall	372				
UMS COR 726 Beam 213 Stair Opening	22,099				
UMS PCC 195 Reinf. of Wall to Slab	757				
UMS PCC 247 Changes to RP-304	11,219				
UMS PCC 270 Receptacles & Circuits	37,681				
UMS PCC 282 Mezzanine N. Headwall	11,729				
UMS PCC 293 Gas Line on O'Farrell	53,559				
UMS PCC 298 Sewer at Stair 3 and 4	15,233				
UMS PCC 314 Potholing S.Laterals	4,419				
UMS PCC 327 Traffic Signals Ellis	1,118				
UMS PCC 333 Water Service Offset	2,635				
UMS PCC 334 Pothole for Sewer	1,796				

Connecting people. Connecting communities.

Awarded NTE Amount Substantial Completion	\$839,676,400 6/29/2020				\$846,845,671 6/29/202
	UMS	СТЅ	YBM	STS	COST REPORT
UMS PCC 338 Traffic Signal 17 Mast	1,824	613	T DIVI	515	NOTES
UMS PCC 356 Steel Support at Mezz.	5,662				
UMS PCC 411 Foam for Beam 95 Cavity	2,488				
UMS PCC 429 (GEN) Traffic Cabinets	5,094				
UMS PCC 93 Ellis Deck Seismic Joint	5,251				
USG COR 261 8" Wall at Grid 11B	1,737				
USG COR 652 Elev. 1 & 2 Cond. Shaft	8,232				
USG PCC 110 Term of Built Up Colus	29,033				
USG PCC 124 Irrigation Main	8,133				
USG PCC 127 Footing Elev Suvey Diff	5,044				
USG PCC 186 Bollard on Ramps	14,062				
USG PCC 190 Plaza Level Slab Detail	4,677				
YBM COR 1281 T-7 Protection	4,077		2,444		
YBM COR 1348 Added Rebar Dowels int			2,444 1,979		
YBM COR 1359 RFI #2807 F4 Light Fix			13,661		
YBM COR 1413 Multiple Existing Util			88,580		
YBM COR 1438 Provide Reinforcing in			2,611		
YBM COR 1438 Hovide Reinforcing in YBM COR 1473 Stair #1 Added Drain			414		
YBM COR 1534 Square Tubing for Bike			267		
YBM COR 1596 Surface slab pour #1 C			2,242		
YBM COR 1610 CDF backfill at surfac			11,434		
YBM COR 1620 Install Knife Valve			530		
YBM COR 825 Tunnel Seg Steel Fibers			31,699		
YBM COR 953 Added Condensate Drain			3,030		
YBM COR 972 Ex Ut Inc W Ctch Basin			1,491		
YBM PCC 162 Deluge Valve Door			3,945		
YBM PCC 209 Tract Power GRS Downsiz			(11,994)		
YBM PCC 21 Delete Instrument & Moni			(59,428)		
YBM PCC 235R1 Granite Art Panel			15,851		
YBM PCC 290 Elimination of Intercar			(12,964)		
YBM PCC 302 Delete 4th Wall of CMU			(1,229)		
YBM PCC 320 Upsized Wires & Breaker			14,659		
YBM PCC 341 Add Trench Drain MER			7,611		
YBM PCC 402 Replace Surface Slab Te			4,385		
YBM PCC 425 Aquafin Vapor Conrol Sy			14,550		

Connecting people. Connecting communities.

Awarded NTE Amount Substantial Completion	\$839,676,400 6/29/2020				\$846,845,671 6/29/2020
VPM PCC 426 Chg to Luminous Coiling	UMS	CTS	<b>YBM</b> 10,637	STS	COST REPORT NOTES
YBM PCC 436 Chg to Luminous Ceiling YBM PCC 79 Install 12in WM to Howar			303,289		
YBM PCC 91 Concourse Deck Conflict			9,940		
YBM PCC 97 Change Concourse Opening			16,338		
YBM PCC 99 Art Glass Changes			4,159		
Change Order Request (COR)			1,100		
CTS COR 1642 Suspension of Work Due		0			
CTS COR 1646 Reinforcing for Beams		0			
CTS COR 1664 DSC Excavation of #7 V		0			
CTS COR 1682 Panelboard Shop Drawin		0			
CTS COR 1685 METS Conduit & Cabling		0			
CTS COR 1704 GEN Failure of Timely		0			
CTS COR 1710 3 Added Labeling for D		0			
CTS COR 1742 DSC/Notice of Delay Ex		0			
CTS COR 1743 Stair 1 & Escalators 1		271,242			
CTS COR 1760 Flat Jack System		0			
CTS COR 1778 CTS & UMS Escalators D		276,810			
CTS COR 1781 Flooring Sealer		0			
CTS COR 1834 Elev 1 & 2 Glass Wall		0			
STS COR 1320 Accel Sewer Work				33,701	
UMS COR 1794 Added Floor Drain	10,984				
UMS COR 1831 Ground Grid Connection	0				
UMS COR 1832 Powell Elev Clarif	0				
UMS COR 1835 Structural Tube (HSS)	0				
UMS COR 1844 Stair#I Missing Detail	0				
UMS COR 1847 Exiting Drainage S Con	0				
UMS COR 1849 Mezz Lvl Sct OH MEP Co	0				
UMS COR 1851 Concourse Lvl Main Ele	0				
UMS COR 1861 Traction Power Conduit	0				
UMS COR 1875 Equip Blocking Exit Pa	0				
UMS COR 1880 Existing Sink Hole& 3	0				
UMS COR 1888 Misc & Spolty Room Lay	0				
USG COR 275 Conn. Plaza Grid B	0		0		
YBM COR 1879 Concrete Sec for E Lin			0	4	
COR 1543 Thales ATCS Sig Recom	I			1	

Connecting people. Connecting communities.

Awarded NTE Amount Substantial Completion	\$839,676,400 6/29/2020				\$846,845,671 6/29/2020
	UMS	СТЅ	YBM	STS	COST REPORT NOTES
CTS COR 1016 Locate Water Leak		2,269	1211	010	
CTS COR 1035 FHC & Phns Dsgn Cnflct		5,001			
CTS COR 1159 Change Escalator 1 & 2		242			
CTS COR 1177 NDSC Unknown Utilities		2,575			
CTS COR 1186 Unknown 1" Water Serv		8,210			
CTS COR 1253 N. Emergency Egress		2,675			
CTS COR 1419 Add Neutral Conductor		7,465			
CTS COR 1579 Under Platform Sector		0			
CTS COR 1632 Platform GFRC Wall Pan		47,531			
CTS COR 1671 Add 120VAC Circuits fo		3,319			
CTS COR 1701 Added Vapor Control		24,829			
CTS COR 1735 Design Changes to Stai		0			
CTS COR 1798 S. Egress Waterproofin		0			
CTS COR 1803 Chng Wind Load Req		0			
CTS COR 1810 Aluminum Roll Up Door		0			
CTS COR 1819 Review Sub 0061-26-00		0			
CTS COR 1823 SFMTA rev. of RFI 0170		0			
CTS COR 1828 Rev Sub 14 20 00-028 E		0			
CTS COR 1846 Sub 20 14 20 Elev 3&4		0			
CTS COR 1852 Sub 57 26 00 1 Platfor		0			
CTS COR 1854 Sub 60 26 00 EV Fan &		0			
CTS COR 1855 OH Conduit MEP Dwgs		0			
CTS COR 1858 Crosscut Cavern CC Lvl		0			
CTS COR 1862 Deluge Control Panels		0			
CTS COR 1866 Roof Hatch Walls & Lid		0			
CTS COR 1871 Duplicate SCADA Point		0			
CTS COR 200 Dr & Dr Hrdwre for GFRC		3,899			
CTS COR 299 Removal of Interim SW		9,127			
CTS COR 324 Strt to Beam Con@ G/L7		2,687			
CTS COR 408 MSX Termination		82,092			
CTS COR 437 Unanticipated Elec @ Sh		890			
CTS COR 445 3x5 w/ HDPE/PVC Inside		(12,291)			
CTS COR 526 Connection b/t Wall & D		12,501			
CTS COR 527 Connection b/t Wall/Dec		18,752			
CTS COR 582 Monitor at Agent Booth		18,185			

Connecting people. Connecting communities.

Awarded NTE Amount Substantial Completion	\$839,676,400 6/29/2020				\$846,845,671 6/29/2020
	UMS	стѕ	YBM	STS	COST REPORT NOTES
CTS COR 625 Added Cane Detc Rail		2,728			
CTS COR 626 Ad HSS & Plt @ H Beam		2,134			
CTS COR 627 Add HSS Col @ Tickt Mac		1,236			
CTS COR 628 Add Beams and Embeds		4,143			
CTS COR 659 Add Grts at Sta Ag glas		1,052			
CTS COR 679 GI Cutos & Add Sp hds		11,725			
CTS COR 681 Crss Cut Cvrn SEM Excvn		30,001			
CTS COR 686 Es & GIs Enc SIf Clning		3,358			
CTS COR 917 Spriklr Hnging Method		25,001			
CTS COR 923 Esc Equp Room Size		0			
CTS Delete PGE Work at Vault 732		(17,518)			
CTS PCC 001 Delete DB on Stockton		(42,009)			
CTS PCC 169 JT Config Change		10,748			
CTS PCC 207 SEM Sequencing Changes		0			
CTS PCC 262 Cavern Wall Artwork		9,000			
CTS PCC 316 PSG 500 to 750 MCM		37,471			
CTS PCC 332 Add Lighting Artwork		34,124			
CTS PCC 347 PGE Permanent Elect		10,016			
CTS PCC 348 Omission of Metal Ring		112,141			
CTS PCC 349 Platform Column C1 Size		1,061			
CTS PCC 350 Escalator Raceways Mach		10,235			
CTS PCC 351 Trap primers for floor		36,340			
CTS PCC 352 Downspout Requirement		411			
CTS PCC 353 Elevators 1 & 2 Machine		0			
CTS PCC 355 FHC and Area of Refuge		7,250			
CTS PCC 364 Changes to Data Outlets		10,452			
CTS PCC 365 Headhouse Beam 240 Rein		(1)			
CTS PCC 378 Crosscut Tunnel Final L		(8,183)			
CTS PCC 380 Add Fire Hose Valves		10,170			
CTS PCC 383 Heating Refrigerating		121,909			
CTS PCC 388 Stair #5 Clear Width Di		2,724			
CTS PCC 404 Escalator & Stair Glass		500			
CTS PCC 409 Additional ATCS Conduit		20,438			
CTS PCC 412 Add a conduit for the N		(660)			
CTS PCC 415 Additional Reinforcemen	I	750			

Connecting people. Connecting communities.

Awarded NTE Amount Substantial Completion	\$839,676,400 6/29/2020				\$846,845,671 6/29/2020
	UMS	CTS	YBM	STS	COST REPORT NOTES
CTS PCC 416 Fiber Optic Conduit		7,561		010	NOTED
CTS PCC 433 Beam Reinforcement at I		10,185			
CTS PCC 438 Additional Reinforcemen		250			
CTS PCC 445 DSC Excavation of #7 PG		10,000			
CTS PCC 448 Booth Storage Cabinet		12,764			
CTS PCC 463 Relocation of Sump at E		34,673			
CTS PCC 476 Plaza Level Power Recep		9,034			
CTS PCC 492 Upper & Lower Mez Surev		1,689			
CTS PCC 493 CMU Walls		0			
CTS PCC 497 Tie in AT&T Conduit to		3,507			
CTS PCC 500 Existing Sewer Manhole		5,000			
CTS PCC 503 Concourse Level Column		12,133			
CTS PCC 506 Added Drain Pipe		251			
CTS PCC 507 Provide Core Drill & Co		0			
CTS PCC 513 Couplers at Elevator#4		3,031			
CTS PCC 517 Electrical Equipment Pa		10,000			
CTS PCC 523 Elev 1&2 Glass Wall Sup		0			
CTS PCC 524 EV Equipment Pad		7,982			
CTS PCC 526 Extnd HH Waterproofing		0			
CTS PCC 530 Equip Reloc Traction Pw		0			
CTS PCC 532 Reinforced Stairs 1-2-3		0			
CTS PCC 98 Slurry Wall Wr Proofing		0			
CTS PCC#25 Stairs 5, 6, 7 Mods		13,981			
CTS PCC258 Start PCN before Com PCS		0			
CTS-COR#201 Swr Line & Station Roof		18,831			
CTS-Delete Tree Planting		(1,984)			
CTS-PCC40 Plaza Surface Slab Pntrtn		2,439			
GEN PCC 183 Electric Power Elevator		,	15,787		
GEN PCC 189 Anti-Graffiti Film			543,733		
GEN PCC 33 End Platform Gate Revisi			28,702		
PCC 432 Station Agent Booth Slab Op		706	, -		
STS - PCC#28 Portal Dowels				(877)	
STS COR #88 Modify CBs and Culverts				2,198	
STS COR #92 PG&E Vault Conf 12 AWSS				28,780	
STS COR 090 Subsurface Obstrc				10,226	

Connecting people. Connecting communities.

Awarded NTE Amount Substantial Completion	\$839,676,400 6/29/2020				\$846,845,671 6/29/2020
	UMS	CTS	YBM	STS	COST REPORT NOTES
STS COR 093 12" Water Conf 12" Tee	01013	013	I DIVI	0	NOTES
STS COR 094 Unknown DB Conf 12" Wtr				0	
STS COR 1009 AWSS Lat Conflict				93,180	
STS COR 101 Cleaning for non-78" SW				29,453	
STS COR 1017 Increase Neoprn Pad le				1,118	
STS COR 1022 2" Traffic Sgnl Condui				714	
STS COR 1034 E live DT/MRY Ductbank				19,521	
STS COR 1045 78" Conc Cap Repair				9,691	
STS COR 1072 Raised Prtl Walkway				3,138	
STS COR 1075 U Wall Section Slab				2,001	
STS COR 1091 Conc Footing & PVC				776	
STS COR 1097 21" Sewer Bulkhead				6,669	
STS COR 1099 Cnflct with 24" casing				17,394	
STS COR 1100 E Swr Cnflt w/ 18" HDP				24,088	
STS COR 1104 Unkwn Aluminum Pipe				987	
STS COR 1116 Live Ductbank in Cnflt				7,500	
STS COR 1119 48" Corrg Pipe Cnflc				8,268	
STS COR 1140 Pothole 12" AWSS				2,011	
STS COR 1147 Utility Conflict				10,892	
STS COR 1150 Unkwn 18" Stl Line				1,158	
STS COR 1165 DSC - Unknown void				2,004	
STS COR 1172 DSC Utilities Conflict				8,699	
STS COR 1178 Extra Shoring - 36" FM				1,465	
STS COR 1179 Exst Pipes FM				885	
STS COR 1180 Unkwn Conc 10" FM				2,500	
STS COR 1187 Add Pothole WD POC				8,257	
STS COR 1189 Unkwn 12" AWSS Offset				2,662	
STS COR 1201 Unkwn Stl Conduits				12,500	
STS COR 1202 Acceleration 36" FM				86,018	
STS COR 1203 GSUC Delay Backfill				5,534	
STS COR 1212 Reloc Exst 10" SSFM				5,386	
STS COR 1214 Add WD POC Excav				4,643	
STS COR 1216 Traffic Signal Support				1,121	
STS COR 1217 Slurry Backfill Fiber				1,745	
STS COR 1219 MRY DB Confl w 36 FM	1			25,001	

Connecting people. Connecting communities.

Awarded NTE Amount Substantial Completion	\$839,676,400 6/29/2020				\$846,845,671 6/29/2020
		070	VDM	070	COST REPORT
STS COR 1233 Ext RR Ties Confl Sewe	UMS	CTS	YBM	<b>STS</b> 440	NOTES
STS COR 1233 EXLAR Ties Confli Sewe					
STS COR 1241 Unkin PVC Conduits STS COR 1251 Shal Utl Trak Slab				3,473	
STS COR 1251 Sharon Trak Slad				65,000	
STS COR 1261 Acceleration 36 FM				3,329	
STS COR 1262 12 WD Blowout STS COR 1266 Shallow Fiber DB				10,039	
				3,266 3,501	
STS COR 1268 FH Install NE 4th Brya				11,648	
STS COR 1271 Addl Parking Strip				932	
STS COR 1275 Golden State Repair STS COR 1276 Install Culvert 4th Br				932 (3,527)	
STS COR 1278 Install Curvent 4th Br				(3,527) 25,000	
STS COR 1278 MRT Vault Cables					
STS COR 1285 Unkn Utl Confl TD				3,020 375	
STS COR 1285 Unkn DB Confl TD				375	
STS COR 1288 Unkn DB Confl TD				1,817	
STS COR 1288 UNIT DB COM TD STS COR 1290 Traf Sig Box Confl				10,000	
STS COR 1290 That Sig Box Conflict				83,014	
STS COR 1295 CFORSE Connict STS COR 1296 PVC DB Sewer Conflict				3,170	
STS COR 1290 PVC DB Sewer Connict STS COR 1307 Dmg MH Confl Sewer				65,741	
STS COR 1307 Brick Sewer Conflict				20,532	
STS COR 1310 Concrete Kicker				1,237	
STS COR 1314 Unkn Stl CI Conflict				7,129	
STS COR 1319 48" Sewer MH Confl				3,168	
STS COR 1323 Utl Confl AWSS FH				14,282	
STS COR 1325 Tide Flex Confl DB				2,968	
STS COR 1328 Invest Swr Lateral				1,629	
STS COR 1331 Brick Wall Conflict				1,454	
STS COR 1333 Changes to Marquee				1,748	
STS COR 1351 Tele Volt Power				0	
STS COR 1364 Culvert Confl Trk Drn				1,001	
STS COR 1372 Conc Blkt AWSS Confl				1,432	
STS COR 1381 Poly Drain Confl MRY				558	
STS COR 1393 AWSS Restraint Req				5,001	
STS COR 1402 Subsurface Slab				732	
STS COR 1434 Unknown Duct Bank Conf				398	
	I			000	

Connecting people. Connecting communities.

Awarded NTE Amount Substantial Completion	\$839,676,400 6/29/2020				\$846,845,671 6/29/2020
	UMS	CTS	YBM	STS	COST REPORT NOTES
STS COR 1445 Unkwn Fiber Pave Reno		010		6,000	NOTES
STS COR 1446 PGE Vault Pave Reno				(1)	
STS COR 1492 Pave Reno 4th Brannan				1	
STS COR 1497 Pave Reno SW 4th Brann				1	
STS COR 1510 Sta Canopy Column Slee				2,501	
STS COR 1544 ATCS Sgnl Recmmndtion				1	
STS COR 1545 ATCS Signal Recommenda				1	
STS COR 1562 Curved Unistruts				1	
STS COR 1593 ATT MH 4th Brannan				4,001	
STS COR 1615 Public Safety Comms				1	
STS COR 1622 Exist Pull Box Ramp				501	
STS COR 1634 Sewer Confl Light Pole				1,000	
STS COR 164 DSC 8" AWSS Lat Conf 78				2,039	
STS COR 1689 Sump Pit Cover Redesig				1,001	
STS COR 1694 Plinth Confl w CB Scup				1	
STS COR 1700 Reject O&M Submittals				1	
STS COR 1709 SFFD Phones				25,001	
STS COR 1712 In-Service Drawings				20,001	
STS COR 1720 Walkway Tunnel Inserts				8,500	
STS COR 1739 Delete (4) gas line ca				(1)	
STS COR 1759 Platform IvI High OH &				1	
STS COR 1765 Add'l Electrical Labo				1	
STS COR 1782 ALL Access Cntrl & Int				0	
STS COR 1792 Damaged MH 1892 Mod to				0	
STS COR 1804 Structural Support Det				0	
STS COR 1816 Trackway Info for PAV				0	
STS COR 1870 PA Zones for PAV Softw				0	
STS COR 1873 PAV Headend Train Mvmt				0	
STS COR 1874 PAV Headend Train Mvmt				0	
STS COR 1876 OCC Facility Sys Cutov				0	
STS COR 211 SW conf AWSS 4th/Freelo				2,281	
STS COR 220 DSC Relocate MRY DB&VIt				0	
STS COR 297 TC for Track Work at 4t				90,150	
STS COR 367 DSC Conf w/ CP and FM				20,392	
STS COR 371 Conflicts w/ 12" AWSS				12,682	

Connecting people. Connecting communities.

Awarded NTE Amount Substantial Completion	\$839,676,400 6/29/2020				\$846,845,671 6/29/2020
	UMS	CTS	YBM	STS	COST REPORT NOTES
STS COR 392 Util at 4th-Town SW MH		013	I DIVI	6,623	NUTES
STS COR 401 AWSS Layout 4th/King				107,063	
STS COR 401 AWSS Layout 407/Ming STS COR 404 Contam Soil in MRY DB				4,681	
STS COR 404 Contain Son in Mich DB				200,760	
STS COR 416 Conc DB/wall/lines conf				40,892	
STS COR 447 Added Exc for SFWD POC				14,712	
STS COR 447 Added Exc for SFWD FOC STS COR 454 Addtl Conflicts w/ 8" W				101,775	
STS COR 454 Addit Conflicts w/ 8" WD Line				5,000	
STS COR 455 Conflicts w/ 8 WD Line STS COR 456 Conflicts w/ MRY Poles					
				10,000 551	
STS COR 475 Removal of Fiber Optic				26,087	
STS COR 484 New WD & AWSS Alignment					
STS COR 488 Tunnel Track Alignment				25,001	
STS COR 500 Tunnel Monuments				1,613	
STS COR 518 Wayside Signals				(1)	
STS COR 530 Tunnel Track Machine				10,032	
STS COR 533 Conc wall confl util				19,140	
STS COR 536 Util in Conf w 36" FM				33,144	
STS COR 559 Temporary Trolley Pole				2,945	
STS COR 567 Loct of Plinth Breaks				5,000	
STS COR 584 Debris confl w/ culvert				3,138	
STS COR 604 Duct Bank in conf. w se				(6,940)	
STS COR 609 Damaged MRY Conduit				10,896	
STS COR 615 Sump Pump Pit Cover				532	
STS COR 621 Additional WD Exc. per				13,147	
STS COR 623 Unkn Con Structure				1,483	
STS COR 632 Omit Unist & add Anr Bt				1,090	
STS COR 633 Ligting Arrrests Signal				(1)	
STS COR 641 SW delay due to conf ut				5,013	
STS COR 644 Wod Pier Cnf w AWSS				6,629	
STS COR 657 Tunnel Ca Bsn Dsn Chang				1,750	
STS COR 666 Ukn Con Vlt/con N36"				5,059	
STS COR 675 Dct bnk & 3" Gas Line				8,785	
STS COR 682 Shtdown #1 Rail Mods				4,716	
STS COR 683 Gas Ln & unkn Duct Bank				10,196	
STS COR 694 Tr Rts in con/car pipes				411	

Connecting people. Connecting communities.

Awarded NTE Amount Substantial Completion	\$839,676,400 6/29/2020				\$846,845,671 6/29/2020
					COST REPORT
	UMS	CTS	YBM	STS	NOTES
STS COR 699 Dct Bnk in Cnf w 36"FM				11,909	
STS COR 702 Brk Cs Bsn cnct w N Cuv				691	
STS COR 703 Tunl Wakway Expn jnts				193	
STS COR 737 Dct Bnk infc w AT&T Rem				1,228	
STS COR 751 Db in coflct 36" FM& MH				37,575	
STS COR 755 AWSS Material Delay				10,491	
STS COR 787 AT&T Dct Bnk InCw N 36"				17,500	
STS COR 788 Add Basin & Culvert				14,422	
STS COR 796 Woodn Piers Woodn Beams				5,001	
STS COR 807 Tunnel Invret Slab				6,599	
STS COR 813 Permissive Signal				5,001	
STS COR 826 DSC Swr Cap & I Beams				7,500	
STS COR 834 Thales ATCS TC Pwr Dist				(1)	
STS COR 849 brk Pen incof w 78" Swr				243	
STS COR 852 Caltrans Encrocmnt Prmt				(1)	
STS COR 865 Sd Swr Mnhl & 15" Sw Ln				7,501	
STS COR 873 Ex L3 DcBnk Incn Pv Ren				6,048	
STS COR 874 Inter Loc of MRY Dc Bk				10,000	
STS COR 890 Ex Pll Box Incon Crb Rm				1,501	
STS COR 893 Abnd Wtr Ser @St 175+21				341	
STS COR 909 PGE Gas Interruption				29,350	
STS COR 911 E SW Conf w 48" SW				4,816	
STS COR 920 Hoist Beam Supports CP5				(966)	
STS COR 926 E TS conduits conf w pa				5,000	
STS COR 927 E Gas Conf w N CB				1,500	
STS COR 929 MH Conf w SW Grout				7,149	
STS COR 930 SW Cracks Conf w Grout				2,500	
STS COR 931 Tree Removal				1,499	
STS COR 934 Revised Curb/Gutter				250	
STS COR 942 Radio Sys Prelim Design				1	
STS COR 945 Confl Sewer Bulkheads				2,501	
STS COR 954 Culvert Field Investiga				10,053	
STS COR 958 Trk Pave Change				(50,951)	
STS COR 962 4th/King Incomp Hrdwr				17,224	
STS COR 965 DB conf w 8" WL and Sle				51,447	

Connecting people. Connecting communities.

Awarded NTE Amount Substantial Completion	\$839,676,400 6/29/2020				\$846,845,671 6/29/2020
	UMS	CTS	YBM	STS	COST REPORT NOTES
STS COR 970 16" WL Installation	01013	013		38,111	NOTES
STS COR 974 Fldng frm Brkn Wtr Mn				9,305	
STS COR 976 Ex Unkwn Mnhl & Dct Bnk				12,881	
STS COR 979 (N) CB in Conf w/ (E) V				1,820	
STS COR 98 DSC MRY MH Conf w N CB				94,983	
STS COR 995 E 3" Asbs Conduit Cnflt				498	
STS COR 996 Prtl WI Cnflct w/ slab				2,053	
STS COR 999 E 18" Steel Pipe Confli				0	
STS Existing Fuel & Transite in MRY				7,051	
STS PCC 052 Deletion of ARS Pt II				(93,893)	
STS PCC 063 Del ATT/TSIC/PGE on 4th				(18,248)	
STS PCC 084 Removal of ATT DB & Vau				84,087	
STS PCC 095 Frame/Grate Change				(249)	
STS PCC 096 4th Street SW Slip Lini				414,478	
STS PCC 114 Stdpipe & Cond @ Portal				193,362	
STS PCC 117 PDS Signs Moun Brackt				25,017	
STS PCC 121 PG&E Pnts Streetlightig				141,319	
STS PCC 161 Delete Plat ESPBs				0	
STS PCC 206 Replace CCTV equipment				(157,632)	
STS PCC 223 4th and King Advnc Wrk				16,366	
STS PCC 224 Addn'l Water Line Work				131,327	
STS PCC 226 Axle Counter Boxes				69,296	
STS PCC 227 Paving for Temp Roadway				39,010	
STS PCC 232 WL at Welsh St				18,045	
STS PCC 236 Pavement Survey				1,146	
STS PCC 239 Excavate Duct Bank				28,240	
STS PCC 244 PDS Signs				(22,538)	
STS PCC 249 Add Water Line on 4th				26,876	
STS PCC 255 Sidewalk Restoration				20,645	
STS PCC 265 Phone Encl Blue Light				31,693	
STS PCC 278 Rev Track Crub Drain				153,848	
STS PCC 279 WD Work S 4th Brannan				42,020	
STS PCC 283 Power Dist Single Line				12,085	
STS PCC 311 Vetag Infrastructure				26,315	
STS PCC 313 Pave Reno Weekend				185,419	

Connecting people. Connecting communities.

Awarded NTE Amount Substantial Completion	\$839,676,400 6/29/2020				\$846,845,671 6/29/2020
	UMS	CTS	YBM	STS	COST REPORT NOTES
STS PCC 319 4th Bran Pave Reno Wknd		010		48,021	NOTED
STS PCC 331 Marguee Pole Changes				4,504	
STS PCC 359 4th Bryant Pave Wkend				0	
STS PCC 376R1 FiberPanels/Cabling				0	
STS PCC 377 Traffic Signal Change				0	
STS PCC 396 Additional Tunnel Light				214,800	
STS PCC 403 Curb Ramp Sidewalk Chan				26,468	
STS PCC 422 ATCS Switch Machine				0	
STS PCC 424 ATCS Conduits at CTS				15,000	
STS PCC 426 TCR Layout at CTS				0	
STS PCC 440 TCR Layout at UMS				0	
STS PCC 441 TCR Layout at YBM				0	
STS PCC 442R1 ATCS Wayside Equip Sta				0	
STS PCC 452 Invert Drain Pipe CTS				2,797	
STS PCC 475 Portal Intrusion Device				0	
STS PCC 527 Traffic Barrier Wall				0	
STS Track Switch Machine Change				73,769	
STS-FACO #48 Work Related St Lght				1,026	
UMS - DCW and Hose Bibbs	0			,	
UMS COR 102 Cap on 12 inch Water	26,281				
UMS COR 1074 Traffic Signal Footing	(5,052)				
UMS COR 1102 New 8" WD Tie-In	46,961				
UMS COR 1167 South Headwall Repair	32,501				
UMS COR 1190 Mtr Pedestal at Mrkt S	5,001				
UMS COR 1229 Granite Base Footing	1,001				
UMS COR 1299 E PG&E Vault at Ellis	15,587				
UMS COR 1301 Wtrprfing under 71 Ell	25,000				
UMS COR 1335 Scaffold @ NW Crnr Ell	2,500				
UMS COR 1353 Unknwn WD at Ellis	232				
UMS COR 1356 Unknwn Void at Ellis	523				
UMS COR 1366 Broken WD at Macy's	1,501				
UMS COR 1416 Brkrm Domestic Water	2,501				
UMS COR 1460 Removal of CB on UD302	401				
UMS COR 1479 Incorr Sewer Laterals	2,501				
UMS COR 1530 E Brick at Stairs 3&4	1,731				

Connecting people. Connecting communities.

Awarded NTE Amount Substantial Completion	\$839,676,400 6/29/2020				\$846,845,671 6/29/2020
	UMS	CTS	YBM	STS	COST REPORT NOTES
UMS COR 1629 Wind Load Requirements	22,501	010		010	NOTED
UMS COR 1645 Unkwn Steel Beam	251				
UMS COR 1657 Elev 3 & 4 Delay	5,001				
UMS COR 1672 Missing Branch Selecto	0				
UMS COR 1677 Damper Opening Curb	2,501				
UMS COR 1678 Elv 3 Emergency Door	(2,501)				
UMS COR 1684 Incompatible Door	501				
UMS COR 1705 Review of MEP Cordnatn	1,001				
UMS COR 1711 RFI Response Conflict	2,501				
UMS COR 1753 Stair Framing Conflict	0				
UMS COR 1761 Glass Roof Walk Sample	20,001				
UMS COR 1790 Asssit SFFD w Repair W	363				
UMS COR 1799 RFI 3862 Defective Con	0				
UMS COR 1800 Omitted Sply Fan & Fir	0				
UMS COR 307 Elevator Site Hazmat	8,581				
UMS COR 391 AT&T Duct Bank Conflict	2,728				
UMS COR 403 Waterproofing at BART	31,643				
UMS COR 492 Jet Grout at N.Headwall	25,001				
UMS COR 493 Steel Shape Inside Pile	12,501				
UMS COR 636 Bi-Fold Door Tube Steel	12,456				
UMS COR 660 Added Grommets at Booth	1,627				
UMS COR 747 NDSC Unidnfied Con Pile	3,591				
UMS COR 817 Odor at N. Concourse	50,000				
UMS PCC 007 Geoprobe Credit	(7,800)				
UMS PCC 027 Escalator Barricade	(4,614)				
UMS PCC 029 Concrete Wale Support	20,712				
UMS PCC 038 BART Instrmnt Transfer	22,640				
UMS PCC 078 Jet Grout at O'Farrell	5,662				
UMS PCC 118 Elevator Overhead Hoist	105,823				
UMS PCC 136 Transformer in Vault 31	12,500				
UMS PCC 150 S. HW Wale Connection	18,587				
UMS PCC 153 Geary Catch Basin	(2,685)				
UMS PCC 166 Revise Feeder Schedules	18,653				
UMS PCC 181 Plaza ADA Enhancements	41,221				
UMS PCC 184 Glass Floor Support	9,631				

Connecting people. Connecting communities.

Awarded NTE Amount Substantial Completion	\$839,676,400 6/29/2020				\$846,845,671 6/29/2020
	UMS	CTS	YBM	STS	COST REPORT NOTES
UMS PCC 193 Lightbox & Glazed Door	177,758	013		515	NOTES
UMS PCC 196 Exhust Fan & Escltr Cnt	15,657				
UMS PCC 198 Ellis Deck Vertical Joi	11,098				
UMS PCC 201 Door Alarm Points	0				
UMS PCC 213 Electrical at Ellis St.	(2,997)				
UMS PCC 215 Rmv Conduits in Casing	21,467				
UMS PCC 216 Waterproofing Drainage	7,745				
UMS PCC 217 POC for Drain Line	(36)				
UMS PCC 219 Add Data & Power Outlet	304,103				
UMS PCC 222 Delete PG&E Conduits	(6,180)				
UMS PCC 225 Add Two S.S Enclosures	0				
UMS PCC 228 Added 2"x4" conduits	8,348				
UMS PCC 230 Ellis AT&T Work	10,066				
UMS PCC 246 Fiber Optic Cable	4,307				
UMS PCC 253 Pltfrm Lvl Hdwl Wale Re	49,986				
UMS PCC 256 Platform Art	278,637				
UMS PCC 257 Mezz Lvl Hdwl Wale Rein	39,800				
UMS PCC 261 Pltfrm Lvl Intrnl Drain	40,489				
UMS PCC 263 LED artwork	58,196				
UMS PCC 271 Metal Deck Support	44,285				
UMS PCC 273 N Entrce Cncrs LvI HVAC	127,073				
UMS PCC 275 Drainage at Stairs 3&4	8,396				
UMS PCC 277 N Entrnc WD Connection	21,167				
UMS PCC 281 Power Infrastructure	68,160				
UMS PCC 291 Concourse Level Floor D	813,190				
UMS PCC 309 Bus Shelter on Geary	0				
UMS PCC 325 Escalator Slab Rebar	1,770				
UMS PCC 330 Water Services	41,061				
UMS PCC 335 Light Fixtures	8,880				
UMS PCC 336 Waterline Trench on Stk	60,544				
UMS PCC 339 - Escalator 7 & 8 Steel	10,993				
UMS PCC 342 3" Sleeve at Comm. Room	917				
UMS PCC 358 Obst. Impacting 12 AWSS	55,609				
UMS PCC 363 Ellis Entrance Finishes	184,287				
UMS PCC 367 Access at Platform Inv.	28,081				

Connecting people. Connecting communities.

Awarded NTE Amount Substantial Completion	\$839,676,400 6/29/2020				\$846,845,671 6/29/2020
		070	VDM	070	COST REPORT
UMS PCC 371 CN04 Electrical Room	UMS 28,903	CTS	YBM	STS	NOTES
UMS PCC 386 Sewer Conflict at OFA	5,024				
UMS PCC 391 Gutter Connections	2,875				
UMS PCC 418 Temporary Streelights	11,392				
UMS PCC 419 Power and Data Outlets	36,134				
UMS PCC 423 WD Gate Valve	2,743				
UMS PCC 437 Fire Rated Shaft atCN09	0				
UMS PCC 449 EVS FCP Control Panels	5,659				
UMS PCC 468 CMU Wall at Stair 3 and	8,676				
UMS PCC 469 Vapor Barrier Under Die	(5,889)				
UMS PCC 48.1 Sewer Line Conflict	70,157				
UMS PCC 483 BART So. Entrance Toppi	20,835				
UMS PCC 484 CN03B OH Coil Grille Su	2,500				
UMS PCC 490 Core & Sleeve Penetrati	29,987				
UMS PCC 494 Stair 3 Modifications	22,782				
UMS PCC 495 Reroute Spklers BART En	0				
UMS PCC 528 Add Data Outlets for Su	0				
UMS PCC 71 Rerouting of Slab Drains	655				
UMS PCC 81 Locate PG&E Conduits	699				
UMS-FACO #30 NDSC Inadequate CDF	180,785				
UMS-Relocation of Traffic Signal Co	16,138				
USG COR 1109 Plaza Conc Strs Rein	1,646				
USG COR 1117 Steel Bracing	981				
USG COR 259 Lead Paint on Columns	43,728				
USG COR 274 Shear Wall at Grid 10	34,473				
USG COR 293 Water on N.Concourse	916				
USG COR 777 Rvisd Bm Angle to Ceili	15,001				
USG COR 805 Fotngs 16A As Built Dim	2,803				
USG COR 808 Dimensions at Escalator	1,690				
USG COR 882 HSS Beam Termination	655				
USG COR 975 N Cncrs Invert Slab Slp	(903)				
USG COR 998 Class 1 Hazardous Soil	100,000				
USG Hydrant Relocation on Geary St.	29,072				
USG PCC 072 Rmval of Exstg Column	2,058				
USG PCC 080 Door Opngs in Shr Walls	29,906				

Connecting people. Connecting communities.

Awarded NTE Amount Substantial Completion	\$839,676,400 6/29/2020				\$846,845,671 6/29/2020
	UMS	СТЅ	YBM	STS	COST REPORT NOTES
USG PCC 101 Elev. Machine Rooms	3,561	013		313	NOTES
USG PCC 106 Edge of Slab for 8" Con	19,946				
USG PCC 108 Con Wok chges du to DSC	144,011				
USG PCC 109 Rein Dtls for Struc Con	72,077				
USG PCC 112 Glass Walk Roof System	7,872				
USG PCC 113 Elv/Esc Pit Floor Slope	10,440				
USG PCC 116 Demo Column, Const Beam	21,094				
USG PCC 125 Foot,SOG & Str St Chang	26,637				
USG PCC 128 Dowls of Rbar Conn Dtls	85,095				
USG PCC 129 Escalator Work Point	180,264				
USG PCC 133 Sheet Metal HVAC Duct	23,551				
USG PCC 134 Temp South Wall Support	45,134				
USG PCC 142 Storage Light & Elect.	13,043				
USG PCC 143 Wall Conn, at GL 10/B	2,953				
USG PCC 157 Plaza Level Vent Shaft	3,750				
USG PCC 164 GL 14 Waterproofing	34,037				
USG PCC 165 Arch. Precast Support	45,353				
USG PCC 174 Fan Trench Strut Clar.	4,405				
USG PCC 175 Drainage Under Slab	1				
USG PCC 185 Wall at Line 10 and Hyd	5,417				
YBM COR 1146 Traction Power Neg.	,		24,468		
YBM COR 1151 Steel Pipe & Steel Bea			147,278		
YBM COR 1155 Live AT&T Cable			10,000		
YBM COR 1334 Added Reinforcing Type			13,449		
YBM COR 1337 Added Shear Key at Hea			3,751		
YBM COR 1348 Added Rebar Dowels int			1,979		
YBM COR 1349 DSC Confl w/(E) TS Box			2,001		
YBM COR 1454 Changes to Heat Recove			6,001		
YBM COR 1458 (E) 24" Conflict w/SSFM			30,000		
YBM COR 1529 Changes to PG&E Power			7,500		
YBM COR 1537 Special Traffic Permit			7,500		
YBM COR 1540 Comm Conduit Conflict			7,501		
YBM COR 157 1-in Gas service break			11,992		
YBM COR 1578 Added Drain Rock aroun			51		
YBM COR 1595 Details for Crystalliz			0		

Connecting people. Connecting communities.

Awarded NTE Amount Substantial Completion	\$839,676,400 6/29/2020				\$846,845,671 6/29/2020
	UMS	стѕ	YBM	STS	COST REPORT NOTES
YBM COR 1603 Door Openings at stati		010	25,000	010	NOTED
YBM COR 1618 Instrum & Cntrl for HV			0		
YBM COR 1626 Added Beams at Skyligh			145,000		
YBM COR 1681 Stop Wk Notice Tractio			51		
YBM COR 1715 Oversized CMU Support			51		
YBM COR 1740 Conflict w/Traffic Sig			3,750		
YBM COR 1779 Access Pnl @ SFFD Emer			37,500		
YBM COR 1783 Stop Work - Install Tr			250		
YBM COR 1787 48 VDC Station Control			0		
YBM COR 1809 Headhouse SE Roof Drai			0		
YBM COR 1813 Relocate CC LvI SC222			0		
YBM COR 1829 Reloc. of MCC-JF			0		
YBM COR 1836 Design of Beam 101			0		
YBM COR 1837 Mezz Lvl Sec 3 Shaft			0		
YBM COR 1841 PC & E Smart Meter Inf			0		
YBM COR 1869 Design of Plaza & Side			0		
YBM COR 1877 Review of Access Contr			0		
YBM COR 390 Chip Mezzanine Headwall			30,003		
YBM COR 691 Add Gurdrl to Str 5&6			22,501		
YBM COR 825 Tunnel Seg Steel Fibers			31,699		
YBM COR 939 Broken Water Dept. Line			37,411		
YBM COR 949 Escalator Raceways			(1)		
YBM COR 955 Form saver-Coupler Mods			152,953		
YBM COR 960 N & S Head WI Rbr Chng			32,014		
YBM PCC 056 OCS Pole Foundations			46,623		
YBM PCC 061 Escalator Pit Provision			96,670		
YBM PCC 126 Changes to Kiosks			28,400		
YBM PCC 130 HVAC VRV's			5,288		
YBM PCC 132R Raise Pit Floor Elev 4			30,000		
YBM PCC 140 Stair 3, Escalators 1&2			17,899		
YBM PCC 145 Stair 7/Escalators 3, 4			38,745		
YBM PCC 148 Elev.3, 4 Hoist Beam MP			11,888		
YBM PCC 159 PG&E Ductbank Changes			(5,001)		
YBM PCC 168 Swing Gates Attachment			89,086		
YBM PCC 171R1 Additional PTZ CCTV			10,173		

Connecting people. Connecting communities.

warded NTE Amount Ibstantial Completion	\$839,676,400 6/29/2020				\$846,845,672 6/29/202
	UMS	СТЅ	YBM	STS	COST REPORT NOTES
YBM PCC 187R4 Escala. 1-4 HVAC chang		013	50,000	313	NOTES
YBM PCC 202 YBM Mezz Light Fixtures			43,741		
YBM PCC 21 Delete Instrument & Monit			(25,098)		
YBM PCC 210 Elev 1&2 MRL to Hydraul			(5,450)		
YBM PCC 268 Rstroom Fclty Wall Revs		1,574	(0,400)		
YBM PCC 305R1 Signage Revisions		1,074	0		
YBM PCC 310 Revisions to Platform E			8,827		
YBM PCC 312R SS Bent Plate, Terraz			150,000		
YBM PCC 318 Station Door Hardware M			776,302		
YBM PCC 328 Platform IvI metal wall			100,000		
YBM PCC 361 Station Agent Booth Det			87,724		
YBM PCC 362 Rev. to Platform Displa			2,500		
YBM PCC 366 Survey of Elevations of			3,481		
YBM PCC 369 Rev. to Wind Load Resi			19,773		
YBM PCC 37R1 SFAC Node Sculpture			39,500		
YBM PCC 384 Add Concrete Cap Beams			31,412		
YBM PCC 393 Doors-Beam Conflict			17,162		
YBM PCC 41 Install #7 Box Clementin			(5,545)		
YBM PCC 420 Rerouting of HVAC Ducts			0		
YBM PCC 427 Sound Attenuator Changes			0		
YBM PCC 430 Replace Cementitious TS			96,429		
YBM PCC 435 Sequencing of Mezz. bea			14,215		
YBM PCC 444 Smoke Partition Coffer			47,932		
YBM PCC 447 Added Curb @ Elev 3 & 4			12,963		
YBM PCC 450 Install Infill Slab			28,047		
YBM PCC 460 Howard, Folsom, Clement			19,355		
YBM PCC 498 Install Steel Corbel			61,871		
YBM PCC 499 Added Per. Fence Curb R			0		
YBM PCC 508 Provide Core Drill and			32,180		
YBM PCC 510 Type F1A and F1B Light			10,120		
YBM PCC 516 Moisture Vapor Treatmen			0		
YBM PCC 59R Pavers Basis of Design			3,758		
YBM PCC 79 Install 12in WM to Howar			299,991		
YBM PCC 82 Delete Scope Due to Hote			(19,513)		
YBM PCC 85R2 Ticketing Hall Changes			28,793		

Connecting people. Connecting communities.

Awarded NTE Amount Substantial Completion	\$839,676,400 6/29/2020				\$846,845,671 6/29/2020
	UMS	стѕ	YBM	STS	COST REPORT NOTES
Proposed Contract Change (PCC)	-				
CTS PCC 119 Pltform Lvl Wall Art In		(1)			
CTS PCC 135 Esc 5/6 Addl Supp Locs		41,837			
CTS PCC 389 Dust Monitor for Gordon		8,500			
CTS PCC 458 Upsize Main Breaker Tri		250			
CTS PCC 471 Additional 120 VAC Powe		3,500			
CTS PCC 486 Structural Slab Changes		5,000			
CTS PCC 521 Add Vapor Barrier		10,000			
CTS PCC 529 Add Disconnect Switches		2,500			
CTS PCC 535 GFRC Supoprt Steel at C		60,000			
CTS PCC 539 Light Fixture Spprt Ste		22,500			
GEN PCC 421R1 Delete SFFD Fire Tele				(158,500)	
STS PCC 160 ATCS Change Reverse Run				37,500	
STS PCC 240 Conduit SFDT Reroute				9,651	
STS PCC 248 Restab Trac Pwr Ductban				10,000	
STS PCC 250 Add 2" TP Riser Conduits				10,000	
STS PCC 264 Track Drainage Mod				(7,500)	
STS PCC 266 Track Curb Type Mod				(334)	
STS PCC 276 Traffic Signal Changes				2,500	
STS PCC 280 Pavement Reno Delete				(120,382)	
STS PCC 288 Delete Video Display				(1,250)	
STS PCC 306 Adv Track Slab Excav				2,500	
STS PCC 308 Crossover Rail Bonding				1,500	
STS PCC 459 Plinth Conflict at CTS				15,000	
STS PCC 474 Lenox Rm payout and Pow				13,620	
STS PCC 546		0			
STS PCC 551 4th Brannan Refuge Area				25,000	
UMS MRY Duct Bank-West	27,491				
UMS PCC 221 Slab Interaction	3,750				
UMS PCC 225 Add Two S.S. Enclosures	2,933				
UMS PCC 245 Ventilation Fan Buttons	(101)				
UMS PCC 272 PG&E Vaults on Ellis St	1,000				
UMS PCC 292 USG Mechanical Room	15,000				
UMS PCC 295 Geary Bulb Out	12,500				
UMS PCC 296 Water Meter on Ellis St.	(1,001)				

Connecting people. Connecting communities.

Awarded NTE Amount Substantial Completion	\$839,676,400 6/29/2020				\$846,845,671 6/29/202
	UMS	СТЅ	YBM	STS	COST REPORT NOTES
UMS PCC 299 South Concourse Opening	5,199	010		010	NOTED
UMS PCC 303 USG Ramp Island	5,000				
UMS PCC 317 Sidewalk on Geary St.	(10,001)				
UMS PCC 329 AWSS and Slurry Wall OFA	4,709				
UMS PCC 344 PG&E Streetlights	2,501				
UMS PCC 354 Signals at Geary	2,500				
UMS PCC 370 CMU Wall Deck	11,927				
UMS PCC 374 Deck at Platform Strut	20,001				
UMS PCC 385 WD Kill Holes at OFA	11,228				
UMS PCC 392 Water Services on Stktn	2,500				
UMS PCC 413 Traffic Signals	5,000				
UMS PCC 428 Bart Ceiling	(10,001)				
UMS PCC 431 Deletion of Deck	(5,001)				
UMS PCC 434 GEN Swithgear Nameplate	2,546				
UMS PCC 462 Beam 95 Connection Deta	15,455				
UMS PCC 465 R1 WL for Florist Booth	10,000				
UMS PCC 478 Temp Doors for MZ09, MZ	2,275				
UMS PCC 480 TS on PGE Poles	5,000				
UMS PCC 511 Concourse Utility Chase	5,000				
UMS PCC 514 Storage Rm Sprinklers	24,290				
UMS PCC 519 Add CN05A Exit Sign	5,000				
UMS PCC 522 Provide 4-Way FDCs	2,500				
UMS PCC 94 Clean out MRY Ductbank	10,000				
UMS-PCC 466 Remove Equipment and Mat	5,000				
USG PCC 111 Conc Cemo & Rev Con Dtl	5,001				
USG PCC 123 South Wall Ground Beams	5,000				
USG PCC 147 Geary Streetlight	12,500				
USG PCC 155 16-D Footing Demoltion	0				
USG PCC 156 CMU Footings	3,503				
USG PCC 199R-1 Delete Bm and PIntrs	(18,051)				
USG PCC 89 E. Light Pole Foundation	1,250				
YBM PCC 152R1 Elevator 1 & 2 changes			50,001		
YBM PCC 301 Remove directional door			(5,771)		
YBM PCC 455 Upsized UPS Feeder and			10,000		
YBM PCC 536 Access Control Systems			160,000		

## Contract Modification/Trend Log - Contract 1300 Stations

Awarded NTE Amount Substantial Completion	\$839,676,400 6/29/2020				\$846,845,671 6/29/2020
	UMS	СТЅ	YBM	STS	COST REPORT NOTES
YBM PCC 542 Add Data Outlets for Se			7,500		
YBM PCC 545 Conflict btw Plaza & Be			37,500		
Approved	7,052,370	11,599,633	3,098,521	(14,581,253)	
Contract Modification	, ,		, ,		
CMod # 14 YBM COR 036, 078			58,526		
CMod #017 CTS CORs 001 053 & 069		54,322	,		
CMod #018 CTS PCC 012		60,248			
CMod #021 STS CORs 48/52/114/233/252		-		18,221	
CMod #025 - Various CORs			59,113		
CMod #026 YBM COR 072			84,509		
CMod #027 UMS PCC 092	0				
CMod #028 CTS PCC 017.1		97,743			
CMod #029 STS PCC 009.1				(143,668)	
CMod #033 CTS Various CORs		56,422			
CMod #034 CTS Various CORs		19,334			
CMod #035 STS PCC 077				11,147	
CMod #037 CTS Various CORs		8,886			
CMod #038 STS Various CORs				52,553	
CMod #039 UMS Various CORs	23,271				
CMod #040 YBM Analytical Soil Test			3,655		
CMod #049 STS DSC CORs				136,728	
CMod #050 STS DSC CORs				67,036	
CMod #053 STS DSC CORs				17,035	
CMod #081 Various DSC CORs & PCCs			57,886		
CMod #082 YBM COR 385			21,170		
CMod #083 YBM Various Changes			27,270		
CMod #084 YBM Various Changes			12,156		
CMod #085 YBM COR 086 Existing AT&T			156,831		
CMod #086 YBM COR 1106			1,897		
CMod #1 BART Elevator Option 1 @ Pow	90,000				
Cmod #10 YBM PCC 042			64,287		
CMod #100 UMS PCC 102 Fire & Life	48,149				
CMod #101 YBM COR 75 Slurry Wall			22,423		
CMod #102 STS PCC 410 ATCS Ext Cable				125,412	
CMod #103 UMS PCC 345 Lead Paint	221,766				

22 of 25

Connecting people. Connecting communities.

Awarded NTE Amount Substantial Completion	\$839,676,400 6/29/2020				\$846,845,671 6/29/2020
	UMS	СТЅ	YBM	STS	COST REPORT NOTES
CMod #104 CTS Soil CMod Suppl CMOD19		1,621,173			
CMod #105 UMS Schedule Recovery	732,979				
CMod #106 CTS COR 1080 Acceleration		970,131			
CMod #107 YBM PCC 446 COR 1425			1,500,787		
CMod #108 STS Various Changes				50,400	
CMod #109 YBM 109 Various CORs			33,471		
CMod #11 UMS PCC 002	12,997				
CMod #110 UMS COR 251 770 779 781	118,911				
CMod #111 STS PCC 457 Traffic Signal				38,012	
CMod #112 UMS Various Changes	337,401				
CMod #113 STS Various Changes				103,369	
CMod #114 YBM Various CORs			99,028		
CMod #115 CTS Various Force Accounts		25,026			
CMod #116 UMS COR 034/CCC 004 Type B	627,081				
CMod #117 YBM Various PCCs			111,027		
CMOD #118 YBM Various PCCs & CORs			421,616		
CMod #12 STS Traffic Control				1,032,302	
CMod #13 CTS COR 006		57,707			
CMod #15 YBM COR 196			3,178		
CMod #16 UMS COR 184	8,261				
CMod #19 CTS COR 007, 026		2,274,225			
CMod #20 YBM PCC 047 and 45			364,562		
CMod #22 UMS PCC 045, 046	16,198				
CMod #23 UMS PCC 058	63,838				
CMod #3 CTS Work Safely Ard Power Po		25,956			
CMod #30 YBM Various CORs			334,165		
CMod #31 UMS COR 595	53,701				
CMod #32 YBM Various PCCs			92,934		
CMod #36 YBM Conflict with Waterline			14,484		
CMod #4 CTS-Force Account Change Or		130,000			
CMod #41 YBM Class 2 Conta. Material		·	40,250		
CMod #42 UMS Addl. Service Conduits	36,873				
CMod #43 UMS D85 Structural Pile	65,188				
CMod #44 UMS Grade 50 Steel	572,884				
CMod #46 YBM/CTS/UMS S.walk Hatches			35,489		

Connecting people. Connecting communities.

warded NTE Amount ubstantial Completion	\$839,676,400 6/29/2020				\$846,845,671 6/29/202
	UMS	стѕ	YBM	STS	COST REPORT
CMod #47 UMS Roof Deck Schedule	76,124	013	T DIVI	313	NOTES
CMod #48 UMS Undgrnd. Storage Tanks	97,817				
CMod #5 YBM Deletion of Comp Groutin	57,017		(1,833,869)		
CMod #51 YBM Various CORs and PCCs			24,875		
CMod #52 YBM Undgrnd. Storage Tanks			167,393		
CMod #54 UMS USG Underpinning	732,157		107,000		
CMod #55 YBM Archeological Discovery	702,107		102,734		
CMod #56 YBM Contaminated Material			106,923		
CMod #57 STS Crossover Materials			100,020	21,245	
CMod #58 STS DSC CORs				90,081	
CMod #59 CTS DSC CORs		66,592		50,001	
CMod #6 CTS Plaza Constr Supt Servi		75,000			
CMod #60 UMS USG Two Fuel Tanks	61,312	70,000			
CMod #61 YBM Various CORs	01,012		207,181		
CMod #62 UMS Wales and Waterproofing	277,714		207,101		
CMod #63 CTS DSC CORs	211,114	38,025			
CMod #64 STS DSC CORs and SFWD		00,020		52,570	
CMod #65 UMS Various CORs and PCCs	10,320			02,010	
CMod #66 STS Sewer Notching	10,020			66,949	
CMod #67 UMS Solar/Low-e Coating	23,290			00,010	
CMod #68 STS Various CORs	,			59,555	
CMod #69 UMS Various CORs	49,682			00,000	
CMod #70 YBM Various CORs	,		178,079		
CMod #71 UMS Haz and Asbestos Abate	81,907				
CMod #72 YBM COR 249. 566	- ,		74,694		
CMod #74 UMS PCC 39 12" Wtrln Reloc	336,236		,		
CMod #75 UMS COR 060 New 8" Wtr Line	58,672				
Cmod #76 YBM COR 806 Gardril credits	, -		(9,611)		
CMod #77 STS Various Changes				56,629	
CMod #78 STS Various DSC CORs				191,175	
CMod #79 STS PCC 014 Traffic Signal				242,427	
CMod #80 STS Add'I Work to DSCs CORs				111,701	
CMod #87 CTS Var Slurry Wall Changes		3,596,000		-	
CMod #88 STS Various COR Misc Work				38,346	
CMod #89 YBM CORs 390,485 & 848			85,095		

Connecting people. Connecting communities.

Awarded NTE Amount Substantial Completion	\$839,676,400 6/29/2020				\$846,845,671 6/29/2020
	UMS	стѕ	YBM	STS	COST REPORT NOTES
CMod #9 YBM COR 10,15,16,18,20,25			126,663		
CMod #90 CTS DRB Reimbursement		1,296,364			
CMod #91 YBM PCC 069			84,537		
CMod #92 CTS PCC 233 & 26		1,126,478	·		
Cmod #93 STS Coordinate of ATCS Work				(18,036,709)	
Cmod #94 UMS Various Changes	46,057			· · ·	
CMod #95 UMS Bart Elv Opt 2 Add Cost	400,000				
Cmod #96 UMS Comp Grout Quantities	775,000				
CMod #97 STS COR 322 Tunnel Cleaning				399,000	
CMod #98 YBM PCC 76 AWSS SSFM			163,113		
Cmod #99 UMS Various Changes	996,584				
CMod 073 - PCC 066 PB				96,516	
CMOD 24 STS PCC 23				108,053	
CMod#7 STS FACOs 016, 017 &COR 009				80,170	
CMod#8 STS PCC 006 ATT MH, PB&Trench				225,208	
STS CMod 045 PCC 008 Tunnel Lowering				107,285	
Grand Total	12,498,013	13,086,436	7,501,332	(10,827,276)	

#### 7.6 BUDGET REVISIONS: REPORT SORTED BY CONSTRUCTION PACKAGES & SOFT COSTS

								Report Period	l: August 2019
			July 2019			August 2019			
Group by Contract & SCC	CATEGORY ITEM	July 2019 Base	July 2019 Allocated Contingency	July 2019 Base + Allocated Contingency (YOE)	August 2019 Base	August 2019 Allocated Contingency	August 2019 Base + Allocated Contingency (YOE)	BUDGET TRANSFERS [August 2019] vs. [July 2019]	Cost Report Notes
110-50	CONSTRUCTION CONTRACT PACKAGES	1,170,150,806	16,375,636	1,186,526,442	1,170,572,422	15,954,020	1,191,368,392	0	
1250	UTILITY RELOCATION PACKAGE #1 Contract 1250 Form B Credit	12,134,906 (2,275,419)		12,134,906 (2,275,419)	12,134,906 (2,275,419)		12,134,906 (2,275,419)	0	
1251	UTILITY RELOCATION PACKAGE #2 Contract 1251 Form B Credit	20,744,696 (7,618,412)		20,744,696 (7,618,412)	20,744,696		20,744,696 (7,618,412)	0	
1252	GUIDEWAY TUNNEL Contract 1252 Form B Credit	233,511,253 (254,050)	0	233,511,253 (254,050)	233,511,253 (254,050)	0	233,511,253 (254,050)	0	32
1300	CN1300 STATIONS TOTAL	846,424,055	15,215,636	861,639,691	846,845,671	14,794,020	861,639,691	0	33
1253: UMS	UNION SQUARE/MARKET STREET STATION [UMS]	301,082,960	12,947,630	314,030,590	301,082,960	12,947,630	314,030,590	0	
01015	UMS 1253 Form B Credit	(528,370)		(528,370)	(528,370)		(528,370)	0	
1254: CTS	CHINA TOWN STATION [CTS] CTS 1254 Form B Credit	259,167,443 (451,703)	(1,599,633)	257,567,810 (451,703)	259,167,443 (451,703)	(1,599,633)	257,567,810 (451,703)	0	
1255: YBM	YERBA BUENA/ MOSCONE STATION [YBM]	160,765,905	2,323,096	163,089,001	161,187,521	1,901,480	163,089,001	0	
1256: STS	YBM 1255 Form B Credit SURFACE TRACKWORK & SYSTEMS [STS] STS 1256 SFPUC SEWER MAIN CREDIT	(100,000) 125,407,747 (2,925,296)		(100,000) 126,952,290 (2,925,296)	(100,000) 125,407,747 (2,925,296)	1,544,543	(100,000) 126,952,290 (2,925,296)	0 0 0	
OTHER	STS 1256 Form B Credit OTHER CONSTRUCTION TOTAL	(1,000,000) <b>72,489,146</b>	1,160,000	(1,000,000) 73,649,146	(1,000,000) 77,331,096	1,160,000	(1,000,000) 78,491,096	4,841,950	
40.06	PUBLIC ART PROGRAM	8,175,555	1,160,000	9,335,555	8,175,555	1,160,000	9,335,555	(0)	
40.08	CN1300 JOB READINESS PROGRAM - OUTREACH	1,060,000	.,	1,060,000	1,060,000	.,	1,060,000	0	33
40.02	MISC. CONSTR CONTRCT WK (TRACTION POWER FOR 1251)	258,202		258,202	258,202		258,202	0	
40.01	CONTRACT 1300 SOIL PROCESS	500,000		500,000	500,000		500,000	0	34
50.01	THALES T&S ATCS	487,972		487,972	487,972		487,972	0	
50.01	CN1266-2 Advanced Train Control System (ATCS) - Implementation	14,611,285		14,611,285	14,611,285		14,611,285	0	34a
50.01	CN1266-1 Advanced Train Control System (ATCS) - Equipment	3,425,424		3,425,424	3,425,424		3,425,424	0	34a
50.06	MTA FARE COLLECTION EQUIPMENT	5,400,000		5,400,000	5,400,000		5,400,000	0	
50.06	BART FARE COLLECTION EQUIPMENT	700,000		700,000	700,000		700,000	0	

#### 7.6 BUDGET REVISIONS: REPORT SORTED BY CONSTRUCTION PACKAGES & SOFT COSTS

								Report Period	d: August 2019
			July 2019			August 2019			
Group by Contract & SCC	CATEGORY ITEM	July 2019 Base	July 2019 Allocated Contingency	July 2019 Base + Allocated Contingency (YOE)	August 2019 Base	August 2019 Allocated Contingency	August 2019 Base + Allocated Contingency (YOE)	BUDGET TRANSFERS [August 2019] vs. [July 2019]	Cost Report Notes
40.02	JOB ORDER CONTRACTS (JOCS) - CONSTRUCTION	447.055		447.055	447.055		447.055		
40.08	AON RISK INSURANCE	117,255 25,094,436		117,255 25,094,436	117,255 25,094,436		117,255 25,094,436	0	34b
	PUBLIC AGENCIES UTILITY	25,094,450		23,094,430	25,094,430		25,094,450	0	546
	COORDINATION	3,713,215		3,713,215	3,713,215		3,713,215	0	
	DEPARTMENT OF PARKING AND	0,710,210		5,715,215	5,715,215		3,713,213	0	
40.02	TRAFFIC (DPT)	1,200,000		1,200,000	1,200,000		1,200,000	0	
	UNION SQUARE/ MARKET STREET	1,200,000		1,200,000	1,200,000		1,200,000	<b>0</b>	
50.03	STATION POWER FEED	2,959,826		2,959,826	2,959,826		2,959,826	0	
50.03	UNION SQUARE/ MARKET STREET STATIONS PERMANENT POWER	(2,350,000)		(2,350,000)	(2,350,000)		(2,350,000)	0	
50.03	CHINATOWN STATION POWER FEED	2,959,826		2,959,826	2,959,826		2,959,826	0	
50.03	CHINATOWN STATION PERMANENT POWER	(2,350,000)		(2,350,000)	(2,350,000)		(2,350,000)	0	
50.03	YERBA BUENA/ MOSCONE STATION [YBM] POWER FEED	3,125,222		3,125,222	3,125,222		3,125,222	0	
	YERBA BUENA/ MOSCONE STATION [YBM] PERMANENT POWER	(2,368,540)		(2,368,540)	(2,368,540)		(2,368,540)	0	
50.03	SURFACE STATION POWER FEED	11,839		11,839	11,839		11,839	0	
	COMMUNICATION CONNECTION COSTS	5,757,629		5,757,629	5,757,629		5,757,629	0	
50.05	CSP Radio Design	0		0	641,950		641,950	641,950	34c
50.05	CSP Radio Cable	0		0	377,788		377,788	377,788	34c
50.05	CSP Radio Design Procurement	0		0	3,822,212		3,822,212	3,822,212	34c
60	ROW, LAND, EXISTING IMPROVEMENTS	32,246,321	0	32,246,321	32,246,321	0	32,246,321	0	
60.01	PURCHASE OR LEASE OF REAL ESTATE	30,065,810	0	30,065,810	30,065,810	0	30,065,810	0	35
160 02	RELOCATION OF EXISTING HOUSEHOLDS	2,180,511		2,180,511	2,180,511		2,180,511	0	
70	VEHICLES	16,800,000	0	16,800,000	16,800,000	0	16,800,000	0	
	LIGHT RAIL	16,800,000	0	16,800,000	16,800,000	0	16,800,000	0	36
	PROFESSIONAL SERVICES	312,781,539	18,221,079	331,002,618	329,644,196	1,358,422	331,002,618	(0)	
	PRELIMINARY ENGINEERING	46,202,674		46,202,674	46,202,674		46,202,674	0	
	FINAL DESIGN	61,318,331		61,318,331	61,318,331		61,318,331	0	
120 03	PROJECT MANAGEMENT FOR DESIGN & CONSTRUCTION	89,012,545	13,905,845	102,918,390	89,244,281	0	89,244,281	(13,674,109)	36a

#### 7.6 BUDGET REVISIONS: REPORT SORTED BY CONSTRUCTION PACKAGES & SOFT COSTS

								Report Period	d: August 2019
			July 2019			August 2019			
Group by Contract & SCC	CATEGORY ITEM	July 2019 Base	July 2019 Allocated Contingency	July 2019 Base + Allocated Contingency (YOE)	August 2019 Base	August 2019 Allocated Contingency	August 2019 Base + Allocated Contingency (YOE)	BUDGET TRANSFERS [August 2019] vs. [July 2019]	Cost Report Notes
80.04	CONSTRUCTION ADMINISTRATION & MANAGEMENT	93,360,379	2,956,812	96,317,191	109,991,299	0	109,991,299	13,674,108	36a
80.05	INSURANCES	6,800,000		6,800,000	6,800,000		6,800,000	0	
80.06	LEGAL: PERMITS. REVIEW FEES BY OTHER AGENCIES	8,212,604		8,212,604	8,212,604		8,212,604	0	
80.07	SURVEYS, TESTING, INVESTIGATION. INSPECTION	933,100		933,100	933,100		933,100	0	
80.08	START-UP	6,941,907	1,358,422	8,300,329	6,941,907	1,358,422	8,300,329	0	
	ALL SCC CATEGORIES 10 TO 80	1,531,978,667	34,596,715	1,566,575,382	1,549,262,939	17,312,442	1,576,259,281	4,841,950	37
90	UNALLOCATED CONTINGENCIES			11,724,622			6,882,672	(4,841,950)	38
	TOTAL PROJECT COST 10 TO 100			1,578,300,003			1,583,141,953		
	TOTAL CONTINGENCY			46,321,337			24,195,114		
				25,000,000			25,000,000		
	BELOW OR ABOVE MINIMUM			21,321,337			(804,886)		

Connecting people. Connecting communities.

COST STATUS BY CATEGORY	SCC CODES	Sum of Supplemental 2013 Budget	BUDGET July 2019	BUDGET TRANSFERS	BUDGET August 2019	Sum of August 2019	Remaining Budget (Column H- Column I)	August 2019 EAC	Contingency	Cost Report Notes
		A	В	С	D	E	F	G	Н	
GUIDEWAY & TRACK										
ELEMENTS	SCC 010	282,227,872	284,261,448	-	284,261,448	278,699,858	5,561,591	284,446,545	0	39
STATIONS, STOPS,										
TERMINALS, INTERMODAL	SCC 020	573,099,645	574,016,727	(421,616)	573,595,111	488,142,938	85,452,173	566,355,475	14,794,020	39
SITEWORK & SPECIAL										
CONDITIONS	SCC 040	235,514,097	232,452,441	421,616	232,874,057	230,802,060	2,071,997	238,049,931	1,160,000	39
SYSTEMS	SCC 050	90,774,397	95,795,826	4,841,950	100,637,776	43,820,850	56,816,927	101,651,654		39
ROW, LAND, EXISTING										
IMPROVEMENTS	SCC 060	37,511,799	32,246,321	-	32,246,321	30,648,969	1,597,352	32,246,321		
VEHICLES	SCC 070	26,385,653	16,800,000	-	16,800,000	11,929,247	4,870,753	16,800,000	0	
PRELIM ENGINEERING	SCC 080.01	46,202,673	46,202,674	-	46,202,674	46,202,675	(1)	46,202,674		
FINAL DESIGN	SCC 080.02	61,137,604	61,318,331	-	61,318,331	61,199,308	119,023	61,318,331		
PM FOR DESIGN &										
CONSTRUCTION	SCC 080.03 - 080.04	197,146,664	199,235,580	(0)	199,235,580	181,081,487	18,154,093	199,235,580	0	39
OTHER PROF SRVCS	SCC 080.05 - 080.08	24,416,118	24,246,033	-	24,246,033	12,833,619	11,412,414	22,887,611	1,358,422	
UNALLOC CONTINGENCY	SCC 090	3,883,480	11,724,619	(4,841,950)	6,882,669		6,882,669		6,882,672	39
Grand Total		1,578,300,000	1,578,300,000	(0)	1,578,300,000	1,385,361,008	192,938,992	1,569,194,123	24,195,114	



SCC DESCRIPTION	August 2019 BUDGET	August 2019 CTD
010 - GUIDEWAY & TRACK ELEMENTS	284,261,448	278,699,858
020 - STATIONS, STOPS, TERMINALS, INTERMODAL	573,595,111	488,142,938
040 - SITEWORK & SPECIAL CONDITIONS	232,874,057	230,802,060
050 - SYSTEMS	100,637,776	43,820,850
060 - ROW, LAND, EXISTING IMPROVEMENTS	32,246,321	30,648,969
070 - VEHICLES (number)	16,800,000	11,929,247
080 - PROFESSIONAL SERVICES (applies to Cats. 10-50)	331,002,618	301,317,088
090 - UNALLOCATED CONTINGENCY	6,882,669	
Grand Total	1,578,300,000	1,385,361,008

	August 2019	August 2019
SCC DESCRIPTION	BUDGET	CTD
010.02-Guideway: At grade semi-exclusive (allows cross-traffic)	2,860,000	2,703,750
010.06-Guideway: Underground cut & cover	69,816,407	66,453,352
010.07-Guideway: Underground tunnel	200,374,315	198,448,961
010.09-Track: Direct fixation	6,761,089	6,644,158
010.12-Track: Special (switches, turnouts)	4,449,637	4,449,637
020.01-At-grade station, stop, shelter, mall, terminal, platform	7,602,857	4,402,422
020.02-Aerial station, stop, shelter, mall, terminal, platform	1,544,543	(
020.03-Underground station, stop, shelter, mall, terminal, platform	542,135,819	468,550,821
020.07-Elevators, escalators	22,311,892	15,189,695
040.01-Demolition, Clearing, Earthwork	12,754,615	12,495,015
040.02-Site Utilities, Utility Relocation	68,061,476	76,932,004
040.03-Haz. mat'l, contam'd soil removal/mitigation, ground water treatments	9,423,125	9,093,524
040.04-Environmental mitigation, e.g. wetlands, historic/archeologic, parks	1,122,899	1,072,131
040.05-Site structures including retaining walls, sound walls	2,706,431	2,706,431
040.06-Pedestrian / bike access and accommodation, landscaping	9,790,995	4,699,278
040.07-Automobile, bus, van accessways including roads, parking lots	6,579,099	6,147,410
040.08-Temporary Facilities and other indirect costs during construction	122,435,418	117,656,267
050.01-Train control and signals	28,291,363	7,625,753
050.02-Traffic signals and crossing protection	12,804,956	11,960,900
050.03-Traction power supply: substations	21,465,073	16,858,506
050.04-Traction power distribution: catenary and third rail	12,441,113	2,484,487
050.05-Communications	16,920,685	3,402,834
050.06-Fare collection system and equipment	6,100,000	627,988
050.07-Central Control	2,614,586	860,382
060.01-Purchase or lease of real estate	30,065,810	28,239,539
060.02-Relocation of existing households and businesses	2,180,511	2,409,430
070.01-Light Rail	16,800,000	11,929,247
080.01-Preliminary Engineering	46,202,674	46,202,675
080.02-Final Design	61,318,331	61,199,308
080.03-Project Management for Design and Construction	82,244,281	77,449,55
080.04-Construction Administration & Management	116,991,299	103,631,933
080.05-Professional Liability and other Non-Construction Insurance	6,800,000	6,340,190
080.06-Legal; Permits; Review Fees by other agencies, cities, etc.	8,212,604	5,605,980
080.07-Surveys, Testing, Investigation, Inspection	933,100	887,43
080.08-Start up	8,300,329	(
090.00-Unallocated Contingency	6,882,669	
Grand Total	1,578,300,000	1,385,361,008

Connecting people, Connecting communities.

	ACTUAL COSTS						
[A] Cost Account Description	[B]	[C]	[D]	[E]	<b>[F]</b>	[G]	00.07
	August 2019 Budget (YOE)	PRIOR MONTH Total	PRIOR MONTH Monthly	CURRENT Monthly	CURRENT Total	VARIANCE (B - F)	COST REPORT NOTES
TOTAL PRELIMINARY ENGINEERING	46,542,061	46,542,061	0	0	46,542,061	0	40
11 - SFMTA PROJECT MANAGEMENT	8,800,164	8,253,957	0	0	8,253,957	546,208	41
12 - SFMTA ENGINEERING SERVICES	11,425,594	11,425,594	0	0	11,425,594	0	42
16 - DEPARTMENT OF PARKING AND TRAFFIC (DPT)	921,906	802,883	0	0	802,883	119,023	
21 - ARTS COMMISSION	1,500,570	1,500,570	0	0	1,500,570	0	43
22 - FIRE DEPARTMENT	33,825	33,825	0	0	33,825	0	
23 - CITY ATTORNEY'S OFFICE	1,234,754	1,234,754	0	0	1,234,754	0	
24 - RISK MANAGEMENT	0	0	0	0	0	0	
26 - PLANNING	99,604	99,604	0	0	99,604	0	
27 - DEPARTMENT OF PUBLIC HEALTH (DPH)	4,420	4,420	0	0	4,420	0	
29 - CITY AUDITOR	336,735	336,735	0	0	336,735	0	44
32 - DPW - IDC ENGINEERING (HYDRAULIC)	3,336,432	3,336,432	0	0	3,336,432	0	
34 - DPW - IDC CONSTRUCTION (CAPTITAL)	17,462	17,462	0	0	17,462	0	
36 - DPW - BSM INFRASTRUCTURE (MAPPING)	76,549	76,549	0	0	76,549	0	
39 - DPW - PCS SITE ASSESSMENT & REMEDIATION (SAR)	13,993	13,993	0	0	13,993	0	
51 - 821 HOWARD STREET	1,005,653	1,005,653	0	0	1,005,653	0	
55 - 651 BRANNAN	2,294,910	2,294,910	0	0	2,294,910	0	45
63 - CENTRAL SUBWAY PARTNERSHIP - AECOM-EPC JV CONTRACT 149	26,793,234	26,793,234	0	0	26,793,234	0	46
66 - ANIL VERMA	395,204	395,204	0	0	395,204	0	47
67 - HILL INTERNATIONAL CONTRACT 156	6,716,294	6,716,294	0	0	6,716,294	0	48
68 - ARTHUR GALLAGER & CO. CS 164	6,800,000	6,340,196		0	6,340,196	459,804	
71 - TUNNEL/UTILITIES - CONTRACT # CONTRACT 155-1	5,469,336	5,469,336	0	0	5,469,336	0	49
72 - STATIONS - CONTRACT # CONTRACT 155-2	26,220,609	26,220,609	0	0	26,220,609	0	50
73 - SYSTEMS/INTEGRATION - CONTRACT 155-3	11,432,312	11,432,312	0	0	11,432,312	0	51
331 - BAY AREA RAPID TRANSIT (BART)	146,427	146,427	0	0	146,427	0	01
332 - SAN FRANCISCO COUNTY TRANSPORTATION AUTHORITY (SFCTA)	0	0	0	0	0	0	
TOTAL FINAL DESIGN	115,075,988	113,950,952	-	0	113,950,952	1,125,035	
	110,070,700	110,900,902	Ū		110,000,002	1,120,000	
11 - SFMTA PROJECT MANAGEMENT	16,500,000	14,756,517	80,736	198,418	14,954,936	1,545,064	
1.3.011.01.080.03 - CM:SFMTA LABOR-PROJECT MANAGEMENT	16,500,000	14,756,517	80,736	198,418	14,954,936	1,545,064	
12 - SFMTA ENGINEERING SERVICES	2,923,582	2,738,357	5,990	15,374	2,753,731	169,851	
1.3.012.02.080.04 - CM: SFMTA LABOR-ENGINEERING CONTRACT 1252	123,582	57,648	0	0	57,648	65,934	
1.3.012.06.080.04 - CM: SFMTA LABOR-ENGINEERING CONTRACT 1300	2,800,000	2,680,709	5,990	15,374	2,696,083	103,917	
13 - SFMTA CONSTRUCTION MANAGEMENT	25,432,035	20,773,911	79,206	244,927	21,018,838	4,413,196	
1.3.013.01.080.04 - CM:SFMTA LABOR-CONSTR. MANAGEM	25,432,035	20,773,911	79,206	244,927	21,018,838	4,413,196	
16 - DEPARTMENT OF PARKING AND TRAFFIC (DPT)	3,659,313	2,578,218	23,246	16,023	2,594,241	1,669,530	
1.3.016.01.080.04 - DPT CONTRACT 1300 SUPPORT UMS	299,600	299,347	2,758	4,302	303,649	(4,049)	
1.3.016.01.080.04 - DPT CONTRACT 1300 SUPPORT CTS	274,900	125,919	489	1,118	127,037	147,863	
1.3.016.01.080.04 - DPT CONTRACT 1300 SUPPORT YBM	238,400	207,102		679	207,781	30,619	
1.3.016.01.080.04 - DPT CONTRACT 1300 SUPPORT STS	876,876	266,785	422	1,248	268,032	608,844	
1.3.016.02.040.08 - DPT: FIELD OPS TUNNEL [B84]	0	1,464		0	1,464	(1,464)	
1.3.016.02.040.08 - DPT: FIELD OPS TUNNEL [B86]	0	204,261		0	204,261	(204,261)	
1.3.016.06.040.02 - DPT:DPT TRAFFIC SHOP CONTRACT 1300	1,200,000	0	0	0	0	1,200,000	1

Connecting people. Connecting communities.

	ACTUAL COSTS						
[A] Cost Account Description	[B]	[C]	[D]	[E]	[F]	[G]	COCT
	August 2019 Budget (YOE)	PRIOR MONTH Total	PRIOR MONTH Monthly	CURRENT Monthly	CURRENT Total	VARIANCE (B - F)	COST REPOR NOTES
1.3.016.08.040.08 - DPT:PCOS:2UTL [68A]	400,728	400,728	0	0	400,728	0	
1.3.016.08.040.08 - DPT:SSD CN:2UTL	0	108,020	0	0	108,020	(108,020)	)
1.3.016.08.080.04 - DPT:SSD [1326]	252,536	252,536	0	0	252,536	0	
1.3.016.08.080.04 - DPT:SSD [13BN]	23,302	23,302	0	0	23,302	0	
1.3.016.08.080.04 - DPT:SSD [13CN]	963	963	0	0	963	0	
1.3.016.08.080.04 - DPT:SSD [B85]	92,008	92,008	0	0	92,008	0	
1.3.016.03.040.08 - PCOS:1300/UMS [68CPT544132W.CPT544132W]	0	161,753	0	0	161,753	(161,753)	)
1.3.016.05.040.08 - PCOS:1300/YBM [68CPT544132Y.CPT544132Y]	0	188,981	19,087	8,676	197,657	(197,657)	)
1.3.016.09.040.08 - PCOS:1300/STS [68CPT544132Z.CPT544132Z]	0	245,049	0	0	245,049	(245,049)	)
17 - MOTIVE POWER	2,195	0	0	0	0	2,195	
1.3.017.07.040.02 - PWR:SFMTA-MOTIVE POWER-UTL.REL	2,195	0	0	0	0	2,195	1
18 - SFMTA OPERATIONS	400,000	102,905	0	0	102,905	235,063	
1.3.018.04.040.02 - OPS:SUPPORT TO CONTRACT 1300/CTS	100,000	35,154	0	0	35,154	64,846	1
1.3.018.06.080.07 - OPS:SUPPORT TO CONTRACT 1300 - UMS O/L	50,255	53,069	0	0	53,069	(2,814)	)
1.3.018.06.080.07 - OPS:SUPPORT TO CONTRACT 1300/UMS	249,745	14,681	0	0	14,681	235,063	
19 - OTHER SFMTA	1,000,000	945,836	0	0	945,836	54,164	
1.3.019.07.080.07 - OTH.MTA SFMTA-SURVEY; TSTG [6840]	1,800	1,720	0	0	1,720	80	
1.3.019.08.040.08 - OTH.MTA 1251 MATERIALS	150,000	126,149	0	0	126,149	23,851	
1.3.019.08.080.07 - OTH.MTA OPERATION SUPPORT DURI	848,200	817,966	-	0	817,966	30,234	
21 - ARTS COMMISSION	12,010,886	5,542,006	375,471	9,628	5,551,634	6,459,252	1
1.3.021.01.040.06 - ARTS:CTYCO-ARTS COMMISSION CONSTRUCTION COSTS	3,769,932	0	0	0	0	3,769,932	1
1.3.021.01.080.03 - ARTS:CTYCO-ARTS COMMISSION [1227]	1,719,387	388,167	0	0	388,167	1,331,220	52
1.3.021.01.080.04 - ARTS:CTYCO-ARTS COMMISSION [PWE335MPFUNA.CPT5441227]	21,000	12,465	0	0	12,465	8,535	
1.3.021.06.080.03 - ARTS:CTYCO-ARTS COMMISSION PM [285MC.132J]	834,264	827,504		6,760	834,264	0	
1.3.021.01.080.03 - ARTS:CTYCO-ARTS COMMISSION [PWA335MPFUNA.CPT5441327]	10,149	10,149	0	(944)	9,205	945	
1.3.021.01.080.03 - ARTS:CTYCO-ARTS COMMISSION [PWE335MPFUNA.CPT5441327]	4,439	4,439	0	0	4,439	0	
1.3.021.06.040.06 - ARTS:CTYCO-ARTS COMMISSION [68CPT5441327.CPT5441327]	1,393,660	1,393,660	0	0	1,393,660	0	
1.3.021.06.040.06 - ARTS:CTYCO-ARTS COMMISSION [285MCPFUNA.CPT5441327]	3,011,963	2,905,623	371,213	3,812	2,909,434	102,529	
1.3.021.01.080.03 - ARTS:CTYCO-ARTS COMMISSION [132J]	86,091	0	0	0	0	86,091	
1.3.021.97.040.06 - ARTS: ARTS COMMISSION ALLOC CO	1,160,000	0	-		0	1,160,000	
23 - CITY ATTORNEY'S OFFICE	2,171,781	2,125,634	0	0	2,125,634	46,147	1
1.3.023.01.080.06 - ATTY:CN LEGAL-CITY ATTORNEY OF	2,171,781	2,125,634	0	0	2,125,634	46,147	
25 - PUBLIC UTILITIES COMMISSION SEWER	(2,925,296)	0	0	0	_,,	(2,925,296)	
1.3.025.09.040.02 - STS.1256: SITE UTILITIES SFPUC SEWER MAIN	(2,925,296)	0	0	0	0	(2,925,296)	<u></u>
26 - PLANNING	137,062	26,697	0	0	26,697	110,365	
1.3.026.01.080.06 - CM:CTYCO-PLANNING DEPARTMENT	137,062	26,697	0	0	26,697	110,365	
28 - PUBLIC UTILITIES COMMISSION WATER	4,242,012	,	135	107	,	116,253	
	4,242,012	4,125,653		0	4,125,759	,	
1.3.028.02.040.02 - CM:CTYCO-PUBLIC UTIL COMM. (PUC)	Ŭ	4,745			4,745	(4,745)	(
1.3.028.02.040.08 - PUC: FIELD OPERATIONS TUNNEL	398,400	510,208		0	510,208	(111,808)	,
1.3.028.02.080.04 - PUC:MTA CSP CN1252 [470465]	105,000	91,587		0	91,587	13,413	J
1.3.028.03.040.02 - PUC:CDD CONTRACT 1300/UMS SUPPORT	606,354	632,056		0	632,056	(25,702)	)
1.3.028.03.080.04 - PUC:CMB CONTRACT 1300/UMS INSPECTION	230,000	34,508		0	34,508	195,492	
1.3.028.04.040.02 - PUC:CDD CONTRACT 1300/CTS SUPPORT	271,755	201,959		0	201,959	69,796	
1.3.028.04.080.04 - PUC:CMB CONTRACT 1300/CTS INSPECTION	115,000	55,773		0	55,773	59,227	
1.3.028.05.040.02 - PUC:CDD CONTRACT 1300/YBM SUPPORT	450,282 Page 2 of 10	492,388	135	107	492,495	(42,213)	)

		ACTUAL COSTS					
[A] Cost Account Description	[B]	[C]	[D]	[E]	<b>[F]</b>	[G]	COST
	August 2019 Budget (YOE)	PRIOR MONTH Total	PRIOR MONTH Monthly	CURRENT Monthly	CURRENT Total	VARIANCE (B - F)	REPORT NOTES
1.3.028.05.080.04 - PUC:CMB CONTRACT 1300/YBM INSPECTION	184,000	98,643	0	0	98,643	85,357	
1.3.028.06.040.02 - PUC:CMB CONTRACT 1300/SFWD AWSS MATERIAL	225,079	249,247	0	0	249,247	(24,168)	)
1.3.028.07.040.02 - PUC:PUC CDD WATER CONNECTION CONTRACT 1250	248,035	291,501	0	0	291,501	(43,466)	)
1.3.028.07.080.04 - PUC:PUC CMB INSPECTION CONTRACT 1250	74,468	113,844	0	0	113,844	(39,376)	)
1.3.028.08.040.02 - PUC:PUC CDD WATER CONNECTION CONTRACT 1251 [445]	340,310	318,130	0	0	318,130	22,180	
1.3.028.08.080.04 - PUC:PUC CMB INSPECTION CONTRACT 1251	266,252	289,424	0	0	289,424	(23,172)	)
1.3.028.09.040.02 - PUC:CMB CONTRACT 1300/STS SUPPORT	520,077	484,348	0	0	484,348	35,729	
1.3.028.09.080.04 - PUC:CMB CONTRACT 1300/STS INSPECTION	207,000	257,294	0	0	257,294	(50,294)	)
32 - DPW - IDC ENGINEERING (HYDRAULIC)	1,150,459	541,451	0	1,118	542,569	677,906	
1.3.032.01.080.04 - CM:DPW:1424J-BUREAU OF ENGINEERING (BOE) [AB12]	(285,405)	(285,405)	0	0	(285,405)	0.00	
1.3.032.03.080.04 - DPW IDC HYDRAULIC CN1300 UMS SUPPORT	297,938	120,498	0	723	121,220	176,718	
1.3.032.04.080.04 - DPW IDC HYDRAULIC CN1300 CTS SUPPORT	295,639	22,125	0	0	22,125	273,514	
1.3.032.05.080.04 - DPW IDC HYDRAULIC CN1300 YBM SUPPORT	301,882	56,585	0	396	56,981	244,901	
1.3.032.06.080.04 -1424J-BOE LABOR [PWE1X5MPFUNA.CPT544112B112]	85,275	85,275	0	0	85,275	0	53
1.3.032.06.080.04-1424J-BOE LABOR [PWE1X5MPFUNA.CPT544112C112]	109,658	109,658	0	0	109,658	0	54
1.3.032.06.080.04 -1424J-BOE LABOR [PWE1X5MPFUNA.CPT544112D112]	15,791	15,791	0	0	15,791	0	55
1.3.032.06.080.04 -1424J-BOE LABOR [PWE1X5MPFUNA.CPT544112E112]	11,193	11,193	0	0	11,193	0	56
1.3.032.06.080.04 -1424J-BOE LABOR [PWE1X5MPFUNA.CPT544112F112]	107,798	107,798	0	0	107,798	0	57
1.3.032.06.080.04 -1424J-BOE LABOR [PWE1X5MPFUNA.CPT544112G112]	21,690	47,917	0	0	47,917	(26,227)	58
1.3.032.08.080.04 - DPW.HYRDDPW-BOE IDC ENG SVC DC	9,000	0	0	0	0	9,000	
1.3.032.09.080.04 - DPW IDC HYDRAULIC CN1300 STS SUPPOR	180,000	250,016	0	0	250,016	(70,016)	)
34 - DPW - IDC CONSTRUCTION (CAPITAL)	6,703,969	6,345,071	0	0	6,345,071	358,898	
1.3.034.01.080.04 - DPW:BCM LABOR [2113]	2,140,142	2,140,142	0	0	2,140,142	0	
1.3.034.02.080.04 - DPW:CONSTR:1252 CM [CD12]	1,207,603	1,207,603	0	0	1,207,603	0	
1.3.034.02.080.04 - DPW:CONSTR:1252 CM [13AC12]	138,397	138,397	0	0	138,397	0	
1.3.034.06.080.04 - DPW:SITE ASSESSMENT & REMEDIATION (SAR) [132112]	506,858	506,858	0	0	506,858	0	
1.3.034.06.080.04 - DPW:CONSTR:1300 CM [13CP12]	2,710,969	2,352,071	0	0	2,352,071	358,898	
36 - DPW - BSM INFRASTRUCTURE (MAPPING)	465,562	158,741	0	0	158,741	306,821	
1.3.036.01.080.04 - DPW:MPPG:DPW-BUREAU OF ST USE	367,129	32,680	0	0	32,680	334,449	
1.3.036.02.080.04 - DPW:MPPG:1300-DPW-BUREAU OF ST USE [13CG12]	50,000	33,084	0	0	33,084	16,916	
1.3.036.02.080.06 - DPW:MPPG:DPW-BUREAU OF ST USE [13CF]	48,433	92,977	0	0	92,977	(44,544)	)
37 - DPW - PCS MATERIAL TESTING LABORATORY	83,100	0	0	0	0	83,100	
1.3.037.01.080.07 - DPW.MTL.LABDPW-MATERIAL TESTIN	83,100	0	0	0	0	83,100	
39 - DPW - PCS SITE ASSESSMENT & REMEDIATION (SAR)	613,853	438,455	0	0	438,455	175,398	
1.3.039.01.080.04 - DPW:SITE ASSESSMENT & REMEDIATION (SAR) [2213]	92,459	92,459	0	0	92,459	0	
1.3.039.01.080.04 - DPW:SITE ASSESSMENT & REMEDIATION (SAR) [2250]	78,400	78,400	0	0	78,400	0	
1.3.039.01.080.04 -DPW:SITE ASSESSMENT & REMEDIATION (SAR) [2257]	151,515	151,515	0	0	151,515	0	
1.3.039.01.080.04 - DPW:SITE ASSESSMENT & REMEDIATION (SAR) [2313]	24,343	24,343	0	0	24,343	0	
1.3.039.01.080.04 - DPW:SITE ASSESSMENT & REMEDIATION	58,757	10,109	0	0	10,109	48,648	
1.3.039.01.080.04 - DPW:SITE ASSESSMENT & REMEDIATION (SAR) [CE13]	31,367	31,367	0	0	31,367	0	
1.3.039.01.080.04 - DPW:SITE ASSESSMENT & REMEDIATION (SAR) [CH13]	100,000	8,621	0	0	8,621	91,379	
1.3.039.01.080.04 - DPW:SITE ASSESSMENT & REMEDIATION (SAR)	17,000	0	0	0	0	17,000	
1.3.039.02.080.04 - DPW: SITE ASSESSMENT & REMEDIATION (SAR) - CN1252 [13CE11]	18,632	16,880	0	0	16,880	1,753	
1.3.039.02.080.04 - DPW: SITE ASSESSMENT & REMEDIATION (SAR) - CN1300 [13CH11]	41,379	24,761	0	0	24,761	16,618	
46 - MACY'S WEST - SFPUC SEWER WORK	258,202	258,202	0	0	258,202	0	

-			ACTUA	L COSTS			
[A] Cost Account Description	[B]	[C]	[D]	[E]	[F]	[G]	COST
	August 2019 Budget (YOE)	PRIOR MONTH Total	PRIOR MONTH Monthly	CURRENT Monthly	CURRENT Total	VARIANCE (B - F)	REPOR NOTE
1.3.046.08.040.02 - MCY.SWRC. CONTRACT: MACY'S-SEW	258,202	258,202	0	0	258,202	0	
51 - 821 HOWARD STREET	770,843	634,747	115	1,116	635,863	134,980	
1.3.051.01.080.03 - ODC.HWRD:ODCs - 821 HOWARD STR	696,753	601,635	115	0	601,635	95,118	
1.3.051.02.080.04 - ODC.HWRD:ODCs - TUNNEL CONTRACT 1252	10,000	1,056	0	0	1,056	8,944	
1.3.051.06.080.04 - ODC.HWRD:ODCs - STATION CONTRACT 1300	55,000	21,134	0	1,116	22,250	32,750	
1.3.051.06.080.04 - ODC.HWRD:W/MTA INST WTR SVC @ STS&YBM TRAILER	9,090	10,923	0	0	10,923	(1,833)	
55 - 651 BRANNAN	10,348	10,348	0	0	10,348	0	
1.3.055.01.080.03 - CM:ODCs - 651 BRANNAN STREET	10,348	10,348	0	0	10,348	0	59
63 - CENTRAL SUBWAY PARTNERSHIP - AECOM-EPC JV CONTRACT 149	65,720,187	55,574,364	1,198,778	1,198,779	56,773,143	8,947,044	
1.3.063.01.080.03 - CM:PM:AECOM.CS149 OM-EPC JV CS149-PM	5,017,804	5,017,804	0	0	5,017,804	0	60
1.3.063.01.080.04 - CM:AECOM.CS149OM-EPC JV CS-149 [3B]	1,969,213	1,969,213	0	0	1,969,213	(0)	
1.3.063.01.080.04 - CM:AECOM.CS149OM-EPC JV CS-149 [3E]	6,386,250	6,386,250	0	0	6,386,250	(0)	
1.3.063.01.080.03 - CM:AECOM.CS149OM-EPC JV CS-149 [3E][PM]	1,596,563	1,596,563	0	0	1,596,563	0	
1.3.063.01.080.04 - CM:AECOM.CS149OM-EPC JV CS-149 [3F]	4,101,465	4,101,466	0	0	4,101,466	(0)	
1.3.063.01.080.03 - CM:AECOM.CS149OM-EPC JV CS-149 [3F][PM]	1,025,366	1,025,366	0	0	1,025,366	0	
1.3.063.01.080.04 - CM:AECOM.CS149OM-EPC JV CS-149 [3G]	5,167,381	5,167,381	0	0	5,167,381	(0)	
1.3.063.01.080.03 - CM:AECOM.CS149OM-EPC JV CS-149 [3G][PM]	1,291,845	1,291,845	0	0	1,291,845	(0)	
1.3.063.01.080.04 - CM:AECOM.CS149OM-EPC JV CS-149 [3H]	4,380,849	4,380,849	0	0	4,380,849	(0)	
1.3.063.01.080.03 - CM:AECOM.CS149OM-EPC JV CS-149 [3H][PM]	1,095,212	1,095,212	0	0	1,095,212	(0)	
1.3.063.01.080.04 - CM:AECOM.CS149OM-EPC JV CS-149 [3i]	7,310,184	9,404,116	959,023	959,023	10,363,140	(3,052,956)	
1.3.063.01.080.03 - CM:AECOM.CS149OM-EPC JV CS-149 [3i][PM]	2,590,785	2,351,029	239,756	239,756	2,590,785	0	
1.3.063.01.080.04 - CM:AECOM.CS149OM-EPC JV CS-149 [3j]	7,000,000	0	0	0	0	7,000,000	
1.3.063.01.080.03 - CM:AECOM.CS149OM-EPC JV CS-149 [3j][PM]	2,000,000	0	0	0	0	2,000,000	
1.3.063.01.080.04 - CM:AECOM.CS149OM-EPC JV CS-149 [9B]	11,042	11,042	0	0	11,042	0	
1.3.063.01.080.04 - CM:AECOM.CS149OM-EPC JV CS-149 [9D]	515,694	515,694	0	0	515,694	(0)	
1.3.063.01.080.04 - CM:AECOM.CS149OM-EPC JV CS-149 [9E]	523,943	523,943	0	0	523,943	0	
1.3.063.01.080.04 - CM:AECOM.CS149OM-EPC JV CS-149 [9F]	461,196	461,196	0	0	461,196	0	
1.3.063.01.080.04 - CM:AECOM.CS149OM-EPC JV CS-149 [9G]	501,912	501,912	0	0	501,912	0	
1.3.063.01.080.04 - CM:AECOM.CS149OM-EPC JV CS-149 [9H]	1,219,093	1,219,093	0	0	1,219,093	(0)	
1.3.063.01.080.04 - CM:AECOM.CS149OM-EPC JV CS-149 [9i]	2,974,444	2,974,444	0	0	2,974,444	0	
1.3.063.01.080.04 - CM:AECOM.CS149OM-EPC JV CS-149 [9j]	3,000,000	0	0	0	0	3,000,000	
1.3.063.01.080.04 - FD:CM:EPC JV CS49-PM [123A]	5,579,945	5,579,945	0	0	5,579,945	0	
1.3.063.97.080.03 - AECOM.CS149 ALLOCAT CONTING	0					0	
64 - CN1300 JOB READINESS PROGRAM	1,060,000	956,145	0	0	956,145	103,855	61
1.3.064.06.040.08 - CN1300 JOB READINESS PROGRAM	1,060,000	956,145	0	0	956,145	103,855	<u> </u>
67 - HILL INTERNATIONAL CONTRACT 156	3,031,391	2,910,922	0	104,709	3,015,631	15,760	<u> </u>
1.3.067.01.080.03 - HILL.CS156:HILL INTL. CS-156 [1336]	920,426	920,426	0	0	920,426	0	
1.3.067.01.080.03 - HILL.CS156:HILL INTL. CS-156 [1337]	533,148	533,148		0	533,148	0	
1.3.067.01.080.03 - HILL.CS156:HILL INTL. [1330]	127,261	127,261	0	0	127,261	0	
1.3.067.01.080.03 - HILL INTERNATIONAL CS156 AWP 2016 [68CPT5441340.CPT5441340]	883,631	883,631	0	0	883,631	(0)	
1.3.067.01.080.03 - HILL INTERNATIONAL CS156 AWP 2017 [68CPT5441346.CPT5441346]	566,925	446,457	0	104,709	551,166	15,759	
59 - BAYLAND SOIL PROCESS CONTRACT 175	500,000	255,144	0	0	255,144	244,856	62
1.3.069.06.040.01 - BAYLAND.CS175:BAYLAND SOIL PROCESS [133K]	500,000	255,144	0	0	255,144	244,856	
71 - TUNNEL/UTILITIES - CONTRACT # CONTRACT 155-1	2,158,846	2,098,874	0	0	2,098,874	59,972	
1.3.071.01.080.04 - CM: CS155.1 DESIGN SUPPORT DURING CM [1232]	0	(87,201)	0	0	(87,201)	87,201	63

	ACTUAL COSTS						
[A] Cost Account Description	[B]	[C]	[D]	[E]	<b>[F]</b>	[G]	COCT
	August 2019 Budget (YOE)	PRIOR MONTH Total	PRIOR MONTH Monthly	CURRENT Monthly	CURRENT Total	VARIANCE (B - F)	COST REPOF NOTE
1.3.071.02.080.04 - CM: CS155.1 DESIGN SUPPORT DURING CM [1332]	2,158,846	2,186,076	0	0	2,186,076	(27,230)	)
72 - STATIONS - CONTRACT # CONTRACT 155-2	14,612,416	17,776,121	390,915	818,030	18,594,151	(3,981,735)	)
1.3.072.01.080.04 - CM: CS155.2 DESIGN SUPPORT DURING CM [1233]	51,351	56,566	761	1,766	58,332	(6,981)	64
1.3.072.01.080.04 - CM: CS155.2 DESIGN SUPPORT DURING CM [1333]	14,561,065	17,719,556	390,154	816,263	18,535,819	(3,974,754)	)
73 - SYSTEMS/INTEGRATION - CONTRACT 155-3	4,828,269	4,428,855	27,716	46,966	4,475,821	352,448	
1.3.073.01.080.04 - CM: CS155.3 DESIGN SUPPORT DURING CM [1236]	90,000	89,791	0	0	89,791	209	
1.3.073.01.080.04 - CM: CS155.3 DESIGN SUPPORT DURING CM [1334]	4,738,269	4,339,064	27,716	46,966	4,386,030	352,239	
81 - UTILITIES RELOCATION #1 (PORTAL & MOS) - CONTRACT 1250	11,968,150	11,968,150	0	0	11,968,150	0	
1.3.081.07.040.01 - UR1.CONTRACT 1250:SITEWORK: DEMOLIT	167,458	167,458	0	0	167,458	0	
1.3.081.07.040.02 - UR1.CONTRACT 1250:SITEWORK: UTILITI	10,099,341	10,099,341	0	0	10,099,341	0	
1.3.081.07.040.03 - UR1.CONTRACT 1250:SITEWORK:HAZMAT	453,321	453,321	0	0	453,321	0	
1.3.081.07.040.08 - UR1.CONTRACT 1250:SITEWORK:TEMPORAR	1,248,030	1,248,030	0	0	1,248,030	0	
32 - UTILITIES RELOCATION #2 (UMS) - CONTRACT 1251	20,669,081	20,669,081	0	0	20,669,081	(0)	65
1.3.082.08.040.01 - UR2.CONTRACT 1251:SITEWORK: DEMOLIT	752,240	752,240	0	0	752,240	0	
1.3.082.08.040.02 - UR2.CONTRACT 1251:SITEWORK:UTILITI	10,202,543	10,202,543	0	0	10,202,543	(0)	)
1.3.082.08.040.03 - UR2.CONTRACT 1251:SITEWORK:HAZMAT	172,712	172,712	0	0	172,712	0	
1.3.082.08.040.05 - UR2.CONTRACT 1251:SITEWORK: STRUCTU	2,706,431	2,706,431	0	0	2,706,431	0	
1.3.082.08.040.06 - UR2.CONTRACT 1251:SITEWORK:PEDESTRA	319,317	319,317	0	0	319,317	0	
1.3.082.08.040.07 - UR2.CONTRACT 1251:SITEWORK:AUTO/BUS	190,362	190,362	0	0	190,362	0	
1.3.082.08.040.08 - UR2.CONTRACT 1251:SITEWORK:TEMP FAC	6,325,476	6,325,476	0	0	6,325,476	0	
GUIDEWAY TUNNELS TOTAL	233,511,253	233,511,253	0	0	233,511,253	0	
33 - GUIDEWAY TUNNELS - CONTRACT # 1252 BASE	233,584,015	233,584,015	0	0	233,584,015	0	66
1.3.083.02.010.06 - CONTRACT 1252:GUIDEWAY:UNDERGRN'D CUT	60,446,425	60,446,425	0	0	60,446,425	0	
1.3.083.02.010.07 - CONTRACT 1252:GUIDEWAY:UNDERGROUND	105,423,090	105,423,090	0	0	105,423,090	0	
1.3.083.02.020.03 - CONTRACT 1252: STATIONS: UNDERGROUND	21,685,000	21,685,000	0	0	21,685,000	0	
1.3.083.02.040.01 - CONTRACT 1252:SITEWORK:DEMO CLEARING	2,440,000	2,440,000	0	0	2,440,000	0	
1.3.083.02.040.02 - CONTRACT 1252:SITEWORK:UTILITIES & RE	10,895,000	10,895,000	0	0	10,895,000	0	
1.3.083.02.040.03 - CONTRACT 1252:SITEWORK:HAZMAT&MITIGAT	200,000	200,000	0	0	200,000	0	
1.3.083.02.040.04 - CONTRACT 1252:SITEWORK:ENVIRON. MITIG	300,000	300,000	0	0	300,000	0	
1.3.083.02.040.06 - CONTRACT 1252:SITEWORK:PED/BIKE ACCES	50,000	50,000	0	0	50,000	0	
1.3.083.02.040.07 - CONTRACT 1252:SITEWORK:AUTO/BUS ACCES	1,345,000	1,345,000	0	0	1,345,000	0	
1.3.083.02.040.08 - CONTRACT 1252:SITEWORK:TEMP FACILITIE	30,799,500	30,799,500	0	0	30,799,500	0	
33 - GUIDEWAY TUNNELS - CONTRACT # 1252 CMODs	(72,762)	(72,762)	0	0	(72,762)	0	67
1.3.083.83.010.06 - CONTRACT 1252: CONTRACT MOD	112,251	112,251	0	0	112,251	0	
1.3.083.83.010.07 - CONTRACT 1252: CONTRACT MOD	1,810,094	1,810,094	0	0	1,810,094	0	
1.3.083.83.020.03 - CONTRACT 1252: CONTRACT MOD	1,004,156	1,004,156	0	0	1,004,156	0	
1.3.083.83.040.02 - CONTRACT 1252: CONTRACT MOD	1,035,588	1,035,588	0	0	1,035,588	(0)	)
	453,475	453,475		0	453,475	0	
1.3.083.83.040.03 - CONTRACT 1252: CONTRACT MOD			0	0	-4,488,326	0	
1.3.083.83.040.08 - CONTRACT 1252: CONTRACT MOD	(4,488,326)	(4,488,326)		ł.	1,100,520		
1.3.083.83.040.08 - CONTRACT 1252: CONTRACT MOD 1.3.083.93.010.07 - CONTRACT 1252: TUNNEL ALLOC CONTING	(4,488,326) 0	0	0	0	0	0	68
1.3.083.83.040.08 - CONTRACT 1252: CONTRACT MOD		(4,488,326) 0 727,054,523	0	ł.	0 735,065,802	0 <b>126,573,889</b>	
1.3.083.83.040.08 - CONTRACT 1252: CONTRACT MOD 1.3.083.93.010.07 - CONTRACT 1252: TUNNEL ALLOC CONTING	(4,488,326) 0	0	0	0	0	0 <b>126,573,889</b> 25,662,815	69
1.3.083.83.040.08 - CONTRACT 1252: CONTRACT MOD 1.3.083.93.010.07 - CONTRACT 1252: TUNNEL ALLOC CONTING CONTRACT 1300 - STATIONS, TRACKWORK AND SYSTEMS TOTAL	(4,488,326) 0 861,639,691	0 727,054,523	0 <b>7,971,610</b> 2,587,666	0 <b>8,011,279</b>	0 <b>735,065,802</b>	25,662,815 20,078,238	69 21
1.3.083.83.040.08 - CONTRACT 1252: CONTRACT MOD         1.3.083.93.010.07 - CONTRACT 1252: TUNNEL ALLOC CONTING         CONTRACT 1300 - STATIONS, TRACKWORK AND SYSTEMS TOTAL         84 - UNION SQUARE/MARKET STREET STATION (UMS) - WORK PACKAGE 1253	(4,488,326) 0 <b>861,639,691</b> 294,030,590	0 727,054,523 267,009,277 231,786,239 7,075,213	0 7,971,610 2,587,666 1,607,694 472,784	0 <b>8,011,279</b> 1,358,498	0 <b>735,065,802</b> 268,367,775	25,662,815	69 21

		ACTUAL COSTS					
[A] Cost Account Description	[B]	[C]	[D]	[E]	[F]	[G]	COST
	August 2019 Budget (YOE)	PRIOR MONTH Total	PRIOR MONTH Monthly	CURRENT Monthly	CURRENT Total	VARIANCE (B - F)	COST REPOR NOTES
1.3.084.03.040.02 - UMS.1253: SITE UTILITIES UTIL	4,360,395	3,913,988	0	0	3,913,988	446,407	
1.3.084.03.040.03 - UMS.1253: HAZARDOUS MATERIALS	550,000	456,349	6,538	(38,031)	418,318	131,682	
1.3.084.03.040.04 - UMS.1253: ENVIRONMENTAL MITIGA	244,500	244,500	0	0	244,500	0	
1.3.084.03.040.06 - UMS.1253: PEDESTRIAN/BIKE	18,969	16,501	0	0	16,501	2,468	
1.3.084.03.040.07 - UMS.1253: AUTOMOBILE BUS ACCE	1,158,410	1,048,634	150,000	0	1,048,634	109,776	
1.3.084.03.040.08 - UMS.1253: TEMPORARY FACILITIES	11,139,701	10,494,589	284,940	0	10,494,589	645,112	
1.3.084.03.050.02 - UMS.1253: TRAFFIC SIGNALS AND	4,773,076	4,773,076	0	0	4,773,076	0	
1.3.084.03.050.03 - UMS.1253: TRACTION POWER SUPPL	1,815,534	768,534	0	31,250	799,784	1,015,750	
1.3.084.03.050.04 - UMS.1253: TRACTION POWER DISTR	216,957	67,178	0	0	67,178	149,779	
1.3.084.03.050.05 - UMS.1253: COMMUNICATIONS	1,134,314	292,888	65,710	500	293,388	840,926	
84 - UNION SQUARE/MARKET STREET STATION (UMS) CMODs	7,052,370	6,743,475	627,081	221,766	6,965,241	87,129	
1.3.084.84.020.03 - CMOD:UMS.1253: UNDERGROUD STATION	1,832,330	1,809,040	0	0	1,809,040	23,290	
1.3.084.84.020.07 - CMOD:UMS.1253: ELEVATORS, ESCALATORS	490,000	490,000	0	0	490,000	0	
1.3.084.84.040.01 - CMOD:UMS.1253: DEMOLITION CLEARING	944,987	944,987	0	0	944,987	0	
1.3.084.84.040.02 - CMOD:UMS.1253: SITE UTILITIES UTIL	2,578,071	2,514,233	627,081	0	2,514,233	63,838	
1.3.084.84.040.03 - CMOD:UMS.1253: HAZARDOUS MATERIALS	349,730	127,964	0	221,766	349,730	0	
1.3.084.84.040.08 - CMOD:UMS.1253: TEMPORARY FACILITIES	809,103	809,102	0	0	809,102	1	
1.3.084.84.050.05 - CMOD:UMS.1253: COMMUNICATIONS	48,149	48,149	0	0	48,149	0	
1.3.084.94.020.03 - UMS.1253: AC: ALLOC CONTING	12,947,630	0	0	0	0	12,947,630	41
85 - CHINATOWN STATION (CTS) - WORK PACKAGE 1254	247,567,810	208,043,882	2,976,553	2,556,213	210,600,095	36,967,715	
1.3.085.04.010.07 - CTS.1254: GUIDEWAY: UNDERGROUND TUNNEL	76,417,579	76,417,579	0	0	76,417,579	0	
1.3.085.04.020.03 - CTS.1254: UNDERGROUND STATION	133,001,053	100,912,934	2,861,043	2,299,976	103,212,910	29,788,143	
1.3.085.04.020.07 - CTS.1254: ELEVATORS ESCALATOR	6,812,856	2,829,255	0	145,000	2,974,255	3,838,601	
1.3.085.04.040.01 - CTS.1254: DEMOLITION CLEARING	400,000	400,000	0	0	400,000	0	
1.3.085.04.040.02 - CTS.1254: SITE UTILITIES UTIL	6,001,718	5,101,334	0	82,754	5,184,088	817,630	
1.3.085.04.040.03 - CTS.1254: HAZARDOUS MATERIALS	350,000	290,998	0	(51,644)	239,354	110,646	
1.3.085.04.040.04 - CTS.1254: ENVIRONMENTAL MITIGA	325,665	298,574	92,510	0	298,574	27,091	
1.3.085.04.040.06 - CTS.1254: PEDESTRIAN/BIKE	15,000	0	0	0	0	15,000	
1.3.085.04.040.07 - CTS.1254: AUTOMOBILE BUS ACCE	225,677	29,500	0	21,377	50,877	174,800	
1.3.085.04.040.08 - CTS.1254: TEMPORARY FACILITIES	16,571,322	16,561,477	0	0	16,561,477	9,845	
1.3.085.04.050.02 - CTS.1254: TRAFFIC SIGNALS AND	1,599,593	1,518,455	0	36,250	1,554,705	44,888	
1.3.085.04.050.03 - CTS.1254: TRACTION POWER SUPPL	4,063,927	3,129,827	22,500	22,500	3,152,327	911,600	
1.3.085.04.050.04 - CTS.1254: TRACTION POWER DISTRIBUTION	124,481	81,940	0	0	81,940	42,541	
1.3.085.04.050.05 - CTS.1254: COMMUNICATIONS	1,658,938	472,008	500	0	472,008	1,186,930	
85 - CHINATOWN STATION (CTS) CMODs	11,599,633	11,017,535	0	0	11,017,535	582,099	71
1.3.085.85.020.03 - CMOD:CTS.1254: UNDERGROUND STATION	1,201,478	1,126,478	0	0	1,126,478	75,000	
1.3.085.85.040.01 - CMOD:CTS.1254: POWER POLE	155,956	148,212	0	0	148,212	7,744	
1.3.085.85.040.02 - CMOD:CTS.1254: SITE UTILITIES UTIL	4,022,598	3,996,251	0	0	3,996,251	26,347	1
1.3.085.85.040.03 - CMOD:CTS.1254: HAZARDOUS MATERIALS	3,895,399	3,895,396	0	0	3,895,396	3	
1.3.085.85.040.08 - CMOD:CTS.1254: TEMPORARY FACILITIES	2,324,202	1,851,198	0	0	1,851,198	473,004	
1.3.085.95.020.03 - CTS.1254: AC: ALLOC CONTING	(1,599,633)	0	0	0	0	(1,599,633)	72
86 - YERBA BUENA MOSCONE STATION (YBM) - WORK PACKAGE 1255	158,089,000	141,837,810	919,122	943,065	142,780,875	15,308,125	
1.3.086.05.020.03 - YBM.1255: UNDERGROUND STATION	118,405,840	107,465,188	424,629	569,802	108,034,990	10,370,850	
1.3.086.05.020.07 - YBM.1255: ELEVATORS ESCALATOR	5,333,287	4,035,490	90,954	298,537	4,334,027	999,260	
1.3.086.05.040.01 - YBM.1255: DEMOLITION CLEARING	657,000	657,000	0	0	657,000	0	

		ACTUAL COSTS					
[A] Cost Account Description	[B]	[C]	[D]	[E]	[F]	[G]	COST
	August 2019 Budget (YOE)	PRIOR MONTH Total	PRIOR MONTH Monthly	CURRENT Monthly	CURRENT Total	VARIANCE (B - F)	REPOR NOTE
1.3.086.05.040.02 - YBM.1255: SITE UTILITIES UTIL	7,163,278	7,154,151	0	0	7,154,151	9,127	
1.3.086.05.040.03 - YBM.1255: HAZARDOUS MATERIALS	2,629,439	2,544,553	93,296	34,614	2,579,167	50,272	73
1.3.086.05.040.04 - YBM.1255: ENVIRONMENTAL MITIGA	100,000	77,323	17,002	0	77,323	22,677	
1.3.086.05.040.06 - YBM.1255: PEDESTRIAN/BIKE	16,665	1	0	0	1	16,664	
1.3.086.05.040.07 - YBM.1255: AUTOMOBILE BUS ACCE	1,542,725	1,480,613	0	0	1,480,613	62,112	
1.3.086.05.040.08 - YBM.1255: TEMPORARY FACILITIES	15,564,753	13,112,053	118,786	21,362	13,133,415	2,431,338	
1.3.086.05.050.02 - YBM.1255: TRAFFIC SIGNALS AND	1,726,492	1,723,992	0	0	1,723,992	2,500	
1.3.086.05.050.03 - YBM.1255: TRACTION POWER SUPPL	3,708,425	2,707,974	112,000	18,750	2,726,724	981,701	
1.3.086.05.050.05 - YBM.1255: COMMUNICATIONS	1,241,096	879,472	62,455	0	879,472	361,624	
86 - YERBA BUENA MOSCONE STATION (YBM) CMODs	3,098,521	2,004,924	173,444	434,573	2,439,497	659,024	
1.3.086.86.020.03 - CMOD:YBM.1255: UNDERGROUND STATION	(1,324,968)	(1,324,968)	0	0	(1,324,968)	0	
1.3.086.86.020.07 - CMOD:YBM.1255: ELEVATORS ESCALATOR	210,055	168,396	69,368	0	168,396	41,659	
1.3.086.86.040.01 - CMOD:YBM.1255: DEMOLITION CLEARING	266,386	259,386	0	0	259,386	7,000	73
1.3.086.86.040.02 - CMOD:YBM.1255: SITE UTILITIES UTIL	3,570,282	2,550,468	104,076	434,573	2,985,041	585,241	
1.3.086.86.040.03 - CMOD:YBM.1255: HAZARDOUS MATERIALS	150,828	150,828	0	0	150,828	0	
1.3.086.86.040.04 - CMOD:YBM.1255: ENVIRONMENTAL MITIGA	102,734	102,734	0	0	102,734	0	
1.3.086.86.040.06 - CMOD:YBM.1255: PEDESTRIAN/BIKE	35,489	10,365	0	0	10,365	25,124	
1.3.086.86.040.08 - CMOD:YBM.1255: TEMPORARY FACILITIES	87,715	87,715	0	0	87,715	0	
1.3.086.96.020.03 - YBM.1255: AC: ALLOC CONTING	1,901,480	0	0	0	0	1,901,480	74
87 - SURFACE TRACKWORK AND SYSTEMS -WORK PACKAGE 1256	139,989,000	87,566,838	687,744	2,497,164	90,064,002	49,924,998	
1.3.087.09.010.02 - STS.1256: GUIDEWAY: AT-GRADE SEMI-EXCLUSIVE (ALLOWS CROSS	2,860,000	2,668,250	9,500	35,500	2,703,750	156,250	
1.3.087.09.010.06 - STS.1256: GUIDEWAY: UNDERGROUND CUT & CVR	9,257,731	5,204,248	0	690,428	5,894,676	3,363,055	
1.3.087.09.010.07 - STS.1256: GUIDEWAY: UNDERGROUN	16,723,552	13,996,544	37,667	801,654	14,798,198	1,925,354	
1.3.087.09.010.09 - STS.1256: TRACK DIRECT FIXATION	6,761,089	6,492,658	80,250	151,500	6,644,158	116,932	
1.3.087.09.010.12 - STS.1256: TRACK: SPECIAL	4,449,637	4,449,637	0	0	4,449,637	0	
1.3.087.09.020.01 - STS.1256: AT-GRADE STATION	7,602,857	3,974,473	74,607	427,949	4,402,422	3,200,435	
1.3.087.09.040.02 - STS.1256: SITE UTILITIES, UTILITY RELOCA	17,464,046	14,655,379	0	0	14,655,379	2,808,667	
1.3.087.09.040.03 - STS.1256: HAZARDOUS MATERIALS	200,000	163,004	0	0	163,004	36,996	73
1.3.087.09.040.04 - STS.1256: ENVIRONMENTAL MITIGATION	50,000	49,000	0	0	49,000	1,000	73
1.3.087.09.040.07 - STS.1256: AUTOMOBILE BUS ACCE	2,116,925	2,031,924	0	0	2,031,924	85,001	
1.3.087.09.040.08 - STS.1256: TEMPORARY FACILITIES	13,896,832	11,953,454	0	10,000	11,963,454	1,933,377	
1.3.087.09.050.01 - STS.1256: TRAIN CONTROL AND SIGNALS	27,543,451	7,575,753	0	0	7,575,753	19,967,698	
1.3.087.09.050.02 - STS.1256: TRAFFIC SIGNALS AND	4,463,368	3,666,667	22,908	22,460	3,689,127	774,241	
1.3.087.09.050.03 - STS.1256: TRACTION POWER SUPPL	9,889,014	6,287,312	216,270	133,274	6,420,586	3,468,428	
1.3.087.09.050.04 - STS.1256: TRACTION POWER DISTRIBUTION	6,099,675	2,038,333	47,091	46,502	2,084,835	4,014,840	
1.3.087.09.050.05 - STS.1256: COMMUNICATIONS	7,996,237	1,510,321	159,451	167,397	1,677,718	6,318,519	
1.3.087.09.050.07 - STS.1256: CENTRAL CONTROL	2,614,586	849,881	40,000	10,500	860,381	1,754,205	
87 - SURFACE TRACKWORK AND SYSTEMS (STS) CMODs	(14,581,253)	2,830,782	0	0	2,830,782	(17,412,035)	)
1.3.087.89.040.01 - CMOD:STS.1256: DEMOLITION, CLEARING, EARTHWORK	399,000	399,000	0	0	399,000	0	
1.3.087.89.040.02 - CMOD:STS.1256: SITE UTILITIES, UTILITY RELOCA	1,482,322	1,328,566	0	0	1,328,566	153,756	
1.3.087.89.040.03 - CMOD:STS.1256: HAZARDOUS MATERIALS	18,221	18,219	0	0	18,219	2	
1.3.087.89.040.08 - CMOD:STS.1256: TEMPORARY FACILITIES	1,053,547	864,997	0	0	864,997	188,550	
1.3.087.89.050.01 - CMOD:STS.1256: TRAIN CONTROL	(17,776,769)	0	0	0	0	(17,776,769)	)
1.3.087.89.050.02 - CMOD:STS.1256: TRAFFIC SIGNALS AND	242,427	220,000	0	0	220,000	22,427	
1.3.087.99.020.01 - STS.1256: AC: ALLOC CONTING	1,544,543	0	0	0	0	1,544,543	75

—	ACTUAL COSTS							
[A] Cost Account Description	[ <b>B</b> ]	[C]	[D]	[E]	[F]	[G]	COCT	
	August 2019 Budget (YOE)	PRIOR MONTH Total	PRIOR MONTH Monthly	CURRENT Monthly	CURRENT Total	VARIANCE (B - F)	COST REPORT NOTES	
88 - STATIONS CONTRACT 1300	2,435,063	433,284	6,972	395,979	829,263	1,605,800		
1.3.088.06.080.04 - CN1300 CONSTRUCTION TRAILER [68CPT5441316.CPT5441316]	80,000	0	0	0	0	80,000		
1.3.088.06.080.04 - DT-CN1300 COMMUNICATIONS INSTALL [68CPT5441317.CPT5441317]	1,430,594	343,778	0	11,040	354,818	1,075,776		
1.3.088.06.080.04 - MTA Communications - Business Liaison to support CN1300 CON[68CPT544]	420,000	89,506	6,972	19,529	109,035	310,965		
1.3.088.06.080.04 - IT-CN1300 Installation [68CPT5441319.CPT5441319]	448,371	0	0	365,410	365,410	82,961		
1.3.088.06.080.04 - CN1300 Installation Mainteanance [68CPT5441320.CPT5441320]	25,000	0	0	0	0	25,000		
1.3.088.06.080.04 - DT Support - Stations [68CPT544135.CPT5441325]	31,098	0	0	0	0	31,098		
141 - CONSTRUCTION ADMINISTRATION	0	0	0	0	0	0		
142 - LEGAL/PERMITS	2,014,204	0	0	0	0	2,014,204		
1.3.142.01.080.06 - LGL.PRMTSF:LEGAL; PERMITS	2,014,204	0	0	0	0	2,014,204		
144 - STARTUP	8,300,329	0	0	0	0	8,300,329	Γ	
1.3.144.01.080.08 - STRT: STARTUP (SFMTA Transit)	6,941,907	0	0	0	0	6,941,907	1	
1.3.144.97.080.08 - STRTA: AC STARTUP ALLOC CONTIN	1,358,422	0			0	1,358,422		
151 - TEMPORARY LICENSE AGREEMENT	17,000	0	0	0	0	17,000	1	
1.3.151.01.080.06 - TEMP.LICPORARY LICENSE AGREEME	17,000	0	0	0	0	17,000		
170 - COMMUNICATIONS CONNECTIONS	10,599,579	0	0	32,098	32,098	10,567,482		
1.3.170.01.050.04 - COMM.CONNN:COMMUNICATION CONN	5,757,629	0	0	0	0	5,757,629	1	
1.3.170.01.050.05 - CSP Radio Design	641,950	0	0	32,098	32,098	609,853		
1.3.170.01.050.05 - CSP Radio Cable	377,788	0	0	0	0	377,788		
1.3.170.01.050.05 - CSP Radio Procurement	3,822,212	0	0	0	0	3,822,212		
181 - AON RISK INSURANCE CS 163	25,119,436	25,119,206	0	0	25,119,206	230		
1.3.181.01.040.08 - AON.CS163 AON RISK INS.	25,094,436	25,094,206	0	0	25,094,206	230		
1.3.181.01.080.03 - AON.CS171 AON RISK INS. STUDY	25,000	25,000	0	0	25,000	0		
191 - FARE COLLECTION CONTRACTOR	5,400,000	152,852	0	0	152,852	5,247,148	1	
1.3.191.01.050.06 - FARE.CONSUL:FARE COLLECTION	5,400,000	152,852	0	0	152,852	5,247,148	1	
192 - THALES T&S CENTRAL CONTROL	18,524,681	50,000	0	0	50,000	18,474,681	1	
1.3.192.01.050.01 - THALES T&S ATCS	487,972	50.000	0	0	50,000	437,972	1	
1.3.192.01.050.01 - CN1266-2 Advanced Train Control System (ATCS) - Implementation	14,611,285	0	0	0	0	14,611,285		
1.3.192.01.050.01 - CN1266-1 Advanced Train Control System (ATCS) - Equipment	3,425,424	0	0	0	0	3,425,424		
202 - JOC2-022.0	63,938	0	0	0	0	63,938	1	
1.3.202.01.040.02 - JOC2-022:15&22 POTHOLING UTIL1 LGHT FNDS	63,938	0	0	0	0	63,938	1	
203 - JOC2-029.0	53,317	0	0	0	0	53,317	-	
1.3.203.07.040.02 - JOC0292-029: RELOCATE VAULTS-S	53,317	0	0	0	0	53,317		
302 - PG&E	1.988.173	3,863,795	0	(104,709)	3,759,086	(1.770.913)	5	
1.3.302.03.050.03 - PGE PERMANENT POWER UMS	(2,350,000)	0	0	0	0	(2,350,000)	<u></u>	
1.3.302.03.050.03 - PGE POWER FEED UMS	2,959,826	1,294,573	0	0	1,294,573	1,665,253		
1.3.302.05.050.03 - PGE PERMANENT POWER CTS	(2,350,000)	1,22,1,375	0	0	1,22 1,375	(2,350,000)	)	
1.3.302.04.050.03 - PGE POWER FEED CTS	2,959,826	0	0	0	0	2,959,826		
1.3.302.05.050.03 - PGE PERMANENT POWER YBM	(2,368,540)	0	0	0	0	(2,368,540)	)	
1.3.302.05.050.03 - PGE POWER FEED YBM	3,125,222	2,569,222	0	(104,709)	2,464,513	660,709		
1.3.302.09.050.03 - PGE POWER FEED STS	11,839	_,,	0	0	_,,515	11,839		
331 - BAY AREA RAPID TRANSIT (BART)	951,356	471.063	0	0	471.063	480,293	†	
1.3.331.01.080.04 - CM:SFMTA LABOR-ENG SVCS-IRP/BART/SF	50,000	33,152		0	33,152	16,848	1	

	ACTUAL COSTS						
[A] Cost Account Description	[B]	[C]	[D]	[E]	<b>[F]</b>	[G]	000
	August 2019 Budget (YOE)	PRIOR MONTH Total	PRIOR MONTH Monthly	CURRENT Monthly	CURRENT Total	VARIANCE (B - F)	COST REPOR NOTE
1.3.331.01.080.06 - CM: BAY AREA RAPID TRANSIT (BART) [122A]	901,356	437,911	0	0	437,911	463,445	
333 - AMERICAN PUBLIC TRANSP. ASSOCIATION (APTA) CS-APTA	146,500	62,112	0	0	62,112	84,388	
1.3.333.01.080.03 - APTA:APTA - IRP [2G]	46,500	31,054	0	0	31,054	15,446	
1.3.333.01.080.03 - APTA:APTA - IRP [2C]	100,000	31,058	0	0	31,058	68,942	
334 - BART FARE COLLECTION SYSTEM	700,000	475,136	0	0	475,136	224,864	
1.3.334.01.050.06 - BART:BART FARE COLLECTION EQP	700,000	475,136	0	0	475,136	224,864	
401 - ECONOMIC AND WORKFORCE DEVELOPMENT (EWD)	17,600	17,600	0	0	17,600	0	
1.3.401.01.080.04 - EWD: MAYORS OFFICE ECON DEV	17,600	17,600	0	0	17,600	0	
402 - DEPARTMENT OF TECHNOLOGY	242,371	250,534	0	0	250,534	(8,163)	)
1.3.402.07.050.04 - DT:1UTL:COMM. CONNECTIONS	166,756	179,179	0	0	179,179	(12,423)	)
1.3.402.08.050.04 - DT:2UTL:COMM.CONNECTIONS	75,615	71,354	0	0	71,354	4,261	, 
404 - DEPARTMENT OF BUILDING INSPECTION (DBI)	1,204,081	1,204,081	0	0	1,204,081	0	
1.3.404.01.080.06 - DPT OF BUILDING INSPECTION	1,204,081	1,204,081	0	0	1,204,081	0	
491 - FORM B - REIMBURSEMENT	(12,227,954)	0	0	0	0	(12,227,954)	)
1.3.491.02.040.02 - FORMB - CONTRACT 1252 UTILITY REIMBUR	(254,050)	0	-		0	(254,050)	76
1.3.491.03.040.02 - FORMB - UMS:CONTRACT 1300 UTILITY REIMBURSEMENT	(528,370)	0			0	(528,370)	77
1.3.491.04.040.02 - FORMB - CTS:CONTRACT 1300 UTILITY REIMBURSEMENT	(451,703)	0			0	(451,703)	78
1.3.491.05.040.02 - FORMB - YBM:CONTRACT 1300 UTILITY REIMBURSEMENT	(100,000)	0			0	(100,000)	79
1.3.491.06.040.02 - FORMB - CONTRACT 1300 UTILITY REIMBUR	0	0			0	0	80
1.3.491.07.040.02 - FORMB - CONTRACT 1250 UTILITY REIMBUR	(2,275,419)	0			0	(2,275,419)	81
1.3.491.08.040.02 - FORMB - CONTRACT 1251 UTILITY REIMBUR	(7,618,412)	0			0	(7,618,412)	82
1.3.491.09.040.02 - FORMB - STS:CONTRACT 1300 UTILITY REIMBURSEMENT	(1,000,000)	0			0	(1,000,000)	83
TOTAL CONSTRUCTION PHASE	1,360,858,864	1,171,405,842	10,160,891	10,989,842	1,182,395,684	177,469,822	
1.4.091.01.070.01 - LRVS: LIGHT RAIL VEHICLES RFP [34B]	1,324,123	1,319,773	0	0	1,319,773	4,350	
1.4.091.01.070.01 - LRVS: LIGHT RAIL VEHICLES PROJECT MGT [68E]	828,009	828,009	0	0	828,009	0	
1.4.091.01.070.01 - LRVS: LRV PROCUREMENT ODC	25,000	0	0	0	0	25,000	
1.4.091.01.070.01 - LRVS: LRV PROCUREMENT	14,622,868	9,781,465	0	0	9,781,465	4,841,403	
1.4.091.97.070.01 - LRVA:AC: VEHICLES ALLOC CONTI	0					0	26
TOTAL VEHICLES	16,800,000	11,929,247	0	0	11,929,247	4,870,753	
1.5.015.01.060.01 - RE: EASEMENT ACQUISIT	400,000	322,939	0	0	322,939	77,061	
1.5.015.01.060.01 - RE: REAL EST SITE ACQ	15,955,138	14,224,616	0	0	14,224,616	1,730,522	
1.5.015.01.060.01 - RE: REAL ESTATE	766,272	766,272	0	0	766,272	0	
1.5.015.01.060.01 - RE: REC & PARK MOU	6,987,624	6,987,624	0	0	6,987,624	0	
1.5.015.01.060.01 - RE:-DEPT OF TRANSPOR	2,686,000	2,686,000	0	0	2,686,000	0	
1.5.015.01.060.01 - RE:-LICENSES FEES	400,000	381,311	0	0	381,311	18,689	
1.5.023.01.060.01 - ATTY:REAL ES	2,764,872	2,764,872	0	0	2,764,872	0	
1.5.101.01.060.02 - RES.RELO: RELOCATION COST	1,275,200	1,289,701	0	0	1,289,701	(14,501)	)
1.5.102.01.060.02 - COMM.RELO-RELOC COMMERCIAL	905,311	1,119,729	0	0	1,119,729	(214,418)	)
TOTAL ROW, LAND, EXISTING IMPROVEMENTS	32,140,418	30,543,065	0	0	30,543,065	1,597,353	
90 - CONTINGENCY	24,195,114	0	0	0	0	24,195,114	
				ï			
1.7.500.91.090.00 - UNALLOCATED CONTINGENCY TOTAL ALLOCATED CONTINGENCY	6,882,669 17,312,445					6,882,669 17,312,445	84

central subway

		ACTUAL COSTS					
[A] Cost Account Description	[B]	[C]	[D]	[E]	<b>[F]</b>	[G]	COST
	August 2019 Budget (YOE)	PRIOR MONTH Total	PRIOR MONTH Monthly	CURRENT Monthly	CURRENT Total	VARIANCE (B - F)	REPORT NOTES
TOTAL PROJECT COST	1,578,300,000	1,374,371,166	10,160,891	10,989,842	1,385,361,008	191,945,633	

7.1 P	rogram Project Budget
1	The Central Subway Project (CSP) (SFMTA Capital Program CPT 544) is defined in the FTA-SFMTA October 2012 Full Funding Grant Agreement with a budget of \$1.578 billion.
2	The TBM Retrieval Shaft Relocation (SFMTA Capital Program CPT 690) is one of four capital projects that is related to CSP. These projects are reported for background information as needed outside of the main body of the Project Monthly Progress Report.
3	The Chinatown Plaza (CPT 718) is for Chinatown Station enhancement capital project. The project has funding outside of the Central Subway Project. The construction is carried out in Contract 1300 Contract Modifications.
4	CPT 665 is a Real Estate project to relocation in compliance with California regulations for business relocations but outside of the Central Subway Project as defined by the FTA FFGA.
5	CPT 705 is an SFMTA capital improvement between the Agency and community stakeholders outside of the Central Subway Project.
6	Utility company reimbursements (Form B) result in funds received for work carried out on behalf of utilities concurrent to CSP work to achieve efficiencies.
	PG&E Power Feed reimbursement funds are the refunds from PG&E when completion of Stations construction and switch to permanent power.
8	BART Elevator funds are reimbursements for work carried out on behalf of BART to install BART Powell Street Station elevator.
y .	The Tutor Perini - CAD Files funds are the result of payments by the contractor for project documentation not included in the contract.
10	SFPUC Sewer Main funds are reimbursements for work carried out on behalf of San Francisco PUC (includes 10% construction contingency).
	Traffic Effectiveness Project funded Contract Modification #40 for Culvert, Street & Sidewalk Restoration in North Beach are reimbursements for work carried out in Contract 1252 on behalf of SFMTA SSD.
12	SFPUC 24" Water Main funds are reimbursements for work carried out in Contract 1252 Contract Modification #41 on behalf of San Francisco PUC (includes construction management cost).
1.4	SFPUC North Beach 24" Water Main Additional Work funds are reimbursements for work carried out in Contract 1252 Contract Modification #48 on behalf of San Francisco PUC (includes construction management cost).
	CN1300 Contract Modification #6 is funded by Chinatown Plaza (CPT 718) project.
15	Traffic Effectiveness Project funded Contract Modification #51 for support for North Beach Restoration, OCS and Streetlighting which are reimbursements for work carried out in Contract 1252.
16	Public Works' funds are for reimbursements for work carried out on behalf of Public Works MOU for Water Line above YBM Station.
	SFWD funded Contract Modification #60 for 8' water line at the intersection of Fourth and Jessie Street which are reimbursements for work carried out in Contract 1252.

7.4 C	Contingency Management Trend Report
	In Oct 2014 Report, updated Contract 1250 contract cost to segregate contract amount and contract modification amount. Note that
	September 2013 Supplemental Authorized Contingency "column f" did not include completed contract.
18	
	In Oct 2014 Report, updated Contract 1251 contract cost to segregate contract amount and contract modification amount. Note that
19	September 2013 Supplemental Authorized Contingency "column f" did not include completed contract.
19	Contract 1252 Original Contract Value "column a" and Original Contingency "column f" did not match September 2013 Supplemental
	due to Supplemental were used the revised value to reflect Contract Modifications #3-#18. Reduced Contract 1252 contingency to
	reflect CMod #20 for retrieval shaft relocation cost \$5.15M funded by CPT690, CMod #40 for Culvert, Street & Sidewalk Restoration
	cost \$694,651 funded by Traffic Effectiveness Project (TEP), and CMod #41 for install 24" Water Main in North Beach cost \$328,860
	funded by SFPUC. In August 2015 report, release \$15M CN1252 Tunnel assigned contingency to program unallocated
	contingency. In March 2106 report, reduced Contract 1252 contingency by \$377,435 cost to reflect certification of five CMODS.
	CMod#49, #52 and #53 total \$221,967 are funded by CPS. CMod#51 Support for North Beach Restoration, OCS and Streetlighting
	cost of \$155,468 is being funded by TEP. Released \$155,468 CN1252 allocated contingency to program's unallocated contingency.
	In May 2016 report, reduced Contract 1252 contingency by \$185,913 cost to reflect certification of two CMODS. In July 2016 report,
	increased Contract 1252 contingency by \$15,259 cost to reflect certification of one CMOD. In October 2016 report, increased
	Contract 1252 contingency by \$319,658 to reflect certification of three credit CMODs. In March 2018 report, increased Contract 1252
	contingency by \$131,715 cost to reflect certification of two CMODS.
20	
	BART Elevator scope and SFPUC Sewer Main scope is in Contract 1300; effort will be funded by BART. In January 2015 Report,
	corrected Station Contract value to match awarded amount. In March 2019, \$18,036,709 was taken out of original contract of
	\$879,676,400 due to ATCS no longer being done by Tutor hence new revised budget of \$861,639,691. In August 2019, used new
	methodology to report on the potential changes to our contract cost. See backup via SCC codes. The budget number in cell m14
	has also been updated to reflect the true cost.
	In March 2016 Report, lowered Contract 1300 Stations CTS contingency by \$75,000 because Contract Modification #6 was funded
22	by Project CPT718. In Nov 2016 report, reversed moving contingency.
	In December 2017 Report, \$1,060,000 Job Readiness Budget is shown as an approved change in Column "b". In March 2019
	report, \$18,036,709 taken out of Tutor contract (STS package) and put into unallocated contingency. We then used the same amount from unallocated contingency, \$18,036,709 and moved to its own line for the ATCS (advanced train control system) contract.
	As of March 2019, Tutor has not given us credit for the \$18,036,709 that is still sitting on the STS AL-14 bid item. That bid item
	should not be \$25M but instead be \$7,054,078 to reflect amount we have previously paid out. We will continue to monitor the STS-
	AL bid item to make sure Tutor corrects the amount. In August 2019, we are showing the \$4,841,950 from unallocated program
	contingency being moved to SCC 50 Systems category.
	In December 2017 Report, there is a change in Column "f" and Column "h" to reflect reporting to include CN1250 and CN1251. Prior
	to this, Column "f" and Column "h" reporting excluded CN1250 and CN1251.
	In April 2015 report, real estate budget stated in RAMP Rev5 is \$36.7M, including \$1M contingency. The cost workbook ROW &
	contingency budget reflects this with \$36,511,799 and \$1,000,000 respectively. Revised cost book ROW budget & contingency to be
	\$37,511,799. The \$4,265,478 Caltrans lease savings is allocated to ROW allocated contingency. In February 2017, released
	\$5,265,478 from completed phase Real Estate assigned contingency to program unallocated contingency.
25	

	In Dec 2014 Report, redistributed LRV budget to reflect recent firm bid cost per vehicle (\$3,327,250/unit) from vehicle procurement
	contract award. (SFMTA Board meeting 15JUL14, calendar item #11). Vehicle line item total budget remains unchanged,
	redistributed fund by reducing base amount to \$13,309,000, column "c" and increased allocated contingency column "h", by same
	amount. In Dec 2018 Report, increased LRV budget by \$3,491,000 to reflect final costs of vehicles (\$4,200,000/unit) for vehicle
	procurement contract to \$16,800,000. Reduced LRV contract and transferred the \$9,585,653 from LRV contingency to
26	unprogrammed contingency.
	In July 2018 Report, increased SCC 80 Professional Services category budget by \$2,263,498 due to additional costs related to
	CN1300 stations; cost was transferred from program unallocated contingency. In August 2019 report, we are realigned and adjusted
26a	the allocated contingency for Professional Services and moved to approved changes column.
	In Oct 2014 Report, made two corrections: i) revised Professional Services, Original Contract Value "column a" from \$310,518,041 to
	\$310,618,041, ii) revised Original Cogency. "column f" unallocated contingency from \$3,883,481 to \$3,845,945. In April 2015 report,
	used \$500K program contingency for CS-175 Bayland Soil Process contract. In August 2015 Report, added \$15M from Contract
	1252. In March 2016 Report, the \$155,468 costs funded by other project offset credits added to program's unallocated contingency.
	In August 2016 Report, used \$15M to UMS contingency and \$5M to CTS contingency. In February 2017, increased \$5,265,478 from
	real estate contingency to program unallocated contingency and used \$1M for CN1300 Job Readiness Program contract. In July
	2018 report, used \$2,263,498 to increase SCC 80 Professional Services category regarding matters related to stations from program
	unallocated contingency. In August 2019 report, used \$4,841,950 to increased SCC 50 Systems category regarding matters related
	to CSP Radio from program unallocated contingency.
27	to oor Radio nom program unallocated contingency.
	The total Central Subway Project budget of \$1.578 billion, based on the October 2012 FFGA with the FTA, is the primary MPR
28	report reference.
29	Estimate at Completion is shown at Column "e".
30	Estimate at Completion vs. Budget variance is shown at Column "k".
7.5 0	Contract Modification/Trend Log - Contract 1300 Stations
	Reported all trend cost for Contractor Change Order Requests and Proposed Contract Change and applied probability to forecasted
31	trends. In April 2016 Report, reviewed probability formula and adjusted cost. In May 2017, updated probability formula and adjusted
	cost.
7.6 B	Budget Revisions: Report Sorted by Construction Packages
	duget revisions. Report softed by construction rackages
	In Dec 2014 Report, reduced CN1252 allocated contingency by \$28K to execute Contract Modification #46, see Report 7.5 Detail
	In Dec 2014 Report, reduced CN1252 allocated contingency by \$28K to execute Contract Modification #46, see Report 7.5 Detail Contingency Usage Report. In August 2015 report, release \$15M CN1252 Tunnel assigned contingency to program unallocated
	In Dec 2014 Report, reduced CN1252 allocated contingency by \$28K to execute Contract Modification #46, see Report 7.5 Detail Contingency Usage Report. In August 2015 report, release \$15M CN1252 Tunnel assigned contingency to program unallocated contingency. In March 2016 report, five contract modifications certified totaling \$377,435 of which \$155,468 is using another source
	In Dec 2014 Report, reduced CN1252 allocated contingency by \$28K to execute Contract Modification #46, see Report 7.5 Detail Contingency Usage Report. In August 2015 report, release \$15M CN1252 Tunnel assigned contingency to program unallocated contingency. In March 2016 report, five contract modifications certified totaling \$377,435 of which \$155,468 is using another source of funding. Released \$155,648 from CN1252 Tunnel assigned contingency to program unallocated
32	In Dec 2014 Report, reduced CN1252 allocated contingency by \$28K to execute Contract Modification #46, see Report 7.5 Detail Contingency Usage Report. In August 2015 report, release \$15M CN1252 Tunnel assigned contingency to program unallocated contingency. In March 2016 report, five contract modifications certified totaling \$377,435 of which \$155,468 is using another source of funding. Released \$155,648 from CN1252 Tunnel assigned contingency to program unallocated contingency. In May 2016 Report, reduced CN1252 allocated contingency by \$186K to execute Contract Modification #54 and #55, see Report 7.5 Detail
	In Dec 2014 Report, reduced CN1252 allocated contingency by \$28K to execute Contract Modification #46, see Report 7.5 Detail Contingency Usage Report. In August 2015 report, release \$15M CN1252 Tunnel assigned contingency to program unallocated contingency. In March 2016 report, five contract modifications certified totaling \$377,435 of which \$155,468 is using another source of funding. Released \$155,648 from CN1252 Tunnel assigned contingency to program unallocated contingency. In May 2016 Report, reduced CN1252 allocated contingency by \$186K to execute Contract Modification #54 and #55, see Report 7.5 Detail Contingency Usage Report. In October 2016 Report, increased CN1252 allocated contingency by \$319,658 to execute three contract
	In Dec 2014 Report, reduced CN1252 allocated contingency by \$28K to execute Contract Modification #46, see Report 7.5 Detail Contingency Usage Report. In August 2015 report, release \$15M CN1252 Tunnel assigned contingency to program unallocated contingency. In March 2016 report, five contract modifications certified totaling \$377,435 of which \$155,468 is using another source of funding. Released \$155,648 from CN1252 Tunnel assigned contingency to program unallocated contingency. In May 2016 Report, reduced CN1252 allocated contingency by \$186K to execute Contract Modification #54 and #55, see Report 7.5 Detail Contingency Usage Report. In October 2016 Report, increased CN1252 allocated contingency by \$319,658 to execute three contract modifications (#57, #58 and #59), see Report 7.5 Detail Contingency Usage Report. In March 2018 Report, increased CN1252
	In Dec 2014 Report, reduced CN1252 allocated contingency by \$28K to execute Contract Modification #46, see Report 7.5 Detail Contingency Usage Report. In August 2015 report, release \$15M CN1252 Tunnel assigned contingency to program unallocated contingency. In March 2016 report, five contract modifications certified totaling \$377,435 of which \$155,468 is using another source of funding. Released \$155,648 from CN1252 Tunnel assigned contingency to program unallocated contingency. In May 2016 Report, reduced CN1252 allocated contingency by \$186K to execute Contract Modification #54 and #55, see Report 7.5 Detail Contingency Usage Report. In October 2016 Report, increased CN1252 allocated contingency by \$319,658 to execute three contract modifications (#57, #58 and #59), see Report 7.5 Detail Contingency Usage Report. In March 2018 Report, increased CN1252 allocated contingency by \$131,715 to execute two contract modifications (#61 and #62), see Report 7.5 Detail Contingency Usage
	In Dec 2014 Report, reduced CN1252 allocated contingency by \$28K to execute Contract Modification #46, see Report 7.5 Detail Contingency Usage Report. In August 2015 report, release \$15M CN1252 Tunnel assigned contingency to program unallocated contingency. In March 2016 report, five contract modifications certified totaling \$377,435 of which \$155,468 is using another source of funding. Released \$155,648 from CN1252 Tunnel assigned contingency to program unallocated contingency. In May 2016 Report, reduced CN1252 allocated contingency by \$186K to execute Contract Modification #54 and #55, see Report 7.5 Detail Contingency Usage Report. In October 2016 Report, increased CN1252 allocated contingency by \$319,658 to execute three contract modifications (#57, #58 and #59), see Report 7.5 Detail Contingency Usage Report. In March 2018 Report, increased CN1252

	In February 2017 report, initiated budget from program unallocated contingencies for CN1300 Job Readiness Program. CN1300 Job
33	Readiness Program budget was part of CN1300 base value, a deduction contract modification will lower CN1300 contract value.
	In April 2015, initiated budget from program unallocated contingencies for CS-175 Bayland Soil Process contract, refer to Note 20.
34	
	In March 2019, initiated transfer due to budget being withdrawn from Tutor contract (STS package) to fund the Advanced Train Control System contract amount of \$18,036,709. CN1266-2 Advanced Train Control System (ATCS) Implementation for
34a	\$14,611,285 and CN1266-1 Advanced Train Control System (ATCS) Equipment for \$3,425,424. In December 2018, initiated budget from program unallocated contingencies for AON Risk Insurance, refer to Note 20.
	in December 2010, initiated budget nom program unallocated contingencies for AON Misk insurance, relet to Note 20.
34b	In August 2019, we are showing the \$4,841,950 from unallocated program contingency being moved to SCC 50 Systems category to
34c	create the Radio related items.
	In February 2017, released completed phase real estate assigned contingency \$5,265,478 to program unallocated contingency.
35	
36	In Dec 2014 Report, redistributed LRV budget to reflect recent firm bid cost per vehicle (\$3,327,250/unit) from vehicle procurement contract award. (SFMTA Board meeting 15JUL14, calendar item #11). Vehicle line item total budget remains unchanged, redistributed fund by reducing base amount to \$13,309,000 and increased allocated contingency by same amount. In December 2018 Report, adjusted budget from \$13,309,000 to \$16,800,000 from allocated contingency. Took the remaining allocated contingency of \$9,585,653 and moved it to program unallocated contingency.
36a	In August 2019 Report, utilized the contingency of \$16,862,657 from 80.03 Project Management budget and 80.04 Construction Management budget and redistributed funds to align with AECOM budget to reflect true costs plus additional \$12,000,000 in 2019 annual work plan.
37	In October 2016 report, 1252 program contingency increased by \$319,658 due to execution of three contract modifications as credit offsets. In November 2016 report, took away \$75,000 funding from program's unallocated contingency and moved to CTS allocated contingency. In February 2017 report, initiated budget from program unallocated contingencies for CN1300 Job Readiness Program. CN1300 Job Readiness Program budget was part of CN1300 base value, a deduction contract modification will lower CN1300 contract value. Also released \$5,265,478 assigned real estate contingency to program unallocated contingency. In June 2017, initiated budget from Contract value (true final administrative close out cost) to program unallocated contingency, a deduction contract modification that lowered CN1251's contract value by \$125,501. In March 2018 report, 1252 program contingency increased by \$131,715 due to execution of two contract modifications as credit offsets. In July 2018, increased SCC category Professional Services in 80.04 Construction Management by \$2,263,498 by reducing program unallocated contingency. In August 2019, increased SCC category Other Construction in 50.05 CSP Radio by \$4,841,950 by reducing program unallocated contingency.

# central cosubway

#### Connecting people. Connecting communities.

In April 2015 report, program contingency decreased by \$500,000. In August 2015 report, release \$15M CN1252 Tunnel assigned contingency to program unallocated contingency. In March 2016 report, released \$155,468 from Contract 1252 Tunnel assigned contingency and \$75,000 from Contract 1300 Stations assigned contingency totaling \$230,956. In August 2016, released a total of \$20M unassigned contingency to assigned contingency; \$15M to CN1300 UMS station and \$5M to CTS station. In February 2017 report, initiated budget from program unallocated contingencies for CN1300 Job Readiness Program. CN1300 Job Readiness Program budget was part of CN1300 base value, a deduction contract modification will lower CN1300 contract value. Also released \$5,265,478 assigned real estate contingency to program unallocated contingency. In July 2017, increased program unallocated contingency by \$125,501 due to CN1251's revised contract value. In July 2018, reduced program unallocated contingency by \$2,263,498 to fund additional costs for SCC category Professional Services in 80.04 Construction Managment. In December 2018, reallocated CN1252 budget of 2,402,247 (due to closeout cmod reduction of 1,435,816 and contingency release of 966,430) and LRV budget contingency by \$4,841,950 to fund additional costs for SCC category Other Construction in 50.05 to fund CSP Radio related program contingency by \$4,841,950 to fund additional costs for SCC category Other Construction in 50.05 to fund CSP Radio related services.

#### 38

#### 7.7 Budget Expenditures by SCC Codes

In March 2017, added new columns for "Supplemental 2013 Budget" and "Remaining Budget". In April, added new column for "Contingency". In May 2017, added new column for "Report Note". In May 2017, breakdown the combined SCC codes 10 to 50 into individual row for 10, 20, 40, 50 categories. Assigned SCC code to all CN1300 potential changes. Contract 1300 Station assigned contingency SCC are 20.01 and 20.03. The budget transfer is using assigned contingency to process contract modifications. In June 2017, adjusted and realigned SCC codes. In July 2018, the budget transfer is using SCC 90 program unallocated contingency to process an increase in budget for category SCC 80.03-90.04 PM For Design & Construction. In March 2019, added \$18,036,709 from taking out the ATCS from Tutor contract. The budget transfer was used to create a stand alone line for ATCS work in 50.01 under Thales.

#### 7.9 Detail Monthly Expenditure Report

Phase 1 Preliminary Engineering

In February 2017, line item budget was adjusted to line-up expenditures.

40 Famis cost for Preliminary Engineering (PE) is \$48,210,903.71. Cost Report for Preliminary Engineering (PE) is \$46,542,060. Some Design cost reported in Famis were moved to Design Phase.

#### Phase 2 Design Phase

41 Famis cost adjustment to transfer Project Management cost from July 2013 to Phase 3 Construction Phase.

Famis Phase 1 PE Index Code: 357906.CPT5441112 cost is \$10,222,939

42 \$8,949,300 is reported in Cost Report Phase 1 PE and the balance of \$1,273,639 is reported in Phase 2 Design.

1.2.021.01.080.03 - FD:CTYCO-ARTS COMMISSION [357909ART001.CPT5441227]: FAMIS: \$1,425,167 Cost Report: \$1,425,167 cost is reported in Phase 2 Design, 1.2.021.01.080.03

Cost Transfer: Remaining cost is reported in Phase 3 Construction, 1.3.021.01.080.03 - ARTS:CTYCO-ARTS COMMISSION 43 [357909ART001.CPT5441227]

In December 2016 Report, Central Subway Project has re-activated CSA Audit Work Order to perform overhead audit for three 44 consultant forms.

	1.2.055.01.080.02 - FD:ODCs - 651 BRANNAN STREET [35CPT5441241.CPT5441241]:
	FAMIS: \$2,294,910
	Cost Report: \$2,294,910 1.2.055.01.080.02
	Cost Transfer: Future costs to be allocated to 1.3.055.01.080.02 - FD:ODCs - 651 BRANNAN STREET
45	[35CPT5441241.CPT5441241]
	1.2.063.01.080.03 - AECOM.CS149 OM-EPC JV CS149-PM [68CPT544133D.CPT544133D]:
	FAMIS: \$4,698,167
	Cost Report: \$4,698,167 on 1.2.063.01.080.03
46	Cost Transfer: Future costs to 1.3.063.01.080.03 - AECOM.CS149 OM-EPC JV CS149-PM [68CPT544133D.CPT544133D]
	AVA Cost \$395,204 is reported in Phase 2 Final Design 1.2.066.01.080.03
	In January 2017 Report, remove variance amount of (\$920,555) that was incorrectly reported in August 2016.
	1.2.071.01.080.02 - FD:FINAL DESIGN-DP1 [35CPT5441232.CPT5441232]:
	FAMIS: \$5,608,147
	Cost Report: \$5,469,336
49	Cost Transfer: \$138,811 to 1.3.071.01.080.04 - FD:FINAL DESIGN-DP1 [35CPT5441232.CPT5441232]
	1.2.072.01.080.02 - FD:FINAL DESIGN-DP2 [35CPT5441233.CPT5441233]:
	FAMIS: \$26,268,511
	COST REPORT: \$26,220,609
50	COST TRANSFER: \$47,902 to 1.3.072.01.080.04 - FD:FINAL DESIGN-DP2 [35CPT5441233.CPT5441233]
	1.2.073.01.080.02 - FD:FINAL DESIGN-DP3 [35CPT5441236.CPT5441236]:
	FAMIS: \$11,502,372
	COST REPORT: \$11,432,312
	COST TRANSFER: \$70,060 to 1.3.073.01.080.04 - CM: DP3 [35CPT5441236.CPT5441236]
Phase	e 3 Construction Phase
	1.3.021.01.080.03 - ARTS:CTYCO-ARTS COMMISSION [357909ART001.CPT5441227]:
	FAMIS: \$1,525,982
	Cost Report: \$1,425,167 1.2.021.01.080.03
	Cost Transfer: any future costs to 1.3.021.01.080.03
	In January 2017 Report, revised SCC Code from 1.2.032.02.080.02 -1424J-BOE LABOR [PWE1X5MPFUNA.CPT544112B112] to
	1.3.032.06.080.04 to correct incorrect SCC assignment for DPW support to construction phase.
53	
	In January 2017 Report, revised SCC Code from 1.2.032.02.080.02 -1424J-BOE LABOR [PWE1X5MPFUNA.CPT544112C112] to
	1.3.032.06.080.04 to correct incorrect SCC assignment for DPW support to construction phase.
54	
	In January 2017 Report, revised SCC Code from 1.2.032.02.080.02 -1424J-BOE LABOR [PWE1X5MPFUNA.CPT544112D112] to
55	1.3.032.06.080.04 to correct incorrect SCC assignment for DPW support to construction phase.
	In January 2017 Report, revised SCC Code from 1.2.032.02.080.02 -1424J-BOE LABOR [PWE1X5MPFUNA.CPT544112E112] to
	1.3.032.06.080.04 to correct incorrect SCC assignment for DPW support to construction phase.
56	• • •

	In January 2017 Report, revised SCC Code from 1.2.032.02.080.02 -1424J-BOE LABOR [PWE1X5MPFUNA.CPT544112F112] to
	1.3.032.06.080.04 to correct incorrect SCC assignment for DPW support to construction phase.
57	
	In January 2017 Report, revised SCC Code from 1.2.032.02.080.02 -1424J-BOE LABOR [PWE1X5MPFUNA.CPT544112G112] to 1.3.032.06.080.04 to correct incorrect SCC assignment for DPW support to construction phase.
58	
	1.3.055.01.080.02 - FD:ODCs - 651 BRANNAN STREET [35CPT5441241.CPT5441241]:
	FAMIS: \$2,294,910
	Cost Report: \$2,294,910 1.2.055.01.080.02 - FD:ODCs - 651 BRANNAN STREET [35CPT5441241.CPT5441241]
59	Cost Transfer: Future costs to be allocated to 1.3.055.01.080.02
	1.3.063.01.080.03 - AECOM.CS149 OM-EPC JV CS149-PM [68CPT544133D.CPT544133D]:
	FAMIS: \$4,698,167
	Cost Report: \$4,698,167 on 1.2.063.01.080.03
	Cost Transfer: Future costs to 1.3.063.01.080.03 - AECOM.CS149 OM-EPC JV CS149-PM [68CPT544133D.CPT544133D]
	In February 2017, transferred \$1,060,000 from programs unallocated contingency to initiate CN1300 JOB READINESS contracts,
	(cost account code 1.3.064.06.040.08). A deductive Construction Modification to CN1300 will process.
	Used \$500K program contingency for CS-175 Bayland Soil Process contract. Refer to Report Notes #20.
	1.3.071.01.080.04 - FD:FINAL DESIGN-DP1 [35CPT5441232.CPT5441232]:
	FAMIS: \$5,608,147
	Cost Report: \$5,469,336
	Cost Transfer: \$138,811 to 1.3.071.01.080.04 - FD:FINAL DESIGN-DP1 [35CPT5441232.CPT5441232]
	1.3.072.01.080.04 - FD:FINAL DESIGN-DP2 [35CPT5441233.CPT5441233]:
	FAMIS: \$26,268,511
	COST REPORT: \$26,220,609
64	COST TRANSFER: \$47,902 to 1.3.072.01.080.04 - FD:FINAL DESIGN-DP2 [35CPT5441233.CPT5441233]
65	Contract 1251 Final cost is \$20,794,582.
	In March 2016, July 2016 and October 2016, contract 1252 modifications budget and actuals have been realigned and adjusted to
	reflect actuals costs.
	In March 2016, July 2016 and October 2016, contract 1252 modifications budget and actuals have been realigned and adjusted to
67	reflect actuals costs.
	Revised Contract 1252 allocated contingency SCC code from 040.08 to 010.07.
	In July 2015 Report, used Contract 1300 Contractor schedule to report budget and actual cost. The Standard Cost Categories
	(SCC) allocation changed from previous reports. In August 2015 Report, adjusted some of Contract 1300 Contractor SCC
	assignment to match most of previous SCC assignment. In March 2016, \$75,000 Cmod#6 subtracted from CN1300 Stations
	contingency (using CPT718 funding) and transferred to Program contingency; this lead to the total CN1300 Station budget being
	lowered.
	Revised Contract 1300/UMS allocated contingency SCC code from 040.08 to 020.03.
	In March 2016 Report, reduced Contract 1252 contingency by \$377,435 cost to reflect certification of five CMODS.
72	Revised Contract 1300/CTS allocated contingency SCC code from 040.08 to 020.03.
73	Negative Current or Prior Monthly expenditure is due to replenish allowance expenses by approved Contract Modifications.
15	

74	Revised Contract 1300/YBM allocated contingency SCC code from 040.08 to 020.03.
75	Revised Contract 1300/STS allocated contingency SCC code from 040.08 to 020.01.
	In August 2019 Report, reallocated and aligned SCC 80 Professional Services category budget by \$2,956,812 due to additional
75a	costs; cost was transferred from construction management allocated contingency.
76	Revised Form B Reimbursements SCC code from 900.01 to 040.02
77	Revised Form B Reimbursements SCC code from 900.01 to 040.02
78	Revised Form B Reimbursements SCC code from 900.01 to 040.02
79	Revised Form B Reimbursements SCC code from 900.01 to 040.02
80	Revised Form B Reimbursements SCC code from 900.01 to 040.02
81	Revised Form B Reimbursements SCC code from 900.01 to 040.02
82	Revised Form B Reimbursements SCC code from 900.01 to 040.02
83	Revised Form B Reimbursements SCC code from 900.01 to 040.02
	Increase Program contingency \$1,023,508. Refer to Report Notes #11 and #12. In April 2015 report, program contingency
	decreased by \$500,000. Refer to Report Notes #20. In August 2015 report, release \$15M CN1252 Tunnel assigned contingency to
	program unallocated contingency. In March 2016 report, program unallocated contingency increased by \$230,468. In August 2016,
	released \$20M to CN1300 Construction assigned contingency from program unallocated contingency. In February 2017, used
	\$1,060,000 for CN1300 Job Readiness Program from unallocated contingency, refer to Note 30. Also, released \$5,265,478
	assigned real estate contingency to program unallocated contingency, refer to Note 27. In July 2018 report, used \$2,263,498 to fund
	SCC 80 Professional Services category regarding matters related to stations from program unallocated contingency. In December
	2018, moved \$11,987,900 from CN1252 and LRV contingency to program unallocated contingency. In March 2019, added
	\$18,036,709 from taking out the ATCS from Tutor contract. The budget transfer was used to create a stand alone line for ATCS
	work in 50.01 under Thales. In August 2019, used \$4,841,950 from program unallocated contingency to create CSP Radio Design,
	CSP Radio Cable, and CSP Radio Procurement in SCC 50 Systems category. Waiting for a contract modification to readjust the
	borrowed contingency from unprogramed contingency.
84	



# Appendix B

# **DETAIL SCHEDULE REPORTS**

### SCHEDULE HIGHLIGHTS

The Master Project Schedule (MSP) below includes progress through August 2019. The August 2019 Schedule Update submittal from Contract 1300 Contractor was not submitted as the CN1300 Contractor has not provided the updated corrections to their June 2017, through July 2018 Schedule Updates. The Contract 1300 schedule represented in this report is based on the SFMTA August 2019 Schedule Update.

The MPS shows a forecast Revenue Service Date of July 2021 based on a revised assessment of the overall schedule and the current project conditions. The revised schedule will be evaluated with the FTA during a risk schedule workshop in October.

The controlling critical (longest) path of the MPS runs through the electrical activities within the tunnel which are impacting the TPC's Startup and Testing and subsequently the rail activation process. The latest schedule shows the longest path running through the Surface, Tracks and Systems (STS).

SFMTA continues to meet with Contractor to discuss all schedule concerns and comments. TPC has not been able to correctly staff the project which could potentially delay the project. In order to achieve the Baseline work productivity, TPC needs to increase the number of crews assigned to electrical work, allowing concurrent work within the tunnel and stations in order to make this completion date possible. It also requires that the front end portion of ATCS Startup and Testing is performed concurrently with TPC's Startup and Testing followed by ATCS software testing in coordination with SFMTA Operations.

Contract 1300 Contractor submitted fifty-four (54) Schedule Updates from December 2014 to July 2019. SFMTA rejected twenty eight (28) Schedule Updates from January 2016 to April 2016 and June 2016 to June 2018 due to multiple and repetitive issues that vary from incorrect working sequences to unrealistic forecasted completion dates to artificially steering the schedule longest path through certain portions of the project. SFMTA approved as noted December 2014 through December 2015, and May 2016 Schedule Updates. Contractor has been directed to provide a Revised Schedule as required by the overall settlement agreement to maintain the forecasted project completion.

#### Contract 1300 - WP1253 UMS / WP1254R CTS / WP1255 YBM / WP1256 STS:

The Contractor, Tutor Perini Corporation's (TPC) baseline schedule is incorporated into the master program schedule. The preliminary SFMTA Contract 1300 August 2019 schedule is used within the August Report. The SFMTA Contract 1300 August 2019 schedule is based on the approved baseline schedule logic with adjustments made as mentioned above. The SFMTA will continue to use the SFMTA Contract 1300 schedule update as a forecasting tool going forward until the Contract 1300 Contractor submits an acceptable schedule that addresses all of SFMTA scheduling concerns.

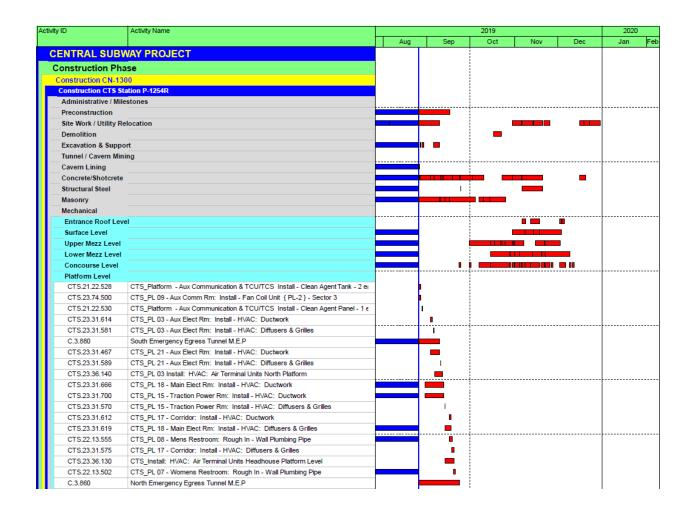
### Work Package P-1254R (CTS) has performed the following work this month:

 Completed applying vermiculite and GFRC panel brackets at North and South Platform Caverns

- Continued installing traction power conduits and fire sprinkler piping at North and South Platform Caverns
- Completed constructing formwork, installing rebar, and placing concrete for Upper Mezzanine level slabs at Headhouse
- Completed installing box struts at Upper Mezzanine level at Headhouse
- Completed installing Stair 5A
- Continued installing stair 5
- Continued electrical switchgear installation on the concrete pads and HVAC ductwork installation at Headhouse Platform level
- Continued Emergency Ventilation fan installation on the Concrete pads at Headhouse Under Platform level
- Continued CMU wall curb installation on the Headhouse Underplatform Level, Platform Level, Lower Mezanine and Upper mezzanine Levels.
- Continued shotcrete for slurry walls, install drain mat and waterproofing for Intermediate, Lower Mezzanine, and Upper Mezzanine levels at Headhouse
- Completed construction for PG&E permanent power tie-in on Stockton Street
- Continue constructing Concourse walls at North Platform Cavern
- Continue waterproofing installation for North and South Cavern Headwalls
- Completed Northbound OCS restoration on Stockton Street
- Continued removing temp wales and bracing at Headhouse
- Reopened Stockton Street between Washington and Clay
- Continued street work (minor), ongoing monitoring and surveying

### Work Package P-1254R (CTS) will perform the following work next month:

- Complete installing Southbound rail at North/South Platform Caverns
- Complete waterproofing installation for North/South headwall
- Complete North Platform Cavern Concourse Walls
- Continue installing GFRC panels at North and South Platform Caverns
- Continue installing Escalator 1 & 2 at North Platform Cavern
- Continue electrical switchgear installation at Headhouse Platform level
- Complete installing rebar, electrical, and plumbing for Upper Mezzanine level slabs at Headhouse
- Complete shotcrete for slurry walls, install drain mat and waterproofing for Concourse level at Headhouse
- Continue shotcrete for slurry walls, install drain mat and waterproofing for Intermediate, Lower Mezzanine and Upper Mezzanine levels at Headhouse
- Complete permanent paving for Southbound Stockton Street
- Complete Southbound OCS relocation on Stockton Street
- Begin stair 2 construction
- Begin rebar installation, formwork, and concrete for North/South Cavern Headwalls
- Begin Arch closure composite wall and GFRC panel installation at Concourse level



### Work Package P-1253 (UMS) has performed the following work this month:

- Platform Station: Continued construction of stairs and elevators. Continued glass enclosure around elevators. Continued to install overhead plumbing, fire protection piping, and overhead fixture and electrical. Continued installation of unistrut grid for ceiling panels, overhead conduits/piping and LED Artwork. Continued to install speaker and lighting system at Platform Strut Level. Continued installation of lights on top and bottom of wales. Continued installation of escalators. Continued installation of Platform level to trackway stairs. Began installation of floor drains on Concourse level
- North Concourse: Continued installation of overhead fixture and electrical. Continued cement plaster finish in various rooms. Continued installation of clean agent piping and control panel, dampers, electrical lights and overhead

electrical in main electrical annex room. Continued installation of platform walls and deck at temporary man lift opening

- South Concourse: Continued installation of overhead electrical. Continued installation of unistrut for ceiling panels, overhead conduits/piping and LED artwork. Continued installation of ceiling glass panels. Began cement plaster layout and framing
- Street/Surface: Completed pavement renovation work on Stockton Street between Geary and Post Streets. Continued waterproofing and began installation of precast architectural concrete elements for USG terrace level. Began preparation for the installation of the rustic terrazzo sidewalk on the corner of Geary and Stockton Streets

#### Work Package P-1253 (UMS) will perform the following work next month:

- Platform Station: Continue installation of stairs and elevators. Continue installation of glass enclosure around elevators. Continue installation of escalator. Continue installation of overhead plumbing, fire protection piping, and overhead fixture and electrical. Continue to install speaker and lighting system at Platform Strut level. Continue preparation for terrazzo flooring on Platform level. Continue installation of curved ceiling hangers/metal panels. Continue installation of tactile warning strip, directional tile and photo luminescent strip at Platform edge. Continue installation of floor drains on Concourse level. Continue installation of Platform level to trackway stairs
- North Concourse: Continue installation of fire sprinklers on Intermediate Strut, Mezzanine, and Concourse level. Prepare for energization at main electrical room
- South Concourse: Continue installation of ceiling glass panels. Continue installation of overhead electrical. Continue installation of escalators. Continue cement plaster layout and framing
- Street/Surface: Complete installation of the rustic terrazzo sidewalk on the corner of Geary and Stockton Streets. Begin demolition, installation of granite curb, brick sidewalk, and pedestrian ramps north of Market Street. Continue installation of precast architectural concrete elements for USG terrace level

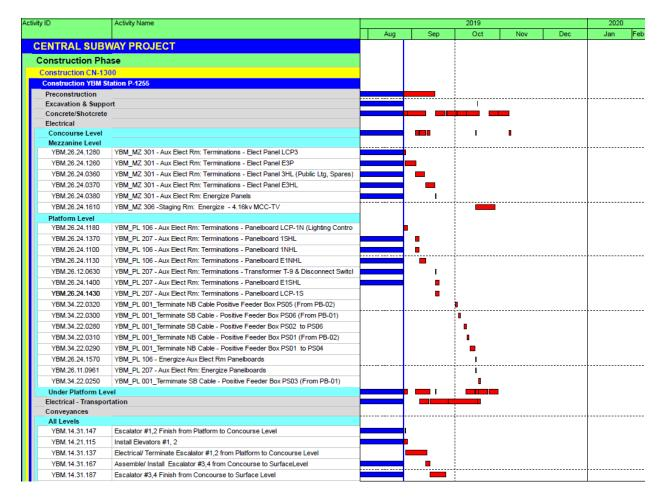
y ID	Activity Name			201			
		Jul	Aug	Sep	Oct	Nov	Dec
ENTRAL SUB	WAY PROJECT						
Construction Ph	ase						
Construction CN-13	00						
Construction UMS S							
Administrative / Mil	estones						
Preconstruction						•	
Engineering & Proc	urement						
Site Work / Utility R	elocation			•			
Drilled Shafts							
Concrete/Shotcrete		<u>+</u>					
Structural Steel		-					
Masonry Mechanical							
Surface Level		1					
All Levels							
Concourse Level		1					
UMS.22.11.0220	UMS_CN_Install Sump Pump						
UMS.22.11.0160	UMS_CN_Install Floor Hydrants Concourse Level						
UMS.23.74.0475	UMS_CN_Install Fan Coil Unit #12		1				
UMS.21.12.0255	UMS_CN_Install DSP &TSP Risers in Chase - Down To Mezz Lvl - Concourse S						
UMS.23.74.0865	UMS_CN_Install Refrigerant Piping - FCU-#12 to Branch Selector Unit #12		1				
UMS.23.34.0275	UMS_CN_Install HVAC Aux Comm Rm Supply Fan SF-007						
UMS.23.34.285	UMS_CN_Install HVAC Elec Closet Supply Fan SF-004						
UMS.22.13.0120	UMS_CN07 - Connect Surface Drainage to Exisitng 8" Sewer Lateral.						
UMS.23.73.0315	UMS_CN_Install Air Cooled Condensing Unit #2						
UMS.23.31.0305	UMS_CN_09 Install HVAC Duct Branches Mech Rm		1				
UMS.23.34.0295	UMS_CN_21 - Install HVAC Elec Closet Supply Fan SF-006						
UMS.23.74.0535	UMS_CN_Install Fan Coil Unit #18		1				
UMS.23.34.0315	UMS_MZ_Install HVAC Elec Closet Supply Fan SF-003						
UMS.23.73.0325	UMS_CN_Install Air Cooled Condensing Unit #3						
UMS.23.34.0305	UMS_CN_Install HVAC Elec Closet Supply Fan SF-005	ti					
UMS.21.12.0305	UMS_MZ_Install DSP &TSP Mains - Mezzanine Sector 3		-				
UMS.23.31.0150	UMS_CN_Install HVAC - Misc Duct Concourse Level Sectors 3-6						
UMS.23.31.0285	UMS_CN_Install HVAC Supply Main SF-001 to Cooling Units						
UMS.23.73.0335	UMS_CN_Install Air Cooled Condensing Unit #4						
UMS.21.12.0215	UMS_CN_Install DSP Drops & FHCs - Concourse Sector 3		· · · · · · · · · · · · · · · · · · ·				
UMS.22.11.0150	UMS_CN09_Install DCW - Sector 2						
UMS.23.31.0235	UMS_CN_Install HVAC Exhaust Main EXF-001 to Exhaust Air Plenum						
UMS.21.13.0246	UMS_CN_Install_Pre-Action Fire Suppression System Piping & Detectors - Main I						
UMS.23.74.0945	UMS CN Install Refrigerant Rack Piping - ACCU's to Chase @ A/16						
UMS.08.90.0360	UMS_Install Louvers For Vent Shaft @ Stair #1			-			

#### Work Package P-1255 (YBM) has performed the following work this month:

- Placed concrete for sidewalk on 4<sup>th</sup> street and temporary fencing
- Continued installing Elevators 1 and 2
- Installed glass railing at openings in the Station Concourse
- Installed electrical wiring in the Concourse Headhouse
- Began placing moisture treatment for flooring on the Station Concourse
- Continued installing lighting fixtures on the Station Platform and Concourse
- Continued installing dampers in the Mezzanine level
- Finished installing tactile pavers at Platform level and Station Platform
- Installed CMU door frames throughout the station
- Installed sound dampers in Station Mezzanine
- Continued installing fireproofing, sprinkler system, and concrete floor in Headhouse Concourse

#### Work Package P-1255 (YBM) will perform the following work next month:

- Continue installing Stair 6
- Continue installing Elevators 1 and 2
- Complete installing Escalators 3 and 4
- Continue installation of Headhouse Vent Shaft
- Continue placing concrete floor at Headhouse Mezzanine
- Continue installing sound dampers in Station Mezzanine
- Install restroom fixtures and place ceramic tiles for bathrooms in Headhouse
   Concourse
- Continue installing metal wall and ceiling in Station Concourse
- Begin installing conduits and boxes at 5 line in Headhouse Invert
- Begin installing terrazzo finish at Station Platform
- Continue installing traction power equipment at Station Invert
- Continue placing concrete floor at Headhouse Mezzanine



### Work Package P-1256 (STS) has performed the following work this month:

 Continued traction power conduit and other electrical conduit installation inside tunnel

- Continued tunnel lighting installation
- Continued walkway installation inside tunnel
- Continued track installation in tunnel
- Continued track installation on 4<sup>th</sup> Street
- Continued 4<sup>th</sup>/Brannan platform construction Continued 4<sup>th</sup>/King pavement renovation

### Work Package P-1256 (STS) will perform the following work next month:

- Continue 4<sup>th</sup>/Brannan platform construction
- Continue traction power conduit and other electrical conduit installation inside tunnel
- Continue tunnel lighting installation
- Continue walkway installation inside tunnel
- Continue track installation inside tunnel
- Continue track installation on 4<sup>th</sup> Street


ctivity ID	Activity Name			2019			2020	)
		Aug	Sep	Oct	Nov	Dec	Jan	Feb
<b>CENTRAL SUE</b>	3WAY PROJECT							
Construction Pl	hase							
	300							
Construction STS								
Preconstruction	r-1230							
Concrete/Shotcret	te							
Tunnel Concrete								
Structural Steel			•					
Electrical								
Electrical - Transp	ortation	1						
Trackwork								
Track System Wor	1k			1				
No 13-Disp								
Chinatown Statio								
Union Square Sta Moscone Station								
Fourth/King Inter		_		_				
Fourth Street	isection							
Fifth Street					1			
Fourth/Brannan	Station							
Harrison St								
Bryant St			•		-			
Brannan St			•	-				
Townsend St								
Northbound Tun								
STS.26.05.1470	STS_Install: Tunnel Electrical - Unistrut For Conduit & Signal Supports - NB China		t i					
STS.26.05.1490	STS_Install: Tunnel Electrical - Electrical Power Conduit & JB's - NB Chinatown to		•					
STS.26.05.1970	STS_Install: Tunnel Electrical - Emerg Tel/SFFD Tel/Blue Lights - NB Portal To Mc		•					
STS.26.05.0740	STS_Install: Tunnel Electrical - Electrical Power Conduit & JB's - NB Moscone to	_	•					
STS.26.05.0440	STS_Install: Tunnel Electrical - Mini-Power Centers EP1-EP9 - NB Portal To Mos		•					
STS.34.42.2270	STS_Install: Train Control - Train Control Conduit - & JB's NB Portal To Moscone		•					
STS.26.05.1570	STS_Install: Tunnel Electrical - Mini-Power Centers EP59-EP63 - NB Chinatown t		•					
STS.34.42.0510	STS_Install: Train Control - ATSC Entry Point Signage - Portal		1					
STS.26.05.0405	STS_Install: Tunnel Electrical - Traction Power Conduit - NB Portal to Moscone		<b>–</b>					
STS.26.05.3900	STS_Install: Tunnel Electrical -Pull/Terminate Power & Lighting - NB Portal To Mo:		<b>–</b>					
STS.34.42.0900	STS_Install: Train Control - ATSC Entry Point Signage - Moscone Station		1					
STS.26.05.4040	STS_Install: Tunnel Electrical - Electrical Lighting Conduit & JB's - NB Moscone to		•					
STS.26.05.4060	STS_Install: Tunnel Electrical - Electrical Lighting Conduit & JB's - NB Union Squa		<b> </b>					
STS.26.05.1120	STS_Install: Tunnel Electrical - Electrical Power Conduit & JB's - NB Union Squar							
STS.26.05.0820	STS_Install: Tunnel Electrical - Mini Power Centers EP11-EP29 - NB Moscone to	1						
STS.34.42.1270	STS_Install: Train Control - ATSC Entry Point Signage - Union Square Station	1	1				1	
STS.34.42.0490	STS Install: Train Control - Remote Feed Boxes- NB Portal to Moscone		1 1					

#### SCHEDULE REVISIONS

The SFMTA Contract 1300 August 2019 schedule update was added this period to the Central Subway Project Master Schedule.


#### LIST OF SCHEDULE REPORTS

- 1.1. Schedule Contingency Drawdown
- 1.2. Master Summary Schedule
- 1.3. Program Critical Path Schedule
- 1.4. Construction Contract Summary Schedule
- 1.5. Detail Schedule for Remaining Work



vity ID	Activity Name	Original	Start	Finish	20	019				20	020	
		Duration				Q	3	Q4	Q1	Q2	Q3	Q4
ENTRAL	SUBWAY PROJECT	4736	03-Jun-03 A	29-Jul-21						1		
Program I	Level Milestones	4958	03-Jun-03 A	29-Jul-21		1		1		1	1	
PJD1000	Central Subway Project Start	0	03-Jun-03 A									
MS0004A	Tunnel Excavation Complete - Project Milestone #4A	0		05-Sep-14 A								
MS0019	Baseline Finish Date: 12-26-2018	0		29-Jul-21*								
MS0009	CSP Revenue Service Date	0		29-Jul-21*							 - - -	
Prelimina	y Engineering Phase	2661	03-Jun-03 A	07-Jan-10 A								
Final Desi	gn	1811	08-Jan-10 A	17-Jun-13 A								
Light Rail	Vehicles	2509	15-Apr-13 A	26-Feb-20					Lig	ht Rail Vehicles		
Real Estat	e e	3130	01-Aug-08 A	02-Jan-14 A								
Construct	ion Phase	3017	04-Jan-10 A	29-Jul-21						· · · · · · · · · · · · · · · · · · ·		
Constructi	on Support and Costs	3486	04-Jan-10 A	25-Jul-21								
Constructi	on Utility Contract #1- MOS & Portal CN-1250	505	04-Jan-10 A	23-May-11 A								
Constructi	on Utility Contract #2 - UMS CN-1251	643	12-Jan-11 A	15-Oct-12 A								
Constructi	on Tunnels CN-1252	1518	08-Jun-11 A	26-Aug-19			🗸 Con	struction Tunn				
Constructi	on STS P-1256 ATCS	1697	20-May-14 A	16-Sep-20								Construction
Constructi	on STS P-XXXX Radio	217	26-Aug-19	30-Jun-20			+	1 1 1		-	Constructio	on STS P-XX
Constructi	on CN-1300	1898	03-Jun-13 A	27-Sep-20				1 1 1		1		Construc
CN- 1300 I	Vilestone	1898	17-Jun-13 A	27-Sep-20	-							<b>CN-</b> 1300
Constructi	on UMS Station P-1253	1835	17-Jun-13 A	30-Jun-20	-					-	Constructio	on UMS Stati
Constructi	on CTS Station P-1254R	1835	17-Jun-13 A	30-Jun-20						 !	Constructio	on CTS Statio
Constructi	on YBM Station P-1255	1835	10-Jun-13 A	30-Jun-20	-					-	Constructio	on YBM Stati
Constructi	on STS P-1256	1835	03-Jun-13 A	30-Jun-20	-						Constructio	on STS P-125
Project Sta	art Up	395	29-Jun-20	29-Jul-21						•		_
Jnallocate	ed Contingency	484	26-Aug-19	29-Jul-21			+					
CO1.700	Cost Activity Unallocated Contingency (LOE) - 1.7.500.99.090.00 - Contingency	484	26-Aug-19	29-Jul-21							 ! !	

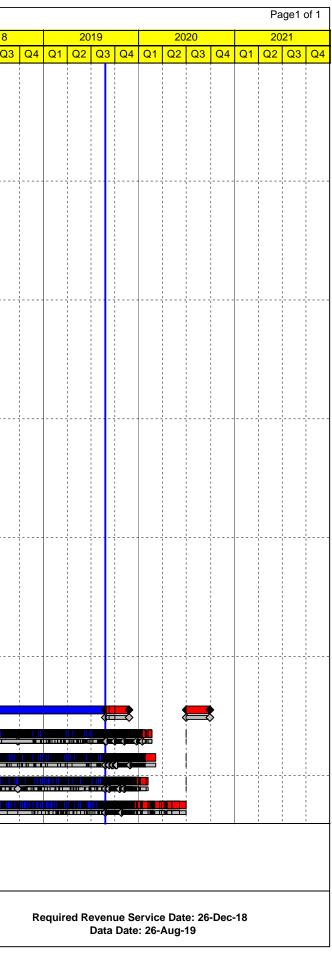
SFMTA Central Subway Project	1
Master Project Schedule	1
Summary Schedule - August 2019	1
	1



															Page	e 1 of 1
ctivity ID	Activity Name	Origina Duration	Start	Finish	Total Float	2019 Q	3 0	Q4 Q1	2 Q2	020 Q3	Q4	Q1	20 Q2	021 Q3	Q4	2022 Q1
Program Leve	I Milestones	0	29-Jul-21	29-Jul-21	-293											
MS0019	Baseline Finish Date: 12-26-2018	C		29-Jul-21*	-293								- 	Baselin	e Finisl	n Date: 12
MS0009	CSP Revenue Service Date	C	1	29-Jul-21*	-293								1 1 1	♦ CSP Re	evenue	Service D
CN-1300 Miles	stone	0	29-Jun-20	29-Jun-20	-426											
MS-10	Substantial Completion - 1,700 Calendar Days (SP-4.B) { 10-Feb-18 }	0		29-Jun-20*	-426					Substa	ntial Com	letion - 1	700 Caler	dar Days (S	P-4.B)	{ 10-Feb-1
			06-May-19 A							1 			   			•
Construction S					-304		ете і	nstall: Tunnel	Electrica	Mini D	wor Cont	re ED1 El		ortal To Mos	0000	
	STS_Install: Tunnel Electrical - Mini-Power Centers EP1-EP9 - NB Portal To Mc		26-Aug-19	28-Aug-19	-297			Install: Tunne		1						Squaro
	STS_Install: Tunnel Electrical - Mini Power Centers EP11-EP29 - NB Moscone 1		29-Aug-19	03-Sep-19	-297			Install: Tunn	1	1	1		1			
	STS_Install: Tunnel Electrical - Pull/Terminate Power & Lighting - NB Moscone		04-Sep-19	10-Sep-19	-297			_Install: Tunr	1							-
	STS_Install: Tunnel Electrical - Pull & Terminate Power & Lighting - NB Union		11-Sep-19	17-Sep-19	-297			S_Install: Tuni						1		
	STS_Install: Tunnel Electrical - OCS Catenary Hangers - In NB Portal		18-Sep-19	20-Sep-19	-297			S_Install: Tur		1	-	-			10	
	STS_Install: Tunnel Electrical - OCS Catenary Hangers - NB Portal To Moscone		23-Sep-19	27-Sep-19	-297			TS_Install: Tu	1	1	1	-	1	1		aro
	STS_Install: Tunnel Electrical - OCS Catenary Hangers - NB Moscone to Union		30-Sep-19	04-Oct-19	-297			STS_Install: T	1	1	1	-		1	-	
	STS_Install: Tunnel Electrical - OCS Steady Arm Assemblies - NB Moscone to		07-Oct-19	15-Oct-19	-297			STS_Install:			-		1			-
	STS_Install: Tunnel Electrical - OCS Wires. Spacers, Insulators - NB Moscone		16-Oct-19	04-Nov-19	-297			STS_Instal		1		•				
	STS_Install: Tunnel Electrical - OCS Wires. Spacers, Insulators - NB Union Sq		05-Nov-19	21-Nov-19	-297					1	1		1	1		
	STS_Install: Tunnel Electrical - Pull/Terminate Traction Power Cable - PFCB NI		22-Nov-19	05-Dec-19	-297			STS_Insta	1	1				i		
	STS_Install: Tunnel Electrical - Pull/Terminate OCS Riser Cable - PFCB NB03 1		06-Dec-19	09-Dec-19	-297			_						Cable - PFC		
	STS_Install: Tunnel Electrical - Pull/Terminate Traction Power Cable - PS-04 To	2	10-Dec-19	11-Dec-19	-297			• _		1				ower Cable		
STS.34.22.2890	STS_Install: Tunnel Electrical - Pull/Terminate Traction Power Cable - PFCB NI	8	12-Dec-19	23-Dec-19	-297									Power Cable		
STS.34.22.2910	STS_Install: Tunnel Electrical - Pull/Terminate Traction Power Cable - PS-05 Te	1	24-Dec-19	24-Dec-19	-297				1	1			1	Power Cable		
STS.34.22.2920	STS_Install: Tunnel Electrical - Pull/Terminate Traction Power Cable - PFCB NI	7	26-Dec-19	03-Jan-20	-297				i i	1	i i			Power Cabl		
STS.34.22.3070	STS_Install: Tunnel Electrical - Pull/Terminate OCS Riser Cable - PS-04 To PF(	1	06-Jan-20	06-Jan-20	-297				- i	i.	i		i	ser Cable - P		
STS.34.22.3080	STS_Install: Tunnel Electrical - Pull/Terminate OCS Riser Cable - PFCB NB05 1	3	07-Jan-20	09-Jan-20	-297				1	1	1		!	ser Cable - F		
STS.34.22.3100	STS_Install: Tunnel Electrical - Pull/Terminate OCS Riser Cable - PS-05 To PF(	1	10-Jan-20	10-Jan-20	-297									ser Cable - I		
STS.34.22.3110	STS_Install: Tunnel Electrical - Pull/Terminate OCS Riser Cable - PFCB NB10 1	1	13-Jan-20	13-Jan-20	-297				1	1			1	iser Cable -		
STS.34.22.2860	STS_Install: Tunnel Electrical - Pull/Terminate Traction Power Cable - PFCB NI	15	14-Jan-20	03-Feb-20	-297				1	1				ion Power C		
STS.34.22.2870	STS_Install: Tunnel Electrical - Pull/Terminate Traction Power Cable - PFCB NI	2	04-Feb-20	05-Feb-20	-297					1				tion Power C		
STS.26.05.0785	STS_Install: Tunnel Electrical - Traction Power Connection Boxes/OCS Risers	7	06-May-19 A	12-Feb-20	-297			_	; —	i.	i		i	nnection Bo		
STS.34.22.2850	STS_Install: Tunnel Electrical - Pull/Terminate Traction Power Cable - PS-10 To	2	13-Feb-20	14-Feb-20	-297				1	1	1		1	ction Power		
STS.34.22.3040	STS_Install: Tunnel Electrical - Pull/Terminate OCS Riser Cable - PS-10 To PF(	1	17-Feb-20	17-Feb-20	-297			S	<b>FS_Install</b>	Tunnel	Electrical	Pull/Terr	ninate OC	S Riser Cabl	e - PS-1	0 To Pl
STS.34.22.3050	STS_Install: Tunnel Electrical - Pull/Terminate OCS Riser Cable - PFCB NB181	3	18-Feb-20	20-Feb-20	-297			IS	TS_Install	: Tunnel	Electrical	- Pull/Teri	ninate OC	S Riser Cab	le - PFC	B NB18
STS.34.22.3060	STS_Install: Tunnel Electrical - Pull/Terminate OCS Riser Cable - PFCB NB12 1	1	21-Feb-20	21-Feb-20	-297			I S	TS_Instal	Tunnel	Electrical	- Pull/Ter	ninate OC	S Riser Cab	le - PFC	B NB12
STS.34.22.2840	STS_Install: Tunnel Electrical - Pull/Terminate Traction Power Cable - PFCB NI	2	21-Feb-20	24-Feb-20	-297			_	1	1	1		1	action Powe		
STS.34.22.3030	STS_Install: Tunnel Electrical - Pull/Terminate OCS Riser Cable - PFCB NB191	1	25-Feb-20	25-Feb-20	-297			1 5	TS_Instal	I: Tunnel	Electrical	- Pull/Ter	minate OC	CS Riser Cab	le - PFO	CB NB1
STS.34.42.0390	STS_Install: Train Control - Train Control Cable Loop System NB Portal To Mo	4	13-May-19 A	02-Mar-20	-297				STS_Insta	II: Train (	Control - T	rain Cont	ol Cable I	LoopSysten	n NB Po	rtal To
STS.34.42.0770	STS_Install: Train Control - Train Control Cable Loop System NB Moscone to I	13	03-Mar-20	19-Mar-20	-297			-	STS_Ins	tall: Trair	Control -	Train Cor	trol Cabl	eLoopSyste	em NB I	loscon
STS.27.32.1750	STS_Install: Tunnel Electrical - Radiax Cable NB Portal To Moscone	5	20-Mar-20	26-Mar-20	-297				STS_In	stall: Tun	nel Electri	cal - Radi	ax Cable	NB Portal T	o Mosc	one
STS.27.32.1760	STS_Install: Tunnel Electrical - Radiax Cable NB Moscone to Union Square	7	27-Mar-20	06-Apr-20	-297				1	1	1		1	NB Moscor		-
STS.34.42.1150	STS_Install: Train Control - Train Control Cable Loop System NB Union Squar	14	20-Mar-20	08-Apr-20	-297				STS_I	nstall: Tra	ain Contro	I - Train C	ontrol Ca	ble Loo p Sy	stem NE	3 Uni on
STS.27.32.1770	STS_Install: Tunnel Electrical - Radiax Cable NB Union Square to Chinatown	7	07-Apr-20	15-Apr-20	-297				STS_	Install: T	unnel Elec	trical - Ra	diax Cabl	e NB Union	Square	to Chi
STS.27.32.1740	STS_Install: Tunnel Electrical - Radiax Cable NB Chinatown to North Limits	5	16-Apr-20	22-Apr-20	-297				STS_	Install: T	unnel Ele	trical - Ra	adiax Cab	le NB China	town to	North
STS.34.42.425	Startup & Testing - Tunnel & ATSC Systems	53	16-Apr-20	29-Jun-20	-297					Startup	& Testing	- Tunnel	& ATSC S	ystems		
Project Start U	p	395	29-Jun-20	29-Jul-21	-426								1 1 1			I
STU1010	S&S Certification / Pre-Revenue Activities	206	29-Jun-20	26-Apr-21	-293									Certification	/ Pre-R	evenue
BUF0018	Muni Float		27-Apr-21	29-Jul-21	-293					-				📕 Muni Fi	loat	 
			Mast	Central Subway er Project Sche ath - August 20	dule					Re	quired Rev Da	enue Seriv ta Date 26		-Dec-18		

ivity Name	Original	Start	Finish			)12			201				20				2015				2016				017			2018
	Duration			Q1	Q2	Q3	Q4	Q1	Q2	Q3	Q4	Q1	Q2	Q3	Q4	Q1	Q2	23 0	Q4 C	21 (	22 Q	3 Q4	Q1	Q2	Q3	Q4	Q1	Q2 Q
CENTRAL SUBWAY PROJECT	2426	08-Jun-11 A	27-Sep-20																							1		
Construction Phase	2426	08-Jun-11 A	27-Sep-20		-							     									     							
Construction Tunnels CN-1252	1518	08-Jun-11 A	15-May-15 A		-																					     		
1252 Tunnel Contract BIH	1518	08-Jun-11 A	15-May-15 A																									
Contract Milestones	1437	08-Jun-11 A	15-May-15 A	88			8					1	\$ \$	<b>•</b>		*												
General Conditions	1480	01-Aug-11 A	15-May-15 A																					•				
4th & Bryant St TBM Launch Box Construction	686	30-Mar-12 A	02-Jun-14 A	_			-Ç																					
Moscone Station Headwalls	430	14-May-12 A	20-Sep-13 A		12																							
UMS Station Headwalls	425	24-Jul-12 A	22-Nov-13 A																									
UMS - Remove Geary to Ellis OCS	5	24-Jul-12 A	26-Jul-12 A			ł																						
UMS - Setup Traffic Control for Headwall Construction	1	30-Jul-12 A	30-Jul-12 A			1																			÷			
North Headwall	237	27-Feb-13 A	22-Nov-13 A																									
South Headwall	404	31-Jul-12 A	22-Nov-13 A				<del></del>					     																
4th St and Market Compensation Grouting	707	28-Jan-13 A	30-Apr-15 A										<b>•</b>													1 1 1		
Southbound Tunneling	451	27-Apr-13 A	13-Oct-14 A	_																								
Ellis St Compensation Grouting	561	31-Jul-12 A	09-May-14 A			!					<b>,</b>		\$												+ + + + +	     		
Green St Compensation Grouting	320	05-Aug-13 A	30-Jun-14 A	_									🛃													1 1 1 1		
Retrieval Shaft	1070	31-Oct-11 A	20-Mar-15 A							«(0)	( <b>1</b>			-														
Cross Passage 1-5	339	22-Mar-14 A	16-Apr-15 A									1																
Cross Passage 1	79	14-Jun-14 A	13-Sep-14 A									1														1 1 1		
Cross Passage 2	105	10-May-14 A	09-Sep-14 A									· ¦										-+		- +	+   		+	
Cross Passage 3	127	31-Mar-14 A	28-Aug-14 A		-							Ŕ														     		
Cross Passage 4	114	22-Mar-14 A	31-Jul-14 A									, IŘ														1 1 1		
Cross Passage 5	277	31-May-14 A	16-Apr-15 A									1																
Portal Structure	196	02-Sep-14 A	15-Apr-15 A																						-			
Contract Close Out	307	03-Mar-14 A	15-May-15 A																			-+			÷			
Construction CN-1300	1898	03-Jun-13 A	27-Sep-20									1																
CN- 1300 Milestone	1898	17-Jun-13 A	27-Sep-20									<b></b>		<b>~</b>						_								_
Construction UMS Station P-1253	1835	17-Jun-13 A	30-Jun-20	_																								
Construction CTS Station P-1254R	1835	17-Jun-13 A	30-Jun-20	_																								
Construction YBM Station P-1255	1835	10-Jun-13 A	30-Jun-20																									
Construction STS P-1256	1835	03-Jun-13 A	30-Jun-20	-														:										

SFMTA Central Subway Project	
Master Project Schedule	
Contracts Summary Schedule- August 2019 Update	



ty ID	Activity Name	Origina	l Start	Finish	Total	2019				2	.020		202
		Duration			Float	Q3	3 Q4	Q1		Q2	Q3	Q4	Q1
ENTRAL SU	BWAY PROJECT	3794	04-Jan-10 A	05-Mar-22	355								
ight Rail Vehi.	cles	858	29-Aug-16 A	26-Feb-20	66	1							
Construction		3794	04-Jan-10 A	05-Mar-22	355								
Construction Sup			04-Jan-10 A		496	1	i I		1			1	
Construction ST	•		16-May-16 A		7	1			1			1	
Construction ST			26-Aug-19	· · ·	63								
Construction CN			09-Jan-14 A		63				1				
CN- 1300 Milestor			26-Aug-19		-207								
No 13-Disp				23-Nov-19	-207								
Construction UM	S Station P-1253		-	29-Jun-20	64								
Preconstruction				16-Sep-19	-96								
Engineering & P				23-Nov-19	-207								
Site Work / Utility			05-Feb-18A		-121								
Drilled Shafts				26-Aug-19	280	1							
Concrete/Shotcr	ete			16-Sep-19	-185								
Masonry				03-Sep-19	-157								
Mechanical			06-Mar-17 A		-195								
Surface Level				01-Nov-19	-170				1				
All Levels				06-Dec-19	-187			1					
Concourse Lev	el		06-Mar-17 A		-195			1					
UMS.22.11.022				26-Aug-19	-103		UMS_CN_Install Su						
UMS.22.11.016			-	27-Aug-19	-125		UMS_CN_Install FI		ourse Level				
UMS.23.74.047			-	28-Aug-19	-129		UMS CN Install Fa	-					
UMS.23.74.086				29-Aug-19	-129		UMS_CN_Install Re		CIL-#12 to Bran	nch Selecto	nr I Init #12		
UMS.23.34.027				29-Aug-19	-135		UMS_CN_Install H		1				
UMS.23.34.285			-	-	-148		UMS_CN_Install H					· · · · · · · · · · · · · · · · · · ·	
UMS.22.13.012			-	30-Aug-19	-155		UMS_CN07 - Conn				eral		
UMS.23.34.029				03-Sep-19	-148		UM\$_CN_21 - Ins						
UMS.23.74.053			-	03-Sep-19	-151		UM\$_CN_Install F		et cappi, i an c				
UMS.23.34.031				-	-141		UMS_MZ_Install H		upply Fan SF-00	03			
UMS.23.34.030			•	05-Sep-19	-148		UMS_CN_Install F					- <u>L</u>	
UMS.21.12.030	5 UMS_MZ_Install DSP &TSP Mains - Mezzanine Sector 3	5	08-Mar-19 A	09-Sep-19	-129			DSP &TSP Mains					
UMS.23.31.015			05-Sep-19		-146		UMS_CN_Install				3-6		
UMS.21.12.021				. 17-Sep-19	-178	1		II DSP Drops & FH	1				
UMS.23.31.023	5 UMS_CN_Install HVAC Exhaust Main EXF-001 to Exhaust Air Plenum	4	19-Jun-18 A	20-Sep-19	-189			all HVAC Exhaust M			r Plenum		
UMS.21.13.024	6 UMS_CN_Install Pre-Action Fire Suppression System Piping & Detectors - Main Elect Rm			25-Sep-19	-192						g & Detectors - Main	Elect Rm	
UMS.23.74.094				25-Sep-19	-180			tall Refrigerant Rac			1		
UMS.08.90.036	0 UMS_Install Louvers For Vent Shaft @ Stair #1	5	25-Sep-19	01-Oct-19	-191			Louvers For Vent					
UMS.23.31.033	5 UMS_CN_Install HVAC Exhaust Louver @ ACCU 1 & 2		02-Oct-19	08-Oct-19	-191		<b>_</b>	Install HVAC Exhau	1				
UMS.23.74.075	5 UMS_CN_Install Refrigerant Piping - ACCU #1 to Branch Selector Unit #12	3	05-Mar-18 A	10-Oct-19	-155				i i		h Selector Unit #12		
UMS.21.12.020	5 UMS_CN_Install DSP Drop & FHC - Concourse Sector 2	3	22-Mar-19 A	11-Oct-19	-186	i		Instal DSP Drop &				- <u>1</u>	
UMS.21.12.024	5 UMS_CN_Install DSP Drops & FHCs - Concourse Sector 4	6	11-Mar-19 A	18-Oct-19	-172			N_Install DSP Drops	1		1		
UMS.23.31.032	5 UMS_CN_Install HVAC Supply Louver @ - SF-002	10	09-Oct-19	22-Oct-19	-191			N_Install HVAC Su	i i				
UMS.21.12.027	5 UMS_CN_Install DSP Drops & FHCs - Concourse Sector 5	4	04-Mar-19 A	31-Oct-19	-176	1		_CN_Install DSP Dr			Sector 5		
UMS.23.31.031	5 UMS_CN_Install HVAC Supply Main Plenum For Outside Air - SF-002	10	11-Mar-19 A	05-Nov-19	-191		<b>_</b> ,				utside Air - SF-002		
UMS.21.12.028	5 UMS_CN_Install DSP Drops & FHCs - Concourse Sector 6	4	11-Mar-19 A	06-Nov-19	-176	'		S_CN_Install DSP D				- <u>-</u>	-
UMS.23.31.999	5 UMS_CN_Startup & Test HVAC Supply Fan SF-001	5	12-Nov-19	18-Nov-19	-194	-		MS_CN_Startup &	· · · ·		1		
UMS.23.31.999	6 UMS_CN_Startup & Test HVAC Exhaust Fan EF-001	5	12-Nov-19	18-Nov-19	-194			MS_CN_Startup &					
UMS.23.31.999	7 UMS_CN_Startup & Test HVAC Exhaust Fan EF-002	5	12-Nov-19	18-Nov-19	-194		· · Ξ	MS_CN_Startup &	1		1		
			-				-		*				·
				A Central Sub Aster Project S		ect			n		enue Serive Date 26-L	10	

* ID			1 et al.	1	0040					0000	Page
y ID	Activity Name	Original Start Duration	Finish	Total Float	2019 Q;	<u>,                                     </u>	Q4	Q1	Q2	2020 Q3 Q4	202 I Q1
UMS.23.73.9990	UMS_CN_Startup & Test Air Cooled Condensing Units #1-4	5 19-Nov-19	25-Nov-19	-204	Q.					ondensing Units #1-4	
	UMS_CN_Test HVAC - Concourse Level	7 26-Nov-19	06-Dec-19	-204			· <del> <u></u></del>  - ·		C - Concourse L		
	UMS_CN_Balance HVAC - Concourse Level	7 15-Jan-20	23-Jan-20	-188				_	1	1 1	
Intermediate Strut		344 20-Nov-17 A		-188	1					- Concourse Level	
Mezzanine Level		332 04-Dec-17 A		-188	1			i I			
Platform Strut Leve		358 05-Mar-18 A		-188							
Platform Level		86 26-Aug-19					· · · · · · · · · · · · · · · · · · ·				
Under Platform Level		¥				<mark>╞╧</mark> ╎╻╏	<b>66</b>				
		117 03-May-19 A			•;						
No 13-Level		24 09-Jul-18 A		-173	1						
Electrical		492 10-Jul-17 A									
Electrical - Transpor		269 29-Mar-18 A		-163							
Architectual Finishe	25	487 03-Jan-17 A		-190							
Conveyances		237 03-Dec-18 A		-158	. 🗖						
Stairs		262 06-Aug-18 A		-186	1						
Startup & Testing		40 26-Dec-19	19-Feb-20	-204							
No 13-Disp		1708 09-Jan-14 A	29-Jun-20	64					<u>_</u>		
Construction CTS St	ation P-1254R	1687 24-Feb-14 A	30-Jun-20	63							
Preconstruction		15 27-Aug-18 A	16-Sep-19	-96							
Site Work / Utility Re	elocation	256 31-Dec-18 A	30-Dec-19	194	1	<b>–</b> : .					
Excavation & Suppo	prt	21 27-May-19 A	09-Sep-19	-188							
Concrete/Shotcrete		159 03-May-19 A	20-Dec-19	-177							
Entrance Roof Leve	el	20 23-Oct-19	20-Nov-19	-187							
Surface Level		35 30-Oct-19	20-Dec-19	-177		-					
Upper Mezz Level		105 03-May-19 A	10-Oct-19	-188							
CTS.03.11.200	CTS_UM Install Falsework - For Upper Mezz Level Slab	10 03-May-19 A	27-Aug-19	-188		CTS_UM Ir	stall Falsework ·	For Upper M	ezz Level Slab		
CTS.03.30.218	CTS_UM Form/Rebar/Pour - Upper Mezz Level Slab	15 08-May-19 A	03-Sep-19	-188	I	🟴 стѕ_им	Form/Rebar/Pou	ır - Upper Me	zz Level Slab		
CTS.03.30.220	CTS_UM Concrete Cure/Strip - Upper Mezz Level Slab	4 22-May-19 A	05-Sep-19	-188		СТ\$_ИМ	Concrete Cure/S	Strip - Upper N	lezz Level Slab		
CTS.03.30.135	CTS_UM Form/Rebar/Pour/Strip - Columns Upper Mezz Slab to Surface Level	9 13-May-19 A	16-Sep-19	-171		🗖 💻 стѕ_ц	M Form/Rebar/F	Pour/Strip - Co	lumns Upper Me	zz Slab to Surface Level	
CTS.03.37.310	CTS_UM - Place - Shotcrete on Slurry Walls - Head House	10 12-Aug-19A	19-Sep-19	-188					y Walls - Head H	· · · · · · · · · · · · · · · · · · ·	
CTS.07.13.170	CTS_UM - Install - Drain Mat & Waterproofing on Shotcrete Walls - Head House	10 19-Sep-19	03-Oct-19	-188						hotcrete Walls - Head House	
CTS.03.30.145	CTS_UM Form/Rebar/Pour/Strip - Perimeter Walls Upper Mezz Slab to Surface Level	10 05-Aug-19A	10-Oct-19	-188					-	lls Upper Mezz Slab to Surface Level	
Lower Mezz Level		58 03-Jun-19A	02-Oct-19	-194							
CTS.03.30.115	CTS_LM Form/Rebar/Pour/Strip - Columns Lower Mezz Slab to Upper Mezz Level	5 03-Jun-19A		-188			orm/Rebar/Pour/	Strip - Columr	is Lower Mezz S	lab to Upper Mezz Level	
CTS.03.37.210	CTS_LM - Place - Shotcrete on Slurry Walls - Head House	10 15-Jul-19A	-	-185					Walls - Head Ho	i i li	
CTS.07.13.160	CTS_LM - Install - Drain Mat & Waterproofing on Shotcrete Walls - Head House	10 12-Sep-19	· ·	-191						otcrete Walls - Head House	
CTS.03.30.125	CTS LM Form/Rebar/Pour/Strip - Perimeter Walls Lower Mezz Slab to Upper Mezz Level	10 12-Aug-19A	-	-194						Lower Mezz Slab to Upper Mezz Level	
Concourse Level		48 29-May-19 A	_	-191							
CTS.03.37.012	CTS_CN - Place - Shotcrete on Slurry Walls - Head House	10 29-May-19 A		-191			Place - Shotcret	a on Slurry Wa	lls - Head House		
CTS.07.13.140	CTS_CN - Install - Drain Mat & Waterproofing on Shotcrete Walls - Head House	9 29-Aug-19	-	-191						rete Walls - Head House	
Intermediate Strut		54 07-Jun-19A	•	-194	1		N - IIIStall - Dialii	wai a waierp		lete Walls - Head House	
Platform Level		10 24-May-19 A	•	-188							
Structural Steel		10 06-Nov-19	-	-169	· · · · · · · ·					· · · · · · · · · · · · · · · · · · ·	
Masonry		65 26-Jul-19 A		-198							
Mechanical		284 05-Mar-18 A		-162							
Entrance Roof Leve		19 06-Nov-19		-176							
Surface Level		134 28-May-18 A		-164							
Upper Mezz Level		143 28-May-18 A		-164	<u>-</u>						
Lower Mezz Level		70 06-May-19 A		-168							
Concourse Level		234 03-Sep-18 A		-181							
Platform Level		275 06-Aug-18A		-162							
CTS.21.22.528	CTS_Platform - Aux Communication & TCU/TCS Install - Clean Agent Tank - 2 ea	2 26-Aug-19		-114		CTS_Platfo	rm - Aux Comm	unication & TC	U/TCS Install - C	Clean Agent Tank - 2 ea	
	·						ļ	-			
		SFMT	A Central Sub	way Project							
			ster Project S				1		Doquing	ed Revenue Serive Date 26-Dec-18	

Required 1
-

y ID	Activity Name	Original Start	Finish	Total	2019					)20		Page 20
y ID		Duration	FINIST	Float	Q3	2	Q4	Q1	Q2	Q3	Q4	20
CTS.23.74.500	CTS_PL 09 - Aux Comm Rm: Install - Fan Coil Unit { PL-2 } - Sector 3	2 26-Aug-19	27-Aug-19	-128			PL 09 - Aux Comm Rr				Q4	
CTS.21.22.530	CTS_Platform - Aux Communication & TCU/TCS Install - Clean Agent Panel - 1 ea	1 28-Aug-19	28-Aug-19	-114		<b>6</b>	Platform - Aux Comm					
CTS.23.31.614	CTS PL 03 - Aux Elect Rm: Install - HVAC: Ductwork	2 03-Sep-19	04-Sep-19	-154		<b>.</b> .	S PL 03 - Aux Elect Rr		· · · · ·			
CTS.23.31.581	CTS PL 03 - Aux Elect Rm: Install - HVAC: Diffusers & Grilles	1 05-Sep-19	05-Sep-19	-154			S PL 03 - Aux Elect Rr			1 1 1		
CTS.23.31.467	CTS PL 21 - Aux Elect Rm: Install - HVAC: Ductwork	5 03-Sep-19	09-Sep-19	-171			S PL 21 - Aux Elect R		1	1		
CTS.23.31.589	CTS PL 21 - Aux Elect Rm: Install - HVAC: Diffusers & Grilles	1 10-Sep-19	10-Sep-19	-171					- <del> </del>	, , ,		
CTS.23.36.140	CTS PL 03 Install: HVAC: Air Terminal Units North Platform	4 06-Sep-19	11-Sep-19	-154			TS_PL 21 - Aux Elect			1		
CTS.23.30.140	CTS PL 15 - Traction Power Rm: Install - HVAC: Ductwork	9 26-Jul-19 A	· ·	-134			TS_PL 03 Install: HVA		i i	1 1 1		
			· ·				TS_PL 15 - Traction P			· ·		
CTS.23.31.570	CTS_PL 15 - Traction Power Rm: Install - HVAC: Diffusers & Grilles	1 13-Sep-19	13-Sep-19	-130			TS_PL 15 - Traction P		1	5rilles		
CTS.23.31.612	CTS_PL 17 - Corridor: Install - HVAC: Ductwork	2 16-Sep-19	17-Sep-19	-159			CTS_PL 17 - Corridor:		- +			
CTS.22.13.555	CTS_PL 08 - Mens Restroom: Rough In - Wall Plumbing Pipe	3 22-Oct-18 A	· ·	-194			CTS_PL 08 - Mens Re	0		1		
CTS.23.31.575	CTS_PL 17 - Corridor: Install - HVAC: Diffusers & Grilles	2 18-Sep-19	19-Sep-19	-159		<b>I</b> <u>-</u>	CTS_PL 17 - Corridor:		1			
CTS.23.36.130	CTS_Install: HVAC: Air Terminal Units Headhouse Platform Level	5 13-Sep-19	19-Sep-19	-134	1		CTS_Install: HVAC:	vir Terminal Units H	leadhouse Platform L	evel		
CTS.22.13.502	CTS_PL 07 - Womens Restroom: Rough In - Wall Plumbing Pipe	2 22-Oct-18A	20-Sep-19	-190	:	<b>.</b>	CTS_PL 07 - Womens	Restroom: Roug	h In - Wall Plumbing I	Pipe		
CTS.23.31.412	CTS_PL 19 - Sewage Ejector Rm: Install - HVAC: Ductwork	1 26-Sep-19	26-Sep-19	-164			CTS_PL 19 - Sewage	e Ejector Rm: Inst	tall - HVAC: Ductworl	<u> </u>		
CTS.23.31.417	CTS_PL 09 - Aux Comm Rm: Install - HVAC: Ductwork	2 25-Sep-19	26-Sep-19	-182		!	CTS_PL 09 - Aux Cp	mm Rm: Install - H	HVAC: Ductwork	1 1 1		
CTS.23.31.587	CTS_PL 19 - Sewage Ejector Rm: Install - HVAC: Diffusers & Grilles	1 27-Sep-19	27-Sep-19	-164		!	CTS_PL 19 - Sewag	e Ejector Rm: Ins	tall - HVAC: Diffusers	& Grilles		
CTS.23.31.466	CTS_PL 12 - Train Control Rm: Install - HVAC: Ductwork	5 23-Sep-19	27-Sep-19	-159			CTS_PL 12 - Train C	ontrol Rm: Install	- HVAC: Ductwork			
CTS.22.13.082	CTS_PL 19 - Sewage Ejector Rm: Install - Water Heater (1 each) - Sector 3	1 08-Jul-19 A	27-Sep-19	-150		<b>-</b> 1	CTS_PL 19 - Sewag	e Ejector Rm: Inst	all - Water Heater (1 e	ach) - Sector 3		
CTS.23.31.627	CTS_PL 04 - Stair 4: Install - HVAC: Ductwork	5 24-Sep-19	30-Sep-19	-153			CTS_PL 04 - Stair 4	: Install - HVAC: I	Ductwork			
CTS.23.31.584	CTS_PL 09 - Aux Comm Rm: Install - HVAC: Diffusers & Grilles	2 27-Sep-19	30-Sep-19	-151		1	CTS_PL 09 - Aux Co	omm Rm: Install -	HVAC: Diffusers & G	rilles		
CTS.23.31.585	CTS_PL 12 - Train Control Rm: Install - HVAC: Diffusers & Grilles	1 30-Sep-19	30-Sep-19	-159			CTS PL 12 - Train (	Control Rm: Instal	HVAC: Diffusers &	Grilles		
CTS.22.13.152	CTS_PL 19 - Sewage Ejector Rm: Install - Sewer Ejector Pump { SE-2 } - Sector 3	2 18-Feb-19A	01-Oct-19	-109		•	- I		stall - Sewer Ejector F		tor 3	
CTS.23.31.582	CTS_PL 04 - Stair 4: Install - HVAC: Diffusers & Grilles	2 01-Oct-19	02-Oct-19	-153			CTS PL 04 - Stair					
CTS.23.23.130	CTS_Install: HVAC: Refrigerant Piping -Platform Level - Sector 3	3 13-Aug-18 A	03-Oct-19	-228			CTS_Install: HVAC		1	ector 3		
CTS.22.13.533	CTS_PL 19 - Sewage Ejector Rm: Set & Hook up - Sewer Ejector Float Control { SE- 2 } - Secto	2 02-Oct-19	03-Oct-19	-109							ol { SE- 2 } - Sector 3	
CTS.21.13.515	CTS PL 08 - Mens Restroom: Rough In - Overhead Sprinkler Laterals\Nozzels	2 03-Oct-19	04-Oct-19	-191					h In - Overhead Sprir			
CTS.23.74.150	CTS_PL 12 - Train Control Rm: Install - Fan Coil Unit { PL-1A } - Sector 3	1 04-Oct-19	04-Oct-19	-161				0	all - Fan Coil Unit { PL			
CTS.23.36.150	CTS PL 09 - Aux Comm Rm: Install: HVAC: Air Terminal Units	4 04-Feb-19A		-145					HVAC: Air Terminal U			
CTS.22.11.100	CTS PL Install: Domestic Water - Platform Level	10 06-Aug-18 A		-147			CTS_PL 09 - Aux C		1			
CTS.21.13.512	CTS_PL 07 - Womens Restroom: Rough In - Overhead Sprinkler Laterals\Nozzels	2 07-Oct-19		-187					- <del>;</del>			
		2 07-Oct-19					_		ough In - Overhead		zzels	
CTS.23.74.536	CTS_PL 12 - Train Control Rm: Install - Fan Coil Unit { PL-1B } - Sector 3 CTS_PL 02 - Fire Equip Rm: Install - HVAC: Ductwork			-161					all - Fan Coil Unit { P	L-1B } - Sector 3		
CTS.23.31.611		3 08-Oct-19		-175			CTS_PL 02 - Fire			1 1		
CTS.23.31.580	CTS_PL 02 - Fire Equip Rm: Install - HVAC: Diffusers & Grilles	1 11-Oct-19	11-Oct-19	-175			· · •	•••	- HVAC: Diffusers &	1		
CTS.21.22.518	CTS_PL 15 - Main Electrical Rm: Install - Clean Agent Tanks - 3 ea	2 16-Oct-19	17-Oct-19	-121					Install - Clean Agent			
CTS.21.22.508	CTS_PL 15 - Traction Power Rm: Install - Clean Agent Tanks - 3 ea	2 16-Oct-19	17-Oct-19	-184			CTS_PL 15 - Tra	action Power Rm:	Install - Clean Agent	Tanks - 3 ea		
CTS.23.31.572	CTS_PL 08 - Mens Restroom: Install - HVAC: Ductwork	2 17-Oct-19	18-Oct-19	-201			CTS_PL 08 - M	ens Restroom: Ins	stall - HVAC: Ductwo	rk		
CTS.23.31.510	CTS_PL 07 - Womens Restroom: Install - HVAC: Ductwork	2 17-Oct-19	18-Oct-19	-195			CTS_PL 07 - W	omens Restroom:	Install - HVAC: Duc	Įwork		
CTS.21.22.520	CTS_PL 15 - Main Electrical Rm: Install - Clean Agent Panel - 1 ea	2 18-Oct-19	21-Oct-19	-121		1	CTS_PL 15 - M	lain Electrical Rm:	Install - Clean Agent	Panel - 1 ea		
CTS.21.22.510	CTS_PL 15 - Traction Power Rm: Install - Clean Agent Panel - 1 ea	2 18-Oct-19	21-Oct-19	-184			CTS_PL 15 - T	raction Power Rm:	Install - Clean Agent	Panel - 1 ea	   	
CTS.23.31.834	CTS_PL - Install - HVAC: Ductwork Shaft Risers Upper Mezz to Platform Level	10 10-Oct-19	24-Oct-19	-158			E CTS_PL - Ins	tall - HVAC: Duct	work Shaft Risers Up	per Mezz to Platfor	n¦Level	
CTS.21.13.548	CTS_Platform - Aux Communication & TCU/TCS Install - Preaction Sprinkler Piping	2 05-Aug-19A	13-Nov-19	-167		•	CTS_Platf	orm - Aux Commu	unication & TCU/TCS	Install - Preaction	Sprinkler Piping	
CTS.21.13.550	CTS_Platform - Aux Communication & TCU/TCS Install - Preaction Sprinkler Panel - 1 ea	2 12-Nov-19	13-Nov-19	-167		1	CTS_Platf	orm - Aux Commu	unication & TCU/TCS	Install - Preaction	Sprinkler Panel - 1 ea	a
CTS.23.31.846	CTS_PL 07 - Womens Restroom: Install - HVAC: Diffusers & Grilles	1 20-Nov-19	20-Nov-19	-195		1	CTS_PL	07 - Womens Res	stroom: Install - HVA	: C: Diffusers & Grille	s	
CTS.23.31.850	CTS_PL 08 - Mens Restroom: Install - HVAC Diffusers & Grilles	1 27-Nov-19	27-Nov-19	-201		1	. –		oom: Install - HVAC	1		
CTS.22.40.530	CTS_PL 07 - Womens Restroom: Set & Hook up - Sink & Cabinet	2 22-Oct-18 A	03-Dec-19	-195		•			Restroom: Set & Hoc		et	
CTS.22.40.532	CTS_PL 07 - Womens Restroom: Set & Hook up - Water Closet	1 25-Oct-18A		-195	1				Restroom: Set & Hoo			
CTS.22.40.535	CTS_PL 08 - Mens Restroom: Set & Hook up - Sink & Cabinet	2 22-Oct-18A		-201				-	estroom: Set & Hook	•	i.	
CTS.22.40.537	CTS_PL 08 - Mens Restroom: Set & Hook up - Water Closet	1 22-Oct-18A		-201					estroom: Set & Hook			
CTS.22.40.534	CTS_PL 08 - Mens Restroom: Set & Hook up - Urinal	1 22-Oct-18A		-201					estroom: Set & Hook			
010.22.70.007		1 22-001-10A	12 000-19	201	i	1				up - Unnai	i	
			A Central Sub aster Project S	chedule					-	nue Serive Date 26- Date: 26-Aug-19	Dec-18	

n Power) ct Switch isconnect Switch	207 285 63 213 68 30 1687 1581 15 15 1 491 179 19 167 144 154 3 11 155 5 5 5 5 5 5 5 5 5 5 5 5 5 5 5	05-Mar-18 A           07-Mar-19 A           09-Apr-18 A           03-Sep-19           25-Feb-19 A           31-May-19 A           24-Jan-20           24-Feb-14 A           10-Jul-14 A           27-Aug-18 A           25-Apr-16 A           12-Dec-17 A           11-Feb-19 A           15-Oct-19           11-Feb-19 A           26-Aug-19           11-Mar-19 A           26-Aug-19           11-Mar-19 A           26-Aug-19           15-Oct-19           17-May-19 A           08-Oct-19           08-Oct-19           08-Oct-19           15-Oct-19           17-Oct-19           20-Oct-19	09-Jan-20           23-Jan-20           23-Jan-20           03-Dec-19           17-Jan-20           19-Dec-19           05-Mar-20           30-Jun-20           29-Jun-20           16-Sep-19           16-Oct-19           07-Nov-19           08-Nov-19           28-Oct-19           30-Oct-19           30-Oct-19           03-Sep-19           17-Sep-19           14-Oct-19           14-Oct-19           21-Oct-19           23-Oct-19	201 -215 63 -4 -96 -142 -149 -178 -175 -166			stall: Elect: P 01 - Main Elect (_301 - Main E BM_IV301 - M BM_IV301 - M BM_IV301 - M	ull Negative Feeder C t Rm: Terminations lect Rm: Install - Terr ain Elect Rm: Energia ain Elect Rm: Energia ain Elect Rm: Energia
ct Switch	207 285 63 213 68 30 1687 1581 15 15 1 491 179 19 167 144 154 3 11 155 5 5 5 5 5 5 5 5 5 5 5 5 5 5 5	07-Mar-19 A 09-Apr-18 A 03-Sep-19 25-Feb-19 A 31-May-19 A 24-Jan-20 24-Feb-14 A 10-Jul-14 A 27-Aug-18 A 25-Apr-16 A 12-Dec-17 A 12-Dec-17 A 11-Feb-19 A 15-Oct-19 11-Mar-19 A 26-Aug-19 11-Mar-19 A 26-Aug-19 11-Mar-19 A 08-Oct-19 08-Oct-19 08-Oct-19 15-Oct-19	09-Jan-20           23-Jan-20           23-Jan-20           03-Dec-19           17-Jan-20           19-Dec-19           05-Mar-20           30-Jun-20           29-Jun-20           16-Sep-19           16-Oct-19           07-Nov-19           08-Nov-19           28-Oct-19           30-Oct-19           30-Oct-19           03-Sep-19           17-Sep-19           14-Oct-19           14-Oct-19           21-Oct-19           23-Oct-19	-176 -192 -202 -171 201 -215 63 -44 -96 -142 -149 -149 -178 -175 -166 -163 -168 -147 -158 -168 -182 -166 -182 -161			stall: Elect: P 01 - Main Elect (_301 - Main E BM_IV301 - M BM_IV301 - M BM_IV301 - M	ull Negative Feeder C t Rm: Terminations lect Rm: Install - Terr ain Elect Rm: Energia ain Elect Rm: Energia ain Elect Rm: Energia
ct Switch	285 63 213 68 30 1687 1581 15 1 19 167 19 167 144 154 3 10 1 1 5 5 5 5 5 5 5 5 5 5 5 5 5 5 5 5	09-Apr-18 A 03-Sep-19 25-Feb-19 A 31-May-19 A 24-Jan-20 24-Feb-14 A 10-Jul-14 A 27-Aug-18 A 25-Apr-16 A 12-Dec-17 A 12-Dec-17 A 12-Dec-17 A 13-Feb-19 A 14-Mar-19 A 26-Aug-19 11-Mar-19 A 26-Aug-19 11-Mar-19 A 08-Oct-19 08-Oct-19 08-Oct-19 15-Oct-19	23-Jan-20 03-Dec-19 17-Jan-20 19-Dec-19 05-Mar-20 30-Jun-20 29-Jun-20 16-Sep-19 16-Oct-19 07-Nov-19 08-Nov-19 08-Nov-19 08-Nov-19 28-Oct-19 18-Oct-19 28-Aug-19 03-Sep-19 17-Sep-19 14-Oct-19 14-Oct-19 21-Oct-19 23-Oct-19	-192 -202 -171 201 -215 63 -64 -96 -142 -149 -178 -166 -163 -168 -168 -168 -168 -182 -166 -182 -166 -182 -161			stall: Elect: P 01 - Main Elect (_301 - Main E BM_IV301 - M BM_IV301 - M BM_IV301 - M	ull Negative Feeder C t Rm: Terminations lect Rm: Install - Terr ain Elect Rm: Energia ain Elect Rm: Energia ain Elect Rm: Energia
ct Switch	63 213 68 30 1687 1581 15 1 1 491 179 19 167 144 154 33 11 155 55 55 55 55 55 55	03-Sep-19 25-Feb-19 A 31-May-19 A 24-Jan-20 24-Feb-14 A 27-Aug-18 A 25-Apr-16 A 12-Dec-17 A 12-Dec-17 A 11-Feb-19 A 04-Mar-19 A 04-Mar-19 A 26-Aug-19 11-Mar-19 A 08-Oct-19 08-Oct-19 08-Oct-19 15-Oct-19 15-Oct-19	03-Dec-19 17-Jan-20 19-Dec-19 05-Mar-20 29-Jun-20 16-Sep-19 16-Oct-19 07-Nov-19 08-Nov-19 08-Nov-19 08-Nov-19 28-Oct-19 18-Oct-19 28-Aug-19 13-Oct-19 17-Sep-19 14-Oct-19 14-Oct-19 21-Oct-19 23-Oct-19	-202 -171 201 -215 63 -4 -96 -142 -149 -178 -175 -166 -163 -163 -168 -168 -182 -166 -182 -166 -182 -161			stall: Elect: P 01 - Main Elect (_301 - Main E BM_IV301 - M BM_IV301 - M BM_IV301 - M	ull Negative Feeder C t Rm: Terminations lect Rm: Install - Terr ain Elect Rm: Energia ain Elect Rm: Energia ain Elect Rm: Energia
ct Switch	213 68 30 1687 1581 15 15 1 491 179 19 167 144 154 3 1 1 5 5 5 5 5 5 5 5 5 5 5 5 5 5 5 5 5	25-Feb-19 A 31-May-19 A 24-Jan-20 24-Feb-14 A 27-Aug-18 A 25-Apr-16 A 12-Dec-17 A 12-Dec-17 A 11-Feb-19 A 04-Mar-19 A 14-Mar-19 A 26-Aug-19 11-Mar-19 A 08-Oct-19 08-Oct-19 08-Oct-19 15-Oct-19 15-Oct-19	17-Jan-20 19-Dec-19 05-Mar-20 30-Jun-20 29-Jun-20 16-Sep-19 16-Oct-19 07-Nov-19 08-Nov-19 08-Nov-19 08-Nov-19 08-Nov-19 28-Oct-19 18-Oct-19 28-Aug-19 03-Sep-19 14-Oct-19 14-Oct-19 14-Oct-19 14-Oct-19 21-Oct-19 23-Oct-19	-171 201 -215 63 64 -96 -142 -149 -178 -175 -166 -163 -168 -168 -168 -168 -168 -168 -168 -168 -168 -168 -168 -168 -168 -168 -168 -168 -168 -168 -168 -168 -168 -168 -168 -168 -168 -168 -168 -168 -168 -168 -168 -168 -168 -168 -168 -168 -168 -168 -168 -168 -168 -168 -168 -168 -168 -168 -168 -168 -168 -168 -168 -168 -168 -168 -168 -168 -168 -168 -168 -168 -168 -168 -168 -168 -168 -168 -168 -168 -168 -168 -168 -168 -168 -168 -168 -168 -168 -168 -168 -168 -168 -168 -168 -168 -168 -168 -168 -168 -168 -168 -168 -168 -168 -168 -168 -168 -168 -168 -168 -168 -168 -168 -168 -168 -168 -168 -168 -168 -168 -168 -168			stall: Elect: P 01 - Main Elect (_301 - Main E BM_IV301 - M BM_IV301 - M BM_IV301 - M	ull Negative Feeder C t Rm: Terminations lect Rm: Install - Terr ain Elect Rm: Energia ain Elect Rm: Energia ain Elect Rm: Energia
ct Switch	68 30 1687 1581 15 1 491 179 19 167 144 154 3 1 1 5 5 5 5 5 5 5 5 5 5 5 5 5 5 5 5 5	31-May-19 A         24-Jan-20         24-Feb-14 A         10-Jul-14 A         27-Aug-18 A         25-Apr-16 A         12-Dec-17 A         11-Feb-19 A         04-Mar-19 A         26-Aug-19         11-Mar-19 A         26-Aug-19         17-May-19 A         08-Oct-19         08-Oct-19         15-Oct-19         17-May-19 A	19-Dec-19         05-Mar-20         30-Jun-20         29-Jun-20         16-Sep-19         16-Oct-19         07-Nov-19         08-Nov-19         08-Nov-19         28-Oct-19         18-Oct-19         30-Oct-19         28-Aug-19         03-Sep-19         14-Oct-19         14-Oct-19         14-Oct-19         21-Oct-19         23-Oct-19	201 -215 63 64 -96 -142 -149 -178 -175 -166 -163 -168 -168 -168 -182 -166 -182 -166			stall: Elect: P 01 - Main Elect (_301 - Main E BM_IV301 - M BM_IV301 - M BM_IV301 - M	ull Negative Feeder C t Rm: Terminations lect Rm: Install - Terr ain Elect Rm: Energia ain Elect Rm: Energia ain Elect Rm: Energia
ct Switch	30 1687 1581 15 1 491 179 19 167 144 154 3 1 1 1 5 5 5 5 5 5 5 5 5 5 5 5 5 5 5 5	24-Jan-20 24-Feb-14 A 10-Jul-14 A 27-Aug-18 A 25-Apr-16 A 12-Dec-17 A 11-Feb-19 A 15-Oct-19 11-Feb-19 A 04-Mar-19 A 26-Aug-19 11-Mar-19 A 26-Aug-19 11-Mar-19 A 08-Oct-19 08-Oct-19 08-Oct-19 15-Oct-19	05-Mar-20 30-Jun-20 29-Jun-20 16-Sep-19 16-Oct-19 07-Nov-19 08-Nov-19 08-Nov-19 28-Oct-19 18-Oct-19 28-Aug-19 03-Sep-19 17-Sep-19 14-Oct-19 14-Oct-19 21-Oct-19 23-Oct-19	-215 63 64 -96 -142 -149 -178 -175 -166 -163 -168 -147 -158 -168 -147 -158 -168 -182 -166 -182 -161		■ I YBM_UP_In I YBM_IV_3( I YBM_IV_3( I YBM_IV I YBM_IV I YI I YI I YI I YI I YI I YI I YI	stall:         Elect:         P           01 - Main Elect	t Rm: Terminations lect Rm: Install - Terr ain Elect Rm: Energiz ain Elect Rm: Energiz ain Elect Rm: Energiz
ct Switch	1687 1581 15 1 1 491 179 19 167 144 154 3 1 1 1 5 5 5 5 5 5 5 5 5 5 5 5 5 5 5 5	24-Feb-14A 10-Jul-14A 27-Aug-18A 25-Apr-16A 12-Dec-17A 11-Feb-19A 15-Oct-19 11-Feb-19A 04-Mar-19A 26-Aug-19 11-Mar-19A 26-Aug-19 11-Mar-19A 08-Oct-19 08-Oct-19 08-Oct-19 15-Oct-19 17-Oct-19	30-Jun-20         29-Jun-20         16-Sep-19         16-Oct-19         07-Nov-19         08-Nov-19         08-Nov-19         28-Oct-19         18-Oct-19         30-Oct-19         28-Aug-19         03-Sep-19         17-Sep-19         14-Oct-19         14-Oct-19         21-Oct-19         23-Oct-19	63         -64         -96         -142         -149         -178         -175         -166         -163         -168         -142         -158         -168         -182         -166         -182         -166         -182         -161		■ I YBM_UP_In I YBM_IV_3( I YBM_IV_3( I YBM_IV I YBM_IV I YI I YI I YI I YI I YI I YI I YI	stall:         Elect:         P           01 - Main Elect	t Rm: Terminations lect Rm: Install - Terr ain Elect Rm: Energiz ain Elect Rm: Energiz ain Elect Rm: Energiz
ct Switch	1581           15           1           491           179           19           167           144           154           3           1           5           5           5           5           5           5           5           5           5           5           5           5           5           5           5           5           5           5           5           5           5           5           5           5           5           5           5           5           5           5           5           5           5           5           5           5           5           5           5           5	10-Jul-14 A           27-Aug-18 A           25-Apr-16 A           12-Dec-17 A           11-Feb-19 A           15-Oct-19           11-Feb-19 A           04-Mar-19 A           04-Mar-19 A           11-Mar-19 A           26-Aug-19           11-Mar-19 A           08-Oct-19           08-Oct-19           15-Oct-19           15-Oct-19	29-Jun-20           16-Sep-19           16-Oct-19           07-Nov-19           08-Nov-19           08-Nov-19           28-Oct-19           28-Oct-19           18-Oct-19           28-Aug-19           03-Sep-19           17-Sep-19           14-Oct-19           14-Oct-19           21-Oct-19           23-Oct-19	64         -96         -142         -149         -178         -175         -166         -163         -168         -147         -158         -168         -142         -166         -161		■ I YBM_UP_In I YBM_IV_3( I YBM_IV_3( I YBM_IV I YBM_IV I YI I YI I YI I YI I YI I YI I YI	stall:         Elect:         P           01 - Main Elect	t Rm: Terminations lect Rm: Install - Terr ain Elect Rm: Energiz ain Elect Rm: Energiz ain Elect Rm: Energiz
ct Switch	15 1 491 179 19 167 144 154 3 1 1 5 5 5 5 5 5 5 5 5 5 5 5 5 5 5	27-Aug-18 A 25-Apr-16 A 12-Dec-17 A 11-Feb-19 A 15-Oct-19 11-Feb-19 A 04-Mar-19 A 26-Aug-19 11-Mar-19 A 17-May-19 A 08-Oct-19 08-Oct-19 08-Oct-19 15-Oct-19 17-Oct-19	16-Sep-19         16-Oct-19         07-Nov-19         08-Nov-19         08-Nov-19         28-Oct-19         18-Oct-19         28-Aug-19         03-Sep-19         17-Sep-19         14-Oct-19         14-Oct-19         14-Oct-19         21-Oct-19         23-Oct-19	-96 -142 -149 -178 -175 -166 -163 -168 -147 -158 -168 -182 -166 -182 -166 -182 -161		■ I YBM_UP_In I YBM_IV_3( I YBM_IV_3( I YBM_IV I YBM_IV I YI I YI I YI I YI I YI I YI I YI	stall:         Elect:         P           01 - Main Elect	t Rm: Terminations lect Rm: Install - Terr ain Elect Rm: Energiz ain Elect Rm: Energiz ain Elect Rm: Energiz
ct Switch	1 491 179 19 167 144 154 3 1 1 1 5 5 5 5 5 5 5 5 5 5 5 5 5 5 5 5	25-Apr-16 A 12-Dec-17 A 11-Feb-19 A 15-Oct-19 11-Feb-19 A 04-Mar-19 A 26-Aug-19 11-Mar-19 A 17-May-19 A 08-Oct-19 08-Oct-19 08-Oct-19 15-Oct-19	16-Oct-19         07-Nov-19         08-Nov-19         08-Nov-19         28-Oct-19         18-Oct-19         30-Oct-19         28-Aug-19         03-Sep-19         17-Sep-19         14-Oct-19         14-Oct-19         21-Oct-19         23-Oct-19	-142 -149 -178 -175 -166 -163 -168 -147 -158 -168 -182 -166 -182 -166 -182 -161		■ I YBM_UP_In I YBM_IV_3( I YBM_IV_3( I YBM_IV I YBM_IV I YI I YI I YI I YI I YI I YI I YI	stall:         Elect:         P           01 - Main Elect	t Rm: Terminations lect Rm: Install - Terr ain Elect Rm: Energiz ain Elect Rm: Energiz ain Elect Rm: Energiz
ct Switch	491 179 19 167 144 154 3 1 1 1 5 5 5 5 5 5 5 5 5 5 5 5 5 5 5 5	12-Dec-17 A 11-Feb-19 A 15-Oct-19 11-Feb-19 A 04-Mar-19 A 26-Aug-19 11-Mar-19 A 17-May-19 A 08-Oct-19 08-Oct-19 08-Oct-19 15-Oct-19 17-Oct-19	07-Nov-19         08-Nov-19         08-Nov-19         28-Oct-19         18-Oct-19         30-Oct-19         28-Aug-19         03-Sep-19         17-Sep-19         14-Oct-19         14-Oct-19         21-Oct-19         23-Oct-19	-149 -178 -175 -166 -163 -168 -147 -158 -168 -182 -166 -182 -166 -182 -161		■ I YBM_UP_In I YBM_IV_3( I YBM_IV_3( I YBM_IV I YBM_IV I YI I YI I YI I YI I YI I YI I YI	stall:         Elect:         P           01 - Main Elect	t Rm: Terminations lect Rm: Install - Terr ain Elect Rm: Energiz ain Elect Rm: Energiz ain Elect Rm: Energiz
ct Switch	179 19 167 144 154 3 3 1 1 1 5 5 5 5 5 5 5 5 5 5 5 5 5 5 5	11-Feb-19 A 15-Oct-19 11-Feb-19 A 04-Mar-19 A 26-Aug-19 11-Mar-19 A 17-May-19 A 08-Oct-19 08-Oct-19 08-Oct-19 15-Oct-19 17-Oct-19	08-Nov-19           08-Nov-19           28-Oct-19           28-Oct-19           30-Oct-19           28-Aug-19           03-Sep-19           17-Sep-19           14-Oct-19           14-Oct-19           21-Oct-19           23-Oct-19	-178 -175 -166 -163 -168 -147 -158 -168 -182 -166 -182 -161		■ I YBM_UP_In I YBM_IV_3( I YBM_IV_3( I YBM_IV I YBM_IV I YI I YI I YI I YI I YI I YI I YI	stall:         Elect:         P           01 - Main Elect	t Rm: Terminations lect Rm: Install - Terr ain Elect Rm: Energiz ain Elect Rm: Energiz ain Elect Rm: Energiz
ct Switch	19 167 144 154 3 1 1 1 5 5 5 5 5 5 5 5 5 5 5 5 5 5	15-Oct-19 11-Feb-19 A 04-Mar-19 A 26-Aug-19 11-Mar-19 A 17-May-19 A 08-Oct-19 08-Oct-19 08-Oct-19 15-Oct-19 17-Oct-19	08-Nov-19           28-Oct-19           18-Oct-19           30-Oct-19           28-Aug-19           03-Sep-19           17-Sep-19           14-Oct-19           14-Oct-19           21-Oct-19           23-Oct-19	-175 -166 -163 -168 -147 -158 -168 -182 -166 -182 -161		YBM_UP_In YBM_IV_3( YBM_IV_3( YBM_IV YI YI YI	01 - Main Elec _301 - Main E BM_IV301 - M BM_IV301 - M BM_IV301 - M	t Rm: Terminations lect Rm: Install - Terr ain Elect Rm: Energiz ain Elect Rm: Energiz ain Elect Rm: Energiz
ct Switch	167 144 154 3 1 1 1 5 5 5 5 5 5 5 5 5 5 5 5 5 5	11-Feb-19 A 04-Mar-19 A 11-Mar-19 A 26-Aug-19 11-Mar-19 A 17-May-19 A 08-Oct-19 08-Oct-19 08-Oct-19 15-Oct-19 17-Oct-19	28-Oct-19           18-Oct-19           30-Oct-19           28-Aug-19           03-Sep-19           17-Sep-19           14-Oct-19           14-Oct-19           21-Oct-19           23-Oct-19	-166 -163 -168 -147 -158 -168 -182 -166 -182 -161		YBM_UP_In YBM_IV_3( YBM_IV_3( YBM_IV YI YI YI	01 - Main Elec _301 - Main E BM_IV301 - M BM_IV301 - M BM_IV301 - M	t Rm: Terminations lect Rm: Install - Terr ain Elect Rm: Energiz ain Elect Rm: Energiz ain Elect Rm: Energiz
ct Switch	154 3 1 1 5 5 5 5 5 5 5 5 5 5 5	11-Mar-19 A 26-Aug-19 11-Mar-19 A 17-May-19 A 08-Oct-19 08-Oct-19 08-Oct-19 15-Oct-19 17-Oct-19	30-Oct-19           28-Aug-19           03-Sep-19           17-Sep-19           14-Oct-19           14-Oct-19           14-Oct-19           21-Oct-19           23-Oct-19	-163 -168 -147 -158 -168 -182 -166 -182 -161		YBM_UP_In YBM_IV_3( YBM_IV_3( YBM_IV YI YI YI	01 - Main Elec _301 - Main E BM_IV301 - M BM_IV301 - M BM_IV301 - M	t Rm: Terminations lect Rm: Install - Terr ain Elect Rm: Energiz ain Elect Rm: Energiz ain Elect Rm: Energiz
ct Switch	3 1 5 5 5 5 5 5 5 5 5 5	26-Aug-19 11-Mar-19 A 17-May-19 A 08-Oct-19 08-Oct-19 08-Oct-19 15-Oct-19 17-Oct-19	28-Aug-19 03-Sep-19 17-Sep-19 14-Oct-19 14-Oct-19 14-Oct-19 21-Oct-19 23-Oct-19	-147 -158 -168 -182 -166 -182 -161		YBM_UP_In   <sub>YBM_IV_3(</sub>   ¥BM_IV   ₩BM_IV   ₩   ¥I   ¶   YI	01 - Main Elec _301 - Main E BM_IV301 - M BM_IV301 - M BM_IV301 - M	t Rm: Terminations lect Rm: Install - Terr ain Elect Rm: Energiz ain Elect Rm: Energiz ain Elect Rm: Energiz
ct Switch	1 1 5 5 5 5 5 5 5 5 5	11-Mar-19 A 17-May-19 A 08-Oct-19 08-Oct-19 08-Oct-19 15-Oct-19 17-Oct-19	03-Sep-19 17-Sep-19 14-Oct-19 14-Oct-19 14-Oct-19 21-Oct-19 23-Oct-19	-158 -168 -182 -166 -182 -161		I YBM_IV_3( I YBM_IV ■ YI ■ YI ■ YI	01 - Main Elec _301 - Main E BM_IV301 - M BM_IV301 - M BM_IV301 - M	t Rm: Terminations lect Rm: Install - Terr ain Elect Rm: Energiz ain Elect Rm: Energiz ain Elect Rm: Energiz
	1 5 5 5 5 5 5 5 5	17-May-19 A 08-Oct-19 08-Oct-19 08-Oct-19 15-Oct-19 17-Oct-19	17-Sep-19 14-Oct-19 14-Oct-19 14-Oct-19 21-Oct-19 23-Oct-19	-168 -182 -166 -182 -161		I YBM_IV P YI P YI	′_301 - Main E BM_IV301 - M BM_IV301 - M BM_IV301 - M	lect Rm: Install - Terr ain Elect Rm: Energiz ain Elect Rm: Energiz ain Elect Rm: Energiz
isconnect Switch	5 5 5 5 5 5 5	08-Oct-19 08-Oct-19 08-Oct-19 15-Oct-19 17-Oct-19	14-Oct-19 14-Oct-19 14-Oct-19 21-Oct-19 23-Oct-19	-182 -166 -182 -161		P YI	BM_IV301 - M BM_IV301 - M BM_IV301 - M	ain Elect Rm: Energiz ain Elect Rm: Energiz ain Elect Rm: Energiz
	5 5 5 5 5	08-Oct-19 08-Oct-19 15-Oct-19 17-Oct-19	14-Oct-19 14-Oct-19 21-Oct-19 23-Oct-19	-166 -182 -161		I YI	BM_IV301 - M BM_IV301 - M	ain Elect Rm: Energiz ain Elect Rm: Energiz
	5 5 5 5	08-Oct-19 15-Oct-19 17-Oct-19	14-Oct-19 21-Oct-19 23-Oct-19	-182 -161		e yi	BM_IV301 - M	ain Elect Rm: Energiz
	5 5 5	15-Oct-19 17-Oct-19	21-Oct-19 23-Oct-19	-161		·		-
	5 5	17-Oct-19	23-Oct-19			· · ·		
	5			-181	1		YBM_IV 301 -	Main Electrical Rm: E
		24 Oct 10					YBM_IV 302 -	Traction Power Rm:
	112		30-Oct-19	-181			YBM_IV 302	- Traction Power Rn
		28-May-19 A		-163	; 🗖			
		10-Jan-18 A		-181				
		10-Jan-18 A		-181				
		10-Jan-18 A	-	-140		Install Elevat		
		27-Aug-19	11-Sep-19	-143				calator #1,2 from Pla
		20-Aug-18 A	· ·	-156		<u> </u>		alator #3,4 from Conc
		26-Aug-19	07-Oct-19	-170			tall Elevators #	
		24-Sep-19	08-Oct-19	-156				ate Escalator #3,4 fro
		15-Oct-19	21-Oct-19	-161				Escalator #3,4 from
		15-Oct-19	28-Oct-19	-166				st Escalator #1,2 from
		13-Nov-19	19-Nov-19	-181			= '	& Test Elevators #1,
		13-Nov-19	19-Nov-19	-181			Startup	& Test Elevators #3,
		09-Dec-19	03-Feb-20	-192				
								5
			ļ					
					;			
		•	· ·			3		
augro - 1.950   F				-180				On all iffe 0 Maine Durat
•							-	
			-	-163				
a Town 2 422 I E								
		-	-		-			-
- 1,3JU LF		-	-					
	3					SIS_INStall	Ground Hydra	nis 4in/Brannan Stati
n	quare - 1,950 LF to Union Square - 1,9 na Town 2,422 LF e - 1,950 LF	1560         1669         15         241         385         quare - 1,950 LF         10         to Union Square - 1,9         7         33         na Town 2,422 LF         10         > - 1,950 LF         10	1560       10-Jul-14 A         1669       09-Jan-14 A         15       27-Aug-18 A         241       10-Aug-18 A         242       241         385       22-Jan-18 A         quare - 1,950 LF       10         13-Mar-18 A         to Union Square - 1,9       7         25-Aug-19 A         a       27-May-19 A         a       27-May-19 A         ba Town 2,422 LF       10         07-May-19 A       3         a - 1,950 LF       7         02-Aug-18 A       3         SFMT/       3	1560       10-Jul-14 A       29-Jun-20         1669       09-Jan-14 A       29-Jun-20         15       27-Aug-18 A       11-Sep-19         241       10-Aug-18 A       03-Sep-19         385       22-Jan-18 A       26-Dec-19         quare - 1,950 LF       10       13-Mar-18 A       30-Jul-19 A         to Union Square - 1,9       7       25-Aug-19 A       26-Aug-19 A         a Town 2,422 LF       10       07-May-19 A       26-Aug-19         a - 1,950 LF       02-Aug-18 A       27-Aug-19 A       26-Aug-19         b - 1,950 LF       10       07-May-19 A       26-Aug-19         a - 1,950 LF       10       SFMTA Central Subb       28-Aug-19	1560       10-Jul-14 A       29-Jun-20       64         1669       09-Jan-14 A       29-Jun-20       64         15       27-Aug-18 A       11-Sep-19       -93         241       10-Aug-18 A       03-Sep-19       -132         385       22-Jan-18 A       26-Dec-19       -180         quare - 1,950 LF       10       13-Mar-18 A       30-Jul-19 A         to Union Square - 1,9       7       25-Aug-19 A       25-Aug-19 A         a Town 2,422 LF       10       07-May-19 A       26-Aug-19       -163         a Town 2,422 LF       7       02-Aug-18 A       27-Aug-19       -161	1560       10-Jul-14A       29-Jun-20       64         1669       09-Jan-14A       29-Jun-20       64         15       27-Aug-18A       11-Sep-19       -93         241       10-Aug-18A       03-Sep-19       -132         385       22-Jan-18A       26-Dec-19       -180         quare - 1,950 LF       10       13-Mar-18A       30-Jul-19A         to Union Square - 1,9       7       25-Aug-19A       26-Aug-19         3       27-May-19A       26-Aug-19       -163         ana Town 2,422 LF       10       07-May-19A       26-Aug-19         a - 1,950 LF       10       22-Jan-18A       28-Aug-19         a 3       27-May-19A       26-Aug-19       -163         a - 1,950 LF       10       07-May-19A       26-Aug-19         a 3       27-Jan-18A       27-Aug-19       -163         a - 1,950 LF       10       07-May-19A       26-Aug-19       -159         a - 1,950 LF       10       02-Aug-18A       27-Aug-19       -161         a - 1,950 LF       7       02-Aug-18A       28-Aug-19       -99         a - 1,950 LF       7       02-Aug-18A       28-Aug-19       -99         b - 1,950 L	1560       10-Jul-14A       29-Jun-20       64         1669       09-Jan-14A       29-Jun-20       64         15       27-Aug-18A       11-Sep-19       -93         241       10-Aug-18A       03-Sep-19       -132         385       22-Jan-18A       26-Dec-19       -180         quare - 1,950 LF       10       13-Mar-18A       30-Jul-19A         to Union Square - 1,9       7       25-Aug-19A       26-Aug-19         3       27-May-19A       26-Aug-19       -163         STS_Install       STS_Install       STS_Install         a1 Town 2,422 LF       10       07-May-19A       26-Aug-19         a - 1,950 LF       10       27-Aug-18A       27-Aug-19         a1 Town 2,422 LF       10       07-May-19A       26-Aug-19         a - 1,950 LF       10       07-May-19A       26-Aug-19         a - 1,950 LF       10       07-May-19A       26-Aug-19       -159         a - 1,950 LF       10       07-May-19A       26-Aug-19       -161       STS_Install         b - 1,950 LF       7       02-Aug-18A       27-Aug-19       -161       STS_Install         a - 22-Jan-18A       28-Aug-19       -99       STS_Install <td>1560       10-Jul-14A       29-Jun-20       64         1669       09-Jan-14A       29-Jun-20       64         15       27-Aug-18A       11-Sep-19       -93         241       10-Aug-18A       03-Sep-19       -132         385       22-Jan-18A       26-Dec-19       -180         quare - 1,950 LF       10       13-Mar-18A       30-Jul-19A         to Union Square - 1,9       7       25-Aug-19A       25-Aug-19A         3       27-May-19A       26-Aug-19       -163         STS_Install NB Tunnel Wa       STS_Install NB Tunnel Wa         a1 Town 2,422 LF       10       07-May-19A       26-Aug-19         a - 1,950 LF       10       22-Jan-18A       26-Aug-19         a2 T-May-19A       26-Aug-19       -163       STS_Install NB Tunnel Wa         a1 Town 2,422 LF       10       07-May-19A       26-Aug-19       -159         a - 1,950 LF       7       02-Aug-18A       27-Aug-19       -161       STS_Install SB Tunnel Wa         a2 - 1,950 LF       7       02-Aug-18A       27-Aug-19       -161       STS_Install Ground Hydra         a2 - 1,950 LF       7       02-Aug-18A       27-Aug-19       -161       STS_Install Ground Hydra      <t< td=""></t<></td>	1560       10-Jul-14A       29-Jun-20       64         1669       09-Jan-14A       29-Jun-20       64         15       27-Aug-18A       11-Sep-19       -93         241       10-Aug-18A       03-Sep-19       -132         385       22-Jan-18A       26-Dec-19       -180         quare - 1,950 LF       10       13-Mar-18A       30-Jul-19A         to Union Square - 1,9       7       25-Aug-19A       25-Aug-19A         3       27-May-19A       26-Aug-19       -163         STS_Install NB Tunnel Wa       STS_Install NB Tunnel Wa         a1 Town 2,422 LF       10       07-May-19A       26-Aug-19         a - 1,950 LF       10       22-Jan-18A       26-Aug-19         a2 T-May-19A       26-Aug-19       -163       STS_Install NB Tunnel Wa         a1 Town 2,422 LF       10       07-May-19A       26-Aug-19       -159         a - 1,950 LF       7       02-Aug-18A       27-Aug-19       -161       STS_Install SB Tunnel Wa         a2 - 1,950 LF       7       02-Aug-18A       27-Aug-19       -161       STS_Install Ground Hydra         a2 - 1,950 LF       7       02-Aug-18A       27-Aug-19       -161       STS_Install Ground Hydra <t< td=""></t<>

			Page 4 of 6
20	20		2021
2	Q3	Q4	Q1
		1	
		1 1 1	
0			
		1 1 1	
		-     	
		1 1 1	
		L	
il & Protect	(Traction Power)	1 1	
ner T-3 & D	Disconnect Switch		
Transform	her T-10 & Disconned	t Switch	
ubstation \$	SG1 & SG2		
ation DS1 8	DS2		
vitchgear			
Panelboar		·     	
	Equipment	, , , ,	
e DC TPS	S Equipment		
Concourse		 	
SurfaceLe			
Ounacele			
ourse to Si	rface Level		
se to Surfa			
	urse Level		
		L     	
	quare - 1,950 LF		
	Moscone to Union So	uare - 1,950 LF	
Portal		. –	
	to China Town 2,422		
ie to Union	Square - 1,950 LF	, , , ,	
		1	
	nue Serive Date 26-D Date: 26-Aug-19	ec-18	_

' ID	Activity Name	Original Start	Finish	Total	2019				2020		202
		Duration		Float	Q3	Q4	Q1	Q2	Q3	Q4	Q
STS.21.12.350	STS_Install SB Tunnel Walkway Deluge Piping - Chinatown Station to North Limit	3 26-Aug-19	28-Aug-19	-143	-l	STS_Install_SB Tunnel W					
STS.05.52.180	STS Install Handrails - Chinatown Station / Tunnel Interface	3 26-Aug-19		-137		STS Install Handrails - Ch		4			
STS.05.52.190	STS Install Handrails - Chinatown Crossover / Tunnel Interface	3 26-Aug-19		-137		STS Install Handrails - C					
STS.21.12.400	STS_Install NB Tunnel Walkway Deluge Piping - Chinatown Station to North Limit	3 26-Aug-19	-	-143	· · ·	STS_Install NB Tunnel W					
STS.05.52.0130	STS_Install NB Tunnel Walkway Handrails - Chinatown Station to North Limit	3 26-Aug-19		-137	! <mark>E</mark>	STS_Install NB Tunnel W					
STS.05.52.0170	STS Install SB Tunnel Walkway Handrails - Chinatown Station to North Limit	3 26-Aug-19		-137	-i <mark>-</mark>	STS_Install SB Tunnel W		i.	i		
STS.07.80.0220	STS_Install NB Tunnel Walkway ARS Fire Blanket - Tunnel Portal	3 26-Aug-19		-163	- : <b>E</b>	STS_Install NB Tunnel W					
STS.05.52.0135	STS Install NB Tunnel Walkway Handrails - Tunnel Portal NB	5 26-Aug-19	-	-139	- <u>-</u>	7	,	i	al		
STS.21.12.320				-159		STS_Install NB Tunnel W					
	STS_Install SB Tunnel Walkway Deluge Piping - Union Square to China Town 2,422 LF	8 30-Jul-19 A	· ·			STS_Install SB Tunnel V		•••••			
STS.07.80.0260	STS_Install SB Tunnel Walkway ARS Fire Blanket - Chinatown Station to North Limit	3 29-Aug-19	· ·	-143		STS_Install SB Tunnel V		1			
STS.07.80.0210	STS_Install NB Tunnel Walkway ARS Fire Blanket - Chinatown Station to North Limit	3 29-Aug-19		-143		STS_Install NB Tunnel V		1			
STS.22.16.540	STS_Install NB Tunnel Walkway ARS Fire Blanket Metal Cover - Tunnel Portal	3 29-Aug-19		-148		STS_Install NB Tunnel V		1	i i i i i i i i i i i i i i i i i i i		
STS.05.52.0120	STS_Install NB Tunnel Walkway Handrails - Portal to Moscone 1,300 LF	7 26-Aug-19		-141	- <b>E</b>	STS_Install NB Tunnel V	, ,	1			
STS.07.80.0200	STS_Install NB Tunnel Walkway ARS Fire Blanket - Portal to Moscone 1,300 LF	5 29-Aug-19		-150		ST\$_Install NB Tunnel	Valkway ARS Fire	Blanket - Portal to N	Noscone 1,300 LF		
STS.07.80.0240	STS_Install SB Tunnel Walkway ARS Fire Blanket - Moscone to Union Square - 1,950 LF	7 27-Aug-19	•	-161		STS_Install SB Tunnel \	Valkway ARS Fire	Blanket - Moscone t	o Union Square - 1,9	50 LF	
STS.05.52.0150	STS_Install SB Tunnel Walkway Handrails - Moscone to Union Square - 1,950 LF	10 26-Aug-19	09-Sep-19	-144	·	STS_Install SB Tunnel	Walkway Handrai	Is + Moscone to Unio	n <b>Şquare - 1,950 LF</b>		
STS.05.52.0100	STS_Install NB Tunnel Walkway Handrails - Union Square to China Town 2,422 LF	12 26-Aug-19	11-Sep-19	-146		STS_Install NB Tunne	Walkway Handra	ils - Union Square to	China Town 2,422 LF	-	
STS.05.52.0140	STS_Install SB Tunnel Walkway Handrails - Union Square to China Town 2,422 LF	12 27-Aug-19	12-Sep-19	-147		STS_Install SB Tunne	Walkway Handra	ils - Union Square to	China Town 2,422 LF	-	
STS.22.16.550	STS_Install NB Tunnel Walkway ARS Fire Blanket Metal Cover - Portal to Moscone 1,300	LF 5 06-Sep-19	13-Sep-19	-150		STS_Install NB Tunne	l Walkway ARS Fi	re Blanket Metal Cov	er - Portal to Moscor	ne 1,300 LF	
STS.07.80.0230	STS_Install SB Tunnel Walkway ARS Fire Blanket - Union Square to China Town 2,422 LF	8 03-Sep-19	13-Sep-19	-159		STS_Install SB Tunne	Walkway ARS Fi	re Blanket - Union Sq	uare to China Town 2	2,422 LF	,
STS.05.53.530	STS_Install NB Tunnel Drain Metal Grating - Moscone to Union Square - 1,950 LF	7 18-Mar-19	A 17-Sep-19	-168			el Drain Metal Gra	ting - Moscone to Un	ion Square - 1,950 Ll	=	
STS.05.52.260	STS_Install "In-Between" Car Barrier - 4th/Brannan Station	10 04-Sep-19	17-Sep-19	-112		STS_Install "In-Betwo	en" Car Barrier	4th/Brannan Station	•		
STS.21.12.360	STS_Install SB Tunnel Walkway Deluge Piping - Tunnel Portal	3 26-Apr-18	A 18-Sep-19	-182		STS_Install_SB_Tunn		1	tal		
STS.05.52.200	STS_Install Handrails - Union Square Station / Tunnel Interface	3 17-Sep-19		-152		STS_Install Handrail	, ,				
STS.05.52.210	STS_Install Handrails - Moscone Station / Tunnel Interface	3 17-Sep-19		-152		STS_Install Handrail					
STS.05.53.600	STS_Install SB Tunnel Drain Metal Grating - Chinatown Station to North Limit	3 18-Sep-19		-165		STS_Install SB Tunr					
STS.07.80.0270	STS_Install SB Tunnel Walkway ARS Fire Blanket - Tunnel Portal	3 18-Sep-19	· ·	-182		STS_Install SB Tun					
STS.05.52.0180	STS_Install SB Tunnel Walkway Handrails - Tunnel Portal SB	5 18-Sep-19		-162				i i	i i i		
		· ·		-159		STS_Install SB Tun					
STS.07.80.0190	STS_Install NB Tunnel Walkway ARS Fire Blanket - Moscone to Union Square - 1,950 LF	7 17-Sep-19	•			STS_Install NB Tur					
STS.07.80.0250	STS_Install SB Tunnel Walkway ARS Fire Blanket - Portal to Moscone 1,300 LF	5 23-Sep-19		-182			-	S Fire Blanket - Porta		i	
STS.22.16.560	STS_Install NB Tunnel Walkway ARS Fire Blanket Metal Cover - Chinatown Station to Nor	· · ·		-159				S Fire Blanket Metal (			
STS.05.52.0110	STS_Install NB Tunnel Walkway Handrails - Moscone to Union Square - 1,950 LF	10 17-Sep-19	· ·	-159		STS_Install NB Tu				) ĻF	
STS.05.50.530	STS_Install Sump Pumps Cover & Ladder - Passage #5	3 17-Jul-18 A		-161	;	STS_Install Sump	Pumps Cover & L	adder - Passage #5			
STS.21.12.370	STS_Install NB Tunnel Walkway Deluge Piping - Union Square to China Town 2,422 LF	8 26-Apr-19 A		-169		STS_Install NB T	innel Walkway De	luge Piping - Union S	quare to China Town	2,422 LF	
STS.05.52.0160	STS_Install SB Tunnel Walkway Handrails - Portal to Moscone 1,300 LF	7 25-Sep-19		-162		STS_Install SB T	innel Walkway Ha	indrails - Portal to Mo	oscone 1,300 LF		
STS.22.16.590	STS_Install SB Tunnel Walkway ARS Fire Blanket Metal Cover - Tunnel Portal	3 03-Oct-19	07-Oct-19	-187		STS_Install SB1	unnel WalkwayAl	RS Fire Blanket Meta	Cover - Tunnel Por	tal	
STS.22.16.600	STS_Install SB Tunnel Walkway ARS Fire Blanket Metal Cover - Portal to Moscone 1,300	LF 5 08-Oct-19	14-Oct-19	-187		STS_Install SB	Tunnel Walkway	ARS Fire Blanket Me	tal Cover - Portal to I	Noscone 1,300 LF	
STS.07.80.0180	STS_Install NB Tunnel Walkway ARS Fire Blanket - Union Square to China Town 2,422 LF	8 03-Oct-19	14-Oct-19	-169		📕 STS_Install NE	Tunnel Walkway	ARS Fire Blanket - U	niọn Square to China	Town 2,422 LF	
STS.22.16.580	STS_Install SB Tunnel Walkway ARS Fire Blanket Metal Cover - Moscone to Union Square	e - 1,9 7 15-Oct-19	23-Oct-19	-187		STS_Install S	B Tunnel Walkwa	y ARS Fire Blanket M	letal Cover - Moscon	e to Union Square - 1	,950 LF
STS.22.14.520	STS_Install Sump Pumps Cross Passage #5	3 24-Oct-19	28-Oct-19	-179		STS_Install	Sump Pumps Cro	ss Passage #5			
STS.22.16.570	STS_Install SB Tunnel Walkway ARS Fire Blanket Metal Cover - Union Square to China To	wn 2,4 8 24-Oct-19	04-Nov-19	-187		STS_Insta	SB Tunnel Walk	way ARS Fire Blanke	t Metal Cover - Union	Square to China Tov	wn 2,422 LF
STS.22.16.610	STS_Install SB Tunnel Walkway ARS Fire Blanket Metal Cover - Chinatown Station to Nor	h Limi 3 05-Nov-19	07-Nov-19	-187				-		atown Station to Nortl	
STS.09.30.230	STS_Install Accent Tiles - 4th/Brannan Station	10 12-Nov-19	25-Nov-19	-180		· · ·		s - 4th/Brannan Stati	1		
STS.05.52.220	STS_Install Handrails & Gates - 4th/Brannan Station	10 18-Nov-19		-164				& Gates - 4th/Brann			
STS.09.30.250	STS_Install Directional Tiles - 4th/Brannan Station	10 26-Nov-19		-180		· · · · · · · · · · · · · · · · · · ·		nal Tiles - 4th/Brann			
STS.09.62.240	STS_Install Tactile Warning Strip - 4th/Brannan Station	10 12-Dec-19		-180			_	ile Warning Strip - 4t			
Structural Steel		15 03-Sep-18		-166	;						
Electrical		71 12-Aug-19	Ũ	-171							
Upper Mezz Level		31 28-Oct-19		-181							
Lower Mezz Level		20 14-Oct-19		-150		·····ā····ā					
		20 11 00010			<u>!</u>	1		<u>!</u>	1		<u> </u>
,			TA Central Sub					_	-		-
		۷ ۵ One Month Back	laster Project S	Schedule					enue Serive Date 26- ta Date: 26-Aug-19	Dec-18	

SFMTA Central Subway Project	
Master Project Schedule	Required Re
One Month Back & Remaining Work - August 2019 Update	D

tivity ID	Activity Name	Origina		Finish	Total		2021
	Duration			Float	<sup>it</sup> Q3 Q4 Q1 Q2 Q3 Q4	Q1	
STS.27.21.130	STS_LM 08 - Communications Rm: Install - SCADA Terminal Block Cabinet	5	14-Oct-19	18-Oct-19	-183	3 STS_LM 08 - Communications Rm: Install - SCADA Terminal Block Cabinet	
STS.27.21.100	STS_LM 08 - Communications Rm: Install - SCADA Cable Tray	5	28-Oct-19	01-Nov-19	-145	5 STS_LM 08 - Communications Rm: Install - SCADA Cable Tray	
STS.27.21.140	STS_LM 08 - Communications Rm: Install - SCADA Grounding System	5	28-Oct-19	01-Nov-19	-188	8 STS_LM 08 - Communications Rm: Install - SCADA Grounding System	
STS.27.21.150	STS_LM 08 - Communications Rm: Install - SCADA PLC Rack	5	28-Oct-19	01-Nov-19	-188	8 STS_LM 08 - Communications Rm: Install - SCADA PLC Rack	
STS.27.21.160	STS_LM 08 - Communications Rm: Install - SCADA Terminations	10	28-Oct-19	08-Nov-19	-188	8 STS_LM Ø8 - Communications Rm: Install - SCADA Terminations	
Intermediate Stru	t Level	38	12-Aug-19 A	01-Nov-19	-186		
Mezzanine Level		7	30-Aug-19	10-Sep-19	-133		
YBM.27.21.0130	YBM_MZ 301 - Aux Elect Rm: Install - SCADA Cabinet	5	30-Aug-19	06-Sep-19	-133	3 YBM_MZ 301 - Aux Elect Rm: Install - SCADA Cabinet	
YBM.27.21.0140	YBM_MZ 301 - Aux Elect Rm: Terminations - SCADA Terminal Cabinet	2	09-Sep-19	10-Sep-19	-133	3 YBM_MZ 301 - Aux Elect Rm: Terminations - SCADA Terminal Cabinet	
Platform Level		7	02-Dec-19	10-Dec-19	-184	4	
CTS.26.24.250	CTS_PL 03 - Aux Elect Rm: Install - SCADA Block Terminal	2	02-Dec-19	03-Dec-19	-184	4 CTS_PL 03 - Aux Elect Rm: Install - SCADA Block Terminal	
CTS.26.24.280	CTS_PL 03 - Aux Elect Rm: Terminations - SCADA Block Terminal	5	04-Dec-19	10-Dec-19	-184	4 CTS_PL 03 - Aux Elect Rm: Terminations - \$CADA Block Terminal	
Electrical - Transpo	ortation	24	26-Aug-19	26-Sep-19	-170		
Trackwork		510	20-Jun-17 A	16-Oct-19	247		
No 13-Disp		1669	09-Jan-14 A	29-Jun-20	64		
Unallocated Cor	atingency	484	26-Aug-19	29-Jul-21	-293		

SFMTA Central Subway Project	
Master Project Schedule	Require
One Month Back & Remaining Work - August 2019 Update	

ired Revenue Serive Date 26-Dec-18 Data Date: 26-Aug-19



Connecting people. Connecting communities.

# Appendix C

# PROJECT SCOPE AND FUNDING OVERVIEW

# **Project Overview**

The Central Subway Project will construct a modern, efficient light-rail line that will improve public transit in San Francisco. This new 1.7-mile extension of Muni's T Third Line will provide direct connections to major retail, sporting and cultural venues while efficiently transporting people to jobs, educational opportunities and other amenities throughout the city.

The Central Subway Project is Phase 2 of the San Francisco Municipal Transportation Agency's (SFMTA) Third Street Light Rail Transit Project. Phase 1 of the project constructed a 5.1-mile light -rail line along the densely populated 3rd Street corridor. It began revenue service in April 2007, restoring light-rail service to a high transit-ridership area of San Francisco for the first time in 50 years.

The Central Subway Project will extend the T Third Line from the 4th Street Caltrain Station to Chinatown, providing a direct, rapid transit link from the Bayshore and Mission Bay areas to So-Ma, Union Square and downtown.

Four new stations will be built along the 1.7-mile project alignment—an above-ground station at 4<sup>th</sup> and Brannan streets and three underground stations at Moscone Center, Union Square and Chinatown.

The Central Subway will run through the burgeoning technology and digital-media hub in SoMa, where dozens of companies have taken up residence along the 4th Street corridor. Increased



### Project Overview - continued

transit options will attract new employers – the Central Subway makes travel more convenient throughout the corridor and improves connections to downtown, local and regional rail and the Muni bus system.

The Central Subway Project will contribute to San Francisco's economic competitiveness and help secure the city's status of a regional, national and global hub. It will provide a pollution-free transit option that will reduce the environmental impact of transportation in the city, save natural resources, reduce traffic congestion and improve public transit for thousands of San Franciscans.

### **Funding Overview**

The Central Subway Project is funded by the federal government, the State of California, the Metropolitan Transportation Commission, the San Francisco County Transportation Authority (SFCTA) and the City and County of San Francisco.

The majority of funding for the Central Subway Project is expected to be provided by the Federal Transit Administration's (FTA) New Starts program, with a total commitment over the life of the project of \$942.2 million. To date, \$41 million in Department of Transportation Congestion Mitigation and Air Quality Improvement Program funds have been committed and expended.

With the addition in the December 2013 MPR of work to relocate the retrieval site for two tunnel boring machines (TBMs), the SFMTA's baseline budget for the Central Subway Project is \$1.588 billion. In total, about half of the Third Street Light Rail Transit Project's funding is from federal sources, with the remaining half from state and local sources. This is in line with the expectations of the FTA for New Starts-financed programs.

The table below summarizes the local, state and federal fund sources for both phases of the T Third Line including with the addition of the retrieval shaft to the Phase 2 totals.

	T Third (Phase 1)	Central Subway (Phase 2 + Retrieval Shaft Relocation)	Total (Phase 1 + Phase 2 + Retrieval Shaft Relocation)	Percentage of Total
Federal	\$123.380	\$983.225	\$1,106.605	49.5%
State	\$160.700	\$471.100	\$631.800	28.2%
Local	\$364.380	\$133.675	\$498.055	22.3%
Total	\$648.460	\$1,588.000	\$2,236.460	100.0%

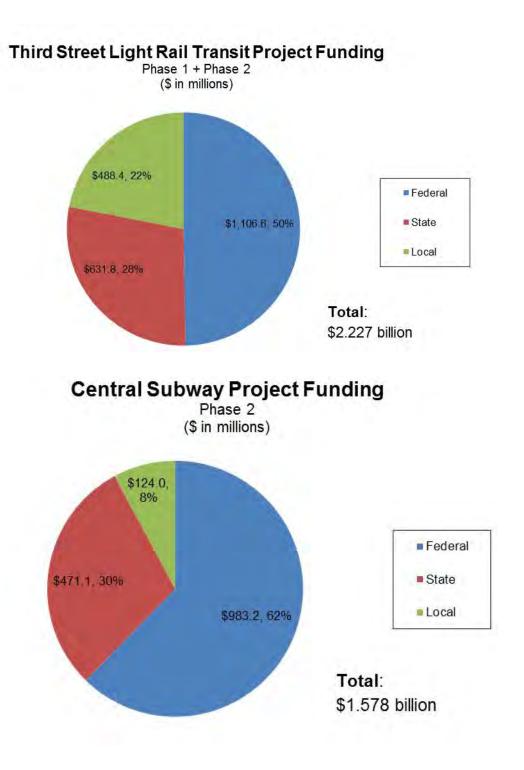
All amounts in millions of dollars

The six charts that follow summarize use of fund sources by phase and with the addition of the retrieval shaft relocation additional budget and funding:

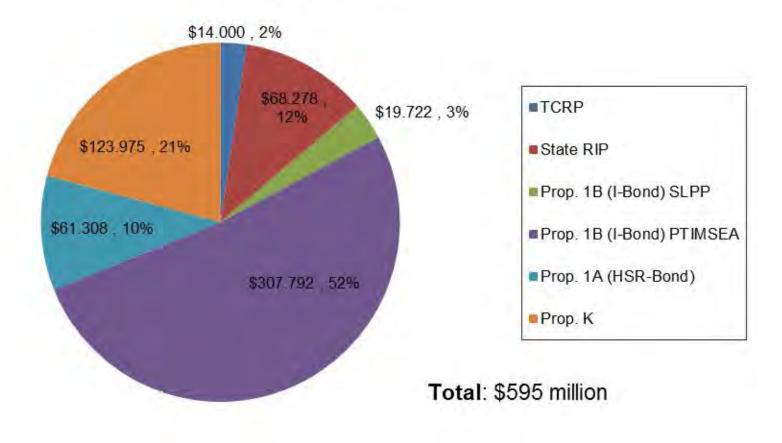
• Phase 1 + Phase 2 of the T Third Line federal, state and local funding percentages previous to the addition of the retrieval shaft relocation budget and funding in December 2013.

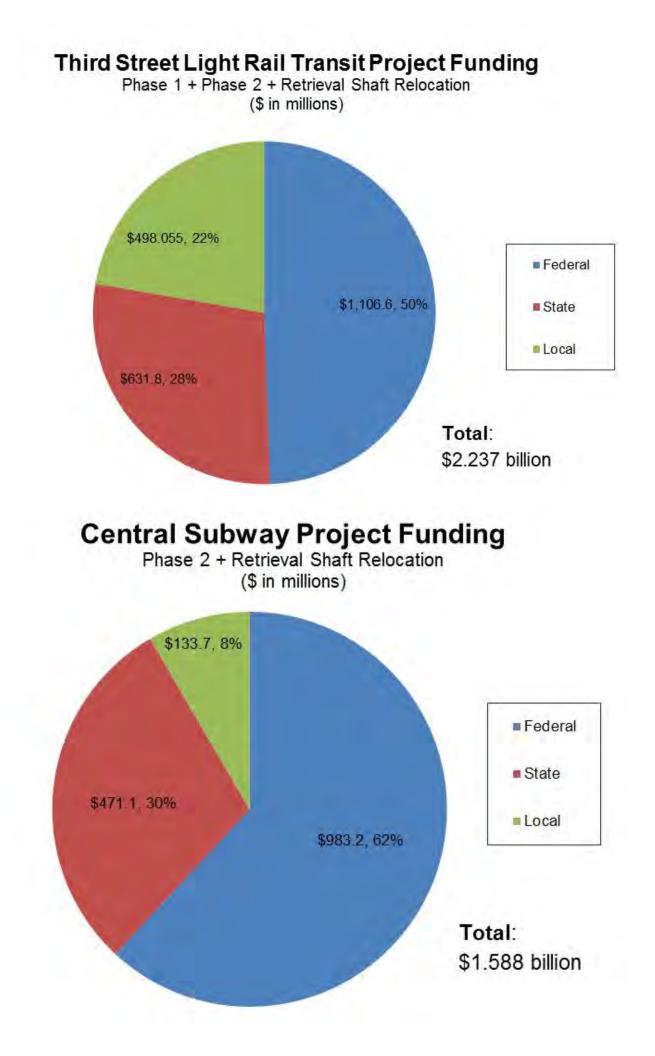
# Funding Overview - continued

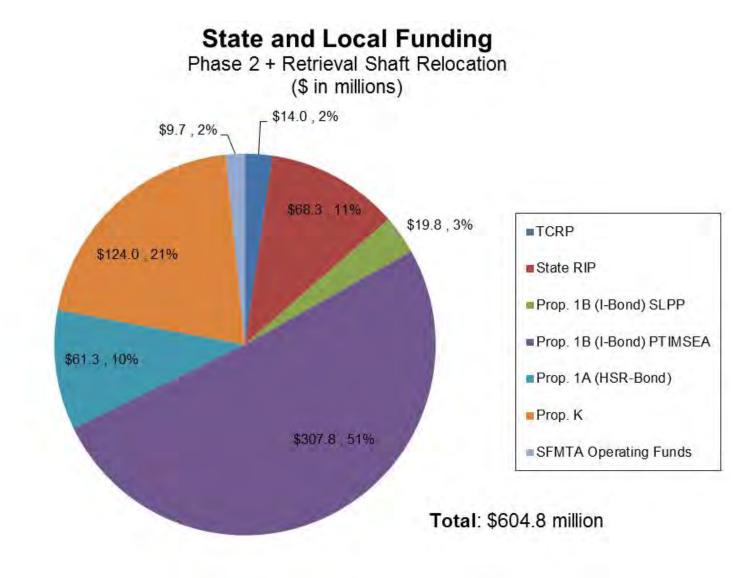
- Phase 2 Central Subway Project only total funding source percentages previous to the addition of the retrieval shaft relocation budget and funding.
- Phase 2 Central Subway Project only detail of the six State and Local funding sources previous to the addition of the retrieval shaft relocation.
- The next three charts that follow are the above three data sets above with the retrieval shaft relocation budget and funding added to the overall presentation.



State and Local Funding Phase 2 (\$ in millions)









Connecting people. Connecting communities.

# Appendix D

## **COMPLETED CONTRACTS**

# **Moscone Station and Portal Utility Relocation**

### Contract 1250

Contractor: Synergy Project Management, Inc.

Budget/Expenditures			
Category	Amount		
Original Budget	\$11,227,316		
Expenditures Final	\$11,968,150		
Utility Reimbursements	(\$2,275,419)		
Final Program Cost	\$9,692,731		
Budget Impact (Underrun)	(\$1,534,585)		

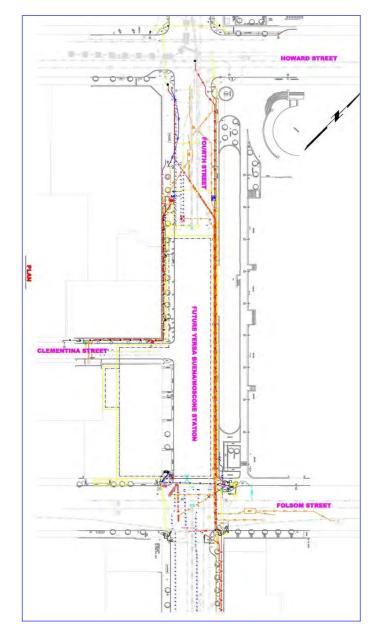
Contract Details		
Contract Awarded: No	ovember 17, 2009	
Notice to Proceed:	January 4, 2010	
Substantial Completion:	June 23, 2011	
Contract Award Value:	\$ 9,273,939	
Modifications Final :	\$ 2,694,211	
Final Contract Value:	\$11,968,150	

### Status

- Work complete
- Project closeout administration and documentation
- Final Completion Date: June 23, 2011

## Description

This project relocates utilities within the footprint of the proposed Yerba Buena/Moscone Station and the 4th Street Portal where the tunnel boring machines will descend underground. Also included is installation of building protections and monitoring of buildings adjacent to utility trenches.



# **Union Square/Market Street Station Utility Relocation**

### Contract 1251

Contractor: Synergy Project Management, Inc.

Budget/Expenditures			
Category	Amount		
Original Budget	\$22,199,847		
Expenditures Final	\$20,669,081		
Utility Reimbursements	(7,413,510)		
Final Program Costs	\$13,176,169		
Budget Impact (Underrun)	(\$9,023,678)		


Contract Details	
Contract Awarded:	December 7, 2010
Notice to Proceed:	January 12, 2011
Substantial Completion:	August 16, 2012
Contract Award Value:	\$16,832,550
Modifications Final:	\$3,836,531
Final Contract Value:	\$20,669,081

### Status

- Final completion on October 15, 2012
- Completed punch list work
- Project Final Acceptance on November 15, 2013
- Completed final construction contract administrative closeout in June 2017

### Description

This project relocates utilities for the Union Square/Market Street Station and temporarily reroutes existing trolley coach lines around the construction.



### Contract 1277 Contractor: MH Construction

### Work Description

Demolish and clear the former Pagoda Theater for use the site to recover the tunnel boring machines when tunnels are completed in 2015. Locate and supply contractor facilities and installations. Obtain permits and approvals and coordinate work with City agencies and utility companies. Furnish and install signs and distribute notices to the local community prior to commencing with construction, cleanup and remove of debris from the site.

- Contract funded by SFMTA Operating funds
- Work was substantially completed September 24, 2013
- Completed administrative closeout in June 2016

Budget/Expenditures	
Category	Amount
Current Budget	\$648,976
Expenditures to Date	\$648,976

Contract Details	
Contract Awarded:	June 12, 2013
Notice to Proceed:	July 15, 2013
Substantial Completion:	Sept. 24, 2013
Contract Award Value:	\$498,995
Modifications to Date:	\$149,981
Current Contract Value:	\$648,976



### Contract 1252 Contractor: Barnard Impregilo Healy Joint Venture

### **Description of Work**

1.5-mile twin bore tunnels from Hwy I-80 to North Beach using two tunnel boring machines (TBMs). Contractor procurement and installation of the TBMs; construction of the TBM launch box and retrieval shaft excavation support; Yerba Buena/Moscone Station and Union Square/Market Street Station end walls; tunnel excavation and installation of precast segmental lining, the 4th Street portal transition to the surface and cross passages. Throughout, settlement monitoring and protection of existing utilities, buildings and BART tunnels.

### Status

- Final Completion Date: May 15, 2015
- Completed administrative closeout in November 2018

Budget/Expenditures					
Category Amount					
Current Budget	\$239,973,354				
Other Project Budget	\$5,150,000				
Other Offset Credits	\$1,312,101				
Expenditures Final	\$239,973,354				

Con	tract	Datai	le
COI	uaci	Deta	15

Contract Awarded:	June 28, 2011
Notice to Proceed 1:	January 27, 2012
Notice to Proceed 2:	March 14, 2012
Partial NTP 3:	April 12, 2012
Notice to Proceed 3:	October 15, 2012
Substantial Completion:	April 15, 2015
Contract Award Value:	\$233,584,015
Modifications to Date:	\$6,389,339
Final Contract Value:	\$239,973,354





Connecting people. Connecting communities.

# Appendix E

### **SBE PARTICIPATION**

**Quarterly Report** 

Current Report: April 2019 - June 2019

# central subway

### Connecting people. Connecting communities.

#### **PROGRAM SUPPORT CONTRACTS – SBE PARTICIPATION**

Appendix E presents the Central Subway Program Small Business Enterprise or SBE goals and the actual SBE participation achieved to date – as of June 30, 2019.<sup>1</sup>

#### CS Program SBE Summary Table for Professional Services and Construction Contracts

The summary compares the dollar value of the Base Contracts, the SBE Contract Goals, the percent and dollar value expended to date and the SBE actual participation to date.

				Α	В	С	D	E	F	G
	Contract No.	Contractor	Services/Segment	Contract Amount	SFMTA SBE Contract Goal	Contract Expenditur e to Date (Est.)	SBE Actual to Date	SBE Contract \$s <u>= A * B</u>	SBE Amount to Date '= C * D	Contractor's SBE Goal (in Bid)
4	Project Pro	fessional Services	Contracts	millions		millions		millions	millions	
1	149	CS Partnership	Project Management	\$85.14	30%	\$82.15	32.4%	\$25.54	\$26.60	31.4%
2	156	Hill International	Project Controls Task 1	\$17.11	26%	\$10.12	29.3%	\$4.45	\$2.96	26.0%
3	155-1	PB Telemon	Tunnels Design	\$7.94	30%	\$7.90	30.2%	\$2.38	\$2.39	31.6%
4	155-2	CS Design Group	Stations Design	\$37.05	30%	\$44.10	31.6%	\$11.12	\$13.94	36.4%
5	155-3	HNTB, Inc B&C	Systems, Track & Surface Station Design	\$17.23	30%	\$15.83	25.3%	\$5.17	\$4.01	30.0%
	Subtotal Professional Services		\$164.48		\$160.11		\$48.66	\$49.90		
3	Project Co	nstruction Contra	cts	millions		millions		millions	millions	
1	1250	Synergy Inc	Utility Relocation 1	\$11.97	20%	\$11.97	97.2%	\$2.39	\$11.63	96.4%
2	1251	Synergy Inc	Utility Relocation 2	\$20.79	20%	\$20.79	87.4%	\$4.16	\$18.18	94.9%
3	1252	ВІН	Tunnels and Portal - in Construction	\$239.97	6%	239.97	5.8%	\$14.40	\$13.88	6.1%
4	1277	MH Construction	Pagoda Demolition	\$0.65	100%	\$0.65	100.0%	\$0.65	\$0.65	100.0%
5	1300	Tutor-Perini	Stations/Track/Systems - in Construction	847.40	20%	<b>\$</b> 719.08	20.5%	\$169.48	\$147.70	25.5%
	Subtotal C	onstruction Contr	acts	\$1,120.79		\$992.47		\$191.08	\$192.03	
	Contract	Contractor	Services/Segment	Base Contract	SFMTA Goal	Expenditur es	SBE Actual	= A * B	= C * D	Bid Goal
				Α	В	С	D	E	F	G

#### SBE Summary Table Notes and Sources:

a) Column A is the base contract amount awarded. Column B is the Agency SBE goal percent for each contract awarded.

The SFMTA SBE Contract Goals are also on the Central Subway web site under the listing of on-going contracts – see "**Closed and Awarded Contracts**" at this link: <u>http://centralsubwaysf.com/content/closed-and-awarded-contracts</u>

 b) Column C shows each contract's current amount expended to date (estimated) including accruals. Column D is the actual SBE percent level of each contract based on payments to date.
 Column E is the expected SBE dollar amount when the contract amount is completed and the SFMTA SBE goal achieved using this calculation: Columns A \* B = Column E, the SBE Expected \$ Amount.

Column F is the actual SBE dollar amount out of the total contract expenditure to date: Columns C \* D = Column F, the SBE Expended \$ Amount.

<sup>&</sup>lt;sup>1</sup> An SBE is a for-profit, small business concern with a three (3) year average gross revenue not exceeding \$14 million or \$12 million, depending on the scope of work to be performed, that is certified under any of the following programs: the State of California's Small Business Program with the Department of General Services ("State Program"), the City and County of San Francisco's LBE Program ("City Program"), or the California Unified Certification Program ("Federal DBE program").

# central cost subway

### Connecting people. Connecting communities.

The source of the SBE Actual percent to date and dollar amounts are Progress Payment Applications and Contractor's monthly submittals that may include the current estimated accruals. The BIH SBE percent is from the contractor's progress payment #40, Form 6.

- c) Column G, the Contractor's SBE Goal in the submitted bid, is background information that is not calculated in the table. The table source of the Contractor's SBE Goals is from the SFMTA Contract Compliance Office. A Contractor's SBE goal in the bid is one source used by SFMTA Contract Compliance to assess and propose the Agency's SBE goal for a contract.
- d) The three constructions contracts shown in **bold type**, **1250**, **1251** and **1277**, with gray background, are completed contracts. Little to no changes will be shown in future reports.
- e) The SBE Hill International Actual to Date SBE participation is 29.3% for the overall SFMTA contract. The Hill International data is for the Central Subway Task 1 portion of the Hill International contract to provide SFMTA Project Controls services and systems.
- f) The SBE SFMTA goal for Contract 1300 Tutor-Perini is 20% SBE with a provision of 50% for trucking.

The 1300 Tutor-Perini SBE percent Actual is based on the SBE data provided in Progress Payment #66, June 2019, SFMTA SBE FORM No. 6.

g) The SBE SFMTA goal for Contract 1277 MH Construction was based on an SBE set-aside.

### **SBE Participation Details**

The two tables that follow present the Central Subway's professional services and construction contract amounts, expenditures and SBE levels with additional details.

# central subway

### Connecting people. Connecting communities.

### **Active Professional Services Contracts - SBE Participation Details**

	As of:	6/30/2019
Contract:	Project Management and Cons	struction management
Contract No.	CS-149 Central Subway Partne	ership*
Status:	On-going	
	Base Contract Value	\$85,139,092
	Approved Change Orders	-0-
	Current Contract Value	\$85,139,092
	Expended to Date (est.)	82,153,601
	% Expended	96.5%
	SBE SFMTA Goal	30.0%
	SBE Participation	32.4%

Contract:	Project Controls Cost and Schedule Support				
Contract No.	CS 156 Hill International Task	1*			
Status:	On-going				
	Base Contract Value	\$17,112,873			
	Approved Change Orders	-0-			
	Current Contract Value	\$17,112,873			
	Expended to Date (est.)	\$10,115,598			
	% Expended	59.1%			
	SBE SFMTA Goal	26.0%			
	SBE Participation	29.3%			

Contract:	Design Package 1 for CNs 125	0, 1251 and 1252				
Contract:	Tunnels					
Contract No.	CS-155-1 PB / Telemon*					
Status:	Design is completed. Constructi	ion support ongoing				
	Base Contract Value	\$5,795,000				
	Approved Change Orders (7)	\$2,145,159				
	Current Contract Value	\$7,940,159				
	Expended to Date (est.)	\$7,904,713				
	% Expended	99.6%				
	SBE SFMTA Goal	30.0%				
	SBE Participation					

Contract:	Design Package 2 for 1253 UMS, 1254 CTS, 1255 YBM Stations.					
Contract No.	CS-155-2 Central Subway Des	ign Group*				
Status:	Design is completed. Constructi	on support ongoing				
	Base Contract Value	\$39,949,948				
	Approved Change Orders (4)	\$7,950,658				
	Current Contract Value	\$47,900,606				
	Expended to Date (est.)	\$44,102,374				
	% Expended	92.1%				
	SBE SFMTA Goal	30.0%				
	SBE Participation	31.6%				

Contract:	DP 3 Systems, Track work, Surface station.					
Contract No.	CS-155-3 HNTB-B&C*					
Status:	Design is completed. Constructi	on support ongoing				
	Base Contract Value	\$16,864,250				
	Approved Change Orders (9)	\$368,002				
	Current Contract Value	\$17,232,252				
	Expended to Date (est.)	15,833,259				
	% Expended	91.9%				
	SBE SFMTA Goal					
	SBE Participation	25.3%				

\* denotes accrual

### Connecting people. Connecting communities.

### **Active and Completed Construction Contracts - SBE Participation Details**

	Data as of:	6/30/2019			
Contract:	Synergy Inc Utility Relocation	1 YBM & Launch Box			
Contract No.	1250				
Status:	Contract is completed and clos	sed out			
	Base Contract Value	\$9,273,939			
	Approved Change Orders	\$2,694,211			
	Final Contract Value	\$11,968,150			
	% Expended	100%			
	SBE SFMTA Goal	20%			
	SBE Participation To Date	97.2%			
Contract:	Synergy Inc Utility Relocation	2 UMS			
Contract No.					
Status:	Contract is completed and clos	sed out			
	Base Contract Value	\$16,832,550			
	Approved Change Orders	3,836,531			
	Final Contract Value	\$20,699,081			
	% Expended	100%			
	SBE SFMTA Goal	20.0%			
	SBE Participation To Date	87.4%			
	obe i anteipation to bate	01.17			
Contract:	Pagoda Palace Demolition / MI	H Construction			
Contract No.	1277				
Status:	Contract is completed and clos	sed out			
	Base Contract Value	\$498,995			
	Approved Change Orders	\$149,981			
	Final Contract Value	\$648,976			
	% Expended	100%			
	SBE SFMTA Goal	100%			
	BE Participation To Date 1				
	•				
	Tunnels Barnard/Impregilo/Ha	ley			
Contract No.	1252				
Status:	Contract is completed and clos	sed out			
	Base Contract Value	\$233,584,015			
	Approved Change Orders	\$6,389,339			
	Current Contract Value	\$239,973,354			
	Expended to Date (est.)	\$239,973,354			
	% Expended	100%			
	SBE SFMTA Goal	6.0%			
	SBE Participation To Date	5.8%			
Contract	Stations and Systems / Tutor D	lorini			
	Stations and Systems / Tutor P	enni			
Contract No.					
Status:	Contract is completed and closed				
	Base Contract Value	\$839,676,400			
	Approved Change Orders	\$6,747,655			
	Current Contract Value	\$846,424,055			
	Expended to Date (est.)	\$719,082,913			
	% Expended	85.0%			
	SBE SFMTA Goal	20.0%			
	SBE Participation To Date	20.5%			

Photos on the next page:

(top to bottom) June 2019: At Chinatown Station, waterproofing and rebar have been added to build the interior shell of the arched fare gate station cavern entrance. Interior structural and design elements continue to be added to Union Square Market Street Station, including escalators and stairs. At Yerba Buena/Moscone station, crews continue installing utility conduits, walls, systems, and other station interior elements. Crews continue installing conduits for utilities and systems, as well as some rail segments, lighting and tunnel walkways at Surface, Track, and Systems.

# central <br/> subway

**Central Subway Project Office** 530 Bush Street, Suite 400 San Francisco, CA 94108 Email: central.subway@sfmta.com





www.centralsubwayblog.com



www.youtube.com/municentralsubwaysf



www.flickr.com/municentralsubway

This document is published by the SFMTA and the City and County of San Francisco as a service to individuals and agencies interested in the Central Subway Project. Funding for the Central Subway is made possible through funds provided by the Federal Transit Administration, the State of California, the Metropolitan Transportation Commission and the San Francisco County Transportation Authority.















Connecting people. Connecting communities.

# Appendix A

# **DETAIL COST REPORTS**

\*August 2019 Notice: The City continues to experience problems that were caused by error and inaccuracy from the transition from FAMIS to Financial System Project (FSP). An updated methodology has been implemented within the financial reporting that will provide more accurate figures for transactions occurring in fiscal year 2019.

#### 1. PROJECT COST

The Current Cost Estimate (CCE) for the Central Subway Project is **\$1.578 billion** in year of expenditure dollars (\$YOE). This total project cost is shown at the top of Report 7.1, Program Project Budget. This capital cost projection incorporates allocated and unallocated contingencies to cover the risks associated with the project completion.

Total net incurred costs for the project are \$1,385.36 million, a \$10.99 million increase over last month. The cost to date figure reflects expenditures through FAMIS 786 Report (\$1,350.54 million) plus the utilities joint trench Form B Reimbursement payment (\$12.51 million), invoices currently being processed (\$16.97 million) and estimates of outstanding pay requests (\$5.38 million). This incurred amount equals 87.8% of the total project budget of \$1.578 billion.

The current funding level to date is \$1,550.03 million and includes Prop B Population Baseline \$15,980,000 Federal Transit Administration 5307 Formula Funds appropriated in August 2019. This represents 98% of the total project budget.

		PP PERIOD	PROG PYMT				PP PERIOD	PP PERIOD	PP PERIOD PROG PYN
CONTRACT	PP NO	то	AMOUNT	CONTRACT		PP NO	PP NO TO	PP NO TO	PP NO TO AMOUNT
CS155.1*	69	3/31/2016	\$ 13,280.00	CS155.3*		111	111 6/30/2019	111 6/30/2019 \$	111 6/30/2019 \$ 46,96
CS155.1*	70	6/30/2016	\$ 24,327.00	CS155.3*		112	112 7/31/2019	112 7/31/2019 \$	112 7/31/2019 \$ 46,96
CS155.1*	71	9/30/2016	\$ 65,000.00	CS155.3*		113	113 8/31/2019	113 8/31/2019 \$	113 8/31/2019 \$ 46,96
CS155.1*	72	12/30/2016	\$ 50,000.00	CN1300		67	67 7/31/2019	67 7/31/2019 \$	67 7/31/2019 \$ 7,971,61
CS155.1*	73	3/31/2017	\$ 35,282.00	CN1300		68	68 8/31/2019	68 8/31/2019 \$	68 8/31/2019 \$ 8,011,27
CS155.2	109	3/31/2019	\$ 305,102.03	CS149*	12	25	25 4/30/2019	25 4/30/2019 \$	25 4/30/2019 \$ 1,198,77
CS155.2	110	4/30/2019	\$ 228,566.07	CS149*	126		5/31/2019	5/31/2019 \$	5/31/2019 \$ 1,198,77
CS155.2	111	5/31/2019	\$ 282,682.53	CS149*	127		6/30/2019	6/30/2019 \$	6/30/2019 \$ 1,198,77
CS155.2*	112	6/30/2019	\$ 282,682.53	CS149*	128		7/31/2019	7/31/2019 \$	7/31/2019 \$ 1,198,77
CS155.2*	113	7/31/2019	\$ 282,682.53	CS149*	129		8/31/2019	8/31/2019 \$	8/31/2019 \$ 1,198,77
CS155.2*	114	8/31/2019	\$ 282,683.53	CS156*	95		10/31/2018	10/31/2018 \$	10/31/2018 \$ 20,70
CS155.3	108	3/31/2019	\$ 64,357.18	CS156*	96		11/30/2018	11/30/2018 \$	11/30/2018 \$ 20,70
CS155.3	109	4/30/2019	\$ 60,479.08	CS156*	97		12/31/2018	12/31/2018 \$	12/31/2018 \$ 20,70
CS155.3	110	5/31/2019	\$ 46,965.45	other accruals*			8/31/2019	8/31/2019 \$	8/31/2019 \$ (1,856,13)

\* Estimated Amount

\$ 22,347,740.06

### 2. <u>CONTINGENCY ALLOCATIONS AND USAGE</u>

The current Total Project Contingency is **\$24.20 million**. The Contingency Drawdown Curve is shown in Report 7.3. Follows by Report 7.4 Contingency Management Trend Report with the Remaining Contingency after Approved Changes Deducted contingency items in column "j".

In this reporting period, CN1300 Station processed one contract modification in the amount of \$421,616. Refer to Report 7.5 for approved contract modifications and potential changes.

#### 3. BUDGET TRANSFERS

CN1300 Station processed one contract modification in the amount of \$421,616 in SCC 40 category. We also moved \$4,841,950 from unallocated contingency to SCC 50 category to reflect Radio related work. In addition, \$16,862,657 was reallocated from allocated contingency in SCC 80 category to realign and readjust 80.03 and 80.04 Project Management and Construction Management costs respectively. There is a net budget transfer of \$0 in this reporting period due to the further drill down of SCC 10-50 categories; allocated contingency is in SCC 20 category. When a contract modification is processed, the funds are drawn from allocated contingency. Refer to Report 7.7 Column C for budget transfers.

#### 4. <u>FORM B</u>

The Utilities Joint Trench Form B Details is listed in the Table A2 below. Total utilities joint trench Form B Reimbursement payment to three construction contracts is \$12.51 million.

TABLE A2: UTILITIES JOINT TRENCH FORM B DETAILS	[A] Mar 2015 BUDGET	[B] EXPENDED TO DATE	Associated Cost Account
1.3.491.07.040.02 - FORM B - CN1250			1.3.081.07.040.02 - 1UTL:SITEWORK:
UTILITY REIMBURSEMENT	(2,275,419)	2,463,325	UTILITIES & RELOC
1.3.491.08.040.02 - FORM B - CN1251			1.3.082.08.040.02 -
UTILITY REIMBURSEMENT	(7,618,412)	3,608,217	2UTL:SITEWORK:UTILITIES&RELOCATE
1.3.491.02.040.02 - FORM B - CN1252			1.3.083.02.040.02 - TUNN:Sitework:Utilities &
UTILITY REIMBURSEMENT	(254,050)	3,975,656	Relocate
1.3.491.04.040.02 - FORM B - CTS: CN1300			1.3.085.04.040.02 - CTS.1254: SITE
UTILITY REIMBURSEMENT	(451,703)	443,046	UTILITIES, UTILITY RELOCA
1.3.491.09.040.02 - FORM B - STS: CN1300			
UTILITY REIMBURSEMENT	(1,000,000)	1,053,691	
1.3.491.03.040.02 - FORM B - UMS:			1.3.084.03.040.02 - UMS.1253: SITE
CN1300 UTILITY REIMBURSEMENT	(528,370)	467,600	UTILITIES, UTILITY RELOCA
1.3.491.05.040.02 - FORM B - YBM:			1.3.086.05.040.02 - YBM.1255: SITE
CN1300 UTILITY REIMBURSEMENT	(100,000)	495,879	UTILITIES, UTILITY RELOCA
TOTAL	(12,227,954)	12,507,414	

#### 5. EARNED VALUE (EV) ANALYSIS

In August 2019 Report, the Preliminary Earned Value Analysis reports is based on the SFMTA August Schedule Update. The Planned Value, Earned Value, Actual Cost, Percent Complete and resulting indexes as follows:

#### **Preliminary July Earned Value**

Overall Budgeted Cost:	\$1,578,3,00,000
Planned Value:	\$1,553,856,349
Earned Value:	\$1,381,623,694
Actual Cost:	\$1,385,361,008
Schedule Performance Index (SPI):	0.89
Cost Performance Index (CPI):	1.00
Percent Complete:	87.5%

Motion         Andinate         <				SFM	SFMTA, EV Chart					
Saft         Frien         Reformance is compete compete         Budged foat cost         Permer taue cost (PV)         Emerid taue cost (EV)         Acta foat cost (PO)           BJ-Jun-UB         H-Ju-Z2         B7.46%         515.63.00.00.00         51.55.35.93.01.01         51.55.56.53.01         51.55.56.53.01         51.55.56.53.01         51.55.56.53.01         51.55.56.55.01.01         51.55.56.53.01         51.55.56.55.01         51.55.56.53.01         51.55.56.55.01         51.55.56.55.01         51.55.56.55.01         51.55.56.55.01         51.55.56.55.01         51.55.56.55.01         51.55.56.55.01         51.55.56.55.01         51.55.56.55.01         51.55.56.55.01         51.55.56.55.01         51.55.56.55.01         51.55.56.55.01         51.55.56.55.01         51.55.56.55.01         51.55.56.55.01         51.55.56.55.01         51.55.56.55.01         51.55.56.55.01         51.55.56.55.01         51.55.56.55.01         51.55.56.55.01         51.55.56.55.01         51.55.56.55.01         51.55.56.55.01         51.55.56.55.01         51.55.56.55.01         51.55.56.55.01         51.55.56.56.00         51.55.56.56.00         51.55.56.56.00         51.55.56.56.00         51.55.56.56.00         51.55.56.56.00         51.55.56.56.00         51.55.56.56.00         51.55.56.56.00         51.55.56.56.00         51.55.56.50.00         51.55.56.50.00         51.55.56.50.00         51.55.56.50.00         51.55.56.50.00 </th <th></th> <th></th> <th></th> <th>AUGUS</th> <th>r 31, 2019 Updai</th> <th>e</th> <th></th> <th></th> <th></th> <th></th>				AUGUS	r 31, 2019 Updai	e				
IC-Lun-13A         14-M-23         81_A65         51_578_300000         51_558_563_9105         51_381_62464.00         51_386_561,007.82           03-Lun-03A         07-Jan-10A         100%         \$46,542,061.02         \$46,542,061.02         \$46,542,061.02         \$46,542,061.02         \$46,542,061.02         \$46,542,061.02         \$46,542,061.02         \$46,542,061.02         \$46,542,061.02         \$46,542,061.02         \$46,542,061.02         \$46,542,061.02         \$46,542,061.02         \$46,542,061.02         \$46,542,061.02         \$46,542,061.02         \$46,542,061.02         \$46,542,061.02         \$46,542,061.02         \$46,542,061.02         \$46,542,061.02         \$46,542,061.02         \$46,542,061.02         \$46,542,061.02         \$46,542,061.02         \$46,542,061.02         \$46,542,061.02         \$46,542,061.02         \$46,542,061.02         \$46,542,061.02         \$46,542,061.02         \$46,542,061.02         \$46,542,061.02         \$46,542,061.02         \$46,542,061.02         \$46,542,061.02         \$46,542,061.02         \$46,542,061.02         \$46,542,061.02         \$46,542,061.02         \$46,542,061.02         \$46,542,061.02         \$46,542,061.02         \$46,542,061.02         \$46,542,061.02         \$46,542,061.02         \$46,542,061.62         \$46,542,061.62         \$46,542,061.62         \$46,542,061.62         \$46,542,061.62         \$46,542,061.62         \$46,542,061.62         \$46,542,62	Activity ID Activity Name	Start	Finish	Performance % Complete	Budgeted Total Cost	Planned Value Cost (PV)	Earned Value Cost (EV)	Actual Total Cost (AC)	8	8
ee         03-Jun-03         07-Jan-10         100%         \$46,542,061.32         \$46,542,061.02         \$46,542,061.02         \$46,542,061.02         \$46,542,061.02         \$46,542,061.02         \$46,542,061.02         \$46,542,061.02         \$46,542,061.02         \$46,542,061.02         \$46,542,061.02         \$46,542,061.02         \$46,542,061.02         \$46,542,061.02         \$46,542,061.02         \$46,542,061.02         \$46,542,061.02         \$46,542,061.02         \$46,542,061.02         \$46,542,061.02         \$46,542,061.02         \$46,542,061.02         \$46,542,061.02         \$46,542,061.02         \$46,542,061.02         \$46,542,061.02         \$46,542,061.02         \$46,542,061.02         \$46,542,061.02         \$46,542,061.02         \$46,542,061.02         \$46,542,061.02         \$46,542,061.02         \$46,542,061.02         \$46,542,061.02         \$46,542,061.02         \$46,542,061.02         \$46,542,061.02         \$46,542,061.02         \$46,542,061.02         \$46,542,061.02         \$46,542,061.02         \$46,542,061.02         \$46,542,061.02         \$46,542,061.02         \$46,542,061.02         \$46,542,061.02         \$46,542,061.02         \$46,542,061.02         \$46,542,061.02         \$46,542,061.02         \$46,542,061.02         \$46,542,061.02         \$46,542,061.02         \$46,542,061.02         \$46,542,061.02         \$46,542,061.02         \$46,542,061.02         \$46,542,061.02         \$46,562,00         \$46,562,00<	CENTRAL SUBWAY PROJECT	03-Jun-0		87.46%	\$1,578,300,000.00	\$1,553,856,349.05	\$1,381,623,694.00	\$1,385,361,007.82	1.00	0.89
Image: Name of the sector of the se	Preliminary Engineering Phase	03-Jun-0		100%	\$46,542,061.34	\$46,542,061.02	\$46,542,061.02	\$46,542,060.53	<u>1</u> 8	10; 10;
IS-Apr-13A         26-Feb-20         8.25%         \$16,800,000.00         \$20,385,653.00         \$2,177,131.58         \$11,929,246.72           01-Aug-08A         IS-May-15A         100%         \$22,140,417.71         \$37,405,865.00         \$20,751,645.53         \$11,929,246.75         \$11,929,246.75         \$11,929,246.75         \$11,929,246.75         \$11,929,246.75         \$11,929,246.75         \$11,929,246.75         \$11,929,246.75         \$11,929,246.75         \$11,929,246.75         \$11,929,246.75         \$11,929,246.75         \$11,929,246.75         \$11,929,246.75         \$11,929,246.75         \$11,929,246.75         \$20,547,064.55         \$11,929,246.75         \$20,547,064.55         \$11,929,246.75         \$20,547,064.55         \$11,929,246.75         \$20,547,064.55         \$11,929,346.75         \$11,929,346.75         \$20,547,064.55         \$11,929,346,75         \$11,929,346,75         \$20,547,064.55         \$11,929,346,75         \$11,929,346,75         \$11,929,346,75         \$11,929,346,75         \$11,929,346,75         \$11,929,346,75         \$11,929,346,75         \$11,929,346,75         \$11,929,346,75         \$11,929,346,75         \$11,929,346,75         \$11,929,346,76         \$11,929,346,76         \$11,929,346,76         \$11,929,346,76         \$11,929,346,76         \$11,929,346,76         \$11,929,346,76         \$11,929,346,76         \$11,929,346,76         \$11,929,346,76         \$11,929,346,76	Final Design	08-Jan-1		100%	\$115,075,987.10	\$115,075,987.06	\$115,075,987.06	\$113,960,962.17	101	1.00
01 Aug-08 (1-4), 100%         52,140,417.11         537,405,895.00         537,405,895.00         537,405,895.00         530,543,064.53           03-Jan-10A         05-Mar-22         87.70%         51,380,927,296.48         51,180,422,619.34         51,182,395,683.87           03-Jan-10A         05-Mar-22         87.70%         51,380,927,296.48         51,180,422,619.34         51,182,395,683.87           0.0-Jan-10A         05-Mar-22         87.70%         51,38,927,296.48         51,180,422,619.34         51,182,395,683.87           0.0-Jan-10A         05-Mar-22         82.10(192,0207         51,186,454.25         51,180,422,619.34         511,82,305,683.87           0.0-Jan-11A         15-Oct+12A         100%         511,968,150.00         511,868,150.00         511,863,950.06         511,863,950.06         511,863,950.06         511,863,950.06         511,863,950.06         511,863,950.06         511,863,950.06         511,863,950.06         511,863,950.06         511,863,950.06         511,863,950.06         511,863,950.06         511,863,950.06         511,863,950.06         511,863,950.06         511,863,950.06         511,863,950.06         511,863,950.06         511,863,950.06         511,863,950.06         511,863,950.06         511,863,950.06         511,863,950.06         511,863,950.06         511,863,950.06         511,863,950.06         511,863,950.06	Light Rail Vehicles	15-Apr-1(		8.25%	\$16,800,000.00	\$26,385,653.00	\$2,177,131.58	\$11,929,246.72	0.18	0.08
C3-Jan-10A         C5-Mar-20         87.78%         51.360,957,266.48         51,160,422619.34         51,182,395,683.87           NOS 8 Fenal CH-12D         C3-Jan-10A         C5-Mar-20         22.22%         211,1192,100.14         517,386,45.4.25         518,422,070.17         518,182,000           NOS 8 Fenal CH-12D         C4-Jan-10A         C6-Mar-20         22.22%         211,1192,100.14         517,386,45.4.25         518,422,070.17         518,182,000           NOS 8 Fenal CH-12D         C4-Jan-10A         C6-Mar-10A         100%         \$11,968,150.00         \$11,968,160.00         \$11,968,160.00         \$11,968,160.00         \$11,968,160.00         \$11,968,160.00         \$11,968,160.00         \$11,968,160.00         \$11,968,160.00         \$11,968,160.00         \$11,968,160.00         \$11,968,160.00         \$11,968,160.00         \$11,968,160.00         \$11,968,160.00         \$11,968,160.00         \$11,968,160.00         \$11,968,160.00         \$11,968,160.00         \$11,968,160.00         \$11,968,160.00         \$11,968,160.00         \$11,968,160.00         \$11,968,160.00         \$11,968,160.00         \$11,968,160.00         \$11,968,160.00         \$11,968,160.00         \$11,968,160.00         \$11,968,160.00         \$11,968,160.00         \$11,968,160.00         \$11,968,166.00         \$11,968,166.00         \$11,968,166.00         \$11,968,166.00         \$11,968,146.00         \$	Real Estate	01-Aug-0		100%	\$32,140,417.71	\$37,405,895.00	\$37,405,895.00	\$30,543,064.53	<u>1</u> 3	100
Line         D3-Jun-1DA         D6-Mar-2D         92.02%         S10,192,02674         S173,986,454.25         S184,322,070 /T         S181,181,387.06           MOS & Fenal CW-250         D4-Jan-1DA         Z3-May-11A         100%         S11,966,150.00         S11,966,160.00         S11,966,150.00	Construction Phase	03-Jan-1		87.78%	\$1,360,858,864.85	\$1,318,927,296.48	\$1,180,422,619.34	\$1,182,395,683.87	<del>8</del> :	0.89
MOS & Perial CH-120         Di-Lilar-11A         23-May-11A         100%         \$11,966,160.00         \$11,966,160.00         \$11,966,160.00         \$11,966,160.00         \$11,966,160.00         \$11,966,160.00         \$11,966,160.00         \$11,966,160.00         \$11,966,160.00         \$11,966,160.00         \$11,966,160.00         \$11,966,160.00         \$11,966,160.00         \$11,966,160.00         \$11,966,160.00         \$11,966,160.00         \$11,966,160.00         \$11,966,160.00         \$11,966,160.00         \$11,966,160.00         \$11,966,160.00         \$11,966,160.00         \$11,966,160.00         \$11,966,160.00         \$11,966,160.00         \$11,966,160.00         \$11,966,160.00         \$11,966,160.00         \$11,966,160.00         \$11,966,160.00         \$11,966,160.00         \$11,966,160.00         \$11,966,160.00         \$11,966,160.00         \$11,966,160.00         \$11,966,160.00         \$11,966,160.00         \$11,966,160.00         \$11,966,160.00         \$11,966,160.00         \$11,966,160.00         \$11,966,160.00         \$11,966,160.00         \$11,966,160.00         \$11,966,160.00         \$11,966,160.00         \$11,966,160.00         \$11,966,160.00         \$11,966,160.00         \$11,966,160.00         \$11,966,160.00         \$11,966,160.00         \$11,966,160.00         \$11,966,160.00         \$11,966,160.00         \$11,966,160.00         \$11,966,160.00         \$11,966,160.00         \$11,966,160.00         \$11,966,160.00 <td>Construction Support and Costs</td> <td>03-Jan-1</td> <td></td> <td>92.22%</td> <td></td> <td>\$173,986,454.25</td> <td>\$184,322,070.17</td> <td>\$181,181,397.06</td> <td>1.02</td> <td>1.06</td>	Construction Support and Costs	03-Jan-1		92.22%		\$173,986,454.25	\$184,322,070.17	\$181,181,397.06	1.02	1.06
-UNS CM-1261 12-Uan-11A 15-Oct-12A 100% \$20 669 (61.47 \$20 734,52.00 \$20 754,52.00 \$20 668 061.47 0 1 1 1 1 1 1 1 1 1 1 1 1 1 1 1 1 1 1	Construction Utility Contract #1- MOS &	ortal CN-1260		100%		\$11,968,150.00	\$11,968,150.00	\$11,968,150.00	8	1.00
08-Jun-11A         28-Aug-19         80.05%         \$233,511,253,00         \$251,068,667.29         \$203,616,684.26         \$203,511,253,04           0         20-May-14         16-Sep-20         19,7%         \$16,066,061.06         \$21,066,667.29         \$203,617,053,04           0         20-May-14         16-Sep-20         19,7%         \$16,066,061.06         \$10,000,060.06         \$21,09,643,60         \$2000           0         26-Aug-19         30-Jun-20         0%         \$4,841,660,40         \$0,00         \$2000         \$2000         \$2000         \$2000         \$2000         \$2000         \$2000         \$2000         \$2000         \$2000         \$2000         \$2000         \$2000         \$2000         \$2000         \$2000         \$2000         \$2000         \$2000         \$2000         \$2000         \$2000         \$2000         \$2000         \$2000         \$2000         \$2000         \$2000         \$2000         \$2000         \$2000         \$2000         \$2000         \$2000         \$2000         \$2000         \$2000         \$2000         \$2000         \$2000         \$2000         \$2000         \$2000         \$2000         \$2000         \$2000         \$2000         \$2000         \$2000         \$2000         \$2000         \$2000         \$2000	Construction Utility Contract #2 - UMS C	-1261		100%		\$20,794,582.00	\$20,794,582.00	\$20,669,081.47	<u>10</u>	1.00
2D-May-14         16-Sep-20         19.7%         \$16.06/T06.00         \$10.600.06         \$2.726.43.60         \$30.00           x         26-May-19         30-Jun-20         0%         \$4,841,560.49         \$0.00         \$0.00         \$0.00         \$0.00           03-Jun-13A         27-Sep-20         66.57%         \$861,660,661.12         \$860,201,662.04         \$727,559,279.29         \$736,665,602.00           26-Mug-19         29-Jul-21         0%         \$6,682,669.00         \$9,519,466.49         \$0.00         \$0.00           30-Jul-21         14-Jul-23         0%         \$0.00         \$0.00         \$0.00         \$0.00	Construction Tunnels CN-1252	08-Jun-1		93.05%		\$251,068,967.23	\$233,608,894.28	\$233,511,253.34	9; 8	0.93
26-Aug-19         30-Um-20         0%         54 Ret (560.49         50.00         50.00         50.00         50.00         50.00         50.00         50.00         50.00         50.00         50.00         50.00         50.00         50.00         50.00         50.00         50.00         50.00         50.00         50.00         50.00         50.00         50.00         50.00         50.00         50.00         50.00         50.00         50.00         50.00         50.00         50.00         50.00         50.00         50.00         50.00         50.00         50.00         50.00         50.00         50.00         50.00         50.00         50.00         50.00         50.00         50.00         50.00         50.00         50.00         50.00         50.00         50.00         50.00         50.00         50.00         50.00         50.00         50.00         50.00         50.00         50.00         50.00         50.00         50.00         50.00         50.00         50.00         50.00         50.00         50.00         50.00         50.00         50.00         50.00         50.00         50.00         50.00         50.00         50.00         50.00         50.00         50.00         50.00         50.00 <td>Construction STS P-1258 ATCS</td> <td>20-May-1</td> <td></td> <td>19.7%</td> <td></td> <td>\$10,808,080.96</td> <td>\$2,129,643.60</td> <td>\$0:00</td> <td>0.0</td> <td>0.20</td>	Construction STS P-1258 ATCS	20-May-1		19.7%		\$10,808,080.96	\$2,129,643.60	\$0:00	0.0	0.20
00-lun-13         27-Sep-20         66.57%         8661,603,6691.12         8660,301,062.04         8727,569,279.29         8736,666.02.00           snoy         26-Aug-19         29-Jul-21         0%         \$6,882,669.00         \$9,519,466.49         \$0.00         \$0.00           snoy         30-Jul-21         14-Jul-23         0%         \$0.00         \$0.00         \$0.00         \$0.00	Construction STS P-XXXX Radio	26-Aug-		%0		\$0.00	\$0.00	20:00	0.0	0.00
ancy 26-Aug-19 29-Jul-21 0% \$6,882,669.00 \$9,519,456.49 \$0.00 \$0.00 \$0.00 \$0.00 \$0.00 \$0.00 \$0.00 \$0.00 \$0.00 \$0.00 \$0.00 \$0.00 \$0.00 \$0.00 \$0.00 \$0.00 \$0.00 \$0.00 \$0.00 \$0.00 \$0.00 \$0.00 \$0.00 \$0.00 \$0.00 \$0.00 \$0.00 \$0.00 \$0.00 \$0.00 \$0.00 \$0.00 \$0.00 \$0.00 \$0.00 \$0.00 \$0.00 \$0.00 \$0.00 \$0.00 \$0.00 \$0.00 \$0.00 \$0.00 \$0.00 \$0.00 \$0.00 \$0.00 \$0.00 \$0.00 \$0.00 \$0.00 \$0.00 \$0.00 \$0.00 \$0.00 \$0.00 \$0.00 \$0.00 \$0.00 \$0.00 \$0.00 \$0.00 \$0.00 \$0.00 \$0.00 \$0.00 \$0.00 \$0.00 \$0.00 \$0.00 \$0.00 \$0.00 \$0.00 \$0.00 \$0.00 \$0.00 \$0.00 \$0.00 \$0.00 \$0.00 \$0.00 \$0.00 \$0.00 \$0.00 \$0.00 \$0.00 \$0.00 \$0.00 \$0.00 \$0.00 \$0.00 \$0.00 \$0.00 \$0.00 \$0.00 \$0.00 \$0.00 \$0.00 \$0.00 \$0.00 \$0.00 \$0.00 \$0.00 \$0.00 \$0.00 \$0.00 \$0.00 \$0.00 \$0.00 \$0.00 \$0.00 \$0.00 \$0.00 \$0.00 \$0.00 \$0.00 \$0.00 \$0.00 \$0.00 \$0.00 \$0.00 \$0.00 \$0.00 \$0.00 \$0.00 \$0.00 \$0.00 \$0.00 \$0.00 \$0.00 \$0.00 \$0.00 \$0.00 \$0.00 \$0.00 \$0.00 \$0.00 \$0.00 \$0.00 \$0.00 \$0.00 \$0.00 \$0.00 \$0.00 \$0.00 \$0.00 \$0.00 \$0.00 \$0.00 \$0.00 \$0.00 \$0.00 \$0.00 \$0.00 \$0.00 \$0.00 \$0.00 \$0.00 \$0.00 \$0.00 \$0.00 \$0.00 \$0.00 \$0.00 \$0.00 \$0.00 \$0.00 \$0.00 \$0.00 \$0.00 \$0.00 \$0.00 \$0.00 \$0.00 \$0.00 \$0.00 \$0.00 \$0.00 \$0.00 \$0.00 \$0.00 \$0.00 \$0.00 \$0.00 \$0.00 \$0.00 \$0.00 \$0.00 \$0.00 \$0.00 \$0.00 \$0.00 \$0.00 \$0.00 \$0.00 \$0.00 \$0.00 \$0.00 \$0.00 \$0.00 \$0.00 \$0.00 \$0.00 \$0.00 \$0.00 \$0.00 \$0.00 \$0.00 \$0.00 \$0.00 \$0.00 \$0.00 \$0.00 \$0.00 \$0.00 \$0.00 \$0.00 \$0.00 \$0.00 \$0.00 \$0.00 \$0.00 \$0.00 \$0.00 \$0.00 \$0.00 \$0.00 \$0.00 \$0.00 \$0.00 \$0.00 \$0.00 \$0.00 \$0.00 \$0.00 \$0.00 \$0.00 \$0.00 \$0.00 \$0.00 \$0.00 \$0.00 \$0.00 \$0.00 \$0.00 \$0.00 \$0.00 \$0.00 \$0.00 \$0.00 \$0.00 \$0.00 \$0.00 \$0.00 \$0.00 \$0.00 \$0.00 \$0.00 \$0.00 \$0.00 \$0.00 \$0.00 \$0.00 \$0.00 \$0.00 \$0.00 \$0.00 \$0.00 \$0.00 \$0.00 \$0.00 \$0.00 \$0.00 \$0.00 \$0.00 \$0.00 \$0.00 \$0.00 \$0.00 \$0.00 \$0.00 \$0.00 \$0.00 \$0.00 \$0.00 \$0.00 \$0.00 \$0.00 \$0.00 \$0.00 \$0.00 \$0.00 \$0.00 \$0.00 \$0.00 \$0.00 \$0.00 \$0.00 \$0.00 \$0.00 \$0.00 \$0.00 \$0.00 \$0.00 \$0.00 \$0.00 \$0.00 \$0.00 \$0.00 \$0.00 \$0.00 \$0.00 \$0.00 \$0.00 \$0.00 \$0.00 \$0.00 \$0.00 \$0.00 \$0.00 \$0.00 \$0.00 \$0.00 \$0.00 \$0.00 \$0.00 \$0.00 \$0.00 \$0.00 \$0.00 \$0.0	Construction CN-1300	03-Jun-1		85.57%		\$850,301,062.04	\$727,599,279.29	\$735,065,802.00	0.99	0.86
30-Jul-21 14-Jul-23 0% \$0.00 \$0.00 \$0.00 \$0.00	Unallocated Contingency	26-Aug-		%0	\$6,882,669.00	\$9,519,456.49	\$0.00	\$0:00	80	000
	Project Management	30-Jul-2		%0	\$0.00	\$0.00	\$0.00	\$0:00	80	000

#### **Earned Value Analysis and Definitions**

**SPI** is a measure of schedule efficiency on a project. It is the ratio of earned value (EV) to planned value (PV). A SPI equal to or greater than one indicates more work was completed than planned and a value of less than one indicates less work was completed than planned. A value of less than 0.9 is unfavorable.

**CPI** is a measure of cost efficiency on a project. It is the ratio of earned value (EV) to actual cost value (AC). A CPI equal to or greater than one indicates a cost under run and a value of less than one indicates a cost overrun. A value of less than 0.9 is unfavorable.

Cost Element Group	Planned Value (Primavera)	Earned Value (Primavera)	Actual Cost (SFMTA Cost Accounting (SAP)
Prelim. Engineering	Expenditure Plan Level of Effort (LOE)	Equals to Planned Value (LOE)	Time Keeping; Vendor Accruals and Invoices
Final Design	Expenditure Plan Level of Effort (LOE)	Equals to Planned Value (LOE)	Time Keeping; Vendor Accruals and Invoices
Procurement	Planned Delivery Date	Actual Delivery Date	Time Keeping; Vendor Accruals and Invoices
Real Estate	Expenditure Plan Level of Effort (LOE)	Equals to Planned Value (LOE)	Time Keeping; Vendor/ Material Accruals and Invoices
Construction	Schedule of Work	% Complete* x Budget at Completion (BAC)	Vendor Accruals and Invoices
Sub-Total	Performance Measurement Baseline (PMB)	Total Earned Value	Total Actual Cost
Below the Line	+ Contingency		
Total	Approved Budget		

The following earning rules are established for each of the phase:

#### 6. FUNDING SUMMARY

The Funding Available Table below shows the total awarded funds to date vs. the total committed funds from the Project's funding sources.


Funding Avail	able Table	
	Fun	ding
	Committed Funding Sources	Total Awarded Funds to Date
Federal		
Sect. 5309-NS	\$942,200	\$942,200
Sect. 5307-OBAG	\$15,980	\$15,980
CMAQ	\$41,025	\$41,025
Federal Subtotal	\$999,205	\$999,205
State		
TCRP	\$14,000	\$14,000
State RIP	\$12,498	\$12,498
Prop. 1B (I-Bond) PTIMSE	\$308,601	\$307,792
Prop. 1A (HSR-Bond)	\$61,308	\$61,308
State Subtotal	\$396,407	\$395,598
Local		
LCTOP	\$4,000	\$0
Operating	\$4,970	\$0
MTA	\$0	\$475
Prop. B Pop Baseline	\$26,985	\$16,055
Prop. K	\$143,542	\$138,692
TSF Transit	\$3,191	\$0
Local Subtotal	\$182,688	\$155,222
CPT 544 Total	\$1,578,300	\$1,550,025


#### 7. LIST OF COST REPORTS

- 7.1 Program Project Budget
- 7.2 Earned Value Cash Flow
- 7.3 Contingency Drawdown Curve
- 7.4 Summary Contingency Management Trend Report
- 7.5 Detail Contingency Usage Report
- 7.6 Budget Revisions: Report sorted by Construction Packages & Soft Costs
- 7.7 Project Budget & Expenditure Report: Sorted by SCC Summary
- 7.8 Budget & Expenditure Report: Sorted by SCC Details
- 7.9 Detail Monthly Expenditure Report: grouped by Project Phase
- 7.10 Cost Report Notes

# central <br/> subway

	Project	Name	Amount	РМ	Funding Source	Reporting	Cost Repor Notes
1	CPT544	Central Subway Project	\$1,578,300,000	J. Funghi	62% Fed, 30% State, 8% Local	yes	1
		Total:	\$1,578,300,000				
. R	elated SF	MTA Capital Improvement Projects					
	Project	Name	Amount	PM	Funding Source	Reporting	
2	CPT690	TBM Retrieval Shaft Relocation	\$9,700,000	Funghi/Magary	MTA Operating Funds	no	2
3	CPT718	Chinatown Metro Plaza	\$6,980,000	J. Funghi	Transbay Redevelopment	no	3
4	CPT665	Central Subway Project - Goodwill	\$2,367,750	K. Magary	I-Bond Interest	no	4
5	CPT705	MOH - Broadway/Sansome	\$8,000,000	K. Magary	MTA Operating Funds	no	5
		Total:	\$27,047,750				
. c	entral Su	bway Project - Project Offset Credits From	Amount	Index	Notes	Reporting	
		From				Reporting	
1	2009-2016	From Utility Co Form B Reimbursement	\$12,227,954		Construction contracts	yes	6
1 2	2009-2016 2017-2019	From Utility Co Form B Reimbursement PG&E - Power Feed Reimbursement	\$12,227,954 \$7,624,540		Construction contracts Not yet bill PG&E	yes yes	7
1 2 3	2009-2016 2017-2019 6/26/2013	From Utility Co Form B Reimbursement PG&E - Power Feed Reimbursement B BART Elevator	\$12,227,954 \$7,624,540 \$90,000	  68CPT544135B	Construction contracts Not yet bill PG&E Not yet rec'd BART Funds	yes yes yes	7 8
1 2 3 4	2009-2016 2017-2019 6/26/2013 11/6/2013	From Utility Co Form B Reimbursement PG&E - Power Feed Reimbursement B BART Elevator Tutor Perini - CAD Files	\$12,227,954 \$7,624,540 \$90,000 \$2,500	  68CPT544135B 68CPT5441236	Construction contracts Not yet bill PG&E Not yet rec'd BART Funds Deposit to Design Index	yes yes yes yes	7 8 9
1 2 3 4 5	2009-2016 2017-2019 6/26/2013 11/6/2013 1/27/2014	From Utility Co Form B Reimbursement PG&E - Power Feed Reimbursement B BART Elevator Tutor Perini - CAD Files SFPUC - Sewer Main	\$12,227,954 \$7,624,540 \$90,000 \$2,500 \$2,925,296	 68CPT544135B 68CPT5441236 68W251	Construction contracts Not yet bill PG&E Not yet rec'd BART Funds Deposit to Design Index Certified in Contract 1300	yes yes yes yes yes	7 8 9 10
1 2 3 4 5	2009-2016 2017-2019 6/26/2013 11/6/2013 1/27/2014 8/27/2014	From Utility Co Form B Reimbursement PG&E - Power Feed Reimbursement BART Elevator Tutor Perini - CAD Files SFPUC - Sewer Main SFMTA Traffic Effectiveness Project funded	\$12,227,954 \$7,624,540 \$90,000 \$2,500 \$2,925,296 \$694,651	 68CPT544135B 68CPT5441236 68W251 68W324/686D42	Construction contracts Not yet bill PG&E Not yet rec'd BART Funds Deposit to Design Index Certified in Contract 1300 Contract 1252 CMod #40	yes yes yes yes yes yes	7 8 9 10 11
1 2 3 4 5 5 7	2009-2016 2017-2019 6/26/2013 11/6/2013 1/27/2014 8/27/2014 9/27/2014	From Utility Co Form B Reimbursement PG&E - Power Feed Reimbursement BART Elevator Tutor Perini - CAD Files SFPUC - Sewer Main SFMTA Traffic Effectiveness Project funded SFPUC - 24" Water Main	\$12,227,954 \$7,624,540 \$90,000 \$2,500 \$2,925,296 \$694,651 \$328,860	 68CPT544135B 68CPT5441236 68W251 68W324/686D42 68CPT544135A	Construction contracts Not yet bill PG&E Not yet rec'd BART Funds Deposit to Design Index Certified in Contract 1300 Contract 1252 CMod #40 Contract 1252 CMod #41	yes yes yes yes yes yes yes	7 8 9 10 11 12
1	2009-2016 2017-2019 6/26/2013 11/6/2013 1/27/2014 8/27/2014 9/27/2014 2/15/2015	From Utility Co Form B Reimbursement PG&E - Power Feed Reimbursement BART Elevator Tutor Perini - CAD Files SFPUC - Sewer Main SFPUC - Sewer Main SFPUC - 24" Water Main Chinatown Plaza Construction Estimate SFPUC - 24" Water Main Additional Work	\$12,227,954 \$7,624,540 \$90,000 \$2,500 \$2,925,296 \$694,651	 68CPT544135B 68CPT5441236 68W251 68W324/686D42	Construction contracts Not yet bill PG&E Not yet rec'd BART Funds Deposit to Design Index Certified in Contract 1300 Contract 1252 CMod #40	yes yes yes yes yes yes	7 8 9 10 11
1 2 3 5 5 7 3 9	2009-2016 2017-2019 6/26/2013 11/6/2013 1/27/2014 8/27/2014 9/27/2014 2/15/2015 3/27/2015	From Utility Co Form B Reimbursement PG&E - Power Feed Reimbursement BART Elevator Tutor Perini - CAD Files SFPUC - Sewer Main SFMTA Traffic Effectiveness Project funded SFPUC - 24" Water Main Chinatown Plaza Construction Estimate	\$12,227,954 \$7,624,540 \$90,000 \$2,500 \$2,925,296 \$694,651 \$328,860 \$75,000	 68CPT544135B 68CPT5441236 68W251 68W324/686D42 68CPT544135A 68CPT7181341	Construction contracts Not yet bill PG&E Not yet rec'd BART Funds Deposit to Design Index Certified in Contract 1300 Contract 1252 CMod #40 Contract 1252 CMod #41 Contract 1300 CMod #6	yes yes yes yes yes yes yes yes	7 8 9 10 11 12 13
1 2 3 4 5 5 7 8	2009-2016 2017-2019 6/26/2013 11/6/2013 1/27/2014 8/27/2014 9/27/2014 2/15/2015 3/27/2015 3/15/2016	From Utility Co Form B Reimbursement PG&E - Power Feed Reimbursement BART Elevator Tutor Perini - CAD Files SFPUC - Sewer Main SFMTA Traffic Effectiveness Project funded SFPUC - 24" Water Main Chinatown Plaza Construction Estimate SFPUC - 24" Water Main Additional Work Support for North Beach Restoration, OCS and	\$12,227,954 \$7,624,540 \$90,000 \$2,500 \$2,925,296 \$694,651 \$328,860 \$75,000 \$112,102	 68CPT544135B 68CPT5441236 68W251 68W324/686D42 68CPT544135A 68CPT544135A 68CPT7181341 68W409	Construction contracts Not yet bill PG&E Not yet rec'd BART Funds Deposit to Design Index Certified in Contract 1300 Contract 1252 CMod #40 Contract 1252 CMod #41 Contract 1300 CMod #6 Contract 1252 CMod #48	yes yes yes yes yes yes yes yes	7 8 9 10 11 12 13 14





Connecting people, Connecting communities,

				CONTRACT COST				C	ONTINGENCY			BUDGET	VARIANCE		
	COST ELEMENT	ORIGINAL CONTRACT VALUE / September 2013 SUPPLEMENTAL BUDGET	APPROVED CHANGES	CURRENT CONTRACT VALUE [a + b]	POTENTIAL CHANGES	ESTIMATE AT COMPLETION (EAC) [C + d]	ORIGINAL CONTINGENCY / Sep 2013 SUPPLE- MENTAL CONTINGENCY (Include CN 1250 & CN1251)		REVISED AUTHORIZED CONTINGENCY (Include CN1250 & CN1251) [f + g]	REMAINING CONTINGENCY AFTER APPROVED CHANGES DEDUCTED [h - b]	REMAINING CONTINGENCY AFTER POTENTIAL CHANGES DEDUCTED [i - d]	ORIGINAL CONTRACT VALUE + REVISED AUTHORIZED CONTINGENCY [a + h]	BUDGET ESTIMATE AT COMPLETE [j-e]	Cost Report Notes	
		а	b	c	d	е	f	g	h	i	j	j	k		
	50 CONSTRUCTION CONTRACT PAC			-											
1250	UTILITY RELOCATION PACKAGE #1	9,273,939	2,694,211	11,968,150		11,968,150	1,953,377	740,834	2,694,211			11,968,150		18	
	Contract 1250 Department of Technology	166,756		166,756		166,756						166,756			
1251	UTILITY RELOCATION PACKAGE #2	16,832,550	3,836,531	20,669,081		20,669,081	5,367,297	(1,530,766)	3,836,531			20,669,081		19	
	Contract 1251 Department of Technology	75,615		75,615		75,615						75,615			
1252 1300	GUIDEWAY TUNNEL	233,584,015	(72,762)	233,511,253	-	233,511,253	23,658,464	(23,731,226)	1 1 1 1 1 1 1 1 1 1 1 1 1 1 1 1 1 1 1	44704000	(005.04.4)	233,511,253	(1)	20	
1300	STATIONS 1253 UNION SQUARE/MARKET ST STATION [UMS]	839,676,400 294,030,590	7,169,271 7,052,370	846,845,671 301,082,960	15,089,233 5,445,643	861,934,905 306,528,603	20,000,000 5,000,000	20,000,000 15,000,000	21,963,291 20,000,000	14,794,020 12,947,630	<mark>(295,214)</mark> 7,501,987	861,639,691 314,030,590	<mark>(295,214)</mark> 7,501,987	21	
	1254 CHINA TOWN STATION [CTS]	247,567,810	11,599,633	259,167,443	1,486,802	260,654,246	5,000,000	5,000,000	10,000,000	(1,599,633)	(3,086,436)	257,567,810	(3.086.436)	22	
	1255 YERBA BUENA/ MOSCONE STATION [YBM]	158,089,000	3,098,521	161,187,521	4,402,811	165,590,332	5,000,000	.,,.	5,000,000	1,901,479	(2,501,332)	163,089,000	(2,501,332)		
	1256 SURFACE TRACKWORK & SYSTEMS [STS]	139,989,000	(14,581,253)	125,407,747	3,753,977	129,161,724	5,000,000		(13,036,709)	1,544,544	(2,209,433)	126,952,291	(2,209,433)		
OTHER		38,239,187	23,938,659	62,177,846		62,177,846	1,160,000	1,060,000	25,098,659	1,160,000	1,160,000	63,337,846	1,160,000	23	
	SCC 10 - 50 Construction Sub-total 80 SOFT COSTS PACKAGES	1,137,848,462	37,565,911	1,175,414,372	15,089,233	1,190,503,606	52,139,137	(3,461,158)	53,519,929	15,954,020	864,786	1,191,368,391	864,786	24	
SCC 60-8	ROW, LAND, EXISTING		_												
60	IMPROVEMENTS	36,511,799	(4,265,478)	32,246,321		32,246,321	1,000,000	(1,000,000)	0	0	0	32,246,321	0	25	
70	VEHICLES	24,108,712	(7,308,712)	16,800,000		16,800,000	2,276,941	(2,276,941)		0	0	16,800,000	0	26	
80	PROFESSIONAL SERVICES	310,518,041	19,126,155	329,644,196		329,644,196	18,221,079	(16,862,657)	1,358,422	1,358,422	1,358,422	331,002,618	1,358,422	26a	
	SCC 60 - 80 Construction Sub-total	371,138,552	7,551,965	378,690,517	0	378,690,517	21,498,020	(20,139,598)	1,358,422	1,358,422	1,358,422	380,048,939	1,358,422		
SCC 90	UNALLOCATED CONTINGENCY						3,845,945	7,608,606	11,454,551	6,882,669	6,882,669	6,882,669	6,882,669	27	
TOTAL		1,508,987,014	45,117,876	1,554,104,889	15,089,233	1,569,194,123	77,483,102	(15,992,150)	66,332,902	24,195,111	9,105,877	1,578,299,999	9,105,876		
												Total Project Budget imate At Completion	1,578,300,000 1,569,194,123		

**1,569,194,123** 29 **9,105,876** 30 Estimate At Completion Variance

Note #17 - Adjusted Contract 1252 Guideway Tunnel contingency "column g" to reflect construction contract modifications #20, #40, #41,#48, #51 and #60 were funded by other funding sources.

Connecting people. Connecting communities.

Awarded NTE Amount Substantial Completion	\$839,676,400 6/29/2020				\$846,845,671 6/29/2020
	UMS	CTS	YBM	STS	COST REPORT NOTES
Potential Changes	5,445,643	1,486,802	4,402,811	3,753,977	31
Change Order - Pending					
CTS COR 824 Multiple Setups, Standb		692			
CTS COR 994 FACO#01,10,11 & Alw 13		13,160			
Job Readiness - CTS		(195,000)			
Job Readiness - STS				(70,000)	
Job Readiness - UMS	(195,000)				
Job Readiness - YBM			(70,000)		
STS COR #89 Extra Sewer Work				7,781	
STS COR #91 PG&E Vault Conf 16" Wtr				34,149	
STS COR 1194 Unkwn MH Incor MH				1,433	
STS COR 736 Addition Rein Handholes				2,953	
STS COR 844 4th & King Trcwrk Shtdn				0	
STS COR 846 Util Conf w/ 78" SW Crw				5,613	
STS PCC 151 LED Street Lamps				13,757	
STS PCC 326 Train Control Cab As-Bu				15,994	
STS PCC 473 ATCS Install Manual				1	
UMS COR 1056 Embed Steel Plates	222				
UMS COR 1076 Unkwn Conduits & Conc	3,571				
UMS COR 1336 Water Test at Ellis	70				
UMS COR 1397 Added Rebar for Condui	1,179				
UMS COR 1494 Wax Tap Ends N 8" WM	376				
UMS COR 1500 Unkwn Obstr w Culvrt	436				
UMS COR 1507 Existing Concrete Wall	372				
UMS COR 726 Beam 213 Stair Opening	22,099				
UMS PCC 195 Reinf. of Wall to Slab	757				
UMS PCC 247 Changes to RP-304	11,219				
UMS PCC 270 Receptacles & Circuits	37,681				
UMS PCC 282 Mezzanine N. Headwall	11,729				
UMS PCC 293 Gas Line on O'Farrell	53,559				
UMS PCC 298 Sewer at Stair 3 and 4	15,233				
UMS PCC 314 Potholing S.Laterals	4,419				
UMS PCC 327 Traffic Signals Ellis	1,118				
UMS PCC 333 Water Service Offset	2,635				
UMS PCC 334 Pothole for Sewer	1,796				

Connecting people. Connecting communities.

Awarded NTE Amount Substantial Completion	\$839,676,400 6/29/2020				\$846,845,671 6/29/202
	UMS	СТЅ	YBM	STS	COST REPORT
UMS PCC 338 Traffic Signal 17 Mast	1,824	613	T DIVI	515	NOTES
UMS PCC 356 Steel Support at Mezz.	5,662				
UMS PCC 411 Foam for Beam 95 Cavity	2,488				
UMS PCC 429 (GEN) Traffic Cabinets	5,094				
UMS PCC 93 Ellis Deck Seismic Joint	5,251				
USG COR 261 8" Wall at Grid 11B	1,737				
USG COR 652 Elev. 1 & 2 Cond. Shaft	8,232				
USG PCC 110 Term of Built Up Colus	29,033				
USG PCC 124 Irrigation Main	8,133				
USG PCC 127 Footing Elev Suvey Diff	5,044				
USG PCC 186 Bollard on Ramps	14,062				
USG PCC 190 Plaza Level Slab Detail	4,677				
YBM COR 1281 T-7 Protection	4,077		2,444		
YBM COR 1348 Added Rebar Dowels int			2,444 1,979		
YBM COR 1359 RFI #2807 F4 Light Fix			13,661		
YBM COR 1413 Multiple Existing Util			88,580		
YBM COR 1438 Provide Reinforcing in			2,611		
YBM COR 1438 Hovide Reinforcing in YBM COR 1473 Stair #1 Added Drain			414		
YBM COR 1534 Square Tubing for Bike			267		
YBM COR 1596 Surface slab pour #1 C			2,242		
YBM COR 1610 CDF backfill at surfac			11,434		
YBM COR 1620 Install Knife Valve			530		
YBM COR 825 Tunnel Seg Steel Fibers			31,699		
YBM COR 953 Added Condensate Drain			3,030		
YBM COR 972 Ex Ut Inc W Ctch Basin			1,491		
YBM PCC 162 Deluge Valve Door			3,945		
YBM PCC 209 Tract Power GRS Downsiz			(11,994)		
YBM PCC 21 Delete Instrument & Moni			(59,428)		
YBM PCC 235R1 Granite Art Panel			15,851		
YBM PCC 290 Elimination of Intercar			(12,964)		
YBM PCC 302 Delete 4th Wall of CMU			(1,229)		
YBM PCC 320 Upsized Wires & Breaker			14,659		
YBM PCC 341 Add Trench Drain MER			7,611		
YBM PCC 402 Replace Surface Slab Te			4,385		
YBM PCC 425 Aquafin Vapor Conrol Sy			14,550		

Connecting people. Connecting communities.

Awarded NTE Amount Substantial Completion	\$839,676,400 6/29/2020				\$846,845,671 6/29/2020
VPM PCC 426 Chg to Luminous Coiling	UMS	CTS	<b>YBM</b> 10,637	STS	COST REPORT NOTES
YBM PCC 436 Chg to Luminous Ceiling YBM PCC 79 Install 12in WM to Howar			303,289		
YBM PCC 91 Concourse Deck Conflict			9,940		
YBM PCC 97 Change Concourse Opening			16,338		
YBM PCC 99 Art Glass Changes			4,159		
Change Order Request (COR)			1,100		
CTS COR 1642 Suspension of Work Due		0			
CTS COR 1646 Reinforcing for Beams		0			
CTS COR 1664 DSC Excavation of #7 V		0			
CTS COR 1682 Panelboard Shop Drawin		0			
CTS COR 1685 METS Conduit & Cabling		0			
CTS COR 1704 GEN Failure of Timely		0			
CTS COR 1710 3 Added Labeling for D		0			
CTS COR 1742 DSC/Notice of Delay Ex		0			
CTS COR 1743 Stair 1 & Escalators 1		271,242			
CTS COR 1760 Flat Jack System		0			
CTS COR 1778 CTS & UMS Escalators D		276,810			
CTS COR 1781 Flooring Sealer		0			
CTS COR 1834 Elev 1 & 2 Glass Wall		0			
STS COR 1320 Accel Sewer Work				33,701	
UMS COR 1794 Added Floor Drain	10,984				
UMS COR 1831 Ground Grid Connection	0				
UMS COR 1832 Powell Elev Clarif	0				
UMS COR 1835 Structural Tube (HSS)	0				
UMS COR 1844 Stair#I Missing Detail	0				
UMS COR 1847 Exiting Drainage S Con	0				
UMS COR 1849 Mezz Lvl Sct OH MEP Co	0				
UMS COR 1851 Concourse Lvl Main Ele	0				
UMS COR 1861 Traction Power Conduit	0				
UMS COR 1875 Equip Blocking Exit Pa	0				
UMS COR 1880 Existing Sink Hole& 3	0				
UMS COR 1888 Misc & Spolty Room Lay	0				
USG COR 275 Conn. Plaza Grid B	0		0		
YBM COR 1879 Concrete Sec for E Lin			0	4	
COR 1543 Thales ATCS Sig Recom	I			1	

Connecting people. Connecting communities.

Awarded NTE Amount Substantial Completion	\$839,676,400 6/29/2020				\$846,845,671 6/29/2020
	UMS	стѕ	YBM	STS	COST REPORT NOTES
CTS COR 1016 Locate Water Leak		2,269	1211	010	
CTS COR 1035 FHC & Phns Dsgn Cnflct		5,001			
CTS COR 1159 Change Escalator 1 & 2		242			
CTS COR 1177 NDSC Unknown Utilities		2,575			
CTS COR 1186 Unknown 1" Water Serv		8,210			
CTS COR 1253 N. Emergency Egress		2,675			
CTS COR 1419 Add Neutral Conductor		7,465			
CTS COR 1579 Under Platform Sector		0			
CTS COR 1632 Platform GFRC Wall Pan		47,531			
CTS COR 1671 Add 120VAC Circuits fo		3,319			
CTS COR 1701 Added Vapor Control		24,829			
CTS COR 1735 Design Changes to Stai		0			
CTS COR 1798 S. Egress Waterproofin		0			
CTS COR 1803 Chng Wind Load Req		0			
CTS COR 1810 Aluminum Roll Up Door		0			
CTS COR 1819 Review Sub 0061-26-00		0			
CTS COR 1823 SFMTA rev. of RFI 0170		0			
CTS COR 1828 Rev Sub 14 20 00-028 E		0			
CTS COR 1846 Sub 20 14 20 Elev 3&4		0			
CTS COR 1852 Sub 57 26 00 1 Platfor		0			
CTS COR 1854 Sub 60 26 00 EV Fan &		0			
CTS COR 1855 OH Conduit MEP Dwgs		0			
CTS COR 1858 Crosscut Cavern CC Lvl		0			
CTS COR 1862 Deluge Control Panels		0			
CTS COR 1866 Roof Hatch Walls & Lid		0			
CTS COR 1871 Duplicate SCADA Point		0			
CTS COR 200 Dr & Dr Hrdwre for GFRC		3,899			
CTS COR 299 Removal of Interim SW		9,127			
CTS COR 324 Strt to Beam Con@ G/L7		2,687			
CTS COR 408 MSX Termination		82,092			
CTS COR 437 Unanticipated Elec @ Sh		890			
CTS COR 445 3x5 w/ HDPE/PVC Inside		(12,291)			
CTS COR 526 Connection b/t Wall & D		12,501			
CTS COR 527 Connection b/t Wall/Dec		18,752			
CTS COR 582 Monitor at Agent Booth		18,185			

Connecting people. Connecting communities.

Awarded NTE Amount Substantial Completion	\$839,676,400 6/29/2020				\$846,845,671 6/29/2020
	UMS	стѕ	YBM	STS	COST REPORT NOTES
CTS COR 625 Added Cane Detc Rail		2,728			
CTS COR 626 Ad HSS & Plt @ H Beam		2,134			
CTS COR 627 Add HSS Col @ Tickt Mac		1,236			
CTS COR 628 Add Beams and Embeds		4,143			
CTS COR 659 Add Grts at Sta Ag glas		1,052			
CTS COR 679 GI Cutos & Add Sp hds		11,725			
CTS COR 681 Crss Cut Cvrn SEM Excvn		30,001			
CTS COR 686 Es & GIs Enc SIf Clning		3,358			
CTS COR 917 Spriklr Hnging Method		25,001			
CTS COR 923 Esc Equp Room Size		0			
CTS Delete PGE Work at Vault 732		(17,518)			
CTS PCC 001 Delete DB on Stockton		(42,009)			
CTS PCC 169 JT Config Change		10,748			
CTS PCC 207 SEM Sequencing Changes		0			
CTS PCC 262 Cavern Wall Artwork		9,000			
CTS PCC 316 PSG 500 to 750 MCM		37,471			
CTS PCC 332 Add Lighting Artwork		34,124			
CTS PCC 347 PGE Permanent Elect		10,016			
CTS PCC 348 Omission of Metal Ring		112,141			
CTS PCC 349 Platform Column C1 Size		1,061			
CTS PCC 350 Escalator Raceways Mach		10,235			
CTS PCC 351 Trap primers for floor		36,340			
CTS PCC 352 Downspout Requirement		411			
CTS PCC 353 Elevators 1 & 2 Machine		0			
CTS PCC 355 FHC and Area of Refuge		7,250			
CTS PCC 364 Changes to Data Outlets		10,452			
CTS PCC 365 Headhouse Beam 240 Rein		(1)			
CTS PCC 378 Crosscut Tunnel Final L		(8,183)			
CTS PCC 380 Add Fire Hose Valves		10,170			
CTS PCC 383 Heating Refrigerating		121,909			
CTS PCC 388 Stair #5 Clear Width Di		2,724			
CTS PCC 404 Escalator & Stair Glass		500			
CTS PCC 409 Additional ATCS Conduit		20,438			
CTS PCC 412 Add a conduit for the N		(660)			
CTS PCC 415 Additional Reinforcemen	I	750			

Connecting people. Connecting communities.

Awarded NTE Amount Substantial Completion	\$839,676,400 6/29/2020				\$846,845,671 6/29/2020
	UMS	CTS	YBM	STS	COST REPORT NOTES
CTS PCC 416 Fiber Optic Conduit		7,561		010	NOTED
CTS PCC 433 Beam Reinforcement at I		10,185			
CTS PCC 438 Additional Reinforcemen		250			
CTS PCC 445 DSC Excavation of #7 PG		10,000			
CTS PCC 448 Booth Storage Cabinet		12,764			
CTS PCC 463 Relocation of Sump at E		34,673			
CTS PCC 476 Plaza Level Power Recep		9,034			
CTS PCC 492 Upper & Lower Mez Surev		1,689			
CTS PCC 493 CMU Walls		0			
CTS PCC 497 Tie in AT&T Conduit to		3,507			
CTS PCC 500 Existing Sewer Manhole		5,000			
CTS PCC 503 Concourse Level Column		12,133			
CTS PCC 506 Added Drain Pipe		251			
CTS PCC 507 Provide Core Drill & Co		0			
CTS PCC 513 Couplers at Elevator#4		3,031			
CTS PCC 517 Electrical Equipment Pa		10,000			
CTS PCC 523 Elev 1&2 Glass Wall Sup		0			
CTS PCC 524 EV Equipment Pad		7,982			
CTS PCC 526 Extnd HH Waterproofing		0			
CTS PCC 530 Equip Reloc Traction Pw		0			
CTS PCC 532 Reinforced Stairs 1-2-3		0			
CTS PCC 98 Slurry Wall Wr Proofing		0			
CTS PCC#25 Stairs 5, 6, 7 Mods		13,981			
CTS PCC258 Start PCN before Com PCS		0			
CTS-COR#201 Swr Line & Station Roof		18,831			
CTS-Delete Tree Planting		(1,984)			
CTS-PCC40 Plaza Surface Slab Pntrtn		2,439			
GEN PCC 183 Electric Power Elevator		,	15,787		
GEN PCC 189 Anti-Graffiti Film			543,733		
GEN PCC 33 End Platform Gate Revisi			28,702		
PCC 432 Station Agent Booth Slab Op		706	, -		
STS - PCC#28 Portal Dowels				(877)	
STS COR #88 Modify CBs and Culverts				2,198	
STS COR #92 PG&E Vault Conf 12 AWSS				28,780	
STS COR 090 Subsurface Obstrc				10,226	

Connecting people. Connecting communities.

Awarded NTE Amount Substantial Completion	\$839,676,400 6/29/2020				\$846,845,671 6/29/2020
	UMS	CTS	YBM	STS	COST REPORT NOTES
STS COR 093 12" Water Conf 12" Tee	01013	013	I DIVI	0	NOTES
STS COR 094 Unknown DB Conf 12" Wtr				0	
STS COR 1009 AWSS Lat Conflict				93,180	
STS COR 101 Cleaning for non-78" SW				29,453	
STS COR 1017 Increase Neoprn Pad le				1,118	
STS COR 1022 2" Traffic Sgnl Condui				714	
STS COR 1034 E live DT/MRY Ductbank				19,521	
STS COR 1045 78" Conc Cap Repair				9,691	
STS COR 1072 Raised Prtl Walkway				3,138	
STS COR 1075 U Wall Section Slab				2,001	
STS COR 1091 Conc Footing & PVC				776	
STS COR 1097 21" Sewer Bulkhead				6,669	
STS COR 1099 Cnflct with 24" casing				17,394	
STS COR 1100 E Swr Cnflt w/ 18" HDP				24,088	
STS COR 1104 Unkwn Aluminum Pipe				987	
STS COR 1116 Live Ductbank in Cnflt				7,500	
STS COR 1119 48" Corrg Pipe Cnflc				8,268	
STS COR 1140 Pothole 12" AWSS				2,011	
STS COR 1147 Utility Conflict				10,892	
STS COR 1150 Unkwn 18" Stl Line				1,158	
STS COR 1165 DSC - Unknown void				2,004	
STS COR 1172 DSC Utilities Conflict				8,699	
STS COR 1178 Extra Shoring - 36" FM				1,465	
STS COR 1179 Exst Pipes FM				885	
STS COR 1180 Unkwn Conc 10" FM				2,500	
STS COR 1187 Add Pothole WD POC				8,257	
STS COR 1189 Unkwn 12" AWSS Offset				2,662	
STS COR 1201 Unkwn Stl Conduits				12,500	
STS COR 1202 Acceleration 36" FM				86,018	
STS COR 1203 GSUC Delay Backfill				5,534	
STS COR 1212 Reloc Exst 10" SSFM				5,386	
STS COR 1214 Add WD POC Excav				4,643	
STS COR 1216 Traffic Signal Support				1,121	
STS COR 1217 Slurry Backfill Fiber				1,745	
STS COR 1219 MRY DB Confl w 36 FM	1			25,001	

Connecting people. Connecting communities.

Awarded NTE Amount Substantial Completion	\$839,676,400 6/29/2020				\$846,845,671 6/29/2020
		070	VDM	070	COST REPORT
STS COR 1233 Ext RR Ties Confl Sewe	UMS	CTS	YBM	<b>STS</b> 440	NOTES
STS COR 1233 EXLAR Ties Confli Sewe					
STS COR 1241 Unkin PVC Conduits STS COR 1251 Shal Utl Trak Slab				3,473	
STS COR 1251 Sharon Trak Slad				65,000	
STS COR 1261 Acceleration 36 FM				3,329	
STS COR 1262 12 WD Blowout STS COR 1266 Shallow Fiber DB				10,039	
				3,266 3,501	
STS COR 1268 FH Install NE 4th Brya				11,648	
STS COR 1271 Addl Parking Strip				932	
STS COR 1275 Golden State Repair STS COR 1276 Install Culvert 4th Br				932 (3,527)	
STS COR 1278 Install Curvent 4th Br				(3,527) 25,000	
STS COR 1278 MRT Vault Cables					
STS COR 1285 Unkn Utl Confl TD				3,020 375	
STS COR 1285 Unkn DB Confl TD				375	
STS COR 1288 Unkn DB Confl TD				1,817	
STS COR 1288 UNIT DB COM TD STS COR 1290 Traf Sig Box Confl				10,000	
STS COR 1290 That Sig Box Conflict				83,014	
STS COR 1295 CFORSE Connict STS COR 1296 PVC DB Sewer Conflict				3,170	
STS COR 1290 PVC DB Sewer Connict STS COR 1307 Dmg MH Confl Sewer				65,741	
STS COR 1307 Brick Sewer Conflict				20,532	
STS COR 1310 Concrete Kicker				1,237	
STS COR 1314 Unkn Stl CI Conflict				7,129	
STS COR 1319 48" Sewer MH Confl				3,168	
STS COR 1323 Utl Confl AWSS FH				14,282	
STS COR 1325 Tide Flex Confl DB				2,968	
STS COR 1328 Invest Swr Lateral				1,629	
STS COR 1331 Brick Wall Conflict				1,454	
STS COR 1333 Changes to Marquee				1,748	
STS COR 1351 Tele Volt Power				0	
STS COR 1364 Culvert Confl Trk Drn				1,001	
STS COR 1372 Conc Blkt AWSS Confl				1,432	
STS COR 1381 Poly Drain Confl MRY				558	
STS COR 1393 AWSS Restraint Req				5,001	
STS COR 1402 Subsurface Slab				732	
STS COR 1434 Unknown Duct Bank Conf				398	
	I			000	

Connecting people. Connecting communities.

Awarded NTE Amount Substantial Completion	\$839,676,400 6/29/2020				\$846,845,671 6/29/2020
	UMS	CTS	YBM	STS	COST REPORT NOTES
STS COR 1445 Unkwn Fiber Pave Reno		010		6,000	NOTES
STS COR 1446 PGE Vault Pave Reno				(1)	
STS COR 1492 Pave Reno 4th Brannan				1	
STS COR 1497 Pave Reno SW 4th Brann				1	
STS COR 1510 Sta Canopy Column Slee				2,501	
STS COR 1544 ATCS Sgnl Recmmndtion				1	
STS COR 1545 ATCS Signal Recommenda				1	
STS COR 1562 Curved Unistruts				1	
STS COR 1593 ATT MH 4th Brannan				4,001	
STS COR 1615 Public Safety Comms				1	
STS COR 1622 Exist Pull Box Ramp				501	
STS COR 1634 Sewer Confl Light Pole				1,000	
STS COR 164 DSC 8" AWSS Lat Conf 78				2,039	
STS COR 1689 Sump Pit Cover Redesig				1,001	
STS COR 1694 Plinth Confl w CB Scup				1	
STS COR 1700 Reject O&M Submittals				1	
STS COR 1709 SFFD Phones				25,001	
STS COR 1712 In-Service Drawings				20,001	
STS COR 1720 Walkway Tunnel Inserts				8,500	
STS COR 1739 Delete (4) gas line ca				(1)	
STS COR 1759 Platform IvI High OH &				1	
STS COR 1765 Add'l Electrical Labo				1	
STS COR 1782 ALL Access Cntrl & Int				0	
STS COR 1792 Damaged MH 1892 Mod to				0	
STS COR 1804 Structural Support Det				0	
STS COR 1816 Trackway Info for PAV				0	
STS COR 1870 PA Zones for PAV Softw				0	
STS COR 1873 PAV Headend Train Mvmt				0	
STS COR 1874 PAV Headend Train Mvmt				0	
STS COR 1876 OCC Facility Sys Cutov				0	
STS COR 211 SW conf AWSS 4th/Freelo				2,281	
STS COR 220 DSC Relocate MRY DB&VIt				0	
STS COR 297 TC for Track Work at 4t				90,150	
STS COR 367 DSC Conf w/ CP and FM				20,392	
STS COR 371 Conflicts w/ 12" AWSS				12,682	

Connecting people. Connecting communities.

Awarded NTE Amount Substantial Completion	\$839,676,400 6/29/2020				\$846,845,671 6/29/2020
	UMS	CTS	YBM	STS	COST REPORT NOTES
STS COR 392 Util at 4th-Town SW MH		013	I DIVI	6,623	NUTES
STS COR 401 AWSS Layout 4th/King				107,063	
STS COR 401 AWSS Layout 407/Ming STS COR 404 Contam Soil in MRY DB				4,681	
STS COR 404 Contain Son in Mich DB				200,760	
STS COR 416 Conc DB/wall/lines conf				40,892	
STS COR 447 Added Exc for SFWD POC				14,712	
STS COR 447 Added Exc for SFWD FOC STS COR 454 Addtl Conflicts w/ 8" W				101,775	
STS COR 454 Addit Conflicts w/ 8" WD Line				5,000	
STS COR 455 Conflicts w/ 8 WD Line STS COR 456 Conflicts w/ MRY Poles					
				10,000 551	
STS COR 475 Removal of Fiber Optic				26,087	
STS COR 484 New WD & AWSS Alignment					
STS COR 488 Tunnel Track Alignment				25,001	
STS COR 500 Tunnel Monuments				1,613	
STS COR 518 Wayside Signals				(1)	
STS COR 530 Tunnel Track Machine				10,032	
STS COR 533 Conc wall confl util				19,140	
STS COR 536 Util in Conf w 36" FM				33,144	
STS COR 559 Temporary Trolley Pole				2,945	
STS COR 567 Loct of Plinth Breaks				5,000	
STS COR 584 Debris confl w/ culvert				3,138	
STS COR 604 Duct Bank in conf. w se				(6,940)	
STS COR 609 Damaged MRY Conduit				10,896	
STS COR 615 Sump Pump Pit Cover				532	
STS COR 621 Additional WD Exc. per				13,147	
STS COR 623 Unkn Con Structure				1,483	
STS COR 632 Omit Unist & add Anr Bt				1,090	
STS COR 633 Ligting Arrrests Signal				(1)	
STS COR 641 SW delay due to conf ut				5,013	
STS COR 644 Wod Pier Cnf w AWSS				6,629	
STS COR 657 Tunnel Ca Bsn Dsn Chang				1,750	
STS COR 666 Ukn Con Vlt/con N36"				5,059	
STS COR 675 Dct bnk & 3" Gas Line				8,785	
STS COR 682 Shtdown #1 Rail Mods				4,716	
STS COR 683 Gas Ln & unkn Duct Bank				10,196	
STS COR 694 Tr Rts in con/car pipes				411	

Connecting people. Connecting communities.

Awarded NTE Amount Substantial Completion	\$839,676,400 6/29/2020				\$846,845,671 6/29/2020
					COST REPORT
	UMS	CTS	YBM	STS	NOTES
STS COR 699 Dct Bnk in Cnf w 36"FM				11,909	
STS COR 702 Brk Cs Bsn cnct w N Cuv				691	
STS COR 703 Tunl Wakway Expn jnts				193	
STS COR 737 Dct Bnk infc w AT&T Rem				1,228	
STS COR 751 Db in coflct 36" FM& MH				37,575	
STS COR 755 AWSS Material Delay				10,491	
STS COR 787 AT&T Dct Bnk InCw N 36"				17,500	
STS COR 788 Add Basin & Culvert				14,422	
STS COR 796 Woodn Piers Woodn Beams				5,001	
STS COR 807 Tunnel Invret Slab				6,599	
STS COR 813 Permissive Signal				5,001	
STS COR 826 DSC Swr Cap & I Beams				7,500	
STS COR 834 Thales ATCS TC Pwr Dist				(1)	
STS COR 849 brk Pen incof w 78" Swr				243	
STS COR 852 Caltrans Encrocmnt Prmt				(1)	
STS COR 865 Sd Swr Mnhl & 15" Sw Ln				7,501	
STS COR 873 Ex L3 DcBnk Incn Pv Ren				6,048	
STS COR 874 Inter Loc of MRY Dc Bk				10,000	
STS COR 890 Ex Pll Box Incon Crb Rm				1,501	
STS COR 893 Abnd Wtr Ser @St 175+21				341	
STS COR 909 PGE Gas Interruption				29,350	
STS COR 911 E SW Conf w 48" SW				4,816	
STS COR 920 Hoist Beam Supports CP5				(966)	
STS COR 926 E TS conduits conf w pa				5,000	
STS COR 927 E Gas Conf w N CB				1,500	
STS COR 929 MH Conf w SW Grout				7,149	
STS COR 930 SW Cracks Conf w Grout				2,500	
STS COR 931 Tree Removal				1,499	
STS COR 934 Revised Curb/Gutter				250	
STS COR 942 Radio Sys Prelim Design				1	
STS COR 945 Confl Sewer Bulkheads				2,501	
STS COR 954 Culvert Field Investiga				10,053	
STS COR 958 Trk Pave Change				(50,951)	
STS COR 962 4th/King Incomp Hrdwr				17,224	
STS COR 965 DB conf w 8" WL and Sle				51,447	

Connecting people. Connecting communities.

Awarded NTE Amount Substantial Completion	\$839,676,400 6/29/2020				\$846,845,671 6/29/2020
	UMS	CTS	YBM	STS	COST REPORT NOTES
STS COR 970 16" WL Installation	01013	013		38,111	NOTES
STS COR 974 Fldng frm Brkn Wtr Mn				9,305	
STS COR 976 Ex Unkwn Mnhl & Dct Bnk				12,881	
STS COR 979 (N) CB in Conf w/ (E) V				1,820	
STS COR 98 DSC MRY MH Conf w N CB				94,983	
STS COR 995 E 3" Asbs Conduit Cnflt				498	
STS COR 996 Prtl WI Cnflct w/ slab				2,053	
STS COR 999 E 18" Steel Pipe Confli				0	
STS Existing Fuel & Transite in MRY				7,051	
STS PCC 052 Deletion of ARS Pt II				(93,893)	
STS PCC 063 Del ATT/TSIC/PGE on 4th				(18,248)	
STS PCC 084 Removal of ATT DB & Vau				84,087	
STS PCC 095 Frame/Grate Change				(249)	
STS PCC 096 4th Street SW Slip Lini				414,478	
STS PCC 114 Stdpipe & Cond @ Portal				193,362	
STS PCC 117 PDS Signs Moun Brackt				25,017	
STS PCC 121 PG&E Pnts Streetlightig				141,319	
STS PCC 161 Delete Plat ESPBs				0	
STS PCC 206 Replace CCTV equipment				(157,632)	
STS PCC 223 4th and King Advnc Wrk				16,366	
STS PCC 224 Addn'l Water Line Work				131,327	
STS PCC 226 Axle Counter Boxes				69,296	
STS PCC 227 Paving for Temp Roadway				39,010	
STS PCC 232 WL at Welsh St				18,045	
STS PCC 236 Pavement Survey				1,146	
STS PCC 239 Excavate Duct Bank				28,240	
STS PCC 244 PDS Signs				(22,538)	
STS PCC 249 Add Water Line on 4th				26,876	
STS PCC 255 Sidewalk Restoration				20,645	
STS PCC 265 Phone Encl Blue Light				31,693	
STS PCC 278 Rev Track Crub Drain				153,848	
STS PCC 279 WD Work S 4th Brannan				42,020	
STS PCC 283 Power Dist Single Line				12,085	
STS PCC 311 Vetag Infrastructure				26,315	
STS PCC 313 Pave Reno Weekend				185,419	

Connecting people. Connecting communities.

Awarded NTE Amount Substantial Completion	\$839,676,400 6/29/2020				\$846,845,671 6/29/2020
	UMS	CTS	YBM	STS	COST REPORT NOTES
STS PCC 319 4th Bran Pave Reno Wknd		010		48,021	NOTED
STS PCC 331 Marguee Pole Changes				4,504	
STS PCC 359 4th Bryant Pave Wkend				0	
STS PCC 376R1 FiberPanels/Cabling				0	
STS PCC 377 Traffic Signal Change				0	
STS PCC 396 Additional Tunnel Light				214,800	
STS PCC 403 Curb Ramp Sidewalk Chan				26,468	
STS PCC 422 ATCS Switch Machine				0	
STS PCC 424 ATCS Conduits at CTS				15,000	
STS PCC 426 TCR Layout at CTS				0	
STS PCC 440 TCR Layout at UMS				0	
STS PCC 441 TCR Layout at YBM				0	
STS PCC 442R1 ATCS Wayside Equip Sta				0	
STS PCC 452 Invert Drain Pipe CTS				2,797	
STS PCC 475 Portal Intrusion Device				0	
STS PCC 527 Traffic Barrier Wall				0	
STS Track Switch Machine Change				73,769	
STS-FACO #48 Work Related St Lght				1,026	
UMS - DCW and Hose Bibbs	0			,	
UMS COR 102 Cap on 12 inch Water	26,281				
UMS COR 1074 Traffic Signal Footing	(5,052)				
UMS COR 1102 New 8" WD Tie-In	46,961				
UMS COR 1167 South Headwall Repair	32,501				
UMS COR 1190 Mtr Pedestal at Mrkt S	5,001				
UMS COR 1229 Granite Base Footing	1,001				
UMS COR 1299 E PG&E Vault at Ellis	15,587				
UMS COR 1301 Wtrprfing under 71 Ell	25,000				
UMS COR 1335 Scaffold @ NW Crnr Ell	2,500				
UMS COR 1353 Unknwn WD at Ellis	232				
UMS COR 1356 Unknwn Void at Ellis	523				
UMS COR 1366 Broken WD at Macy's	1,501				
UMS COR 1416 Brkrm Domestic Water	2,501				
UMS COR 1460 Removal of CB on UD302	401				
UMS COR 1479 Incorr Sewer Laterals	2,501				
UMS COR 1530 E Brick at Stairs 3&4	1,731				

Connecting people. Connecting communities.

Awarded NTE Amount Substantial Completion	\$839,676,400 6/29/2020				\$846,845,671 6/29/2020
	UMS	CTS	YBM	STS	COST REPORT NOTES
UMS COR 1629 Wind Load Requirements	22,501	010		010	NOTED
UMS COR 1645 Unkwn Steel Beam	251				
UMS COR 1657 Elev 3 & 4 Delay	5,001				
UMS COR 1672 Missing Branch Selecto	0				
UMS COR 1677 Damper Opening Curb	2,501				
UMS COR 1678 Elv 3 Emergency Door	(2,501)				
UMS COR 1684 Incompatible Door	501				
UMS COR 1705 Review of MEP Cordnatn	1,001				
UMS COR 1711 RFI Response Conflict	2,501				
UMS COR 1753 Stair Framing Conflict	0				
UMS COR 1761 Glass Roof Walk Sample	20,001				
UMS COR 1790 Asssit SFFD w Repair W	363				
UMS COR 1799 RFI 3862 Defective Con	0				
UMS COR 1800 Omitted Sply Fan & Fir	0				
UMS COR 307 Elevator Site Hazmat	8,581				
UMS COR 391 AT&T Duct Bank Conflict	2,728				
UMS COR 403 Waterproofing at BART	31,643				
UMS COR 492 Jet Grout at N.Headwall	25,001				
UMS COR 493 Steel Shape Inside Pile	12,501				
UMS COR 636 Bi-Fold Door Tube Steel	12,456				
UMS COR 660 Added Grommets at Booth	1,627				
UMS COR 747 NDSC Unidnfied Con Pile	3,591				
UMS COR 817 Odor at N. Concourse	50,000				
UMS PCC 007 Geoprobe Credit	(7,800)				
UMS PCC 027 Escalator Barricade	(4,614)				
UMS PCC 029 Concrete Wale Support	20,712				
UMS PCC 038 BART Instrmnt Transfer	22,640				
UMS PCC 078 Jet Grout at O'Farrell	5,662				
UMS PCC 118 Elevator Overhead Hoist	105,823				
UMS PCC 136 Transformer in Vault 31	12,500				
UMS PCC 150 S. HW Wale Connection	18,587				
UMS PCC 153 Geary Catch Basin	(2,685)				
UMS PCC 166 Revise Feeder Schedules	18,653				
UMS PCC 181 Plaza ADA Enhancements	41,221				
UMS PCC 184 Glass Floor Support	9,631				

Connecting people. Connecting communities.

Awarded NTE Amount Substantial Completion	\$839,676,400 6/29/2020				\$846,845,671 6/29/2020
	UMS	CTS	YBM	STS	COST REPORT NOTES
UMS PCC 193 Lightbox & Glazed Door	177,758	013		515	NOTES
UMS PCC 196 Exhust Fan & Escltr Cnt	15,657				
UMS PCC 198 Ellis Deck Vertical Joi	11,098				
UMS PCC 201 Door Alarm Points	0				
UMS PCC 213 Electrical at Ellis St.	(2,997)				
UMS PCC 215 Rmv Conduits in Casing	21,467				
UMS PCC 216 Waterproofing Drainage	7,745				
UMS PCC 217 POC for Drain Line	(36)				
UMS PCC 219 Add Data & Power Outlet	304,103				
UMS PCC 222 Delete PG&E Conduits	(6,180)				
UMS PCC 225 Add Two S.S Enclosures	0				
UMS PCC 228 Added 2"x4" conduits	8,348				
UMS PCC 230 Ellis AT&T Work	10,066				
UMS PCC 246 Fiber Optic Cable	4,307				
UMS PCC 253 Pltfrm Lvl Hdwl Wale Re	49,986				
UMS PCC 256 Platform Art	278,637				
UMS PCC 257 Mezz Lvl Hdwl Wale Rein	39,800				
UMS PCC 261 Pltfrm Lvl Intrnl Drain	40,489				
UMS PCC 263 LED artwork	58,196				
UMS PCC 271 Metal Deck Support	44,285				
UMS PCC 273 N Entrce Cncrs LvI HVAC	127,073				
UMS PCC 275 Drainage at Stairs 3&4	8,396				
UMS PCC 277 N Entrnc WD Connection	21,167				
UMS PCC 281 Power Infrastructure	68,160				
UMS PCC 291 Concourse Level Floor D	813,190				
UMS PCC 309 Bus Shelter on Geary	0				
UMS PCC 325 Escalator Slab Rebar	1,770				
UMS PCC 330 Water Services	41,061				
UMS PCC 335 Light Fixtures	8,880				
UMS PCC 336 Waterline Trench on Stk	60,544				
UMS PCC 339 - Escalator 7 & 8 Steel	10,993				
UMS PCC 342 3" Sleeve at Comm. Room	917				
UMS PCC 358 Obst. Impacting 12 AWSS	55,609				
UMS PCC 363 Ellis Entrance Finishes	184,287				
UMS PCC 367 Access at Platform Inv.	28,081				

Connecting people. Connecting communities.

Awarded NTE Amount Substantial Completion	\$839,676,400 6/29/2020				\$846,845,671 6/29/2020
		070	VDM	070	COST REPORT
UMS PCC 371 CN04 Electrical Room	UMS 28,903	CTS	YBM	STS	NOTES
UMS PCC 386 Sewer Conflict at OFA	5,024				
UMS PCC 391 Gutter Connections	2,875				
UMS PCC 418 Temporary Streelights	11,392				
UMS PCC 419 Power and Data Outlets	36,134				
UMS PCC 423 WD Gate Valve	2,743				
UMS PCC 437 Fire Rated Shaft atCN09	0				
UMS PCC 449 EVS FCP Control Panels	5,659				
UMS PCC 468 CMU Wall at Stair 3 and	8,676				
UMS PCC 469 Vapor Barrier Under Die	(5,889)				
UMS PCC 48.1 Sewer Line Conflict	70,157				
UMS PCC 483 BART So. Entrance Toppi	20,835				
UMS PCC 484 CN03B OH Coil Grille Su	2,500				
UMS PCC 490 Core & Sleeve Penetrati	29,987				
UMS PCC 494 Stair 3 Modifications	22,782				
UMS PCC 495 Reroute Spklers BART En	0				
UMS PCC 528 Add Data Outlets for Su	0				
UMS PCC 71 Rerouting of Slab Drains	655				
UMS PCC 81 Locate PG&E Conduits	699				
UMS-FACO #30 NDSC Inadequate CDF	180,785				
UMS-Relocation of Traffic Signal Co	16,138				
USG COR 1109 Plaza Conc Strs Rein	1,646				
USG COR 1117 Steel Bracing	981				
USG COR 259 Lead Paint on Columns	43,728				
USG COR 274 Shear Wall at Grid 10	34,473				
USG COR 293 Water on N.Concourse	916				
USG COR 777 Rvisd Bm Angle to Ceili	15,001				
USG COR 805 Fotngs 16A As Built Dim	2,803				
USG COR 808 Dimensions at Escalator	1,690				
USG COR 882 HSS Beam Termination	655				
USG COR 975 N Cncrs Invert Slab Slp	(903)				
USG COR 998 Class 1 Hazardous Soil	100,000				
USG Hydrant Relocation on Geary St.	29,072				
USG PCC 072 Rmval of Exstg Column	2,058				
USG PCC 080 Door Opngs in Shr Walls	29,906				

Connecting people. Connecting communities.

Awarded NTE Amount Substantial Completion	\$839,676,400 6/29/2020				\$846,845,671 6/29/2020
	UMS	СТЅ	YBM	STS	COST REPORT NOTES
USG PCC 101 Elev. Machine Rooms	3,561	013		313	NOTES
USG PCC 106 Edge of Slab for 8" Con	19,946				
USG PCC 108 Con Wok chges du to DSC	144,011				
USG PCC 109 Rein Dtls for Struc Con	72,077				
USG PCC 112 Glass Walk Roof System	7,872				
USG PCC 113 Elv/Esc Pit Floor Slope	10,440				
USG PCC 116 Demo Column, Const Beam	21,094				
USG PCC 125 Foot,SOG & Str St Chang	26,637				
USG PCC 128 Dowls of Rbar Conn Dtls	85,095				
USG PCC 129 Escalator Work Point	180,264				
USG PCC 133 Sheet Metal HVAC Duct	23,551				
USG PCC 134 Temp South Wall Support	45,134				
USG PCC 142 Storage Light & Elect.	13,043				
USG PCC 143 Wall Conn, at GL 10/B	2,953				
USG PCC 157 Plaza Level Vent Shaft	3,750				
USG PCC 164 GL 14 Waterproofing	34,037				
USG PCC 165 Arch. Precast Support	45,353				
USG PCC 174 Fan Trench Strut Clar.	4,405				
USG PCC 175 Drainage Under Slab	1				
USG PCC 185 Wall at Line 10 and Hyd	5,417				
YBM COR 1146 Traction Power Neg.	,		24,468		
YBM COR 1151 Steel Pipe & Steel Bea			147,278		
YBM COR 1155 Live AT&T Cable			10,000		
YBM COR 1334 Added Reinforcing Type			13,449		
YBM COR 1337 Added Shear Key at Hea			3,751		
YBM COR 1348 Added Rebar Dowels int			1,979		
YBM COR 1349 DSC Confl w/(E) TS Box			2,001		
YBM COR 1454 Changes to Heat Recove			6,001		
YBM COR 1458 (E) 24" Conflict w/SSFM			30,000		
YBM COR 1529 Changes to PG&E Power			7,500		
YBM COR 1537 Special Traffic Permit			7,500		
YBM COR 1540 Comm Conduit Conflict			7,501		
YBM COR 157 1-in Gas service break			11,992		
YBM COR 1578 Added Drain Rock aroun			51		
YBM COR 1595 Details for Crystalliz			0		

Connecting people. Connecting communities.

Awarded NTE Amount Substantial Completion	\$839,676,400 6/29/2020				\$846,845,671 6/29/2020
	UMS	стѕ	YBM	STS	COST REPORT NOTES
YBM COR 1603 Door Openings at stati		010	25,000	010	NOTED
YBM COR 1618 Instrum & Cntrl for HV			0		
YBM COR 1626 Added Beams at Skyligh			145,000		
YBM COR 1681 Stop Wk Notice Tractio			51		
YBM COR 1715 Oversized CMU Support			51		
YBM COR 1740 Conflict w/Traffic Sig			3,750		
YBM COR 1779 Access Pnl @ SFFD Emer			37,500		
YBM COR 1783 Stop Work - Install Tr			250		
YBM COR 1787 48 VDC Station Control			0		
YBM COR 1809 Headhouse SE Roof Drai			0		
YBM COR 1813 Relocate CC LvI SC222			0		
YBM COR 1829 Reloc. of MCC-JF			0		
YBM COR 1836 Design of Beam 101			0		
YBM COR 1837 Mezz Lvl Sec 3 Shaft			0		
YBM COR 1841 PC & E Smart Meter Inf			0		
YBM COR 1869 Design of Plaza & Side			0		
YBM COR 1877 Review of Access Contr			0		
YBM COR 390 Chip Mezzanine Headwall			30,003		
YBM COR 691 Add Gurdrl to Str 5&6			22,501		
YBM COR 825 Tunnel Seg Steel Fibers			31,699		
YBM COR 939 Broken Water Dept. Line			37,411		
YBM COR 949 Escalator Raceways			(1)		
YBM COR 955 Form saver-Coupler Mods			152,953		
YBM COR 960 N & S Head WI Rbr Chng			32,014		
YBM PCC 056 OCS Pole Foundations			46,623		
YBM PCC 061 Escalator Pit Provision			96,670		
YBM PCC 126 Changes to Kiosks			28,400		
YBM PCC 130 HVAC VRV's			5,288		
YBM PCC 132R Raise Pit Floor Elev 4			30,000		
YBM PCC 140 Stair 3, Escalators 1&2			17,899		
YBM PCC 145 Stair 7/Escalators 3, 4			38,745		
YBM PCC 148 Elev.3, 4 Hoist Beam MP			11,888		
YBM PCC 159 PG&E Ductbank Changes			(5,001)		
YBM PCC 168 Swing Gates Attachment			89,086		
YBM PCC 171R1 Additional PTZ CCTV			10,173		

Connecting people. Connecting communities.

warded NTE Amount Ibstantial Completion	\$839,676,400 6/29/2020				\$846,845,672 6/29/202
	UMS	СТЅ	YBM	STS	COST REPORT NOTES
YBM PCC 187R4 Escala. 1-4 HVAC chang		013	50,000	313	NOTES
YBM PCC 202 YBM Mezz Light Fixtures			43,741		
YBM PCC 21 Delete Instrument & Monit			(25,098)		
YBM PCC 210 Elev 1&2 MRL to Hydraul			(5,450)		
YBM PCC 268 Rstroom Fclty Wall Revs		1,574	(0,400)		
YBM PCC 305R1 Signage Revisions		1,074	0		
YBM PCC 310 Revisions to Platform E			8,827		
YBM PCC 312R SS Bent Plate, Terraz			150,000		
YBM PCC 318 Station Door Hardware M			776,302		
YBM PCC 328 Platform IvI metal wall			100,000		
YBM PCC 361 Station Agent Booth Det			87,724		
YBM PCC 362 Rev. to Platform Displa			2,500		
YBM PCC 366 Survey of Elevations of			3,481		
YBM PCC 369 Rev. to Wind Load Resi			19,773		
YBM PCC 37R1 SFAC Node Sculpture			39,500		
YBM PCC 384 Add Concrete Cap Beams			31,412		
YBM PCC 393 Doors-Beam Conflict			17,162		
YBM PCC 41 Install #7 Box Clementin			(5,545)		
YBM PCC 420 Rerouting of HVAC Ducts			0		
YBM PCC 427 Sound Attenuator Changes			0		
YBM PCC 430 Replace Cementitious TS			96,429		
YBM PCC 435 Sequencing of Mezz. bea			14,215		
YBM PCC 444 Smoke Partition Coffer			47,932		
YBM PCC 447 Added Curb @ Elev 3 & 4			12,963		
YBM PCC 450 Install Infill Slab			28,047		
YBM PCC 460 Howard, Folsom, Clement			19,355		
YBM PCC 498 Install Steel Corbel			61,871		
YBM PCC 499 Added Per. Fence Curb R			0		
YBM PCC 508 Provide Core Drill and			32,180		
YBM PCC 510 Type F1A and F1B Light			10,120		
YBM PCC 516 Moisture Vapor Treatmen			0		
YBM PCC 59R Pavers Basis of Design			3,758		
YBM PCC 79 Install 12in WM to Howar			299,991		
YBM PCC 82 Delete Scope Due to Hote			(19,513)		
YBM PCC 85R2 Ticketing Hall Changes			28,793		

Connecting people. Connecting communities.

Awarded NTE Amount Substantial Completion	\$839,676,400 6/29/2020				\$846,845,671 6/29/2020
	UMS	стѕ	YBM	STS	COST REPORT NOTES
Proposed Contract Change (PCC)					
CTS PCC 119 Pltform LvI Wall Art In		(1)			
CTS PCC 135 Esc 5/6 Addl Supp Locs		41,837			
CTS PCC 389 Dust Monitor for Gordon		8,500			
CTS PCC 458 Upsize Main Breaker Tri		250			
CTS PCC 471 Additional 120 VAC Powe		3,500			
CTS PCC 486 Structural Slab Changes		5,000			
CTS PCC 521 Add Vapor Barrier		10,000			
CTS PCC 529 Add Disconnect Switches		2,500			
CTS PCC 535 GFRC Supoprt Steel at C		60,000			
CTS PCC 539 Light Fixture Spprt Ste		22,500			
GEN PCC 421R1 Delete SFFD Fire Tele				(158,500)	
STS PCC 160 ATCS Change Reverse Run				37,500	
STS PCC 240 Conduit SFDT Reroute				9,651	
STS PCC 248 Restab Trac Pwr Ductban				10,000	
STS PCC 250 Add 2" TP Riser Conduits				10,000	
STS PCC 264 Track Drainage Mod				(7,500)	
STS PCC 266 Track Curb Type Mod				(334)	
STS PCC 276 Traffic Signal Changes				2,500	
STS PCC 280 Pavement Reno Delete				(120,382)	
STS PCC 288 Delete Video Display				(1,250)	
STS PCC 306 Adv Track Slab Excav				2,500	
STS PCC 308 Crossover Rail Bonding				1,500	
STS PCC 459 Plinth Conflict at CTS				15,000	
STS PCC 474 Lenox Rm payout and Pow				13,620	
STS PCC 546		0			
STS PCC 551 4th Brannan Refuge Area				25,000	
UMS MRY Duct Bank-West	27,491				
UMS PCC 221 Slab Interaction	3,750				
UMS PCC 225 Add Two S.S. Enclosures	2,933				
UMS PCC 245 Ventilation Fan Buttons	(101)				
UMS PCC 272 PG&E Vaults on Ellis St	1,000				
UMS PCC 292 USG Mechanical Room	15,000				
UMS PCC 295 Geary Bulb Out	12,500				
UMS PCC 296 Water Meter on Ellis St.	(1,001)				

Connecting people. Connecting communities.

Awarded NTE Amount Substantial Completion	\$839,676,400 6/29/2020				\$846,845,671 6/29/202
	UMS	СТЅ	YBM	STS	COST REPORT NOTES
UMS PCC 299 South Concourse Opening	5,199	010		010	NOTED
UMS PCC 303 USG Ramp Island	5,000				
UMS PCC 317 Sidewalk on Geary St.	(10,001)				
UMS PCC 329 AWSS and Slurry Wall OFA	4,709				
UMS PCC 344 PG&E Streetlights	2,501				
UMS PCC 354 Signals at Geary	2,500				
UMS PCC 370 CMU Wall Deck	11,927				
UMS PCC 374 Deck at Platform Strut	20,001				
UMS PCC 385 WD Kill Holes at OFA	11,228				
UMS PCC 392 Water Services on Stktn	2,500				
UMS PCC 413 Traffic Signals	5,000				
UMS PCC 428 Bart Ceiling	(10,001)				
UMS PCC 431 Deletion of Deck	(5,001)				
UMS PCC 434 GEN Swithgear Nameplate	2,546				
UMS PCC 462 Beam 95 Connection Deta	15,455				
UMS PCC 465 R1 WL for Florist Booth	10,000				
UMS PCC 478 Temp Doors for MZ09, MZ	2,275				
UMS PCC 480 TS on PGE Poles	5,000				
UMS PCC 511 Concourse Utility Chase	5,000				
UMS PCC 514 Storage Rm Sprinklers	24,290				
UMS PCC 519 Add CN05A Exit Sign	5,000				
UMS PCC 522 Provide 4-Way FDCs	2,500				
UMS PCC 94 Clean out MRY Ductbank	10,000				
UMS-PCC 466 Remove Equipment and Mat	5,000				
USG PCC 111 Conc Cemo & Rev Con Dtl	5,001				
USG PCC 123 South Wall Ground Beams	5,000				
USG PCC 147 Geary Streetlight	12,500				
USG PCC 155 16-D Footing Demoltion	0				
USG PCC 156 CMU Footings	3,503				
USG PCC 199R-1 Delete Bm and PIntrs	(18,051)				
USG PCC 89 E. Light Pole Foundation	1,250				
YBM PCC 152R1 Elevator 1 & 2 changes			50,001		
YBM PCC 301 Remove directional door			(5,771)		
YBM PCC 455 Upsized UPS Feeder and			10,000		
YBM PCC 536 Access Control Systems			160,000		

Connecting people. Connecting communities.

### Contract Modification/Trend Log - Contract 1300 Stations

Awarded NTE Amount Substantial Completion	\$839,676,400 6/29/2020				\$846,845,671 6/29/2020
	UMS	СТЅ	YBM	STS	COST REPORT NOTES
YBM PCC 542 Add Data Outlets for Se			7,500		
YBM PCC 545 Conflict btw Plaza & Be			37,500		
Approved	7,052,370	11,599,633	3,098,521	(14,581,253)	
Contract Modification	, ,		, ,		
CMod # 14 YBM COR 036, 078			58,526		
CMod #017 CTS CORs 001 053 & 069		54,322	,		
CMod #018 CTS PCC 012		60,248			
CMod #021 STS CORs 48/52/114/233/252		,		18,221	
CMod #025 - Various CORs			59,113	,	
CMod #026 YBM COR 072			84,509		
CMod #027 UMS PCC 092	0		,		
CMod #028 CTS PCC 017.1		97,743			
CMod #029 STS PCC 009.1				(143,668)	
CMod #033 CTS Various CORs		56,422			
CMod #034 CTS Various CORs		19,334			
CMod #035 STS PCC 077		-		11,147	
CMod #037 CTS Various CORs		8,886			
CMod #038 STS Various CORs				52,553	
CMod #039 UMS Various CORs	23,271				
CMod #040 YBM Analytical Soil Test			3,655		
CMod #049 STS DSC CORs				136,728	
CMod #050 STS DSC CORs				67,036	
CMod #053 STS DSC CORs				17,035	
CMod #081 Various DSC CORs & PCCs			57,886		
CMod #082 YBM COR 385			21,170		
CMod #083 YBM Various Changes			27,270		
CMod #084 YBM Various Changes			12,156		
CMod #085 YBM COR 086 Existing AT&T			156,831		
CMod #086 YBM COR 1106			1,897		
CMod #1 BART Elevator Option 1 @ Pow	90,000				
Cmod #10 YBM PCC 042			64,287		
CMod #100 UMS PCC 102 Fire & Life	48,149				
CMod #101 YBM COR 75 Slurry Wall			22,423		
CMod #102 STS PCC 410 ATCS Ext Cable				125,412	
CMod #103 UMS PCC 345 Lead Paint	221,766				

22 of 25

Connecting people. Connecting communities.

Awarded NTE Amount Substantial Completion	\$839,676,400 6/29/2020				\$846,845,671 6/29/2020
	UMS	СТЅ	YBM	STS	COST REPORT NOTES
CMod #104 CTS Soil CMod Suppl CMOD19		1,621,173			
CMod #105 UMS Schedule Recovery	732,979				
CMod #106 CTS COR 1080 Acceleration		970,131			
CMod #107 YBM PCC 446 COR 1425			1,500,787		
CMod #108 STS Various Changes				50,400	
CMod #109 YBM 109 Various CORs			33,471		
CMod #11 UMS PCC 002	12,997				
CMod #110 UMS COR 251 770 779 781	118,911				
CMod #111 STS PCC 457 Traffic Signal				38,012	
CMod #112 UMS Various Changes	337,401				
CMod #113 STS Various Changes				103,369	
CMod #114 YBM Various CORs			99,028		
CMod #115 CTS Various Force Accounts		25,026			
CMod #116 UMS COR 034/CCC 004 Type B	627,081				
CMod #117 YBM Various PCCs			111,027		
CMOD #118 YBM Various PCCs & CORs			421,616		
CMod #12 STS Traffic Control				1,032,302	
CMod #13 CTS COR 006		57,707			
CMod #15 YBM COR 196			3,178		
CMod #16 UMS COR 184	8,261				
CMod #19 CTS COR 007, 026		2,274,225			
CMod #20 YBM PCC 047 and 45			364,562		
CMod #22 UMS PCC 045, 046	16,198				
CMod #23 UMS PCC 058	63,838				
CMod #3 CTS Work Safely Ard Power Po		25,956			
CMod #30 YBM Various CORs			334,165		
CMod #31 UMS COR 595	53,701		,		
CMod #32 YBM Various PCCs	, , , , , , , , , , , , , , , , , , ,		92,934		
CMod #36 YBM Conflict with Waterline			14,484		
CMod #4 CTS-Force Account Change Or		130,000	,		
CMod #41 YBM Class 2 Conta. Material		,	40,250		
CMod #42 UMS Addl. Service Conduits	36,873		,		
CMod #43 UMS D85 Structural Pile	65,188				
CMod #44 UMS Grade 50 Steel	572,884				
CMod #46 YBM/CTS/UMS S.walk Hatches	,		35,489		

Connecting people. Connecting communities.

warded NTE Amount ubstantial Completion	\$839,676,400 6/29/2020				\$846,845,671 6/29/202
	UMS	стѕ	YBM	STS	COST REPORT
CMod #47 UMS Roof Deck Schedule	76,124	013	T DIVI	313	NOTES
CMod #48 UMS Undgrnd. Storage Tanks	97,817				
CMod #5 YBM Deletion of Comp Groutin	57,017		(1,833,869)		
CMod #51 YBM Various CORs and PCCs			24,875		
CMod #52 YBM Undgrnd. Storage Tanks			167,393		
CMod #54 UMS USG Underpinning	732,157		107,000		
CMod #55 YBM Archeological Discovery	702,107		102,734		
CMod #56 YBM Contaminated Material			106,923		
CMod #57 STS Crossover Materials			100,020	21,245	
CMod #58 STS DSC CORs				90,081	
CMod #59 CTS DSC CORs		66,592		50,001	
CMod #6 CTS Plaza Constr Supt Servi		75,000			
CMod #60 UMS USG Two Fuel Tanks	61,312	10,000			
CMod #61 YBM Various CORs	01,012		207,181		
CMod #62 UMS Wales and Waterproofing	277,714		207,101		
CMod #63 CTS DSC CORs	211,111	38,025			
CMod #64 STS DSC CORs and SFWD		00,020		52,570	
CMod #65 UMS Various CORs and PCCs	10,320			02,010	
CMod #66 STS Sewer Notching	10,020			66,949	
CMod #67 UMS Solar/Low-e Coating	23,290			00,010	
CMod #68 STS Various CORs	,			59,555	
CMod #69 UMS Various CORs	49,682			00,000	
CMod #70 YBM Various CORs	,		178,079		
CMod #71 UMS Haz and Asbestos Abate	81,907				
CMod #72 YBM COR 249. 566			74,694		
CMod #74 UMS PCC 39 12" Wtrln Reloc	336,236		,		
CMod #75 UMS COR 060 New 8" Wtr Line	58,672				
Cmod #76 YBM COR 806 Gardril credits	, -		(9,611)		
CMod #77 STS Various Changes				56,629	
CMod #78 STS Various DSC CORs				191,175	
CMod #79 STS PCC 014 Traffic Signal				242,427	
CMod #80 STS Add'I Work to DSCs CORs				111,701	
CMod #87 CTS Var Slurry Wall Changes		3,596,000		-	
CMod #88 STS Various COR Misc Work				38,346	
CMod #89 YBM CORs 390,485 & 848			85,095		

Connecting people. Connecting communities.

Awarded NTE Amount Substantial Completion	\$839,676,400 6/29/2020				\$846,845,671 6/29/2020
	UMS	стѕ	YBM	STS	COST REPORT NOTES
CMod #9 YBM COR 10,15,16,18,20,25			126,663		
CMod #90 CTS DRB Reimbursement		1,296,364	·		
CMod #91 YBM PCC 069			84,537		
CMod #92 CTS PCC 233 & 26		1,126,478	·		
Cmod #93 STS Coordinate of ATCS Work				(18,036,709)	
Cmod #94 UMS Various Changes	46,057			, ,	
CMod #95 UMS Bart Elv Opt 2 Add Cost	400,000				
Cmod #96 UMS Comp Grout Quantities	775,000				
CMod #97 STS COR 322 Tunnel Cleaning				399,000	
CMod #98 YBM PCC 76 AWSS SSFM			163,113		
Cmod #99 UMS Various Changes	996,584				
CMod 073 - PCC 066 PB				96,516	
CMOD 24 STS PCC 23				108,053	
CMod#7 STS FACOs 016, 017 &COR 009				80,170	
CMod#8 STS PCC 006 ATT MH, PB&Trench				225,208	
STS CMod 045 PCC 008 Tunnel Lowering				107,285	
Grand Total	12,498,013	13,086,436	7,501,332	(10,827,276)	

#### 7.6 BUDGET REVISIONS: REPORT SORTED BY CONSTRUCTION PACKAGES & SOFT COSTS

								Report Period	l: August 2019
			July 2019			August 2019			
Group by Contract & SCC	CATEGORY ITEM	July 2019 Base	July 2019 Allocated Contingency	July 2019 Base + Allocated Contingency (YOE)	August 2019 Base	August 2019 Allocated Contingency	August 2019 Base + Allocated Contingency (YOE)	BUDGET TRANSFERS [August 2019] vs. [July 2019]	Cost Report Notes
110-50	CONSTRUCTION CONTRACT PACKAGES	1,170,150,806	16,375,636	1,186,526,442	1,170,572,422	15,954,020	1,191,368,392	0	
1250	UTILITY RELOCATION PACKAGE #1 Contract 1250 Form B Credit	12,134,906 (2,275,419)		12,134,906 (2,275,419)	12,134,906 (2,275,419)		12,134,906 (2,275,419)	0	
1251	UTILITY RELOCATION PACKAGE #2 Contract 1251 Form B Credit	20,744,696 (7,618,412)		20,744,696 (7,618,412)	20,744,696		20,744,696 (7,618,412)	0	
1252	GUIDEWAY TUNNEL Contract 1252 Form B Credit	233,511,253 (254,050)	0	233,511,253 (254,050)	233,511,253 (254,050)	0	233,511,253 (254,050)	0	32
1300	CN1300 STATIONS TOTAL	846,424,055	15,215,636	861,639,691	846,845,671	14,794,020	861,639,691	0	33
1253: UMS	UNION SQUARE/MARKET STREET STATION [UMS]	301,082,960	12,947,630	314,030,590	301,082,960	12,947,630	314,030,590	0	
UNIS	UMS 1253 Form B Credit	(528,370)		(528,370)	(528,370)		(528,370)	0	
1254: CTS	CHINA TOWN STATION [CTS] CTS 1254 Form B Credit	259,167,443 (451,703)	(1,599,633)	257,567,810 (451,703)	259,167,443 (451,703)	(1,599,633)	257,567,810 (451,703)	0	
1255: YBM	YERBA BUENA/ MOSCONE STATION [YBM]	160,765,905	2,323,096	163,089,001	161,187,521	1,901,480	163,089,001	0	
1256: STS	YBM 1255 Form B Credit SURFACE TRACKWORK & SYSTEMS [STS] STS 1256 SFPUC SEWER MAIN CREDIT	(100,000) 125,407,747 (2,925,296)		(100,000) 126,952,290 (2,925,296)	(100,000) 125,407,747 (2,925,296)	1,544,543	(100,000) 126,952,290 (2,925,296)	0 0 0	
OTHER	STS 1256 Form B Credit OTHER CONSTRUCTION TOTAL	(1,000,000) <b>72,489,146</b>	1,160,000	(1,000,000) 73,649,146	(1,000,000) 77,331,096	1,160,000	(1,000,000) 78,491,096	4,841,950	
	PUBLIC ART PROGRAM	8,175,555	1,160,000	9,335,555	8,175,555	1,160,000	9,335,555	(0)	
10 09	CN1300 JOB READINESS PROGRAM - OUTREACH	1,060,000	1,100,000	1,060,000	1,060,000	1,100,000	1,060,000	0	33
40.02	MISC. CONSTR CONTRCT WK (TRACTION POWER FOR 1251)	258,202		258,202	258,202		258,202	0	
40.01	CONTRACT 1300 SOIL PROCESS	500,000		500,000	500,000		500,000	0	34
50.01	THALES T&S ATCS	487,972		487,972	487,972		487,972	0	
50.01	CN1266-2 Advanced Train Control System (ATCS) - Implementation	14,611,285		14,611,285	14,611,285		14,611,285	0	34a
	CN1266-1 Advanced Train Control System (ATCS) - Equipment	3,425,424		3,425,424	3,425,424		3,425,424	0	34a
50.06	MTA FARE COLLECTION EQUIPMENT	5,400,000		5,400,000	5,400,000		5,400,000	0	
50.06	BART FARE COLLECTION EQUIPMENT	700,000		700,000	700,000		700,000	0	

#### 7.6 BUDGET REVISIONS: REPORT SORTED BY CONSTRUCTION PACKAGES & SOFT COSTS

								Report Period	d: August 2019
	July 2019 August 2019								
Group by Contract & SCC	CATEGORY ITEM	July 2019 Base	July 2019 Allocated Contingency	July 2019 Base + Allocated Contingency (YOE)	August 2019 Base	August 2019 Allocated Contingency	August 2019 Base + Allocated Contingency (YOE)	BUDGET TRANSFERS [August 2019] vs. [July 2019]	Cost Report Notes
40.02	JOB ORDER CONTRACTS (JOCS) - CONSTRUCTION	447.055		447.055	447.055		447.055		
40.08	AON RISK INSURANCE	117,255 25,094,436		117,255 25,094,436	117,255 25,094,436		117,255 25,094,436	0	34b
	PUBLIC AGENCIES UTILITY	25,094,450		23,094,430	25,094,430		25,094,450	0	546
	COORDINATION	3,713,215		3,713,215	3,713,215		3,713,215	0	
	DEPARTMENT OF PARKING AND	0,710,210		5,715,215	5,715,215		3,713,213	0	
40.02	TRAFFIC (DPT)	1,200,000		1,200,000	1,200,000		1,200,000	0	
	UNION SQUARE/ MARKET STREET	1,200,000		1,200,000	1,200,000		1,200,000	<b>0</b>	
50.03	STATION POWER FEED	2,959,826		2,959,826	2,959,826		2,959,826	0	
50.03	UNION SQUARE/ MARKET STREET STATIONS PERMANENT POWER	(2,350,000)		(2,350,000)	(2,350,000)		(2,350,000)	0	
50.03	CHINATOWN STATION POWER FEED	2,959,826		2,959,826	2,959,826		2,959,826	0	
50.03	CHINATOWN STATION PERMANENT POWER	(2,350,000)		(2,350,000)	(2,350,000)		(2,350,000)	0	
50.03	YERBA BUENA/ MOSCONE STATION [YBM] POWER FEED	3,125,222		3,125,222	3,125,222		3,125,222	0	
	YERBA BUENA/ MOSCONE STATION [YBM] PERMANENT POWER	(2,368,540)		(2,368,540)	(2,368,540)		(2,368,540)	0	
50.03	SURFACE STATION POWER FEED	11,839		11,839	11,839		11,839	0	
	COMMUNICATION CONNECTION COSTS	5,757,629		5,757,629	5,757,629		5,757,629	0	
50.05	CSP Radio Design	0		0	641,950		641,950	641,950	34c
50.05	CSP Radio Cable	0		0	377,788		377,788	377,788	34c
50.05	CSP Radio Design Procurement	0		0	3,822,212		3,822,212	3,822,212	34c
60	ROW, LAND, EXISTING IMPROVEMENTS	32,246,321	0	32,246,321	32,246,321	0	32,246,321	0	
60.01	PURCHASE OR LEASE OF REAL ESTATE	30,065,810	0	30,065,810	30,065,810	0	30,065,810	0	35
160 02	RELOCATION OF EXISTING HOUSEHOLDS	2,180,511		2,180,511	2,180,511		2,180,511	0	
70	VEHICLES	16,800,000	0	16,800,000	16,800,000	0	16,800,000	0	
	LIGHT RAIL	16,800,000	0	16,800,000	16,800,000	0	16,800,000	0	36
	PROFESSIONAL SERVICES	312,781,539	18,221,079	331,002,618	329,644,196	1,358,422	331,002,618	(0)	
	PRELIMINARY ENGINEERING	46,202,674		46,202,674	46,202,674		46,202,674	0	
	FINAL DESIGN	61,318,331		61,318,331	61,318,331		61,318,331	0	
120 03	PROJECT MANAGEMENT FOR DESIGN & CONSTRUCTION	89,012,545	13,905,845	102,918,390	89,244,281	0	89,244,281	(13,674,109)	36a

#### 7.6 BUDGET REVISIONS: REPORT SORTED BY CONSTRUCTION PACKAGES & SOFT COSTS

								Report Period	d: August 2019
			July 2019			August 2019			
Group by Contract & SCC	CATEGORY ITEM	July 2019 Base	July 2019 Allocated Contingency	July 2019 Base + Allocated Contingency (YOE)	August 2019 Base	August 2019 Allocated Contingency	August 2019 Base + Allocated Contingency (YOE)	BUDGET TRANSFERS [August 2019] vs. [July 2019]	Cost Report Notes
IXO 04	CONSTRUCTION ADMINISTRATION & MANAGEMENT	93,360,379	2,956,812	96,317,191	109,991,299	0	109,991,299	13,674,108	36a
80.05	INSURANCES	6,800,000		6,800,000	6,800,000		6,800,000	0	
80.06	LEGAL: PERMITS. REVIEW FEES BY OTHER AGENCIES	8,212,604		8,212,604	8,212,604		8,212,604	0	
80.07	SURVEYS, TESTING, INVESTIGATION. INSPECTION	933,100		933,100	933,100		933,100	0	
80.08	START-UP	6,941,907	1,358,422	8,300,329	6,941,907	1,358,422	8,300,329	0	
	ALL SCC CATEGORIES 10 TO 80	1,531,978,667	34,596,715	1,566,575,382	1,549,262,939	17,312,442	1,576,259,281	4,841,950	37
90	UNALLOCATED CONTINGENCIES			11,724,622			6,882,672	(4,841,950)	38
	TOTAL PROJECT COST 10 TO 100			1,578,300,003			1,583,141,953		
	TOTAL CONTINGENCY			46,321,337			24,195,114		
				25,000,000			25,000,000		
	BELOW OR ABOVE MINIMUM			21,321,337			(804,886)		

Connecting people. Connecting communities.

SFMTA Municipal Transportation Agency

COST STATUS BY CATEGORY	SCC CODES	Sum of Supplemental 2013 Budget	BUDGET July 2019	BUDGET TRANSFERS	BUDGET August 2019	Sum of August 2019	Remaining Budget (Column H- Column I)	August 2019 EAC	Contingency	Cost Report Notes
		A	В	С	D	E	F	G	Н	
GUIDEWAY & TRACK										
ELEMENTS	SCC 010	282,227,872	284,261,448	-	284,261,448	278,699,858	5,561,591	284,446,545	0	39
STATIONS, STOPS,										
TERMINALS, INTERMODAL	SCC 020	573,099,645	574,016,727	(421,616)	573,595,111	488,142,938	85,452,173	566,355,475	14,794,020	39
SITEWORK & SPECIAL										
CONDITIONS	SCC 040	235,514,097	232,452,441	421,616	232,874,057	230,802,060	2,071,997	238,049,931	1,160,000	39
SYSTEMS	SCC 050	90,774,397	95,795,826	4,841,950	100,637,776	43,820,850	56,816,927	101,651,654		39
ROW, LAND, EXISTING										
IMPROVEMENTS	SCC 060	37,511,799	32,246,321	-	32,246,321	30,648,969	1,597,352	32,246,321		
VEHICLES	SCC 070	26,385,653	16,800,000	-	16,800,000	11,929,247	4,870,753	16,800,000	0	
PRELIM ENGINEERING	SCC 080.01	46,202,673	46,202,674	-	46,202,674	46,202,675	(1)	46,202,674		
FINAL DESIGN	SCC 080.02	61,137,604	61,318,331	-	61,318,331	61,199,308	119,023	61,318,331		
PM FOR DESIGN &										
CONSTRUCTION	SCC 080.03 - 080.04	197,146,664	199,235,580	(0)	199,235,580	181,081,487	18,154,093	199,235,580	0	39
OTHER PROF SRVCS	SCC 080.05 - 080.08	24,416,118	24,246,033	-	24,246,033	12,833,619	11,412,414	22,887,611	1,358,422	
UNALLOC CONTINGENCY	SCC 090	3,883,480	11,724,619	(4,841,950)	6,882,669		6,882,669		6,882,672	39
Grand Total		1,578,300,000	1,578,300,000	(0)	1,578,300,000	1,385,361,008	192,938,992	1,569,194,123	24,195,114	



SCC DESCRIPTION	August 2019 BUDGET	August 2019 CTD
010 - GUIDEWAY & TRACK ELEMENTS	284,261,448	278,699,858
020 - STATIONS, STOPS, TERMINALS, INTERMODAL	573,595,111	488,142,938
040 - SITEWORK & SPECIAL CONDITIONS	232,874,057	230,802,060
050 - SYSTEMS	100,637,776	43,820,850
060 - ROW, LAND, EXISTING IMPROVEMENTS	32,246,321	30,648,969
070 - VEHICLES (number)	16,800,000	11,929,247
080 - PROFESSIONAL SERVICES (applies to Cats. 10-50)	331,002,618	301,317,088
090 - UNALLOCATED CONTINGENCY	6,882,669	
Grand Total	1,578,300,000	1,385,361,008

	August 2019	August 2019
SCC DESCRIPTION	BUDGET	CTD
010.02-Guideway: At grade semi-exclusive (allows cross-traffic)	2,860,000	2,703,750
010.06-Guideway: Underground cut & cover	69,816,407	66,453,352
010.07-Guideway: Underground tunnel	200,374,315	198,448,961
010.09-Track: Direct fixation	6,761,089	6,644,158
010.12-Track: Special (switches, turnouts)	4,449,637	4,449,637
020.01-At-grade station, stop, shelter, mall, terminal, platform	7,602,857	4,402,422
020.02-Aerial station, stop, shelter, mall, terminal, platform	1,544,543	(
020.03-Underground station, stop, shelter, mall, terminal, platform	542,135,819	468,550,821
020.07-Elevators, escalators	22,311,892	15,189,695
040.01-Demolition, Clearing, Earthwork	12,754,615	12,495,015
040.02-Site Utilities, Utility Relocation	68,061,476	76,932,004
040.03-Haz. mat'l, contam'd soil removal/mitigation, ground water treatments	9,423,125	9,093,524
040.04-Environmental mitigation, e.g. wetlands, historic/archeologic, parks	1,122,899	1,072,131
040.05-Site structures including retaining walls, sound walls	2,706,431	2,706,431
040.06-Pedestrian / bike access and accommodation, landscaping	9,790,995	4,699,278
040.07-Automobile, bus, van accessways including roads, parking lots	6,579,099	6,147,410
040.08-Temporary Facilities and other indirect costs during construction	122,435,418	117,656,267
050.01-Train control and signals	28,291,363	7,625,753
050.02-Traffic signals and crossing protection	12,804,956	11,960,900
050.03-Traction power supply: substations	21,465,073	16,858,506
050.04-Traction power distribution: catenary and third rail	12,441,113	2,484,487
050.05-Communications	16,920,685	3,402,834
050.06-Fare collection system and equipment	6,100,000	627,988
050.07-Central Control	2,614,586	860,382
060.01-Purchase or lease of real estate	30,065,810	28,239,539
060.02-Relocation of existing households and businesses	2,180,511	2,409,430
070.01-Light Rail	16,800,000	11,929,247
080.01-Preliminary Engineering	46,202,674	46,202,675
080.02-Final Design	61,318,331	61,199,308
080.03-Project Management for Design and Construction	82,244,281	77,449,55
080.04-Construction Administration & Management	116,991,299	103,631,933
080.05-Professional Liability and other Non-Construction Insurance	6,800,000	6,340,190
080.06-Legal; Permits; Review Fees by other agencies, cities, etc.	8,212,604	5,605,980
080.07-Surveys, Testing, Investigation, Inspection	933,100	887,43
080.08-Start up	8,300,329	(
090.00-Unallocated Contingency	6,882,669	
Grand Total	1,578,300,000	1,385,361,008

central
subway

Connecting people, Connecting communities.

	ACTUAL COSTS						
[A] Cost Account Description	[B]	[C]	[D]	[E]	<b>[F]</b>	[G]	00.07
	August 2019 Budget (YOE)	PRIOR MONTH Total	PRIOR MONTH Monthly	CURRENT Monthly	CURRENT Total	VARIANCE (B - F)	COST REPORT NOTES
TOTAL PRELIMINARY ENGINEERING	46,542,061	46,542,061	0	0	46,542,061	0	40
11 - SFMTA PROJECT MANAGEMENT	8,800,164	8,253,957	0	0	8,253,957	546,208	41
12 - SFMTA ENGINEERING SERVICES	11,425,594	11,425,594	0	0	11,425,594	0	42
16 - DEPARTMENT OF PARKING AND TRAFFIC (DPT)	921,906	802,883	0	0	802,883	119,023	
21 - ARTS COMMISSION	1,500,570	1,500,570	0	0	1,500,570	0	43
22 - FIRE DEPARTMENT	33,825	33,825	0	0	33,825	0	
23 - CITY ATTORNEY'S OFFICE	1,234,754	1,234,754	0	0	1,234,754	0	
24 - RISK MANAGEMENT	0	0	0	0	0	0	
26 - PLANNING	99,604	99,604	0	0	99,604	0	
27 - DEPARTMENT OF PUBLIC HEALTH (DPH)	4,420	4,420	0	0	4,420	0	
29 - CITY AUDITOR	336,735	336,735	0	0	336,735	0	44
32 - DPW - IDC ENGINEERING (HYDRAULIC)	3,336,432	3,336,432	0	0	3,336,432	0	
34 - DPW - IDC CONSTRUCTION (CAPTITAL)	17,462	17,462	0	0	17,462	0	
36 - DPW - BSM INFRASTRUCTURE (MAPPING)	76,549	76,549	0	0	76,549	0	
39 - DPW - PCS SITE ASSESSMENT & REMEDIATION (SAR)	13,993	13,993	0	0	13,993	0	
51 - 821 HOWARD STREET	1,005,653	1,005,653	0	0	1,005,653	0	
55 - 651 BRANNAN	2,294,910	2,294,910	0	0	2,294,910	0	45
63 - CENTRAL SUBWAY PARTNERSHIP - AECOM-EPC JV CONTRACT 149	26,793,234	26,793,234	0	0	26,793,234	0	46
66 - ANIL VERMA	395,204	395,204	0	0	395,204	0	47
67 - HILL INTERNATIONAL CONTRACT 156	6,716,294	6,716,294	0	0	6,716,294	0	48
68 - ARTHUR GALLAGER & CO. CS 164	6,800,000	6,340,196		0	6,340,196	459,804	
71 - TUNNEL/UTILITIES - CONTRACT # CONTRACT 155-1	5,469,336	5,469,336	0	0	5,469,336	0	49
72 - STATIONS - CONTRACT # CONTRACT 155-2	26,220,609	26,220,609	0	0	26,220,609	0	50
73 - SYSTEMS/INTEGRATION - CONTRACT 155-3	11,432,312	11,432,312	0	0	11,432,312	0	51
331 - BAY AREA RAPID TRANSIT (BART)	146,427	146,427	0	0	146,427	0	01
332 - SAN FRANCISCO COUNTY TRANSPORTATION AUTHORITY (SFCTA)	0	0	0	0	0	0	
TOTAL FINAL DESIGN	115,075,988	113,950,952	-	0	113,950,952	1,125,035	
	110,070,700	110,900,902	Ū		110,000,002	1,120,000	
11 - SFMTA PROJECT MANAGEMENT	16,500,000	14,756,517	80,736	198,418	14,954,936	1,545,064	
1.3.011.01.080.03 - CM:SFMTA LABOR-PROJECT MANAGEMENT	16,500,000	14,756,517	80,736	198,418	14,954,936	1,545,064	
12 - SFMTA ENGINEERING SERVICES	2,923,582	2,738,357	5,990	15,374	2,753,731	169,851	
1.3.012.02.080.04 - CM: SFMTA LABOR-ENGINEERING CONTRACT 1252	123,582	57,648	0	0	57,648	65,934	
1.3.012.06.080.04 - CM: SFMTA LABOR-ENGINEERING CONTRACT 1300	2,800,000	2,680,709	5,990	15,374	2,696,083	103,917	
13 - SFMTA CONSTRUCTION MANAGEMENT	25,432,035	20,773,911	79,206	244,927	21,018,838	4,413,196	
1.3.013.01.080.04 - CM:SFMTA LABOR-CONSTR. MANAGEM	25,432,035	20,773,911	79,206	244,927	21,018,838	4,413,196	
16 - DEPARTMENT OF PARKING AND TRAFFIC (DPT)	3,659,313	2,578,218	23,246	16,023	2,594,241	1,669,530	
1.3.016.01.080.04 - DPT CONTRACT 1300 SUPPORT UMS	299,600	299,347	2,758	4,302	303,649	(4,049)	
1.3.016.01.080.04 - DPT CONTRACT 1300 SUPPORT CTS	274,900	125,919	489	1,118	127,037	147,863	
1.3.016.01.080.04 - DPT CONTRACT 1300 SUPPORT YBM	238,400	207,102		679	207,781	30,619	
1.3.016.01.080.04 - DPT CONTRACT 1300 SUPPORT STS	876,876	266,785	422	1,248	268,032	608,844	
1.3.016.02.040.08 - DPT: FIELD OPS TUNNEL [B84]	0	1,464		0	1,464	(1,464)	
1.3.016.02.040.08 - DPT: FIELD OPS TUNNEL [B86]	0	204,261		0	204,261	(204,261)	
1.3.016.06.040.02 - DPT:DPT TRAFFIC SHOP CONTRACT 1300	1,200,000	0	0	0	0	1,200,000	1

central
subway

Connecting people. Connecting communities.

	ACTUAL COSTS						
[A] Cost Account Description	[B]	[C]	[D]	[E]	[F]	[G]	COCT
	August 2019 Budget (YOE)	PRIOR MONTH Total	PRIOR MONTH Monthly	CURRENT Monthly	CURRENT Total	VARIANCE (B - F)	COST REPOR NOTES
1.3.016.08.040.08 - DPT:PCOS:2UTL [68A]	400,728	400,728	0	0	400,728	0	
1.3.016.08.040.08 - DPT:SSD CN:2UTL	0	108,020	0	0	108,020	(108,020)	)
1.3.016.08.080.04 - DPT:SSD [1326]	252,536	252,536	0	0	252,536	0	
1.3.016.08.080.04 - DPT:SSD [13BN]	23,302	23,302	0	0	23,302	0	
1.3.016.08.080.04 - DPT:SSD [13CN]	963	963	0	0	963	0	
1.3.016.08.080.04 - DPT:SSD [B85]	92,008	92,008	0	0	92,008	0	
1.3.016.03.040.08 - PCOS:1300/UMS [68CPT544132W.CPT544132W]	0	161,753	0	0	161,753	(161,753)	)
1.3.016.05.040.08 - PCOS:1300/YBM [68CPT544132Y.CPT544132Y]	0	188,981	19,087	8,676	197,657	(197,657)	)
1.3.016.09.040.08 - PCOS:1300/STS [68CPT544132Z.CPT544132Z]	0	245,049	0	0	245,049	(245,049)	)
17 - MOTIVE POWER	2,195	0	0	0	0	2,195	
1.3.017.07.040.02 - PWR:SFMTA-MOTIVE POWER-UTL.REL	2,195	0	0	0	0	2,195	1
18 - SFMTA OPERATIONS	400,000	102,905	0	0	102,905	235,063	
1.3.018.04.040.02 - OPS:SUPPORT TO CONTRACT 1300/CTS	100,000	35,154	0	0	35,154	64,846	1
1.3.018.06.080.07 - OPS:SUPPORT TO CONTRACT 1300 - UMS O/L	50,255	53,069	0	0	53,069	(2,814)	)
1.3.018.06.080.07 - OPS:SUPPORT TO CONTRACT 1300/UMS	249,745	14,681	0	0	14,681	235,063	
19 - OTHER SFMTA	1,000,000	945,836	0	0	945,836	54,164	
1.3.019.07.080.07 - OTH.MTA SFMTA-SURVEY; TSTG [6840]	1,800	1,720	0	0	1,720	80	
1.3.019.08.040.08 - OTH.MTA 1251 MATERIALS	150,000	126,149	0	0	126,149	23,851	
1.3.019.08.080.07 - OTH.MTA OPERATION SUPPORT DURI	848,200	817,966	-	0	817,966	30,234	
21 - ARTS COMMISSION	12,010,886	5,542,006	375,471	9,628	5,551,634	6,459,252	1
1.3.021.01.040.06 - ARTS:CTYCO-ARTS COMMISSION CONSTRUCTION COSTS	3,769,932	0	0	0	0	3,769,932	1
1.3.021.01.080.03 - ARTS:CTYCO-ARTS COMMISSION [1227]	1,719,387	388,167	0	0	388,167	1,331,220	52
1.3.021.01.080.04 - ARTS:CTYCO-ARTS COMMISSION [PWE335MPFUNA.CPT5441227]	21,000	12,465	0	0	12,465	8,535	
1.3.021.06.080.03 - ARTS:CTYCO-ARTS COMMISSION PM [285MC.132J]	834,264	827,504		6,760	834,264	0	
1.3.021.01.080.03 - ARTS:CTYCO-ARTS COMMISSION [PWA335MPFUNA.CPT5441327]	10,149	10,149	0	(944)	9,205	945	
1.3.021.01.080.03 - ARTS:CTYCO-ARTS COMMISSION [PWE335MPFUNA.CPT5441327]	4,439	4,439	0	0	4,439	0	
1.3.021.06.040.06 - ARTS:CTYCO-ARTS COMMISSION [68CPT5441327.CPT5441327]	1,393,660	1,393,660	0	0	1,393,660	0	
1.3.021.06.040.06 - ARTS:CTYCO-ARTS COMMISSION [285MCPFUNA.CPT5441327]	3,011,963	2,905,623	371,213	3,812	2,909,434	102,529	
1.3.021.01.080.03 - ARTS:CTYCO-ARTS COMMISSION [132J]	86,091	0	0	0	0	86,091	
1.3.021.97.040.06 - ARTS: ARTS COMMISSION ALLOC CO	1,160,000	0	-		0	1,160,000	
23 - CITY ATTORNEY'S OFFICE	2,171,781	2,125,634	0	0	2,125,634	46,147	1
1.3.023.01.080.06 - ATTY:CN LEGAL-CITY ATTORNEY OF	2,171,781	2,125,634	0	0	2,125,634	46,147	
25 - PUBLIC UTILITIES COMMISSION SEWER	(2,925,296)	0	0	0	_,,	(2,925,296)	
1.3.025.09.040.02 - STS.1256: SITE UTILITIES SFPUC SEWER MAIN	(2,925,296)	0	0	0	0	(2,925,296)	<u></u>
26 - PLANNING	137,062	26,697	0	0	26,697	110,365	
1.3.026.01.080.06 - CM:CTYCO-PLANNING DEPARTMENT	137,062	26,697	0	0	26,697	110,365	
28 - PUBLIC UTILITIES COMMISSION WATER	4,242,012	,	135	107	,	116,253	
	4,242,012	4,125,653		0	4,125,759	,	
1.3.028.02.040.02 - CM:CTYCO-PUBLIC UTIL COMM. (PUC)	Ŭ	4,745			4,745	(4,745)	(
1.3.028.02.040.08 - PUC: FIELD OPERATIONS TUNNEL	398,400	510,208		0	510,208	(111,808)	,
1.3.028.02.080.04 - PUC:MTA CSP CN1252 [470465]	105,000	91,587		0	91,587	13,413	J
1.3.028.03.040.02 - PUC:CDD CONTRACT 1300/UMS SUPPORT	606,354	632,056		0	632,056	(25,702)	)
1.3.028.03.080.04 - PUC:CMB CONTRACT 1300/UMS INSPECTION	230,000	34,508		0	34,508	195,492	
1.3.028.04.040.02 - PUC:CDD CONTRACT 1300/CTS SUPPORT	271,755	201,959		0	201,959	69,796	
1.3.028.04.080.04 - PUC:CMB CONTRACT 1300/CTS INSPECTION	115,000	55,773		0	55,773	59,227	
1.3.028.05.040.02 - PUC:CDD CONTRACT 1300/YBM SUPPORT	450,282 Page 2 of 10	492,388	135	107	492,495	(42,213)	)

		ACTUAL COSTS					
[A] Cost Account Description	[B]	[C]	[D]	[E]	<b>[F]</b>	[G]	COST
	August 2019 Budget (YOE)	PRIOR MONTH Total	PRIOR MONTH Monthly	CURRENT Monthly	CURRENT Total	VARIANCE (B - F)	REPORT NOTES
1.3.028.05.080.04 - PUC:CMB CONTRACT 1300/YBM INSPECTION	184,000	98,643	0	0	98,643	85,357	
1.3.028.06.040.02 - PUC:CMB CONTRACT 1300/SFWD AWSS MATERIAL	225,079	249,247	0	0	249,247	(24,168)	)
1.3.028.07.040.02 - PUC:PUC CDD WATER CONNECTION CONTRACT 1250	248,035	291,501	0	0	291,501	(43,466)	)
1.3.028.07.080.04 - PUC:PUC CMB INSPECTION CONTRACT 1250	74,468	113,844	0	0	113,844	(39,376)	)
1.3.028.08.040.02 - PUC:PUC CDD WATER CONNECTION CONTRACT 1251 [445]	340,310	318,130	0	0	318,130	22,180	
1.3.028.08.080.04 - PUC:PUC CMB INSPECTION CONTRACT 1251	266,252	289,424	0	0	289,424	(23,172)	)
1.3.028.09.040.02 - PUC:CMB CONTRACT 1300/STS SUPPORT	520,077	484,348	0	0	484,348	35,729	
1.3.028.09.080.04 - PUC:CMB CONTRACT 1300/STS INSPECTION	207,000	257,294	0	0	257,294	(50,294)	)
32 - DPW - IDC ENGINEERING (HYDRAULIC)	1,150,459	541,451	0	1,118	542,569	677,906	
1.3.032.01.080.04 - CM:DPW:1424J-BUREAU OF ENGINEERING (BOE) [AB12]	(285,405)	(285,405)	0	0	(285,405)	0.00	
1.3.032.03.080.04 - DPW IDC HYDRAULIC CN1300 UMS SUPPORT	297,938	120,498	0	723	121,220	176,718	
1.3.032.04.080.04 - DPW IDC HYDRAULIC CN1300 CTS SUPPORT	295,639	22,125	0	0	22,125	273,514	
1.3.032.05.080.04 - DPW IDC HYDRAULIC CN1300 YBM SUPPORT	301,882	56,585	0	396	56,981	244,901	
1.3.032.06.080.04 -1424J-BOE LABOR [PWE1X5MPFUNA.CPT544112B112]	85,275	85,275	0	0	85,275	0	53
1.3.032.06.080.04-1424J-BOE LABOR [PWE1X5MPFUNA.CPT544112C112]	109,658	109,658	0	0	109,658	0	54
1.3.032.06.080.04 -1424J-BOE LABOR [PWE1X5MPFUNA.CPT544112D112]	15,791	15,791	0	0	15,791	0	55
1.3.032.06.080.04 -1424J-BOE LABOR [PWE1X5MPFUNA.CPT544112E112]	11,193	11,193	0	0	11,193	0	56
1.3.032.06.080.04 -1424J-BOE LABOR [PWE1X5MPFUNA.CPT544112F112]	107,798	107,798	0	0	107,798	0	57
1.3.032.06.080.04 -1424J-BOE LABOR [PWE1X5MPFUNA.CPT544112G112]	21,690	47,917	0	0	47,917	(26,227)	58
1.3.032.08.080.04 - DPW.HYRDDPW-BOE IDC ENG SVC DC	9,000	0	0	0	0	9,000	
1.3.032.09.080.04 - DPW IDC HYDRAULIC CN1300 STS SUPPOR	180,000	250,016	0	0	250,016	(70,016)	)
34 - DPW - IDC CONSTRUCTION (CAPITAL)	6,703,969	6,345,071	0	0	6,345,071	358,898	
1.3.034.01.080.04 - DPW:BCM LABOR [2113]	2,140,142	2,140,142	0	0	2,140,142	0	
1.3.034.02.080.04 - DPW:CONSTR:1252 CM [CD12]	1,207,603	1,207,603	0	0	1,207,603	0	
1.3.034.02.080.04 - DPW:CONSTR:1252 CM [13AC12]	138,397	138,397	0	0	138,397	0	
1.3.034.06.080.04 - DPW:SITE ASSESSMENT & REMEDIATION (SAR) [132112]	506,858	506,858	0	0	506,858	0	
1.3.034.06.080.04 - DPW:CONSTR:1300 CM [13CP12]	2,710,969	2,352,071	0	0	2,352,071	358,898	
36 - DPW - BSM INFRASTRUCTURE (MAPPING)	465,562	158,741	0	0	158,741	306,821	
1.3.036.01.080.04 - DPW:MPPG:DPW-BUREAU OF ST USE	367,129	32,680	0	0	32,680	334,449	
1.3.036.02.080.04 - DPW:MPPG:1300-DPW-BUREAU OF ST USE [13CG12]	50,000	33,084	0	0	33,084	16,916	
1.3.036.02.080.06 - DPW:MPPG:DPW-BUREAU OF ST USE [13CF]	48,433	92,977	0	0	92,977	(44,544)	)
37 - DPW - PCS MATERIAL TESTING LABORATORY	83,100	0	0	0	0	83,100	
1.3.037.01.080.07 - DPW.MTL.LABDPW-MATERIAL TESTIN	83,100	0	0	0	0	83,100	
39 - DPW - PCS SITE ASSESSMENT & REMEDIATION (SAR)	613,853	438,455	0	0	438,455	175,398	
1.3.039.01.080.04 - DPW:SITE ASSESSMENT & REMEDIATION (SAR) [2213]	92,459	92,459	0	0	92,459	0	
1.3.039.01.080.04 - DPW:SITE ASSESSMENT & REMEDIATION (SAR) [2250]	78,400	78,400	0	0	78,400	0	
1.3.039.01.080.04 -DPW:SITE ASSESSMENT & REMEDIATION (SAR) [2257]	151,515	151,515	0	0	151,515	0	
1.3.039.01.080.04 - DPW:SITE ASSESSMENT & REMEDIATION (SAR) [2313]	24,343	24,343	0	0	24,343	0	
1.3.039.01.080.04 - DPW:SITE ASSESSMENT & REMEDIATION	58,757	10,109	0	0	10,109	48,648	
1.3.039.01.080.04 - DPW:SITE ASSESSMENT & REMEDIATION (SAR) [CE13]	31,367	31,367	0	0	31,367	0	
1.3.039.01.080.04 - DPW:SITE ASSESSMENT & REMEDIATION (SAR) [CH13]	100,000	8,621	0	0	8,621	91,379	
1.3.039.01.080.04 - DPW:SITE ASSESSMENT & REMEDIATION (SAR)	17,000	0	0	0	0	17,000	
1.3.039.02.080.04 - DPW: SITE ASSESSMENT & REMEDIATION (SAR) - CN1252 [13CE11]	18,632	16,880	0	0	16,880	1,753	
1.3.039.02.080.04 - DPW: SITE ASSESSMENT & REMEDIATION (SAR) - CN1300 [13CH11]	41,379	24,761	0	0	24,761	16,618	
46 - MACY'S WEST - SFPUC SEWER WORK	258,202	258,202	0	0	258,202	0	

-			ACTUA	L COSTS			
[A] Cost Account Description	[B]	[C]	[D]	[E]	[F]	[G]	COST
	August 2019 Budget (YOE)	PRIOR MONTH Total	PRIOR MONTH Monthly	CURRENT Monthly	CURRENT Total	VARIANCE (B - F)	REPOR NOTE
1.3.046.08.040.02 - MCY.SWRC. CONTRACT: MACY'S-SEW	258,202	258,202	0	0	258,202	0	
51 - 821 HOWARD STREET	770,843	634,747	115	1,116	635,863	134,980	
1.3.051.01.080.03 - ODC.HWRD:ODCs - 821 HOWARD STR	696,753	601,635	115	0	601,635	95,118	
1.3.051.02.080.04 - ODC.HWRD:ODCs - TUNNEL CONTRACT 1252	10,000	1,056	0	0	1,056	8,944	
1.3.051.06.080.04 - ODC.HWRD:ODCs - STATION CONTRACT 1300	55,000	21,134	0	1,116	22,250	32,750	
1.3.051.06.080.04 - ODC.HWRD:W/MTA INST WTR SVC @ STS&YBM TRAILER	9,090	10,923	0	0	10,923	(1,833)	
55 - 651 BRANNAN	10,348	10,348	0	0	10,348	0	
1.3.055.01.080.03 - CM:ODCs - 651 BRANNAN STREET	10,348	10,348	0	0	10,348	0	59
63 - CENTRAL SUBWAY PARTNERSHIP - AECOM-EPC JV CONTRACT 149	65,720,187	55,574,364	1,198,778	1,198,779	56,773,143	8,947,044	
1.3.063.01.080.03 - CM:PM:AECOM.CS149 OM-EPC JV CS149-PM	5,017,804	5,017,804	0	0	5,017,804	0	60
1.3.063.01.080.04 - CM:AECOM.CS149OM-EPC JV CS-149 [3B]	1,969,213	1,969,213	0	0	1,969,213	(0)	
1.3.063.01.080.04 - CM:AECOM.CS149OM-EPC JV CS-149 [3E]	6,386,250	6,386,250	0	0	6,386,250	(0)	
1.3.063.01.080.03 - CM:AECOM.CS149OM-EPC JV CS-149 [3E][PM]	1,596,563	1,596,563	0	0	1,596,563	0	
1.3.063.01.080.04 - CM:AECOM.CS149OM-EPC JV CS-149 [3F]	4,101,465	4,101,466	0	0	4,101,466	(0)	
1.3.063.01.080.03 - CM:AECOM.CS149OM-EPC JV CS-149 [3F][PM]	1,025,366	1,025,366	0	0	1,025,366	0	
1.3.063.01.080.04 - CM:AECOM.CS149OM-EPC JV CS-149 [3G]	5,167,381	5,167,381	0	0	5,167,381	(0)	
1.3.063.01.080.03 - CM:AECOM.CS149OM-EPC JV CS-149 [3G][PM]	1,291,845	1,291,845	0	0	1,291,845	(0)	
1.3.063.01.080.04 - CM:AECOM.CS149OM-EPC JV CS-149 [3H]	4,380,849	4,380,849	0	0	4,380,849	(0)	
1.3.063.01.080.03 - CM:AECOM.CS149OM-EPC JV CS-149 [3H][PM]	1,095,212	1,095,212	0	0	1,095,212	(0)	
1.3.063.01.080.04 - CM:AECOM.CS149OM-EPC JV CS-149 [3i]	7,310,184	9,404,116	959,023	959,023	10,363,140	(3,052,956)	
1.3.063.01.080.03 - CM:AECOM.CS149OM-EPC JV CS-149 [3i][PM]	2,590,785	2,351,029	239,756	239,756	2,590,785	0	
1.3.063.01.080.04 - CM:AECOM.CS149OM-EPC JV CS-149 [3j]	7,000,000	0	0	0	0	7,000,000	
1.3.063.01.080.03 - CM:AECOM.CS149OM-EPC JV CS-149 [3j][PM]	2,000,000	0	0	0	0	2,000,000	
1.3.063.01.080.04 - CM:AECOM.CS149OM-EPC JV CS-149 [9B]	11,042	11,042	0	0	11,042	0	
1.3.063.01.080.04 - CM:AECOM.CS149OM-EPC JV CS-149 [9D]	515,694	515,694	0	0	515,694	(0)	
1.3.063.01.080.04 - CM:AECOM.CS149OM-EPC JV CS-149 [9E]	523,943	523,943	0	0	523,943	0	
1.3.063.01.080.04 - CM:AECOM.CS149OM-EPC JV CS-149 [9F]	461,196	461,196	0	0	461,196	0	
1.3.063.01.080.04 - CM:AECOM.CS149OM-EPC JV CS-149 [9G]	501,912	501,912	0	0	501,912	0	
1.3.063.01.080.04 - CM:AECOM.CS149OM-EPC JV CS-149 [9H]	1,219,093	1,219,093	0	0	1,219,093	(0)	
1.3.063.01.080.04 - CM:AECOM.CS149OM-EPC JV CS-149 [9i]	2,974,444	2,974,444	0	0	2,974,444	0	
1.3.063.01.080.04 - CM:AECOM.CS149OM-EPC JV CS-149 [9j]	3,000,000	0	0	0	0	3,000,000	
1.3.063.01.080.04 - FD:CM:EPC JV CS49-PM [123A]	5,579,945	5,579,945	0	0	5,579,945	0	
1.3.063.97.080.03 - AECOM.CS149 ALLOCAT CONTING	0					0	
64 - CN1300 JOB READINESS PROGRAM	1,060,000	956,145	0	0	956,145	103,855	61
1.3.064.06.040.08 - CN1300 JOB READINESS PROGRAM	1,060,000	956,145	0	0	956,145	103,855	<u> </u>
67 - HILL INTERNATIONAL CONTRACT 156	3,031,391	2,910,922	0	104,709	3,015,631	15,760	<u> </u>
1.3.067.01.080.03 - HILL.CS156:HILL INTL. CS-156 [1336]	920,426	920,426	0	0	920,426	0	
1.3.067.01.080.03 - HILL.CS156:HILL INTL. CS-156 [1337]	533,148	533,148		0	533,148	0	
1.3.067.01.080.03 - HILL.CS156:HILL INTL. [1330]	127,261	127,261	0	0	127,261	0	
1.3.067.01.080.03 - HILL INTERNATIONAL CS156 AWP 2016 [68CPT5441340.CPT5441340]	883,631	883,631	0	0	883,631	(0)	
1.3.067.01.080.03 - HILL INTERNATIONAL CS156 AWP 2017 [68CPT5441346.CPT5441346]	566,925	446,457	0	104,709	551,166	15,759	
59 - BAYLAND SOIL PROCESS CONTRACT 175	500,000	255,144	0	0	255,144	244,856	62
1.3.069.06.040.01 - BAYLAND.CS175:BAYLAND SOIL PROCESS [133K]	500,000	255,144	0	0	255,144	244,856	
71 - TUNNEL/UTILITIES - CONTRACT # CONTRACT 155-1	2,158,846	2,098,874	0	0	2,098,874	59,972	
1.3.071.01.080.04 - CM: CS155.1 DESIGN SUPPORT DURING CM [1232]	0	(87,201)	0	0	(87,201)	87,201	63

	ACTUAL COSTS						
[A] Cost Account Description	[B]	[C]	[D]	[E]	<b>[F]</b>	[G]	COCT
	August 2019 Budget (YOE)	PRIOR MONTH Total	PRIOR MONTH Monthly	CURRENT Monthly	CURRENT Total	VARIANCE (B - F)	COST REPOF NOTE
1.3.071.02.080.04 - CM: CS155.1 DESIGN SUPPORT DURING CM [1332]	2,158,846	2,186,076	0	0	2,186,076	(27,230)	)
72 - STATIONS - CONTRACT # CONTRACT 155-2	14,612,416	17,776,121	390,915	818,030	18,594,151	(3,981,735)	)
1.3.072.01.080.04 - CM: CS155.2 DESIGN SUPPORT DURING CM [1233]	51,351	56,566	761	1,766	58,332	(6,981)	64
1.3.072.01.080.04 - CM: CS155.2 DESIGN SUPPORT DURING CM [1333]	14,561,065	17,719,556	390,154	816,263	18,535,819	(3,974,754)	)
73 - SYSTEMS/INTEGRATION - CONTRACT 155-3	4,828,269	4,428,855	27,716	46,966	4,475,821	352,448	
1.3.073.01.080.04 - CM: CS155.3 DESIGN SUPPORT DURING CM [1236]	90,000	89,791	0	0	89,791	209	
1.3.073.01.080.04 - CM: CS155.3 DESIGN SUPPORT DURING CM [1334]	4,738,269	4,339,064	27,716	46,966	4,386,030	352,239	
81 - UTILITIES RELOCATION #1 (PORTAL & MOS) - CONTRACT 1250	11,968,150	11,968,150	0	0	11,968,150	0	
1.3.081.07.040.01 - UR1.CONTRACT 1250:SITEWORK: DEMOLIT	167,458	167,458	0	0	167,458	0	
1.3.081.07.040.02 - UR1.CONTRACT 1250:SITEWORK: UTILITI	10,099,341	10,099,341	0	0	10,099,341	0	
1.3.081.07.040.03 - UR1.CONTRACT 1250:SITEWORK:HAZMAT	453,321	453,321	0	0	453,321	0	
1.3.081.07.040.08 - UR1.CONTRACT 1250:SITEWORK:TEMPORAR	1,248,030	1,248,030	0	0	1,248,030	0	
32 - UTILITIES RELOCATION #2 (UMS) - CONTRACT 1251	20,669,081	20,669,081	0	0	20,669,081	(0)	65
1.3.082.08.040.01 - UR2.CONTRACT 1251:SITEWORK: DEMOLIT	752,240	752,240	0	0	752,240	0	
1.3.082.08.040.02 - UR2.CONTRACT 1251:SITEWORK:UTILITI	10,202,543	10,202,543	0	0	10,202,543	(0)	)
1.3.082.08.040.03 - UR2.CONTRACT 1251:SITEWORK:HAZMAT	172,712	172,712	0	0	172,712	0	
1.3.082.08.040.05 - UR2.CONTRACT 1251:SITEWORK: STRUCTU	2,706,431	2,706,431	0	0	2,706,431	0	
1.3.082.08.040.06 - UR2.CONTRACT 1251:SITEWORK:PEDESTRA	319,317	319,317	0	0	319,317	0	
1.3.082.08.040.07 - UR2.CONTRACT 1251:SITEWORK:AUTO/BUS	190,362	190,362	0	0	190,362	0	
1.3.082.08.040.08 - UR2.CONTRACT 1251:SITEWORK:TEMP FAC	6,325,476	6,325,476	0	0	6,325,476	0	
GUIDEWAY TUNNELS TOTAL	233,511,253	233,511,253	0	0	233,511,253	0	
33 - GUIDEWAY TUNNELS - CONTRACT # 1252 BASE	233,584,015	233,584,015	0	0	233,584,015	0	66
1.3.083.02.010.06 - CONTRACT 1252:GUIDEWAY:UNDERGRN'D CUT	60,446,425	60,446,425	0	0	60,446,425	0	
1.3.083.02.010.07 - CONTRACT 1252:GUIDEWAY:UNDERGROUND	105,423,090	105,423,090	0	0	105,423,090	0	
1.3.083.02.020.03 - CONTRACT 1252: STATIONS: UNDERGROUND	21,685,000	21,685,000	0	0	21,685,000	0	
1.3.083.02.040.01 - CONTRACT 1252:SITEWORK:DEMO CLEARING	2,440,000	2,440,000	0	0	2,440,000	0	
1.3.083.02.040.02 - CONTRACT 1252:SITEWORK:UTILITIES & RE	10,895,000	10,895,000	0	0	10,895,000	0	
1.3.083.02.040.03 - CONTRACT 1252:SITEWORK:HAZMAT&MITIGAT	200,000	200,000	0	0	200,000	0	
1.3.083.02.040.04 - CONTRACT 1252:SITEWORK:ENVIRON. MITIG	300,000	300,000	0	0	300,000	0	
1.3.083.02.040.06 - CONTRACT 1252:SITEWORK:PED/BIKE ACCES	50,000	50,000	0	0	50,000	0	
1.3.083.02.040.07 - CONTRACT 1252:SITEWORK:AUTO/BUS ACCES	1,345,000	1,345,000	0	0	1,345,000	0	
1.3.083.02.040.08 - CONTRACT 1252:SITEWORK:TEMP FACILITIE	30,799,500	30,799,500	0	0	30,799,500	0	
33 - GUIDEWAY TUNNELS - CONTRACT # 1252 CMODs	(72,762)	(72,762)	0	0	(72,762)	0	67
1.3.083.83.010.06 - CONTRACT 1252: CONTRACT MOD	112,251	112,251	0	0	112,251	0	
1.3.083.83.010.07 - CONTRACT 1252: CONTRACT MOD	1,810,094	1,810,094	0	0	1,810,094	0	
1.3.083.83.020.03 - CONTRACT 1252: CONTRACT MOD	1,004,156	1,004,156	0	0	1,004,156	0	
1.3.083.83.040.02 - CONTRACT 1252: CONTRACT MOD	1,035,588	1,035,588	0	0	1,035,588	(0)	)
	453,475	453,475		0	453,475	0	
1.3.083.83.040.03 - CONTRACT 1252: CONTRACT MOD			0	0	-4,488,326	0	
1.3.083.83.040.08 - CONTRACT 1252: CONTRACT MOD	(4,488,326)	(4,488,326)		ł.	1,100,520		
1.3.083.83.040.08 - CONTRACT 1252: CONTRACT MOD 1.3.083.93.010.07 - CONTRACT 1252: TUNNEL ALLOC CONTING	(4,488,326) 0	0	0	0	0	0	68
1.3.083.83.040.08 - CONTRACT 1252: CONTRACT MOD		(4,488,326) 0 727,054,523	0	ł.	0 735,065,802	0 <b>126,573,889</b>	
1.3.083.83.040.08 - CONTRACT 1252: CONTRACT MOD 1.3.083.93.010.07 - CONTRACT 1252: TUNNEL ALLOC CONTING	(4,488,326) 0	0	0	0	0	0 <b>126,573,889</b> 25,662,815	69
1.3.083.83.040.08 - CONTRACT 1252: CONTRACT MOD 1.3.083.93.010.07 - CONTRACT 1252: TUNNEL ALLOC CONTING CONTRACT 1300 - STATIONS, TRACKWORK AND SYSTEMS TOTAL	(4,488,326) 0 861,639,691	0 727,054,523	0 <b>7,971,610</b> 2,587,666	0 <b>8,011,279</b>	0 <b>735,065,802</b>	25,662,815 20,078,238	69 21
1.3.083.83.040.08 - CONTRACT 1252: CONTRACT MOD         1.3.083.93.010.07 - CONTRACT 1252: TUNNEL ALLOC CONTING         CONTRACT 1300 - STATIONS, TRACKWORK AND SYSTEMS TOTAL         84 - UNION SQUARE/MARKET STREET STATION (UMS) - WORK PACKAGE 1253	(4,488,326) 0 <b>861,639,691</b> 294,030,590	0 727,054,523 267,009,277 231,786,239 7,075,213	0 7,971,610 2,587,666 1,607,694 472,784	0 <b>8,011,279</b> 1,358,498	0 <b>735,065,802</b> 268,367,775	25,662,815	69 21

		ACTUAL COSTS					T
[A] Cost Account Description	[B]	[C]	[D]	[E]	[F]	[G]	COST
	August 2019 Budget (YOE)	PRIOR MONTH Total	PRIOR MONTH Monthly	CURRENT Monthly	CURRENT Total	VARIANCE (B - F)	COST REPOR NOTES
1.3.084.03.040.02 - UMS.1253: SITE UTILITIES UTIL	4,360,395	3,913,988	0	0	3,913,988	446,407	
1.3.084.03.040.03 - UMS.1253: HAZARDOUS MATERIALS	550,000	456,349	6,538	(38,031)	418,318	131,682	
1.3.084.03.040.04 - UMS.1253: ENVIRONMENTAL MITIGA	244,500	244,500	0	0	244,500	0	
1.3.084.03.040.06 - UMS.1253: PEDESTRIAN/BIKE	18,969	16,501	0	0	16,501	2,468	
1.3.084.03.040.07 - UMS.1253: AUTOMOBILE BUS ACCE	1,158,410	1,048,634	150,000	0	1,048,634	109,776	
1.3.084.03.040.08 - UMS.1253: TEMPORARY FACILITIES	11,139,701	10,494,589	284,940	0	10,494,589	645,112	
1.3.084.03.050.02 - UMS.1253: TRAFFIC SIGNALS AND	4,773,076	4,773,076	0	0	4,773,076	0	
1.3.084.03.050.03 - UMS.1253: TRACTION POWER SUPPL	1,815,534	768,534	0	31,250	799,784	1,015,750	
1.3.084.03.050.04 - UMS.1253: TRACTION POWER DISTR	216,957	67,178	0	0	67,178	149,779	
1.3.084.03.050.05 - UMS.1253: COMMUNICATIONS	1,134,314	292,888	65,710	500	293,388	840,926	
84 - UNION SQUARE/MARKET STREET STATION (UMS) CMODs	7,052,370	6,743,475	627,081	221,766	6,965,241	87,129	
1.3.084.84.020.03 - CMOD:UMS.1253: UNDERGROUD STATION	1,832,330	1,809,040	0	0	1,809,040	23,290	
1.3.084.84.020.07 - CMOD:UMS.1253: ELEVATORS, ESCALATORS	490,000	490,000	0	0	490,000	0	
1.3.084.84.040.01 - CMOD:UMS.1253: DEMOLITION CLEARING	944,987	944,987	0	0	944,987	0	
1.3.084.84.040.02 - CMOD:UMS.1253: SITE UTILITIES UTIL	2,578,071	2,514,233	627,081	0	2,514,233	63,838	
1.3.084.84.040.03 - CMOD:UMS.1253: HAZARDOUS MATERIALS	349,730	127,964	0	221,766	349,730	0	
1.3.084.84.040.08 - CMOD:UMS.1253: TEMPORARY FACILITIES	809,103	809,102	0	0	809,102	1	
1.3.084.84.050.05 - CMOD:UMS.1253: COMMUNICATIONS	48,149	48,149	0	0	48,149	0	
1.3.084.94.020.03 - UMS.1253: AC: ALLOC CONTING	12,947,630	0	0	0	0	12,947,630	41
85 - CHINATOWN STATION (CTS) - WORK PACKAGE 1254	247,567,810	208,043,882	2,976,553	2,556,213	210,600,095	36,967,715	
1.3.085.04.010.07 - CTS.1254: GUIDEWAY: UNDERGROUND TUNNEL	76,417,579	76,417,579	0	0	76,417,579	0	
1.3.085.04.020.03 - CTS.1254: UNDERGROUND STATION	133,001,053	100,912,934	2,861,043	2,299,976	103,212,910	29,788,143	
1.3.085.04.020.07 - CTS.1254: ELEVATORS ESCALATOR	6,812,856	2,829,255	0	145,000	2,974,255	3,838,601	
1.3.085.04.040.01 - CTS.1254: DEMOLITION CLEARING	400,000	400,000	0	0	400,000	0	
1.3.085.04.040.02 - CTS.1254: SITE UTILITIES UTIL	6,001,718	5,101,334	0	82,754	5,184,088	817,630	
1.3.085.04.040.03 - CTS.1254: HAZARDOUS MATERIALS	350,000	290,998	0	(51,644)	239,354	110,646	
1.3.085.04.040.04 - CTS.1254: ENVIRONMENTAL MITIGA	325,665	298,574	92,510	0	298,574	27,091	
1.3.085.04.040.06 - CTS.1254: PEDESTRIAN/BIKE	15,000	0	0	0	0	15,000	
1.3.085.04.040.07 - CTS.1254: AUTOMOBILE BUS ACCE	225,677	29,500	0	21,377	50,877	174,800	
1.3.085.04.040.08 - CTS.1254: TEMPORARY FACILITIES	16,571,322	16,561,477	0	0	16,561,477	9,845	
1.3.085.04.050.02 - CTS.1254: TRAFFIC SIGNALS AND	1,599,593	1,518,455	0	36,250	1,554,705	44,888	
1.3.085.04.050.03 - CTS.1254: TRACTION POWER SUPPL	4,063,927	3,129,827	22,500	22,500	3,152,327	911,600	
1.3.085.04.050.04 - CTS.1254: TRACTION POWER DISTRIBUTION	124,481	81,940	0	0	81,940	42,541	
1.3.085.04.050.05 - CTS.1254: COMMUNICATIONS	1,658,938	472,008	500	0	472,008	1,186,930	
85 - CHINATOWN STATION (CTS) CMODs	11,599,633	11,017,535	0	0	11,017,535	582,099	71
1.3.085.85.020.03 - CMOD:CTS.1254: UNDERGROUND STATION	1,201,478	1,126,478	0	0	1,126,478	75,000	
1.3.085.85.040.01 - CMOD:CTS.1254: POWER POLE	155,956	148,212	0	0	148,212	7,744	
1.3.085.85.040.02 - CMOD:CTS.1254: SITE UTILITIES UTIL	4,022,598	3,996,251	0	0	3,996,251	26,347	1
1.3.085.85.040.03 - CMOD:CTS.1254: HAZARDOUS MATERIALS	3,895,399	3,895,396	0	0	3,895,396	3	
1.3.085.85.040.08 - CMOD:CTS.1254: TEMPORARY FACILITIES	2,324,202	1,851,198	0	0	1,851,198	473,004	
1.3.085.95.020.03 - CTS.1254: AC: ALLOC CONTING	(1,599,633)	0	0	0	0	(1,599,633)	72
86 - YERBA BUENA MOSCONE STATION (YBM) - WORK PACKAGE 1255	158,089,000	141,837,810	919,122	943,065	142,780,875	15,308,125	
1.3.086.05.020.03 - YBM.1255: UNDERGROUND STATION	118,405,840	107,465,188	424,629	569,802	108,034,990	10,370,850	
1.3.086.05.020.07 - YBM.1255: ELEVATORS ESCALATOR	5,333,287	4,035,490	90,954	298,537	4,334,027	999,260	
1.3.086.05.040.01 - YBM.1255: DEMOLITION CLEARING	657,000	657,000	0	0	657,000	0	

		ACTUAL COSTS					
[A] Cost Account Description	[B]	[C]	[D]	[E]	[F]	[G]	COST
	August 2019 Budget (YOE)	PRIOR MONTH Total	PRIOR MONTH Monthly	CURRENT Monthly	CURRENT Total	VARIANCE (B - F)	REPOR NOTE
1.3.086.05.040.02 - YBM.1255: SITE UTILITIES UTIL	7,163,278	7,154,151	0	0	7,154,151	9,127	
1.3.086.05.040.03 - YBM.1255: HAZARDOUS MATERIALS	2,629,439	2,544,553	93,296	34,614	2,579,167	50,272	73
1.3.086.05.040.04 - YBM.1255: ENVIRONMENTAL MITIGA	100,000	77,323	17,002	0	77,323	22,677	
1.3.086.05.040.06 - YBM.1255: PEDESTRIAN/BIKE	16,665	1	0	0	1	16,664	
1.3.086.05.040.07 - YBM.1255: AUTOMOBILE BUS ACCE	1,542,725	1,480,613	0	0	1,480,613	62,112	
1.3.086.05.040.08 - YBM.1255: TEMPORARY FACILITIES	15,564,753	13,112,053	118,786	21,362	13,133,415	2,431,338	
1.3.086.05.050.02 - YBM.1255: TRAFFIC SIGNALS AND	1,726,492	1,723,992	0	0	1,723,992	2,500	
1.3.086.05.050.03 - YBM.1255: TRACTION POWER SUPPL	3,708,425	2,707,974	112,000	18,750	2,726,724	981,701	
1.3.086.05.050.05 - YBM.1255: COMMUNICATIONS	1,241,096	879,472	62,455	0	879,472	361,624	
86 - YERBA BUENA MOSCONE STATION (YBM) CMODs	3,098,521	2,004,924	173,444	434,573	2,439,497	659,024	
1.3.086.86.020.03 - CMOD:YBM.1255: UNDERGROUND STATION	(1,324,968)	(1,324,968)	0	0	(1,324,968)	0	
1.3.086.86.020.07 - CMOD:YBM.1255: ELEVATORS ESCALATOR	210,055	168,396	69,368	0	168,396	41,659	
1.3.086.86.040.01 - CMOD:YBM.1255: DEMOLITION CLEARING	266,386	259,386	0	0	259,386	7,000	73
1.3.086.86.040.02 - CMOD:YBM.1255: SITE UTILITIES UTIL	3,570,282	2,550,468	104,076	434,573	2,985,041	585,241	
1.3.086.86.040.03 - CMOD:YBM.1255: HAZARDOUS MATERIALS	150,828	150,828	0	0	150,828	0	
1.3.086.86.040.04 - CMOD:YBM.1255: ENVIRONMENTAL MITIGA	102,734	102,734	0	0	102,734	0	
1.3.086.86.040.06 - CMOD:YBM.1255: PEDESTRIAN/BIKE	35,489	10,365	0	0	10,365	25,124	
1.3.086.86.040.08 - CMOD:YBM.1255: TEMPORARY FACILITIES	87,715	87,715	0	0	87,715	0	
1.3.086.96.020.03 - YBM.1255: AC: ALLOC CONTING	1,901,480	0	0	0	0	1,901,480	74
87 - SURFACE TRACKWORK AND SYSTEMS -WORK PACKAGE 1256	139,989,000	87,566,838	687,744	2,497,164	90,064,002	49,924,998	
1.3.087.09.010.02 - STS.1256: GUIDEWAY: AT-GRADE SEMI-EXCLUSIVE (ALLOWS CROSS	2,860,000	2,668,250	9,500	35,500	2,703,750	156,250	
1.3.087.09.010.06 - STS.1256: GUIDEWAY: UNDERGROUND CUT & CVR	9,257,731	5,204,248	0	690,428	5,894,676	3,363,055	
1.3.087.09.010.07 - STS.1256: GUIDEWAY: UNDERGROUN	16,723,552	13,996,544	37,667	801,654	14,798,198	1,925,354	
1.3.087.09.010.09 - STS.1256: TRACK DIRECT FIXATION	6,761,089	6,492,658	80,250	151,500	6,644,158	116,932	
1.3.087.09.010.12 - STS.1256: TRACK: SPECIAL	4,449,637	4,449,637	0	0	4,449,637	0	
1.3.087.09.020.01 - STS.1256: AT-GRADE STATION	7,602,857	3,974,473	74,607	427,949	4,402,422	3,200,435	
1.3.087.09.040.02 - STS.1256: SITE UTILITIES, UTILITY RELOCA	17,464,046	14,655,379	0	0	14,655,379	2,808,667	
1.3.087.09.040.03 - STS.1256: HAZARDOUS MATERIALS	200,000	163,004	0	0	163,004	36,996	73
1.3.087.09.040.04 - STS.1256: ENVIRONMENTAL MITIGATION	50,000	49,000	0	0	49,000	1,000	73
1.3.087.09.040.07 - STS.1256: AUTOMOBILE BUS ACCE	2,116,925	2,031,924	0	0	2,031,924	85,001	
1.3.087.09.040.08 - STS.1256: TEMPORARY FACILITIES	13,896,832	11,953,454	0	10,000	11,963,454	1,933,377	
1.3.087.09.050.01 - STS.1256: TRAIN CONTROL AND SIGNALS	27,543,451	7,575,753	0	0	7,575,753	19,967,698	
1.3.087.09.050.02 - STS.1256: TRAFFIC SIGNALS AND	4,463,368	3,666,667	22,908	22,460	3,689,127	774,241	
1.3.087.09.050.03 - STS.1256: TRACTION POWER SUPPL	9,889,014	6,287,312	216,270	133,274	6,420,586	3,468,428	
1.3.087.09.050.04 - STS.1256: TRACTION POWER DISTRIBUTION	6,099,675	2,038,333	47,091	46,502	2,084,835	4,014,840	
1.3.087.09.050.05 - STS.1256: COMMUNICATIONS	7,996,237	1,510,321	159,451	167,397	1,677,718	6,318,519	
1.3.087.09.050.07 - STS.1256: CENTRAL CONTROL	2,614,586	849,881	40,000	10,500	860,381	1,754,205	
87 - SURFACE TRACKWORK AND SYSTEMS (STS) CMODs	(14,581,253)	2,830,782	0	0	2,830,782	(17,412,035)	)
1.3.087.89.040.01 - CMOD:STS.1256: DEMOLITION, CLEARING, EARTHWORK	399,000	399,000	0	0	399,000	0	
1.3.087.89.040.02 - CMOD:STS.1256: SITE UTILITIES, UTILITY RELOCA	1,482,322	1,328,566	0	0	1,328,566	153,756	
1.3.087.89.040.03 - CMOD:STS.1256: HAZARDOUS MATERIALS	18,221	18,219	0	0	18,219	2	
1.3.087.89.040.08 - CMOD:STS.1256: TEMPORARY FACILITIES	1,053,547	864,997	0	0	864,997	188,550	
1.3.087.89.050.01 - CMOD:STS.1256: TRAIN CONTROL	(17,776,769)	0	0	0	0	(17,776,769)	)
1.3.087.89.050.02 - CMOD:STS.1256: TRAFFIC SIGNALS AND	242,427	220,000	0	0	220,000	22,427	
1.3.087.99.020.01 - STS.1256: AC: ALLOC CONTING	1,544,543	0	0	0	0	1,544,543	75

—	ACTUAL COSTS							
[A] Cost Account Description	[ <b>B</b> ]	[C]	[D]	[E]	[F]	[G]	COCT	
	August 2019 Budget (YOE)	PRIOR MONTH Total	PRIOR MONTH Monthly	CURRENT Monthly	CURRENT Total	VARIANCE (B - F)	COST REPORT NOTES	
88 - STATIONS CONTRACT 1300	2,435,063	433,284	6,972	395,979	829,263	1,605,800		
1.3.088.06.080.04 - CN1300 CONSTRUCTION TRAILER [68CPT5441316.CPT5441316]	80,000	0	0	0	0	80,000		
1.3.088.06.080.04 - DT-CN1300 COMMUNICATIONS INSTALL [68CPT5441317.CPT5441317]	1,430,594	343,778	0	11,040	354,818	1,075,776		
1.3.088.06.080.04 - MTA Communications - Business Liaison to support CN1300 CON[68CPT544]	420,000	89,506	6,972	19,529	109,035	310,965		
1.3.088.06.080.04 - IT-CN1300 Installation [68CPT5441319.CPT5441319]	448,371	0	0	365,410	365,410	82,961		
1.3.088.06.080.04 - CN1300 Installation Mainteanance [68CPT5441320.CPT5441320]	25,000	0	0	0	0	25,000		
1.3.088.06.080.04 - DT Support - Stations [68CPT544135.CPT5441325]	31,098	0	0	0	0	31,098		
141 - CONSTRUCTION ADMINISTRATION	0	0	0	0	0	0		
142 - LEGAL/PERMITS	2,014,204	0	0	0	0	2,014,204		
1.3.142.01.080.06 - LGL.PRMTSF:LEGAL; PERMITS	2,014,204	0	0	0	0	2,014,204		
144 - STARTUP	8,300,329	0	0	0	0	8,300,329	Γ	
1.3.144.01.080.08 - STRT: STARTUP (SFMTA Transit)	6,941,907	0	0	0	0	6,941,907	1	
1.3.144.97.080.08 - STRTA: AC STARTUP ALLOC CONTIN	1,358,422	0			0	1,358,422		
151 - TEMPORARY LICENSE AGREEMENT	17,000	0	0	0	0	17,000	1	
1.3.151.01.080.06 - TEMP.LICPORARY LICENSE AGREEME	17,000	0	0	0	0	17,000		
170 - COMMUNICATIONS CONNECTIONS	10,599,579	0	0	32,098	32,098	10,567,482		
1.3.170.01.050.04 - COMM.CONNN:COMMUNICATION CONN	5,757,629	0	0	0	0	5,757,629	1	
1.3.170.01.050.05 - CSP Radio Design	641,950	0	0	32,098	32,098	609,853		
1.3.170.01.050.05 - CSP Radio Cable	377,788	0	0	0	0	377,788		
1.3.170.01.050.05 - CSP Radio Procurement	3,822,212	0	0	0	0	3,822,212		
181 - AON RISK INSURANCE CS 163	25,119,436	25,119,206	0	0	25,119,206	230		
1.3.181.01.040.08 - AON.CS163 AON RISK INS.	25,094,436	25,094,206	0	0	25,094,206	230		
1.3.181.01.080.03 - AON.CS171 AON RISK INS. STUDY	25,000	25,000	0	0	25,000	0		
191 - FARE COLLECTION CONTRACTOR	5,400,000	152,852	0	0	152,852	5,247,148	1	
1.3.191.01.050.06 - FARE.CONSUL:FARE COLLECTION	5,400,000	152,852	0	0	152,852	5,247,148	1	
192 - THALES T&S CENTRAL CONTROL	18,524,681	50,000	0	0	50,000	18,474,681	1	
1.3.192.01.050.01 - THALES T&S ATCS	487,972	50.000	0	0	50,000	437,972	1	
1.3.192.01.050.01 - CN1266-2 Advanced Train Control System (ATCS) - Implementation	14,611,285	0	0	0	0	14,611,285		
1.3.192.01.050.01 - CN1266-1 Advanced Train Control System (ATCS) - Equipment	3,425,424	0	0	0	0	3,425,424		
202 - JOC2-022.0	63,938	0	0	0	0	63,938	1	
1.3.202.01.040.02 - JOC2-022:15&22 POTHOLING UTIL1 LGHT FNDS	63,938	0	0	0	0	63,938	1	
203 - JOC2-029.0	53,317	0	0	0	0	53,317	-	
1.3.203.07.040.02 - JOC0292-029: RELOCATE VAULTS-S	53,317	0	0	0	0	53,317		
302 - PG&E	1.988.173	3,863,795	0	(104,709)	3,759,086	(1.770.913)	5	
1.3.302.03.050.03 - PGE PERMANENT POWER UMS	(2,350,000)	0	0	0	0	(2,350,000)	<u></u>	
1.3.302.03.050.03 - PGE POWER FEED UMS	2,959,826	1,294,573	0	0	1,294,573	1,665,253		
1.3.302.05.050.03 - PGE PERMANENT POWER CTS	(2,350,000)	1,22,1,375	0	0	1,22 1,375	(2,350,000)	)	
1.3.302.04.050.03 - PGE POWER FEED CTS	2,959,826	0	0	0	0	2,959,826		
1.3.302.05.050.03 - PGE PERMANENT POWER YBM	(2,368,540)	0	0	0	0	(2,368,540)	)	
1.3.302.05.050.03 - PGE POWER FEED YBM	3,125,222	2,569,222	0	(104,709)	2,464,513	660,709		
1.3.302.09.050.03 - PGE POWER FEED STS	11,839	_,,	0	0	_,,515	11,839		
331 - BAY AREA RAPID TRANSIT (BART)	951,356	471.063	0	0	471.063	480,293	†	
1.3.331.01.080.04 - CM:SFMTA LABOR-ENG SVCS-IRP/BART/SF	50,000	33,152		0	33,152	16,848	1	

	ACTUAL COSTS						
[A] Cost Account Description	[B]	[C]	[D]	[E]	<b>[F]</b>	[G]	000
	August 2019 Budget (YOE)	PRIOR MONTH Total	PRIOR MONTH Monthly	CURRENT Monthly	CURRENT Total	VARIANCE (B - F)	COST REPOR NOTE
1.3.331.01.080.06 - CM: BAY AREA RAPID TRANSIT (BART) [122A]	901,356	437,911	0	0	437,911	463,445	
333 - AMERICAN PUBLIC TRANSP. ASSOCIATION (APTA) CS-APTA	146,500	62,112	0	0	62,112	84,388	
1.3.333.01.080.03 - APTA:APTA - IRP [2G]	46,500	31,054	0	0	31,054	15,446	
1.3.333.01.080.03 - APTA:APTA - IRP [2C]	100,000	31,058	0	0	31,058	68,942	
334 - BART FARE COLLECTION SYSTEM	700,000	475,136	0	0	475,136	224,864	
1.3.334.01.050.06 - BART:BART FARE COLLECTION EQP	700,000	475,136	0	0	475,136	224,864	
401 - ECONOMIC AND WORKFORCE DEVELOPMENT (EWD)	17,600	17,600	0	0	17,600	0	
1.3.401.01.080.04 - EWD: MAYORS OFFICE ECON DEV	17,600	17,600	0	0	17,600	0	
402 - DEPARTMENT OF TECHNOLOGY	242,371	250,534	0	0	250,534	(8,163)	)
1.3.402.07.050.04 - DT:1UTL:COMM. CONNECTIONS	166,756	179,179	0	0	179,179	(12,423)	)
1.3.402.08.050.04 - DT:2UTL:COMM.CONNECTIONS	75,615	71,354	0	0	71,354	4,261	, 
404 - DEPARTMENT OF BUILDING INSPECTION (DBI)	1,204,081	1,204,081	0	0	1,204,081	0	
1.3.404.01.080.06 - DPT OF BUILDING INSPECTION	1,204,081	1,204,081	0	0	1,204,081	0	
491 - FORM B - REIMBURSEMENT	(12,227,954)	0	0	0	0	(12,227,954)	)
1.3.491.02.040.02 - FORMB - CONTRACT 1252 UTILITY REIMBUR	(254,050)	0	-		0	(254,050)	76
1.3.491.03.040.02 - FORMB - UMS:CONTRACT 1300 UTILITY REIMBURSEMENT	(528,370)	0			0	(528,370)	77
1.3.491.04.040.02 - FORMB - CTS:CONTRACT 1300 UTILITY REIMBURSEMENT	(451,703)	0			0	(451,703)	78
1.3.491.05.040.02 - FORMB - YBM:CONTRACT 1300 UTILITY REIMBURSEMENT	(100,000)	0			0	(100,000)	79
1.3.491.06.040.02 - FORMB - CONTRACT 1300 UTILITY REIMBUR	0	0			0	0	80
1.3.491.07.040.02 - FORMB - CONTRACT 1250 UTILITY REIMBUR	(2,275,419)	0			0	(2,275,419)	81
1.3.491.08.040.02 - FORMB - CONTRACT 1251 UTILITY REIMBUR	(7,618,412)	0			0	(7,618,412)	82
1.3.491.09.040.02 - FORMB - STS:CONTRACT 1300 UTILITY REIMBURSEMENT	(1,000,000)	0			0	(1,000,000)	83
TOTAL CONSTRUCTION PHASE	1,360,858,864	1,171,405,842	10,160,891	10,989,842	1,182,395,684	177,469,822	
1.4.091.01.070.01 - LRVS: LIGHT RAIL VEHICLES RFP [34B]	1,324,123	1,319,773	0	0	1,319,773	4,350	
1.4.091.01.070.01 - LRVS: LIGHT RAIL VEHICLES PROJECT MGT [68E]	828,009	828,009	0	0	828,009	0	
1.4.091.01.070.01 - LRVS: LRV PROCUREMENT ODC	25,000	0	0	0	0	25,000	
1.4.091.01.070.01 - LRVS: LRV PROCUREMENT	14,622,868	9,781,465	0	0	9,781,465	4,841,403	
1.4.091.97.070.01 - LRVA:AC: VEHICLES ALLOC CONTI	0					0	26
TOTAL VEHICLES	16,800,000	11,929,247	0	0	11,929,247	4,870,753	
1.5.015.01.060.01 - RE: EASEMENT ACQUISIT	400,000	322,939	0	0	322,939	77,061	
1.5.015.01.060.01 - RE: REAL EST SITE ACQ	15,955,138	14,224,616	0	0	14,224,616	1,730,522	
1.5.015.01.060.01 - RE: REAL ESTATE	766,272	766,272	0	0	766,272	0	
1.5.015.01.060.01 - RE: REC & PARK MOU	6,987,624	6,987,624	0	0	6,987,624	0	
1.5.015.01.060.01 - RE:-DEPT OF TRANSPOR	2,686,000	2,686,000	0	0	2,686,000	0	
1.5.015.01.060.01 - RE:-LICENSES FEES	400,000	381,311	0	0	381,311	18,689	
1.5.023.01.060.01 - ATTY:REAL ES	2,764,872	2,764,872	0	0	2,764,872	0	
1.5.101.01.060.02 - RES.RELO: RELOCATION COST	1,275,200	1,289,701	0	0	1,289,701	(14,501)	)
1.5.102.01.060.02 - COMM.RELO-RELOC COMMERCIAL	905,311	1,119,729	0	0	1,119,729	(214,418)	)
TOTAL ROW, LAND, EXISTING IMPROVEMENTS	32,140,418	30,543,065	0	0	30,543,065	1,597,353	
90 - CONTINGENCY	24,195,114	0	0	0	0	24,195,114	
				ï			
1.7.500.91.090.00 - UNALLOCATED CONTINGENCY TOTAL ALLOCATED CONTINGENCY	6,882,669 17,312,445					6,882,669 17,312,445	84

central subway

		ACTUAL COSTS					
[A] Cost Account Description	[B]	[C]	[D]	[E]	<b>[F]</b>	[G]	COST
	August 2019 Budget (YOE)	PRIOR MONTH Total	PRIOR MONTH Monthly	CURRENT Monthly	CURRENT Total	VARIANCE (B - F)	REPORT NOTES
TOTAL PROJECT COST	1,578,300,000	1,374,371,166	10,160,891	10,989,842	1,385,361,008	191,945,633	

# central subway

7.1 P	rogram Project Budget
1	The Central Subway Project (CSP) (SFMTA Capital Program CPT 544) is defined in the FTA-SFMTA October 2012 Full Funding Grant Agreement with a budget of \$1.578 billion.
2	The TBM Retrieval Shaft Relocation (SFMTA Capital Program CPT 690) is one of four capital projects that is related to CSP. These projects are reported for background information as needed outside of the main body of the Project Monthly Progress Report.
3	The Chinatown Plaza (CPT 718) is for Chinatown Station enhancement capital project. The project has funding outside of the Central Subway Project. The construction is carried out in Contract 1300 Contract Modifications.
4	CPT 665 is a Real Estate project to relocation in compliance with California regulations for business relocations but outside of the Central Subway Project as defined by the FTA FFGA.
5	CPT 705 is an SFMTA capital improvement between the Agency and community stakeholders outside of the Central Subway Project.
6	Utility company reimbursements (Form B) result in funds received for work carried out on behalf of utilities concurrent to CSP work to achieve efficiencies.
	PG&E Power Feed reimbursement funds are the refunds from PG&E when completion of Stations construction and switch to permanent power.
8	BART Elevator funds are reimbursements for work carried out on behalf of BART to install BART Powell Street Station elevator.
y .	The Tutor Perini - CAD Files funds are the result of payments by the contractor for project documentation not included in the contract.
10	SFPUC Sewer Main funds are reimbursements for work carried out on behalf of San Francisco PUC (includes 10% construction contingency).
	Traffic Effectiveness Project funded Contract Modification #40 for Culvert, Street & Sidewalk Restoration in North Beach are reimbursements for work carried out in Contract 1252 on behalf of SFMTA SSD.
12	SFPUC 24" Water Main funds are reimbursements for work carried out in Contract 1252 Contract Modification #41 on behalf of San Francisco PUC (includes construction management cost).
1.4	SFPUC North Beach 24" Water Main Additional Work funds are reimbursements for work carried out in Contract 1252 Contract Modification #48 on behalf of San Francisco PUC (includes construction management cost).
	CN1300 Contract Modification #6 is funded by Chinatown Plaza (CPT 718) project.
15	Traffic Effectiveness Project funded Contract Modification #51 for support for North Beach Restoration, OCS and Streetlighting which are reimbursements for work carried out in Contract 1252.
16	Public Works' funds are for reimbursements for work carried out on behalf of Public Works MOU for Water Line above YBM Station.
	SFWD funded Contract Modification #60 for 8' water line at the intersection of Fourth and Jessie Street which are reimbursements for work carried out in Contract 1252.

7.4 C	Contingency Management Trend Report
	In Oct 2014 Report, updated Contract 1250 contract cost to segregate contract amount and contract modification amount. Note that
	September 2013 Supplemental Authorized Contingency "column f" did not include completed contract.
18	
	In Oct 2014 Report, updated Contract 1251 contract cost to segregate contract amount and contract modification amount. Note that
19	September 2013 Supplemental Authorized Contingency "column f" did not include completed contract.
19	Contract 1252 Original Contract Value "column a" and Original Contingency "column f" did not match September 2013 Supplemental
	due to Supplemental were used the revised value to reflect Contract Modifications #3-#18. Reduced Contract 1252 contingency to
	reflect CMod #20 for retrieval shaft relocation cost \$5.15M funded by CPT690, CMod #40 for Culvert, Street & Sidewalk Restoration
	cost \$694,651 funded by Traffic Effectiveness Project (TEP), and CMod #41 for install 24" Water Main in North Beach cost \$328,860
	funded by SFPUC. In August 2015 report, release \$15M CN1252 Tunnel assigned contingency to program unallocated
	contingency. In March 2106 report, reduced Contract 1252 contingency by \$377,435 cost to reflect certification of five CMODS.
	CMod#49, #52 and #53 total \$221,967 are funded by CPS. CMod#51 Support for North Beach Restoration, OCS and Streetlighting
	cost of \$155,468 is being funded by TEP. Released \$155,468 CN1252 allocated contingency to program's unallocated contingency.
	In May 2016 report, reduced Contract 1252 contingency by \$185,913 cost to reflect certification of two CMODS. In July 2016 report,
	increased Contract 1252 contingency by \$15,259 cost to reflect certification of one CMOD. In October 2016 report, increased
	Contract 1252 contingency by \$319,658 to reflect certification of three credit CMODs. In March 2018 report, increased Contract 1252
	contingency by \$131,715 cost to reflect certification of two CMODS.
20	
	BART Elevator scope and SFPUC Sewer Main scope is in Contract 1300; effort will be funded by BART. In January 2015 Report,
	corrected Station Contract value to match awarded amount. In March 2019, \$18,036,709 was taken out of original contract of
	\$879,676,400 due to ATCS no longer being done by Tutor hence new revised budget of \$861,639,691. In August 2019, used new
	methodology to report on the potential changes to our contract cost. See backup via SCC codes. The budget number in cell m14
	has also been updated to reflect the true cost.
	In March 2016 Report, lowered Contract 1300 Stations CTS contingency by \$75,000 because Contract Modification #6 was funded
22	by Project CPT718. In Nov 2016 report, reversed moving contingency.
	In December 2017 Report, \$1,060,000 Job Readiness Budget is shown as an approved change in Column "b". In March 2019
	report, \$18,036,709 taken out of Tutor contract (STS package) and put into unallocated contingency. We then used the same amount from unallocated contingency, \$18,036,709 and moved to its own line for the ATCS (advanced train control system) contract.
	As of March 2019, Tutor has not given us credit for the \$18,036,709 that is still sitting on the STS AL-14 bid item. That bid item
	should not be \$25M but instead be \$7,054,078 to reflect amount we have previously paid out. We will continue to monitor the STS-
	AL bid item to make sure Tutor corrects the amount. In August 2019, we are showing the \$4,841,950 from unallocated program
	contingency being moved to SCC 50 Systems category.
	In December 2017 Report, there is a change in Column "f" and Column "h" to reflect reporting to include CN1250 and CN1251. Prior
	to this, Column "f" and Column "h" reporting excluded CN1250 and CN1251.
	In April 2015 report, real estate budget stated in RAMP Rev5 is \$36.7M, including \$1M contingency. The cost workbook ROW &
	contingency budget reflects this with \$36,511,799 and \$1,000,000 respectively. Revised cost book ROW budget & contingency to be
	\$37,511,799. The \$4,265,478 Caltrans lease savings is allocated to ROW allocated contingency. In February 2017, released
	\$5,265,478 from completed phase Real Estate assigned contingency to program unallocated contingency.
25	

# central o subway

-	
	In Dec 2014 Report, redistributed LRV budget to reflect recent firm bid cost per vehicle (\$3,327,250/unit) from vehicle procurement
	contract award. (SFMTA Board meeting 15JUL14, calendar item #11). Vehicle line item total budget remains unchanged,
	redistributed fund by reducing base amount to \$13,309,000, column "c" and increased allocated contingency column "h", by same
	amount. In Dec 2018 Report, increased LRV budget by \$3,491,000 to reflect final costs of vehicles (\$4,200,000/unit) for vehicle
	procurement contract to \$16,800,000. Reduced LRV contract and transferred the \$9,585,653 from LRV contingency to
26	unprogrammed contingency.
	In July 2018 Report, increased SCC 80 Professional Services category budget by \$2,263,498 due to additional costs related to
	CN1300 stations; cost was transferred from program unallocated contingency. In August 2019 report, we are realigned and adjusted
26a	the allocated contingency for Professional Services and moved to approved changes column.
	In Oct 2014 Report, made two corrections: i) revised Professional Services, Original Contract Value "column a" from \$310,518,041 to
	\$310,618,041, ii) revised Original Cogency. "column f" unallocated contingency from \$3,883,481 to \$3,845,945. In April 2015 report,
	used \$500K program contingency for CS-175 Bayland Soil Process contract. In August 2015 Report, added \$15M from Contract
1	1252. In March 2016 Report, the \$155,468 costs funded by other project offset credits added to program's unallocated contingency.
	In August 2016 Report, used \$15M to UMS contingency and \$5M to CTS contingency. In February 2017, increased \$5,265,478 from
	real estate contingency to program unallocated contingency and used \$1M for CN1300 Job Readiness Program contract. In July
	2018 report, used \$2,263,498 to increase SCC 80 Professional Services category regarding matters related to stations from program
	unallocated contingency. In August 2019 report, used \$4,841,950 to increased SCC 50 Systems category regarding matters related
	to CSP Radio from program unallocated contingency.
27	
21	The total Central Subway Project budget of \$1.578 billion, based on the October 2012 FFGA with the FTA, is the primary MPR
28	report reference.
29	Estimate at Completion is shown at Column "e".
30	Estimate at Completion is shown at Column "e".
- 50	
7.5 C	ontract Modification/Trend Log - Contract 1300 Stations
	Reported all trend cost for Contractor Change Order Requests and Proposed Contract Change and applied probability to forecasted
31	trends. In April 2016 Report, reviewed probability formula and adjusted cost. In May 2017, updated probability formula and adjusted
	cost.
7.6 B	udget Revisions: Report Sorted by Construction Packages
	In Dec 2014 Report, reduced CN1252 allocated contingency by \$28K to execute Contract Modification #46, see Report 7.5 Detail
	Contingency Usage Report. In August 2015 report, release \$15M CN1252 Tunnel assigned contingency to program unallocated
1	contingency. In March 2016 report, five contract modifications certified totaling \$377,435 of which \$155,468 is using another source
1	of funding. Released \$155,648 from CN1252 Tunnel assigned contingency to program unallocated contingency. In May 2016
1	
32	Report, reduced CN1252 allocated contingency by \$186K to execute Contract Modification #54 and #55, see Report 7.5 Detail
	Contingency Usage Report. In October 2016 Report, increased CN1252 allocated contingency by \$319,658 to execute three contract
	modifications (#57, #58 and #59), see Report 7.5 Detail Contingency Usage Report. In March 2018 Report, increased CN1252
	allocated contingency by \$131,715 to execute two contract modifications (#61 and #62), see Report 7.5 Detail Contingency Usage
1	Report. In December 2018 Report, released CN1252 allocated contingency of \$966,431 to program unallocated contingency.
1	

# central o subway

	In February 2017 report, initiated budget from program unallocated contingencies for CN1300 Job Readiness Program. CN1300 Job
33	Readiness Program budget was part of CN1300 base value, a deduction contract modification will lower CN1300 contract value.
	In April 2015, initiated budget from program unallocated contingencies for CS-175 Bayland Soil Process contract, refer to Note 20.
34	
	In March 2019, initiated transfer due to budget being withdrawn from Tutor contract (STS package) to fund the Advanced Train Control System contract amount of \$18,036,709. CN1266-2 Advanced Train Control System (ATCS) Implementation for
34a	\$14,611,285 and CN1266-1 Advanced Train Control System (ATCS) Equipment for \$3,425,424. In December 2018, initiated budget from program unallocated contingencies for AON Risk Insurance, refer to Note 20.
	in December 2010, initiated budget nom program unallocated contingencies for AON Misk insurance, relet to Note 20.
34b	In August 2019, we are showing the \$4,841,950 from unallocated program contingency being moved to SCC 50 Systems category to
34c	create the Radio related items.
	In February 2017, released completed phase real estate assigned contingency \$5,265,478 to program unallocated contingency.
35	
36	In Dec 2014 Report, redistributed LRV budget to reflect recent firm bid cost per vehicle (\$3,327,250/unit) from vehicle procurement contract award. (SFMTA Board meeting 15JUL14, calendar item #11). Vehicle line item total budget remains unchanged, redistributed fund by reducing base amount to \$13,309,000 and increased allocated contingency by same amount. In December 2018 Report, adjusted budget from \$13,309,000 to \$16,800,000 from allocated contingency. Took the remaining allocated contingency of \$9,585,653 and moved it to program unallocated contingency.
36a	In August 2019 Report, utilized the contingency of \$16,862,657 from 80.03 Project Management budget and 80.04 Construction Management budget and redistributed funds to align with AECOM budget to reflect true costs plus additional \$12,000,000 in 2019 annual work plan.
37	In October 2016 report, 1252 program contingency increased by \$319,658 due to execution of three contract modifications as credit offsets. In November 2016 report, took away \$75,000 funding from program's unallocated contingency and moved to CTS allocated contingency. In February 2017 report, initiated budget from program unallocated contingencies for CN1300 Job Readiness Program. CN1300 Job Readiness Program budget was part of CN1300 base value, a deduction contract modification will lower CN1300 contract value. Also released \$5,265,478 assigned real estate contingency to program unallocated contingency. In June 2017, initiated budget from Contract value (true final administrative close out cost) to program unallocated contingency, a deduction contract modification that lowered CN1251's contract value by \$125,501. In March 2018 report, 1252 program contingency increased by \$131,715 due to execution of two contract modifications as credit offsets. In July 2018, increased SCC category Professional Services in 80.04 Construction Management by \$2,263,498 by reducing program unallocated contingency. In August 2019, increased SCC category Other Construction in 50.05 CSP Radio by \$4,841,950 by reducing program unallocated contingency.

## central cosubway

### Connecting people. Connecting communities.

In April 2015 report, program contingency decreased by \$500,000. In August 2015 report, release \$15M CN1252 Tunnel assigned contingency to program unallocated contingency. In March 2016 report, released \$155,468 from Contract 1252 Tunnel assigned contingency and \$75,000 from Contract 1300 Stations assigned contingency totaling \$230,956. In August 2016, released a total of \$20M unassigned contingency to assigned contingency; \$15M to CN1300 UMS station and \$5M to CTS station. In February 2017 report, initiated budget from program unallocated contingencies for CN1300 Job Readiness Program. CN1300 Job Readiness Program budget was part of CN1300 base value, a deduction contract modification will lower CN1300 contract value. Also released \$5,265,478 assigned real estate contingency to program unallocated contingency. In July 2017, increased program unallocated contingency by \$125,501 due to CN1251's revised contract value. In July 2018, reduced program unallocated contingency by \$2,263,498 to fund additional costs for SCC category Professional Services in 80.04 Construction Managment. In December 2018, reallocated CN1252 budget of 2,402,247 (due to closeout cmod reduction of 1,435,816 and contingency release of 966,430) and LRV budget contingency by \$4,841,950 to fund additional costs for SCC category Other Construction in 50.05 to fund CSP Radio related program contingency by \$4,841,950 to fund additional costs for SCC category Other Construction in 50.05 to fund CSP Radio related services.

### 38

### 7.7 Budget Expenditures by SCC Codes

In March 2017, added new columns for "Supplemental 2013 Budget" and "Remaining Budget". In April, added new column for "Contingency". In May 2017, added new column for "Report Note". In May 2017, breakdown the combined SCC codes 10 to 50 into individual row for 10, 20, 40, 50 categories. Assigned SCC code to all CN1300 potential changes. Contract 1300 Station assigned contingency SCC are 20.01 and 20.03. The budget transfer is using assigned contingency to process contract modifications. In June 2017, adjusted and realigned SCC codes. In July 2018, the budget transfer is using SCC 90 program unallocated contingency to process an increase in budget for category SCC 80.03-90.04 PM For Design & Construction. In March 2019, added \$18,036,709 from taking out the ATCS from Tutor contract. The budget transfer was used to create a stand alone line for ATCS work in 50.01 under Thales.

#### 7.9 Detail Monthly Expenditure Report

Phase 1 Preliminary Engineering

In February 2017, line item budget was adjusted to line-up expenditures.

40 Famis cost for Preliminary Engineering (PE) is \$48,210,903.71. Cost Report for Preliminary Engineering (PE) is \$46,542,060. Some Design cost reported in Famis were moved to Design Phase.

### Phase 2 Design Phase

41 Famis cost adjustment to transfer Project Management cost from July 2013 to Phase 3 Construction Phase.

Famis Phase 1 PE Index Code: 357906.CPT5441112 cost is \$10,222,939

42 \$8,949,300 is reported in Cost Report Phase 1 PE and the balance of \$1,273,639 is reported in Phase 2 Design.

1.2.021.01.080.03 - FD:CTYCO-ARTS COMMISSION [357909ART001.CPT5441227]: FAMIS: \$1,425,167 Cost Report: \$1,425,167 cost is reported in Phase 2 Design, 1.2.021.01.080.03

Cost Transfer: Remaining cost is reported in Phase 3 Construction, 1.3.021.01.080.03 - ARTS:CTYCO-ARTS COMMISSION 43 [357909ART001.CPT5441227]

In December 2016 Report, Central Subway Project has re-activated CSA Audit Work Order to perform overhead audit for three 44 consultant forms.

# central o subway

	1.2.055.01.080.02 - FD:ODCs - 651 BRANNAN STREET [35CPT5441241.CPT5441241]:
	FAMIS: \$2,294,910
	Cost Report: \$2,294,910 1.2.055.01.080.02
	Cost Transfer: Future costs to be allocated to 1.3.055.01.080.02 - FD:ODCs - 651 BRANNAN STREET
45	[35CPT5441241.CPT5441241]
	1.2.063.01.080.03 - AECOM.CS149 OM-EPC JV CS149-PM [68CPT544133D.CPT544133D]:
	FAMIS: \$4,698,167
	Cost Report: \$4,698,167 on 1.2.063.01.080.03
46	Cost Transfer: Future costs to 1.3.063.01.080.03 - AECOM.CS149 OM-EPC JV CS149-PM [68CPT544133D.CPT544133D]
	AVA Cost \$395,204 is reported in Phase 2 Final Design 1.2.066.01.080.03
	In January 2017 Report, remove variance amount of (\$920,555) that was incorrectly reported in August 2016.
	1.2.071.01.080.02 - FD:FINAL DESIGN-DP1 [35CPT5441232.CPT5441232]:
	FAMIS: \$5,608,147
	Cost Report: \$5,469,336
49	Cost Transfer: \$138,811 to 1.3.071.01.080.04 - FD:FINAL DESIGN-DP1 [35CPT5441232.CPT5441232]
	1.2.072.01.080.02 - FD:FINAL DESIGN-DP2 [35CPT5441233.CPT5441233]:
	FAMIS: \$26,268,511
	COST REPORT: \$26,220,609
50	COST TRANSFER: \$47,902 to 1.3.072.01.080.04 - FD:FINAL DESIGN-DP2 [35CPT5441233.CPT5441233]
	1.2.073.01.080.02 - FD:FINAL DESIGN-DP3 [35CPT5441236.CPT5441236]:
	FAMIS: \$11,502,372
	COST REPORT: \$11,432,312
	COST TRANSFER: \$70,060 to 1.3.073.01.080.04 - CM: DP3 [35CPT5441236.CPT5441236]
Phase	e 3 Construction Phase
	1.3.021.01.080.03 - ARTS:CTYCO-ARTS COMMISSION [357909ART001.CPT5441227]:
	FAMIS: \$1,525,982
	Cost Report: \$1,425,167 1.2.021.01.080.03
	Cost Transfer: any future costs to 1.3.021.01.080.03
	In January 2017 Report, revised SCC Code from 1.2.032.02.080.02 -1424J-BOE LABOR [PWE1X5MPFUNA.CPT544112B112] to
	1.3.032.06.080.04 to correct incorrect SCC assignment for DPW support to construction phase.
53	
	In January 2017 Report, revised SCC Code from 1.2.032.02.080.02 -1424J-BOE LABOR [PWE1X5MPFUNA.CPT544112C112] to
	1.3.032.06.080.04 to correct incorrect SCC assignment for DPW support to construction phase.
54	
	In January 2017 Report, revised SCC Code from 1.2.032.02.080.02 -1424J-BOE LABOR [PWE1X5MPFUNA.CPT544112D112] to
55	1.3.032.06.080.04 to correct incorrect SCC assignment for DPW support to construction phase.
	In January 2017 Report, revised SCC Code from 1.2.032.02.080.02 -1424J-BOE LABOR [PWE1X5MPFUNA.CPT544112E112] to
	1.3.032.06.080.04 to correct incorrect SCC assignment for DPW support to construction phase.
56	• • •

# central Csubway

	In January 2017 Report, revised SCC Code from 1.2.032.02.080.02 -1424J-BOE LABOR [PWE1X5MPFUNA.CPT544112F112] to
	1.3.032.06.080.04 to correct incorrect SCC assignment for DPW support to construction phase.
57	
	In January 2017 Report, revised SCC Code from 1.2.032.02.080.02 -1424J-BOE LABOR [PWE1X5MPFUNA.CPT544112G112] to 1.3.032.06.080.04 to correct incorrect SCC assignment for DPW support to construction phase.
58	
	1.3.055.01.080.02 - FD:ODCs - 651 BRANNAN STREET [35CPT5441241.CPT5441241]:
	FAMIS: \$2,294,910
	Cost Report: \$2,294,910 1.2.055.01.080.02 - FD:ODCs - 651 BRANNAN STREET [35CPT5441241.CPT5441241]
59	Cost Transfer: Future costs to be allocated to 1.3.055.01.080.02
	1.3.063.01.080.03 - AECOM.CS149 OM-EPC JV CS149-PM [68CPT544133D.CPT544133D]:
	FAMIS: \$4,698,167
	Cost Report: \$4,698,167 on 1.2.063.01.080.03
	Cost Transfer: Future costs to 1.3.063.01.080.03 - AECOM.CS149 OM-EPC JV CS149-PM [68CPT544133D.CPT544133D]
	In February 2017, transferred \$1,060,000 from programs unallocated contingency to initiate CN1300 JOB READINESS contracts,
	(cost account code 1.3.064.06.040.08). A deductive Construction Modification to CN1300 will process.
	Used \$500K program contingency for CS-175 Bayland Soil Process contract. Refer to Report Notes #20.
	1.3.071.01.080.04 - FD:FINAL DESIGN-DP1 [35CPT5441232.CPT5441232]:
	FAMIS: \$5,608,147
	Cost Report: \$5,469,336
	Cost Transfer: \$138,811 to 1.3.071.01.080.04 - FD:FINAL DESIGN-DP1 [35CPT5441232.CPT5441232]
	1.3.072.01.080.04 - FD:FINAL DESIGN-DP2 [35CPT5441233.CPT5441233]:
	FAMIS: \$26,268,511
	COST REPORT: \$26,220,609
64	COST TRANSFER: \$47,902 to 1.3.072.01.080.04 - FD:FINAL DESIGN-DP2 [35CPT5441233.CPT5441233]
65	Contract 1251 Final cost is \$20,794,582.
	In March 2016, July 2016 and October 2016, contract 1252 modifications budget and actuals have been realigned and adjusted to
	reflect actuals costs.
	In March 2016, July 2016 and October 2016, contract 1252 modifications budget and actuals have been realigned and adjusted to
67	reflect actuals costs.
	Revised Contract 1252 allocated contingency SCC code from 040.08 to 010.07.
	In July 2015 Report, used Contract 1300 Contractor schedule to report budget and actual cost. The Standard Cost Categories
	(SCC) allocation changed from previous reports. In August 2015 Report, adjusted some of Contract 1300 Contractor SCC
	assignment to match most of previous SCC assignment. In March 2016, \$75,000 Cmod#6 subtracted from CN1300 Stations
	contingency (using CPT718 funding) and transferred to Program contingency; this lead to the total CN1300 Station budget being
	lowered.
	Revised Contract 1300/UMS allocated contingency SCC code from 040.08 to 020.03.
	In March 2016 Report, reduced Contract 1252 contingency by \$377,435 cost to reflect certification of five CMODS.
72	Revised Contract 1300/CTS allocated contingency SCC code from 040.08 to 020.03.
73	Negative Current or Prior Monthly expenditure is due to replenish allowance expenses by approved Contract Modifications.
15	

# central o subway

74	Revised Contract 1300/YBM allocated contingency SCC code from 040.08 to 020.03.
75	Revised Contract 1300/STS allocated contingency SCC code from 040.08 to 020.01.
	In August 2019 Report, reallocated and aligned SCC 80 Professional Services category budget by \$2,956,812 due to additional
75a	costs; cost was transferred from construction management allocated contingency.
76	Revised Form B Reimbursements SCC code from 900.01 to 040.02
77	Revised Form B Reimbursements SCC code from 900.01 to 040.02
78	Revised Form B Reimbursements SCC code from 900.01 to 040.02
79	Revised Form B Reimbursements SCC code from 900.01 to 040.02
80	Revised Form B Reimbursements SCC code from 900.01 to 040.02
81	Revised Form B Reimbursements SCC code from 900.01 to 040.02
82	Revised Form B Reimbursements SCC code from 900.01 to 040.02
83	Revised Form B Reimbursements SCC code from 900.01 to 040.02
	Increase Program contingency \$1,023,508. Refer to Report Notes #11 and #12. In April 2015 report, program contingency
	decreased by \$500,000. Refer to Report Notes #20. In August 2015 report, release \$15M CN1252 Tunnel assigned contingency to
	program unallocated contingency. In March 2016 report, program unallocated contingency increased by \$230,468. In August 2016,
	released \$20M to CN1300 Construction assigned contingency from program unallocated contingency. In February 2017, used
	\$1,060,000 for CN1300 Job Readiness Program from unallocated contingency, refer to Note 30. Also, released \$5,265,478
	assigned real estate contingency to program unallocated contingency, refer to Note 27. In July 2018 report, used \$2,263,498 to fund
	SCC 80 Professional Services category regarding matters related to stations from program unallocated contingency. In December
	2018, moved \$11,987,900 from CN1252 and LRV contingency to program unallocated contingency. In March 2019, added
	\$18,036,709 from taking out the ATCS from Tutor contract. The budget transfer was used to create a stand alone line for ATCS
	work in 50.01 under Thales. In August 2019, used \$4,841,950 from program unallocated contingency to create CSP Radio Design,
	CSP Radio Cable, and CSP Radio Procurement in SCC 50 Systems category. Waiting for a contract modification to readjust the
	borrowed contingency from unprogramed contingency.
84	



# Appendix B

## **DETAIL SCHEDULE REPORTS**

### SCHEDULE HIGHLIGHTS

The Master Project Schedule (MSP) below includes progress through August 2019. The August 2019 Schedule Update submittal from Contract 1300 Contractor was not submitted as the CN1300 Contractor has not provided the updated corrections to their June 2017, through July 2018 Schedule Updates. The Contract 1300 schedule represented in this report is based on the SFMTA August 2019 Schedule Update.

The MPS shows a forecast Revenue Service Date of Summer 2021 based on a revised assessment of the overall schedule and the current project conditions. The revised schedule will be evaluated with the FTA during a risk schedule workshop in October.

The controlling critical (longest) path of the MPS runs through the electrical activities within the tunnel which are impacting the TPC's Startup and Testing and subsequently the rail activation process. The latest schedule shows the longest path running through the Surface, Tracks and Systems (STS).

SFMTA continues to meet with Contractor to discuss all schedule concerns and comments. TPC has not been able to correctly staff the project which could potentially delay the project. In order to achieve the Baseline work productivity, TPC needs to increase the number of crews assigned to electrical work, allowing concurrent work within the tunnel and stations in order to make this completion date possible. It also requires that the front end portion of ATCS Startup and Testing is performed concurrently with TPC's Startup and Testing followed by ATCS software testing in coordination with SFMTA Operations.

Contract 1300 Contractor submitted fifty-four (54) Schedule Updates from December 2014 to July 2019. SFMTA rejected twenty eight (28) Schedule Updates from January 2016 to April 2016 and June 2016 to June 2018 due to multiple and repetitive issues that vary from incorrect working sequences to unrealistic forecasted completion dates to artificially steering the schedule longest path through certain portions of the project. SFMTA approved as noted December 2014 through December 2015, and May 2016 Schedule Updates. Contractor has been directed to provide a Revised Schedule as required by the overall settlement agreement to maintain the forecasted project completion.

### Contract 1300 - WP1253 UMS / WP1254R CTS / WP1255 YBM / WP1256 STS:

The Contractor, Tutor Perini Corporation's (TPC) baseline schedule is incorporated into the master program schedule. The preliminary SFMTA Contract 1300 August 2019 schedule is used within the August Report. The SFMTA Contract 1300 August 2019 schedule is based on the approved baseline schedule logic with adjustments made as mentioned above. The SFMTA will continue to use the SFMTA Contract 1300 schedule update as a forecasting tool going forward until the Contract 1300 Contractor submits an acceptable schedule that addresses all of SFMTA scheduling concerns.


### Work Package P-1254R (CTS) has performed the following work this month:

 Completed applying vermiculite and GFRC panel brackets at North and South Platform Caverns

- Continued installing traction power conduits and fire sprinkler piping at North and South Platform Caverns
- Completed constructing formwork, installing rebar, and placing concrete for Upper Mezzanine level slabs at Headhouse
- Completed installing box struts at Upper Mezzanine level at Headhouse
- Completed installing Stair 5A
- Continued installing stair 5
- Continued electrical switchgear installation on the concrete pads and HVAC ductwork installation at Headhouse Platform level
- Continued Emergency Ventilation fan installation on the Concrete pads at Headhouse Under Platform level
- Continued CMU wall curb installation on the Headhouse Underplatform Level, Platform Level, Lower Mezanine and Upper mezzanine Levels.
- Continued shotcrete for slurry walls, install drain mat and waterproofing for Intermediate, Lower Mezzanine, and Upper Mezzanine levels at Headhouse
- Completed construction for PG&E permanent power tie-in on Stockton Street
- Continue constructing Concourse walls at North Platform Cavern
- Continue waterproofing installation for North and South Cavern Headwalls
- Completed Northbound OCS restoration on Stockton Street
- Continued removing temp wales and bracing at Headhouse
- Reopened Stockton Street between Washington and Clay
- Continued street work (minor), ongoing monitoring and surveying

## Work Package P-1254R (CTS) will perform the following work next month:

- Complete installing Southbound rail at North/South Platform Caverns
- Complete waterproofing installation for North/South headwall
- Complete North Platform Cavern Concourse Walls
- Continue installing GFRC panels at North and South Platform Caverns
- Continue installing Escalator 1 & 2 at North Platform Cavern
- Continue electrical switchgear installation at Headhouse Platform level
- Complete installing rebar, electrical, and plumbing for Upper Mezzanine level slabs at Headhouse
- Complete shotcrete for slurry walls, install drain mat and waterproofing for Concourse level at Headhouse
- Continue shotcrete for slurry walls, install drain mat and waterproofing for Intermediate, Lower Mezzanine and Upper Mezzanine levels at Headhouse
- Complete permanent paving for Southbound Stockton Street
- Complete Southbound OCS relocation on Stockton Street
- Begin stair 2 construction
- Begin rebar installation, formwork, and concrete for North/South Cavern Headwalls
- Begin Arch closure composite wall and GFRC panel installation at Concourse level



## Work Package P-1253 (UMS) has performed the following work this month:

- Platform Station: Continued construction of stairs and elevators. Continued glass enclosure around elevators. Continued to install overhead plumbing, fire protection piping, and overhead fixture and electrical. Continued installation of unistrut grid for ceiling panels, overhead conduits/piping and LED Artwork. Continued to install speaker and lighting system at Platform Strut Level. Continued installation of lights on top and bottom of wales. Continued installation of escalators. Continued installation of Platform level to trackway stairs. Began installation of floor drains on Concourse level
- North Concourse: Continued installation of overhead fixture and electrical. Continued cement plaster finish in various rooms. Continued installation of clean agent piping and control panel, dampers, electrical lights and overhead

electrical in main electrical annex room. Continued installation of platform walls and deck at temporary man lift opening

- South Concourse: Continued installation of overhead electrical. Continued installation of unistrut for ceiling panels, overhead conduits/piping and LED artwork. Continued installation of ceiling glass panels. Began cement plaster layout and framing
- Street/Surface: Completed pavement renovation work on Stockton Street between Geary and Post Streets. Continued waterproofing and began installation of precast architectural concrete elements for USG terrace level. Began preparation for the installation of the rustic terrazzo sidewalk on the corner of Geary and Stockton Streets

### Work Package P-1253 (UMS) will perform the following work next month:

- Platform Station: Continue installation of stairs and elevators. Continue installation of glass enclosure around elevators. Continue installation of escalator. Continue installation of overhead plumbing, fire protection piping, and overhead fixture and electrical. Continue to install speaker and lighting system at Platform Strut level. Continue preparation for terrazzo flooring on Platform level. Continue installation of curved ceiling hangers/metal panels. Continue installation of tactile warning strip, directional tile and photo luminescent strip at Platform edge. Continue installation of floor drains on Concourse level. Continue installation of Platform level to trackway stairs
- North Concourse: Continue installation of fire sprinklers on Intermediate Strut, Mezzanine, and Concourse level. Prepare for energization at main electrical room
- South Concourse: Continue installation of ceiling glass panels. Continue installation of overhead electrical. Continue installation of escalators. Continue cement plaster layout and framing
- Street/Surface: Complete installation of the rustic terrazzo sidewalk on the corner of Geary and Stockton Streets. Begin demolition, installation of granite curb, brick sidewalk, and pedestrian ramps north of Market Street. Continue installation of precast architectural concrete elements for USG terrace level


y ID	Activity Name	2019											
		Jul	Aug	Sep	Oct	Nov	Dec						
ENTRAL SUB	WAY PROJECT												
Construction Ph	ase												
Construction CN-13	00												
Construction UMS S													
Administrative / Mil	estones												
Preconstruction						•							
Engineering & Proc	urement												
Site Work / Utility R	elocation			•									
Drilled Shafts													
Concrete/Shotcrete		<u>+</u>											
Structural Steel		-											
Masonry Mechanical													
Surface Level		1											
All Levels													
Concourse Level		1											
UMS.22.11.0220	UMS_CN_Install Sump Pump												
UMS.22.11.0160	UMS_CN_Install Floor Hydrants Concourse Level												
UMS.23.74.0475	UMS_CN_Install Fan Coil Unit #12		1										
UMS.21.12.0255	UMS_CN_Install DSP &TSP Risers in Chase - Down To Mezz Lvl - Concourse S												
UMS.23.74.0865	UMS_CN_Install Refrigerant Piping - FCU-#12 to Branch Selector Unit #12		1										
UMS.23.34.0275	UMS_CN_Install HVAC Aux Comm Rm Supply Fan SF-007												
UMS.23.34.285	UMS_CN_Install HVAC Elec Closet Supply Fan SF-004												
UMS.22.13.0120	UMS_CN07 - Connect Surface Drainage to Exisitng 8" Sewer Lateral.												
UMS.23.73.0315	UMS_CN_Install Air Cooled Condensing Unit #2												
UMS.23.31.0305	UMS_CN_09 Install HVAC Duct Branches Mech Rm		1										
UMS.23.34.0295	UMS_CN_21 - Install HVAC Elec Closet Supply Fan SF-006												
UMS.23.74.0535	UMS_CN_Install Fan Coil Unit #18		1										
UMS.23.34.0315	UMS_MZ_Install HVAC Elec Closet Supply Fan SF-003												
UMS.23.73.0325	UMS_CN_Install Air Cooled Condensing Unit #3												
UMS.23.34.0305	UMS_CN_Install HVAC Elec Closet Supply Fan SF-005	ti											
UMS.21.12.0305	UMS_MZ_Install DSP &TSP Mains - Mezzanine Sector 3		-										
UMS.23.31.0150	UMS_CN_Install HVAC - Misc Duct Concourse Level Sectors 3-6												
UMS.23.31.0285	UMS_CN_Install HVAC Supply Main SF-001 to Cooling Units												
UMS.23.73.0335	UMS_CN_Install Air Cooled Condensing Unit #4												
UMS.21.12.0215	UMS_CN_Install DSP Drops & FHCs - Concourse Sector 3		· · · · · · · · · · · · · · · · · · ·										
UMS.22.11.0150	UMS_CN09_Install DCW - Sector 2												
UMS.23.31.0235	UMS_CN_Install HVAC Exhaust Main EXF-001 to Exhaust Air Plenum												
UMS.21.13.0246	UMS_CN_Install_Pre-Action Fire Suppression System Piping & Detectors - Main I												
UMS.23.74.0945	UMS CN Install Refrigerant Rack Piping - ACCU's to Chase @ A/16												
UMS.08.90.0360	UMS_Install Louvers For Vent Shaft @ Stair #1			-									

### Work Package P-1255 (YBM) has performed the following work this month:

- Placed concrete for sidewalk on 4<sup>th</sup> street and temporary fencing
- Continued installing Elevators 1 and 2
- Installed glass railing at openings in the Station Concourse
- Installed electrical wiring in the Concourse Headhouse
- Began placing moisture treatment for flooring on the Station Concourse
- Continued installing lighting fixtures on the Station Platform and Concourse
- Continued installing dampers in the Mezzanine level
- Finished installing tactile pavers at Platform level and Station Platform
- Installed CMU door frames throughout the station
- Installed sound dampers in Station Mezzanine
- Continued installing fireproofing, sprinkler system, and concrete floor in Headhouse Concourse

### Work Package P-1255 (YBM) will perform the following work next month:

- Continue installing Stair 6
- Continue installing Elevators 1 and 2
- Complete installing Escalators 3 and 4
- Continue installation of Headhouse Vent Shaft
- Continue placing concrete floor at Headhouse Mezzanine
- Continue installing sound dampers in Station Mezzanine
- Install restroom fixtures and place ceramic tiles for bathrooms in Headhouse
   Concourse
- Continue installing metal wall and ceiling in Station Concourse
- Begin installing conduits and boxes at 5 line in Headhouse Invert
- Begin installing terrazzo finish at Station Platform
- Continue installing traction power equipment at Station Invert
- Continue placing concrete floor at Headhouse Mezzanine



## Work Package P-1256 (STS) has performed the following work this month:

 Continued traction power conduit and other electrical conduit installation inside tunnel

- Continued tunnel lighting installation
- Continued walkway installation inside tunnel
- Continued track installation in tunnel
- Continued track installation on 4<sup>th</sup> Street
- Continued 4<sup>th</sup>/Brannan platform construction Continued 4<sup>th</sup>/King pavement renovation

## Work Package P-1256 (STS) will perform the following work next month:

- Continue 4<sup>th</sup>/Brannan platform construction
- Continue traction power conduit and other electrical conduit installation inside tunnel
- Continue tunnel lighting installation
- Continue walkway installation inside tunnel
- Continue track installation inside tunnel
- Continue track installation on 4<sup>th</sup> Street


ctivity ID	Activity Name			2019			2020	)
		Aug	Sep	Oct	Nov	Dec	Jan	Feb
<b>CENTRAL SUE</b>	3WAY PROJECT							
Construction Pl	hase							
	300							
Construction STS								
Preconstruction	r-1230							
Concrete/Shotcret	te							
Tunnel Concrete								
Structural Steel			•					
Electrical								
Electrical - Transp	ortation	1						
Trackwork								
Track System Wor	1k			1				
No 13-Disp								
Chinatown Statio								
Union Square Sta Moscone Station								
Fourth/King Inter		_		_				
Fourth Street	ISCCION							
Fifth Street					1			
Fourth/Brannan	Station							
Harrison St								
Bryant St			•		-			
Brannan St			•	-				
Townsend St								
Northbound Tun								
STS.26.05.1470	STS_Install: Tunnel Electrical - Unistrut For Conduit & Signal Supports - NB China		t i					
STS.26.05.1490	STS_Install: Tunnel Electrical - Electrical Power Conduit & JB's - NB Chinatown to		•					
STS.26.05.1970	STS_Install: Tunnel Electrical - Emerg Tel/SFFD Tel/Blue Lights - NB Portal To Mc		•					
STS.26.05.0740	STS_Install: Tunnel Electrical - Electrical Power Conduit & JB's - NB Moscone to	_	•					
STS.26.05.0440	STS_Install: Tunnel Electrical - Mini-Power Centers EP1-EP9 - NB Portal To Mos		•					
STS.34.42.2270	STS_Install: Train Control - Train Control Conduit - & JB's NB Portal To Moscone		•					
STS.26.05.1570	STS_Install: Tunnel Electrical - Mini-Power Centers EP59-EP63 - NB Chinatown t		•					
STS.34.42.0510	STS_Install: Train Control - ATSC Entry Point Signage - Portal		1					
STS.26.05.0405	STS_Install: Tunnel Electrical - Traction Power Conduit - NB Portal to Moscone		<b>–</b>					
STS.26.05.3900	STS_Install: Tunnel Electrical -Pull/Terminate Power & Lighting - NB Portal To Mo:		<b>–</b>					
STS.34.42.0900	STS_Install: Train Control - ATSC Entry Point Signage - Moscone Station		1					
STS.26.05.4040	STS_Install: Tunnel Electrical - Electrical Lighting Conduit & JB's - NB Moscone to		•					
STS.26.05.4060	STS_Install: Tunnel Electrical - Electrical Lighting Conduit & JB's - NB Union Squa		<b> </b>					
STS.26.05.1120	STS_Install: Tunnel Electrical - Electrical Power Conduit & JB's - NB Union Squar							
STS.26.05.0820	STS_Install: Tunnel Electrical - Mini Power Centers EP11-EP29 - NB Moscone to	1						
STS.34.42.1270	STS_Install: Train Control - ATSC Entry Point Signage - Union Square Station	†	1				1	
STS.34.42.0490	STS Install: Train Control - Remote Feed Boxes- NB Portal to Moscone		1 1					

### SCHEDULE REVISIONS

The SFMTA Contract 1300 August 2019 schedule update was added this period to the Central Subway Project Master Schedule.


### LIST OF SCHEDULE REPORTS

- 1.1. Schedule Contingency Drawdown
- 1.2. Master Summary Schedule
- 1.3. Program Critical Path Schedule
- 1.4. Construction Contract Summary Schedule
- 1.5. Detail Schedule for Remaining Work



vity ID	Activity Name	Original	Start	Finish	20	019				20	020	
		Duration				Q	3	Q4	Q1	Q2	Q3	Q4
ENTRAL	SUBWAY PROJECT	4736	03-Jun-03 A	29-Jul-21						1		
Program I	Level Milestones	4958	03-Jun-03 A	29-Jul-21		1		1		1	1	
PJD1000	Central Subway Project Start	0	03-Jun-03 A									
MS0004A	Tunnel Excavation Complete - Project Milestone #4A	0		05-Sep-14 A								
MS0019	Baseline Finish Date: 12-26-2018	0		29-Jul-21*								
MS0009	CSP Revenue Service Date	0		29-Jul-21*							 - - -	
Prelimina	y Engineering Phase	2661	03-Jun-03 A	07-Jan-10 A								
Final Desi	gn	1811	08-Jan-10 A	17-Jun-13 A								
Light Rail	Vehicles	2509	15-Apr-13 A	26-Feb-20					Lig	ht Rail Vehicles		
Real Estat	e e	3130	01-Aug-08 A	02-Jan-14 A								
Construct	ion Phase	3017	04-Jan-10 A	29-Jul-21						· · · · · · · · · · · · · · · · · · ·		
Constructi	on Support and Costs	3486	04-Jan-10 A	25-Jul-21								
Constructi	on Utility Contract #1- MOS & Portal CN-1250	505	04-Jan-10 A	23-May-11 A								
Constructi	on Utility Contract #2 - UMS CN-1251	643	12-Jan-11 A	15-Oct-12 A								
Constructi	on Tunnels CN-1252	1518	08-Jun-11 A	26-Aug-19			🗸 Con	struction Tunn				
Constructi	on STS P-1256 ATCS	1697	20-May-14 A	16-Sep-20								Construction
Constructi	on STS P-XXXX Radio	217	26-Aug-19	30-Jun-20			+	1 1 1		-	Constructio	on STS P-XX
Constructi	on CN-1300	1898	03-Jun-13 A	27-Sep-20				1 1 1		1		Construc
CN- 1300 I	Vilestone	1898	17-Jun-13 A	27-Sep-20	-	1						<b>CN-</b> 1300
Constructi	on UMS Station P-1253	1835	17-Jun-13 A	30-Jun-20	-					-	Constructio	on UMS Stati
Constructi	on CTS Station P-1254R	1835	17-Jun-13 A	30-Jun-20						 !	Constructio	on CTS Statio
Constructi	on YBM Station P-1255	1835	10-Jun-13 A	30-Jun-20							Constructio	on YBM Stati
Constructi	on STS P-1256	1835	03-Jun-13 A	30-Jun-20	-						Constructio	on STS P-125
Project Sta	art Up	395	29-Jun-20	29-Jul-21						•		
Jnallocate	ed Contingency	484	26-Aug-19	29-Jul-21			+					
CO1.700	Cost Activity Unallocated Contingency (LOE) - 1.7.500.99.090.00 - Contingency	484	26-Aug-19	29-Jul-21							 ! !	


SFMTA Central Subway Project	1
Master Project Schedule	1
Summary Schedule - August 2019	1
	1



															Page	e 1 of 1
ctivity ID	Activity Name	Origina Duration	Start	Finish	Total Float	2019 Q	3 0	Q4 Q1	2 Q2	020 Q3	Q4	Q1	20 Q2	021 Q3	Q4	2022 Q1
Program Leve	I Milestones	0	29-Jul-21	29-Jul-21	-293											
MS0019	Baseline Finish Date: 12-26-2018	C		29-Jul-21*	-293								- 	Baselin	e Finisl	n Date: 12
MS0009	CSP Revenue Service Date	C	1	29-Jul-21*	-293								1 1 1	♦ CSP Re	evenue s	Service D
CN-1300 Miles	stone	0	29-Jun-20	29-Jun-20	-426											
MS-10	Substantial Completion - 1,700 Calendar Days (SP-4.B) { 10-Feb-18 }	0		29-Jun-20*	-426					Substa	ntial Com	letion - 1	700 Caler	dar Days (S	P-4.B)	{ 10-Feb-1
			06-May-19 A							1 			   			•
Construction S					-304		ете і	nstall: Tunnel	Electrica	Mini D	wor Cont	re ED1 El		ortal To Mos	0000	
	STS_Install: Tunnel Electrical - Mini-Power Centers EP1-EP9 - NB Portal To Mc		26-Aug-19	28-Aug-19	-297			Install: Tunne		1						Squaro
	STS_Install: Tunnel Electrical - Mini Power Centers EP11-EP29 - NB Moscone 1		29-Aug-19	03-Sep-19	-297			Install: Tunn	1	1	1		1			
	STS_Install: Tunnel Electrical - Pull/Terminate Power & Lighting - NB Moscone		04-Sep-19	10-Sep-19	-297			_Install: Tunr	1							-
	STS_Install: Tunnel Electrical - Pull & Terminate Power & Lighting - NB Union		11-Sep-19	17-Sep-19	-297			S_Install: Tuni						1		
	STS_Install: Tunnel Electrical - OCS Catenary Hangers - In NB Portal		18-Sep-19	20-Sep-19	-297			S_Install: Tur		1	-	-			10	
	STS_Install: Tunnel Electrical - OCS Catenary Hangers - NB Portal To Moscone		23-Sep-19	27-Sep-19	-297			TS_Install: Tu	1	1	1	-	1	1		aro
	STS_Install: Tunnel Electrical - OCS Catenary Hangers - NB Moscone to Union		30-Sep-19	04-Oct-19	-297			STS_Install: T	1	1	1	-		1	-	
	STS_Install: Tunnel Electrical - OCS Steady Arm Assemblies - NB Moscone to		07-Oct-19	15-Oct-19	-297			STS_Install:			-		1			-
	STS_Install: Tunnel Electrical - OCS Wires. Spacers, Insulators - NB Moscone		16-Oct-19	04-Nov-19	-297			STS_Instal		1		•				
	STS_Install: Tunnel Electrical - OCS Wires. Spacers, Insulators - NB Union Sq		05-Nov-19	21-Nov-19	-297					1	1		1	1		
	STS_Install: Tunnel Electrical - Pull/Terminate Traction Power Cable - PFCB NI		22-Nov-19	05-Dec-19	-297			STS_Insta	1	1				i		
	STS_Install: Tunnel Electrical - Pull/Terminate OCS Riser Cable - PFCB NB03 1		06-Dec-19	09-Dec-19	-297									Cable - PFC		
	STS_Install: Tunnel Electrical - Pull/Terminate Traction Power Cable - PS-04 To	2	10-Dec-19	11-Dec-19	-297			• _		1				ower Cable		
STS.34.22.2890	STS_Install: Tunnel Electrical - Pull/Terminate Traction Power Cable - PFCB NI	8	12-Dec-19	23-Dec-19	-297									Power Cable		
STS.34.22.2910	STS_Install: Tunnel Electrical - Pull/Terminate Traction Power Cable - PS-05 Te	1	24-Dec-19	24-Dec-19	-297				1	1			1	Power Cable		
STS.34.22.2920	STS_Install: Tunnel Electrical - Pull/Terminate Traction Power Cable - PFCB NI	7	26-Dec-19	03-Jan-20	-297				i i	1	i i			Power Cabl		
STS.34.22.3070	STS_Install: Tunnel Electrical - Pull/Terminate OCS Riser Cable - PS-04 To PF(	1	06-Jan-20	06-Jan-20	-297				- i	i.	i		i	ser Cable - P		
STS.34.22.3080	STS_Install: Tunnel Electrical - Pull/Terminate OCS Riser Cable - PFCB NB05 1	3	07-Jan-20	09-Jan-20	-297				1	1	1		!	ser Cable - F		
STS.34.22.3100	STS_Install: Tunnel Electrical - Pull/Terminate OCS Riser Cable - PS-05 To PF(	1	10-Jan-20	10-Jan-20	-297									ser Cable - I		
STS.34.22.3110	STS_Install: Tunnel Electrical - Pull/Terminate OCS Riser Cable - PFCB NB10 1	1	13-Jan-20	13-Jan-20	-297				1	1			1	iser Cable -		
STS.34.22.2860	STS_Install: Tunnel Electrical - Pull/Terminate Traction Power Cable - PFCB NI	15	14-Jan-20	03-Feb-20	-297				1	1				ion Power C		
STS.34.22.2870	STS_Install: Tunnel Electrical - Pull/Terminate Traction Power Cable - PFCB NI	2	04-Feb-20	05-Feb-20	-297					1				tion Power C		
STS.26.05.0785	STS_Install: Tunnel Electrical - Traction Power Connection Boxes/OCS Risers	7	06-May-19 A	12-Feb-20	-297			_	; —	i.	i		i	nnection Bo		
STS.34.22.2850	STS_Install: Tunnel Electrical - Pull/Terminate Traction Power Cable - PS-10 To	2	13-Feb-20	14-Feb-20	-297				1	1	1		1	ction Power		
STS.34.22.3040	STS_Install: Tunnel Electrical - Pull/Terminate OCS Riser Cable - PS-10 To PF(	1	17-Feb-20	17-Feb-20	-297			S	<b>FS_Install</b>	Tunnel	Electrical	Pull/Terr	ninate OC	S Riser Cabl	e - PS-1	0 To Pl
STS.34.22.3050	STS_Install: Tunnel Electrical - Pull/Terminate OCS Riser Cable - PFCB NB181	3	18-Feb-20	20-Feb-20	-297			IS	TS_Install	: Tunnel	Electrical	- Pull/Teri	ninate OC	S Riser Cab	le - PFC	B NB18
STS.34.22.3060	STS_Install: Tunnel Electrical - Pull/Terminate OCS Riser Cable - PFCB NB12 1	1	21-Feb-20	21-Feb-20	-297			I S	TS_Instal	Tunnel	Electrical	- Pull/Ter	ninate OC	S Riser Cab	le - PFC	B NB12
STS.34.22.2840	STS_Install: Tunnel Electrical - Pull/Terminate Traction Power Cable - PFCB NI	2	21-Feb-20	24-Feb-20	-297			_	1	1	1		1	action Powe		
STS.34.22.3030	STS_Install: Tunnel Electrical - Pull/Terminate OCS Riser Cable - PFCB NB191	1	25-Feb-20	25-Feb-20	-297			1 5	TS_Instal	I: Tunnel	Electrical	- Pull/Ter	minate OC	CS Riser Cab	le - PFO	CB NB1
STS.34.42.0390	STS_Install: Train Control - Train Control Cable Loop System NB Portal To Mo	4	13-May-19 A	02-Mar-20	-297				STS_Insta	II: Train (	Control - T	rain Cont	ol Cable I	LoopSysten	n NB Po	rtal To
STS.34.42.0770	STS_Install: Train Control - Train Control Cable Loop System NB Moscone to I	13	03-Mar-20	19-Mar-20	-297			-	STS_Ins	tall: Trair	Control -	Train Cor	trol Cabl	eLoopSyste	em NB I	loscon
STS.27.32.1750	STS_Install: Tunnel Electrical - Radiax Cable NB Portal To Moscone	5	20-Mar-20	26-Mar-20	-297				STS_In	stall: Tun	nel Electri	cal - Radi	ax Cable	NB Portal T	o Mosc	one
STS.27.32.1760	STS_Install: Tunnel Electrical - Radiax Cable NB Moscone to Union Square	7	27-Mar-20	06-Apr-20	-297				1	1	1		1	NB Moscor		-
STS.34.42.1150	STS_Install: Train Control - Train Control Cable Loop System NB Union Squar	14	20-Mar-20	08-Apr-20	-297				STS_I	nstall: Tra	ain Contro	I - Train C	ontrol Ca	ble Loo p Sy	stem NE	3 Uni on
STS.27.32.1770	STS_Install: Tunnel Electrical - Radiax Cable NB Union Square to Chinatown	7	07-Apr-20	15-Apr-20	-297				STS_	Install: T	unnel Elec	trical - Ra	diax Cabl	e NB Union	Square	to Chi
STS.27.32.1740	STS_Install: Tunnel Electrical - Radiax Cable NB Chinatown to North Limits	5	16-Apr-20	22-Apr-20	-297				STS_	Install: T	unnel Ele	trical - Ra	adiax Cab	le NB China	town to	North
STS.34.42.425	Startup & Testing - Tunnel & ATSC Systems	53	16-Apr-20	29-Jun-20	-297					Startup	& Testing	- Tunnel	& ATSC S	ystems		
Project Start U	p	395	29-Jun-20	29-Jul-21	-426								1 1 1			I
STU1010	S&S Certification / Pre-Revenue Activities	206	29-Jun-20	26-Apr-21	-293									Certification	/ Pre-R	evenue
BUF0018	Muni Float		27-Apr-21	29-Jul-21	-293					-				📕 Muni Fi	loat	
			Mast	Central Subway er Project Sche ath - August 20	dule					Re	quired Rev Da	enue Seriv ta Date 26		-Dec-18		

ivity Name	Original	Start	Finish		20				201				20				201				2016				017			2018
	Duration			Q1	Q2	Q3	Q4	Q1	Q2 (	Q3 (	Q4	Q1	Q2	Q3	Q4	Q1	Q2	Q3	Q4 (	ג1	Q2 Q	3 Q4	4 C	21 Q2	Q3	Q4	Q1	Q2 Q
CENTRAL SUBWAY PROJECT	2426	08-Jun-11 A	27-Sep-20																									
Construction Phase	2426	08-Jun-11 A	27-Sep-20									1	1															
Construction Tunnels CN-1252	1518	08-Jun-11 A	15-May-15 A									1	1															
1252 Tunnel Contract BIH	1518	08-Jun-11 A	15-May-15 A																									
Contract Milestones	1437	08-Jun-11 A	15-May-15 A	\$\$			8						\$ \$	<b>•</b>		*	*											
General Conditions	1480	01-Aug-11 A	15-May-15 A																					•			1	
4th & Bryant St TBM Launch Box Construction	686	30-Mar-12 A	02-Jun-14 A				iç																					
Moscone Station Headwalls	430	14-May-12 A	20-Sep-13 A		12																							
UMS Station Headwalls	425	24-Jul-12 A	22-Nov-13 A																									
UMS - Remove Geary to Ellis OCS	5	24-Jul-12 A	26-Jul-12 A			ļ																						
UMS - Setup Traffic Control for Headwall Construction	1	30-Jul-12 A	30-Jul-12 A										}													+		
North Headwall	237	27-Feb-13 A	22-Nov-13 A																									
South Headwall	404	31-Jul-12 A	22-Nov-13 A				<b>Ĵ</b> (				•		1															
4th St and Market Compensation Grouting	707	28-Jan-13 A	30-Apr-15 A																									
Southbound Tunneling	451	27-Apr-13 A	13-Oct-14 A																									
Ellis St Compensation Grouting	561	31-Jul-12 A	09-May-14 A	1		!							8								· <del> </del>     			·		1 1 1		; <del> </del>
Green St Compensation Grouting	320	05-Aug-13 A	30-Jun-14 A	_									関												-			
Retrieval Shaft	1070	31-Oct-11 A	20-Mar-15 A							«(*0)	(******																	
Cross Passage 1-5	339	22-Mar-14 A	16-Apr-15 A	_									1												-			
Cross Passage 1	79	14-Jun-14 A	13-Sep-14 A										II.								-							
Cross Passage 2	105	10-May-14 A	09-Sep-14 A																	+-	· <del> </del>			· <del> </del>     		+ + - -		
Cross Passage 3	127	31-Mar-14 A	28-Aug-14 A									ģ																
Cross Passage 4	114	22-Mar-14 A	31-Jul-14 A									, IA																
Cross Passage 5	277	31-May-14 A	16-Apr-15 A																									
Portal Structure	196	02-Sep-14 A	15-Apr-15 A										1				8											
Contract Close Out	307	03-Mar-14 A	15-May-15 A	-														·			·					+		+
Construction CN-1300	1898	03-Jun-13 A	27-Sep-20																									
CN- 1300 Milestone	1898	17-Jun-13 A	27-Sep-20								Ę			<b>~</b>						_		-	-	1	Ļ			_
Construction UMS Station P-1253	1835	17-Jun-13 A	30-Jun-20	_																								
Construction CTS Station P-1254R	1835	17-Jun-13 A	30-Jun-20																									
Construction YBM Station P-1255	1835	10-Jun-13 A	30-Jun-20						···.	Ĩ																		
Construction STS P-1256	1835	03-Jun-13 A	30-Jun-20	-																								

SFMTA Central Subway Project	1
Master Project Schedule	1
Contracts Summary Schedule- August 2019 Update	1
	i



ty ID	Activity Name	Original	Start	Finish	Total	2019				20	)20		202
		Duration			Float	Q3	Q4	Q1	Q	2	Q3	Q4	Q1
ENTRAL SU	BWAY PROJECT	3794	04-Jan-10 A	05-Mar-22	355								
ight Rail Vehi.	icles	858	29-Aug-16 A	26-Feb-20	66	1							
Construction		3794	04-Jan-10 A	05-Mar-22	355								
Construction Su			04-Jan-10 A		496	1			-		1	1	
Construction St			16-May-16 A		7	l I						1	
Construction ST			26-Aug-19	· · ·	63					i	<b>;</b> ]		
Construction CN			09-Jan-14 A		63						1		
CN- 1300 Milestor			26-Aug-19		-207						1		
No 13-Disp				23-Nov-19	-207						1		
-	IS Station P-1253		-	29-Jun-20	64						1		
Preconstruction				16-Sep-19	-96								
Engineering & P				23-Nov-19	-207						1		
Site Work / Utility			05-Feb-18 A		-121						1		
Drilled Shafts				26-Aug-19	280								
Concrete/Shotcr	rete		· ·	16-Sep-19	-185								
Masonry				03-Sep-19	-157								
Mechanical			06-Mar-17 A		-195								
Surface Level				01-Nov-19	-170								
All Levels		19	06-Nov-19	06-Dec-19	-187			1					
Concourse Lev	rel	892	06-Mar-17 A	23-Jan-20	-195			1					
UMS.22.11.022		2	14-May-18 A	26-Aug-19	-103	· · · · · · · · · · · · · · · · · · ·	UMS_CN_Install Su				L		
UMS.22.11.016			-	27-Aug-19	-125		UMS_CN_Install FI		urse l evel				
UMS.23.74.047			-	28-Aug-19	-129		UMS CN Install Fa						
UMS.23.74.086				29-Aug-19	-129		UMS_CN_Install Re		CU-#12 to Branch	h Selector	Unit #12		
UMS.23.34.027	5 UMS_CN_Install HVAC Aux Comm Rm Supply Fan SF-007	2	27-Aug-19	29-Aug-19	-135		UMS_CN_Install H		1				
UMS.23.34.285	UMS_CN_Install HVAC Elec Closet Supply Fan SF-004		-	-	-148		UMS_CN_Install H				L	L	
UMS.22.13.012	0 UMS_CN07 - Connect Surface Drainage to Exisiting 8" Sewer Lateral.		-	30-Aug-19	-155		UMS_CN07 - Conn			ewer Late	ral.		
UMS.23.34.029		2	29-Aug-19	03-Sep-19	-148		UM\$_CN_21 - Ins		-		1		
UMS.23.74.053			-	03-Sep-19	-151	Ī	UM\$_CN_Install F				1		
UMS.23.34.031		2	03-Sep-19	05-Sep-19	-141		UMS_MZ_Install F		upply Fan SF-003				
UMS.23.34.030	5 UMS_CN_Install HVAC Elec Closet Supply Fan SF-005	2	03-Sep-19	05-Sep-19	-148		UMS_CN_Install F				L	L	
UMS.21.12.030	5 UMS_MZ_Install DSP &TSP Mains - Mezzanine Sector 3	5	08-Mar-19 A	09-Sep-19	-129			DSP &TSP Mains -					
UMS.23.31.015	0 UMS_CN_Install HVAC - Misc Duct Concourse Level Sectors 3-6	5	05-Sep-19	11-Sep-19	-146		UMS_CN_Install				3-6		
UMS.21.12.021	5 UMS_CN_Install DSP Drops & FHCs - Concourse Sector 3	4	22-Mar-19 A	17-Sep-19	-178			II DSP Drops & FHO	1				
UMS.23.31.023	5 UMS_CN_Install HVAC Exhaust Main EXF-001 to Exhaust Air Plenum	4	19-Jun-18 A	20-Sep-19	-189			all HVAC Exhaust M			Plenum		
UMS.21.13.024	6 UMS_CN_Install Pre-Action Fire Suppression System Piping & Detectors - Main Elect Rm	5	30-Jul-18 A	25-Sep-19	-192						& Detectors - Main	Elect Rm	
UMS.23.74.094	5 UMS_CN_Install Refrigerant Rack Piping - ACCU's to Chase @ A/16	10	13-Nov-17 A	25-Sep-19	-180			tall Refrigerant Rac			1		
UMS.08.90.036	0 UMS_Install Louvers For Vent Shaft @ Stair #1	5	25-Sep-19	01-Oct-19	-191		UMS_Install	Louvers For Vent S	Shaft @ Stair #1				
UMS.23.31.033	UMS_CN_Install HVAC Exhaust Louver @ ACCU 1 & 2	5	02-Oct-19	08-Oct-19	-191		<b>-</b>	Install HVAC Exhau	1	CU 1 & 2			
UMS.23.74.075	5 UMS_CN_Install Refrigerant Piping - ACCU #1 to Branch Selector Unit #12	3	05-Mar-18 A	10-Oct-19	-155			Install Refrigerant F	Piping - ACCU #1	to Brancl	Selector Unit #12		
UMS.21.12.020	5 UMS_CN_Install DSP Drop & FHC - Concourse Sector 2	3	22-Mar-19 A	11-Oct-19	-186	· · · · · · · · · · · · · · · · · · ·		Instal DSP Drop &					
UMS.21.12.024	5 UMS_CN_Install DSP Drops & FHCs - Concourse Sector 4	6	11-Mar-19 A	18-Oct-19	-172			- N_Install DSP Drops	1		1		
UMS.23.31.032	5 UMS_CN_Install HVAC Supply Louver @ - SF-002	10	09-Oct-19	22-Oct-19	-191		i —	N_Install HVAC Sup			1		
UMS.21.12.027	5 UMS_CN_Install DSP Drops & FHCs - Concourse Sector 5	4	04-Mar-19 A	31-Oct-19	-176	1	<b>.</b>	_CN_Install DSP Dr			Sector 5		
UMS.23.31.031	5 UMS_CN_Install HVAC Supply Main Plenum For Outside Air - SF-002	10	11-Mar-19 A	05-Nov-19	-191			 	· · · ·		1		
UMS.21.12.028	5 UMS_CN_Install DSP Drops & FHCs - Concourse Sector 6	4	11-Mar-19 A	06-Nov-19	-176	<b></b>		 S_CN_Install DSP D			· · · · · · · · · · · · · · · · · · ·		
UMS.23.31.999	5 UMS_CN_Startup & Test HVAC Supply Fan SF-001	5	12-Nov-19	18-Nov-19	-194		· · -	MS_CN_Startup &			1		
UMS.23.31.999	6 UMS_CN_Startup & Test HVAC Exhaust Fan EF-001	5	12-Nov-19	18-Nov-19	-194			MS_CN_Startup &					
UMS.23.31.999	07 UMS_CN_Startup & Test HVAC Exhaust Fan EF-002	5	12-Nov-19	18-Nov-19	-194			MS_CN_Startup &	1		1		
				A Central Sub Aster Project S		ect			D		nue Serive Date 26-D	100 10	

							<u>.</u>			Page 2 d
vity ID	Activity Name	Original Start Duration	Finish	Total Float	2019				2020	2021
UMS.23.73.9990	UMS_CN_Startup & Test Air Cooled Condensing Units #1-4	5 19-Nov-19	25-Nov-19	-204	Q3		Q1	Q2	Q3 Q4	Q1
	UMS_CN_Test HVAC - Concourse Level	7 26-Nov-19	06-Dec-19	-204		- <mark>-</mark> <del></del>			ndensing Units #1-4	
	UMS_CN_Balance HVAC - Concourse Level	7 15-Jan-20	23-Jan-20	-188				IVAC - Concourse Le		
Intermediate Strut L		344 20-Nov-17 A			1			CN_Balance HVAC -	Concourse Level	
	evel	344 20-NOV-17 A 332 04-Dec-17 A		-188	1					
Mezzanine Level				-188	Ū,					
Platform Strut Level		358 05-Mar-18 A					····			
Platform Level		86 26-Aug-19		-188						
Under Platform Leve	91 	117 03-May-19 A			•;					
No 13-Level		24 09-Jul-18 A		-173	1					
Electrical		492 10-Jul-17 A								
Electrical - Transport		269 29-Mar-18 A		-163						
Architectual Finishes	3	487 03-Jan-17 A		-190						
Conveyances		237 03-Dec-18 A		-158	-:					
Stairs		262 06-Aug-18 A	10-Jan-20	-186	1					
Startup & Testing		40 26-Dec-19	19-Feb-20	-204						
No 13-Disp		1708 09-Jan-14 A	29-Jun-20	64				1		
<b>Construction CTS Sta</b>	tion P-1254R	1687 24-Feb-14 A	30-Jun-20	63				1 1 1		
Preconstruction		15 27-Aug-18 A	16-Sep-19	-96						
Site Work / Utility Rel	ocation	256 31-Dec-18 A	30-Dec-19	194			<b>—</b>			
Excavation & Support	t	21 27-May-19 A	09-Sep-19	-188						
Concrete/Shotcrete		159 03-May-19A	20-Dec-19	-177						
Entrance Roof Leve			20-Nov-19	-187					L	
Surface Level		35 30-Oct-19	20-Dec-19	-177						
Upper Mezz Level		105 03-May-19 A	10-Oct-19	-188		-				
CTS.03.11.200	CTS_UM Install Falsework - For Upper Mezz Level Slab	10 03-May-19 A	27-Aug-19	-188		CTS_UM Install Fal	sework - For Uppe	Mezz Level Slab		
CTS.03.30.218	CTS_UM Form/Rebar/Pour - Upper Mezz Level Slab	15 08-May-19 A	03-Sep-19	-188		CTS_UM Form/Re	ebar/Pour - Upper	Mezz Level Slab		
CTS.03.30.220	CTS_UM Concrete Cure/Strip - Upper Mezz Level Slab	4 22-May-19A	05-Sep-19	-188		CT\$_UM Concre				
CTS.03.30.135	CTS_UM Form/Rebar/Pour/Strip - Columns Upper Mezz Slab to Surface Level	9 13-May-19 A	16-Sep-19	-171					zz Slab to Surface Level	
CTS.03.37.310	CTS_UM - Place - Shotcrete on Slurry Walls - Head House	10 12-Aug-19A	19-Sep-19	-188		CTS_UM - Pla			1 1	
CTS.07.13.170	CTS_UM - Install - Drain Mat & Waterproofing on Shotcrete Walls - Head House	10 19-Sep-19	03-Oct-19	-188					notcrete Walls - Head House	
CTS.03.30.145	CTS UM Form/Rebar/Pour/Strip - Perimeter Walls Upper Mezz Slab to Surface Level	10 05-Aug-19A		-188					s Upper Mezz Slab to Surface Level	
Lower Mezz Level		58 03-Jun-19A		-194						
	CTS_LM Form/Rebar/Pour/Strip - Columns Lower Mezz Slab to Upper Mezz Level	5 03-Jun-19A		-188		CTS I M Form/Reb	ar/Pour/Strip - Colu	mns I ower Mezz Sla	ab to Upper Mezz Level	
CTS.03.37.210	CTS_LM - Place - Shotcrete on Slurry Walls - Head House	10 15-Jul-19A	-	-185				rry Walls - Head Hou	i i li	
CTS.07.13.160	CTS LM - Install - Drain Mat & Waterproofing on Shotcrete Walls - Head House	10 12-Sep-19	-	-191		· ·			tcrete Walls - Head House	
CTS.03.30.125	CTS_LM Form/Rebar/Pour/Strip - Perimeter Walls Lower Mezz Slab to Upper Mezz Level	10 12-Aug-19A	-	-194					Lower Mezz Slab to Upper Mezz Level	
Concourse Level		48 29-May-19 A		-191					Lower Mezz Slab to Opper Mezz Level	
CTS.03.37.012	CTS_CN - Place - Shotcrete on Slurry Walls - Head House	10 29-May-19 A		-191		CTS CN Place	Shotarata on Slurny	Valls - Head House		
CTS.07.13.140	CTS_CN - Install - Drain Mat & Waterproofing on Shotcrete Walls - Head House	9 29-Aug-19	-	-191			-		ete Walls - Head House	
Intermediate Strut L		54 07-Jun-19A	•	-194	1		ii - Drain Mat & Wat	erproofing on Shotcre	ele vvalis - Head House	
Platform Level		10 24-May-19A	· ·	-188	; <b></b>					
Structural Steel		10 06-Nov-19		-169						
Masonry		65 26-Jul-19 A		-198						
Mechanical		284 05-Mar-18 A		-162						
Entrance Roof Leve		19 06-Nov-19		-176						
Surface Level		134 28-May-18 A		-164						
Upper Mezz Level		143 28-May-18 A		-164						
Lower Mezz Level		70 06-May-19A		-168						
Concourse Level		234 03-Sep-18 A		-181			<b>n</b>			
Platform Level		275 06-Aug-18 A		-162			•			
CTS.21.22.528	CTS_Platform - Aux Communication & TCU/TCS Install - Clean Agent Tank - 2 ea	2 26-Aug-19		-114		CTS Platform - Au	x Communication &	TCU/TCS Install - CI	lean Agent Tank - 2 ea	
	,			1						<u> </u>
		SFMT	A Central Sub	way Proiect						
			ster Project S					Required	l Revenue Serive Date 26-Dec-18	
		One Month Back &							Data Date: 26-Aug-19	

SFMTA Central Subway Project	
Master Project Schedule	Require
One Month Back & Remaining Work - August 2019 Update	

y ID	Activity Name	Original Start	Finish	Total	2019					)20		Page 20
y ID		Duration	FINIST	Float	Q3	2	Q4	Q1	Q2	Q3	Q4	20
CTS.23.74.500	CTS_PL 09 - Aux Comm Rm: Install - Fan Coil Unit { PL-2 } - Sector 3	2 26-Aug-19	27-Aug-19	-128			PL 09 - Aux Comm Rr				Q4	
CTS.21.22.530	CTS_Platform - Aux Communication & TCU/TCS Install - Clean Agent Panel - 1 ea	1 28-Aug-19	28-Aug-19	-114		<b>6</b>	Platform - Aux Comm					
CTS.23.31.614	CTS PL 03 - Aux Elect Rm: Install - HVAC: Ductwork	2 03-Sep-19	04-Sep-19	-154		<b>.</b> .	S PL 03 - Aux Elect Rr		· · · · ·			
CTS.23.31.581	CTS PL 03 - Aux Elect Rm: Install - HVAC: Diffusers & Grilles	1 05-Sep-19	05-Sep-19	-154			S PL 03 - Aux Elect Rr			1 1 1		
CTS.23.31.467	CTS PL 21 - Aux Elect Rm: Install - HVAC: Ductwork	5 03-Sep-19	09-Sep-19	-171			S PL 21 - Aux Elect R		1	1		
CTS.23.31.589	CTS PL 21 - Aux Elect Rm: Install - HVAC: Diffusers & Grilles	1 10-Sep-19	10-Sep-19	-171					- <del> </del>	, , ,		
CTS.23.36.140	CTS PL 03 Install: HVAC: Air Terminal Units North Platform	4 06-Sep-19	11-Sep-19	-154			TS_PL 21 - Aux Elect			1		
CTS.23.31.700	CTS PL 15 - Traction Power Rm: Install - HVAC: Ductwork	9 26-Jul-19 A	· ·	-134			TS_PL 03 Install: HVA		i i	1 1 1		
			· ·				TS_PL 15 - Traction P			· ·		
CTS.23.31.570	CTS_PL 15 - Traction Power Rm: Install - HVAC: Diffusers & Grilles	1 13-Sep-19	13-Sep-19	-130			TS_PL 15 - Traction P		1	5rilles		
CTS.23.31.612	CTS_PL 17 - Corridor: Install - HVAC: Ductwork	2 16-Sep-19	17-Sep-19	-159			CTS_PL 17 - Corridor:		- +			
CTS.22.13.555	CTS_PL 08 - Mens Restroom: Rough In - Wall Plumbing Pipe	3 22-Oct-18 A	· ·	-194			CTS_PL 08 - Mens Re	0		1		
CTS.23.31.575	CTS_PL 17 - Corridor: Install - HVAC: Diffusers & Grilles	2 18-Sep-19	19-Sep-19	-159		<b>I</b> <u>-</u>	CTS_PL 17 - Corridor:		1			
CTS.23.36.130	CTS_Install: HVAC: Air Terminal Units Headhouse Platform Level	5 13-Sep-19	19-Sep-19	-134			CTS_Install: HVAC:		1			
CTS.22.13.502	CTS_PL 07 - Womens Restroom: Rough In - Wall Plumbing Pipe	2 22-Oct-18 A	20-Sep-19	-190	1		CTS_PL 07 - Womens	Restroom: Roug	h In - Wall Plumbing I	Pipe		
CTS.23.31.412	CTS_PL 19 - Sewage Ejector Rm: Install - HVAC: Ductwork	1 26-Sep-19	26-Sep-19	-164			CTS_PL 19 - Sewage	e Ejector Rm: Inst	tall - HVAC: Ductworl	<u> </u>		
CTS.23.31.417	CTS_PL 09 - Aux Comm Rm: Install - HVAC: Ductwork	2 25-Sep-19	26-Sep-19	-182		!	CTS_PL 09 - Aux Cp	mm Rm: Install - H	HVAC: Ductwork	1 1 1		
CTS.23.31.587	CTS_PL 19 - Sewage Ejector Rm: Install - HVAC: Diffusers & Grilles	1 27-Sep-19	27-Sep-19	-164		!	CTS_PL 19 - Sewag	e Ejector Rm: Ins	tall - HVAC: Diffusers	& Grilles		
CTS.23.31.466	CTS_PL 12 - Train Control Rm: Install - HVAC: Ductwork	5 23-Sep-19	27-Sep-19	-159			CTS_PL 12 - Train C	ontrol Rm: Install	- HVAC: Ductwork	1 1 1		
CTS.22.13.082	CTS_PL 19 - Sewage Ejector Rm: Install - Water Heater (1 each) - Sector 3	1 08-Jul-19 A	27-Sep-19	-150		<b>-</b> 1	CTS_PL 19 - Sewag	e Ejector Rm: Inst	all - Water Heater (1 e	ach) - Sector 3		
CTS.23.31.627	CTS_PL 04 - Stair 4: Install - HVAC: Ductwork	5 24-Sep-19	30-Sep-19	-153			CTS_PL 04 - Stair 4	: Install - HVAC: I	Ductwork			
CTS.23.31.584	CTS_PL 09 - Aux Comm Rm: Install - HVAC: Diffusers & Grilles	2 27-Sep-19	30-Sep-19	-151		1	CTS_PL 09 - Aux Co	omm Rm: Install -	HVAC: Diffusers & G	rilles		
CTS.23.31.585	CTS_PL 12 - Train Control Rm: Install - HVAC: Diffusers & Grilles	1 30-Sep-19	30-Sep-19	-159			CTS PL 12 - Train (	Control Rm: Instal	HVAC: Diffusers &	Grilles		
CTS.22.13.152	CTS_PL 19 - Sewage Ejector Rm: Install - Sewer Ejector Pump { SE-2 } - Sector 3	2 18-Feb-19A	01-Oct-19	-109		•	- I		stall - Sewer Ejector F		tor 3	
CTS.23.31.582	CTS_PL 04 - Stair 4: Install - HVAC: Diffusers & Grilles	2 01-Oct-19	02-Oct-19	-153			CTS PL 04 - Stair		-			
CTS.23.23.130	CTS_Install: HVAC: Refrigerant Piping -Platform Level - Sector 3	3 13-Aug-18 A	03-Oct-19	-228			CTS_Install: HVAC		1	ector 3		
CTS.22.13.533	CTS_PL 19 - Sewage Ejector Rm: Set & Hook up - Sewer Ejector Float Control { SE- 2 } - Secto	2 02-Oct-19	03-Oct-19	-109					et & Hook up - Sewer		$\{SE-2\}$ - Sector 3	
CTS.21.13.515	CTS PL 08 - Mens Restroom: Rough In - Overhead Sprinkler Laterals/Nozzels	2 03-Oct-19	04-Oct-19	-191					h In - Overhead Sprir			
CTS.23.74.150	CTS_PL 12 - Train Control Rm: Install - Fan Coil Unit { PL-1A } - Sector 3	1 04-Oct-19	04-Oct-19	-161				0	all - Fan Coil Unit { PL			
CTS.23.36.150	CTS PL 09 - Aux Comm Rm: Install: HVAC: Air Terminal Units	4 04-Feb-19A		-145					HVAC: Air Terminal U			
CTS.22.11.100	CTS PL Install: Domestic Water - Platform Level	10 06-Aug-18 A		-147			CTS_PL 09 - Aux C		1			
CTS.21.13.512	CTS_PL 07 - Womens Restroom: Rough In - Overhead Sprinkler Laterals\Nozzels	2 07-Oct-19		-187					- <del>;</del>			
		2 07-Oct-19					_		ough In - Overhead		, ,	
CTS.23.74.536	CTS_PL 12 - Train Control Rm: Install - Fan Coil Unit { PL-1B } - Sector 3 CTS_PL 02 - Fire Equip Rm: Install - HVAC: Ductwork			-161					all - Fan Coil Unit { P	L-1B } - Sector 3		
CTS.23.31.611		3 08-Oct-19		-175			CTS_PL 02 - Fire			1 1		
CTS.23.31.580	CTS_PL 02 - Fire Equip Rm: Install - HVAC: Diffusers & Grilles	1 11-Oct-19	11-Oct-19	-175			· · •	•••	- HVAC: Diffusers &	1		
CTS.21.22.518	CTS_PL 15 - Main Electrical Rm: Install - Clean Agent Tanks - 3 ea	2 16-Oct-19	17-Oct-19	-121					Install - Clean Agent			
CTS.21.22.508	CTS_PL 15 - Traction Power Rm: Install - Clean Agent Tanks - 3 ea	2 16-Oct-19	17-Oct-19	-184			CTS_PL 15 - Tra	action Power Rm:	Install - Clean Agent	Tanks - 3 ea		
CTS.23.31.572	CTS_PL 08 - Mens Restroom: Install - HVAC: Ductwork	2 17-Oct-19	18-Oct-19	-201			CTS_PL 08 - M	ens Restroom: Ins	stall - HVAC: Ductwo	rk		
CTS.23.31.510	CTS_PL 07 - Womens Restroom: Install - HVAC: Ductwork	2 17-Oct-19	18-Oct-19	-195			CTS_PL 07 - W	omens Restroom:	Install - HVAC: Duc	Įwork		
CTS.21.22.520	CTS_PL 15 - Main Electrical Rm: Install - Clean Agent Panel - 1 ea	2 18-Oct-19	21-Oct-19	-121			CTS_PL 15 - M	lain Electrical Rm:	Install - Clean Agent	Panel - 1 ea		
CTS.21.22.510	CTS_PL 15 - Traction Power Rm: Install - Clean Agent Panel - 1 ea	2 18-Oct-19	21-Oct-19	-184			CTS_PL 15 - T	raction Power Rm:	Install - Clean Agent	Panel - 1 ea		
CTS.23.31.834	CTS_PL - Install - HVAC: Ductwork Shaft Risers Upper Mezz to Platform Level	10 10-Oct-19	24-Oct-19	-158			E CTS_PL - Ins	tall - HVAC: Duct	work Shaft Risers Up	per Mezz to Platfor	nLevel	
CTS.21.13.548	CTS_Platform - Aux Communication & TCU/TCS Install - Preaction Sprinkler Piping	2 05-Aug-19A	13-Nov-19	-167		•	CTS_Platf	orm - Aux Commu	unication & TCU/TCS	Install - Preaction	Sprinkler Piping	
CTS.21.13.550	CTS_Platform - Aux Communication & TCU/TCS Install - Preaction Sprinkler Panel - 1 ea	2 12-Nov-19	13-Nov-19	-167			CTS_Platf	orm - Aux Commu	unication & TCU/TCS	Install - Preaction	Sprinkler Panel - 1 ea	Ł
CTS.23.31.846	CTS_PL 07 - Womens Restroom: Install - HVAC: Diffusers & Grilles	1 20-Nov-19	20-Nov-19	-195		1	CTS_PL	07 - Womens Res	stroom: Install - HVA	: Diffusers & Grille	S	
CTS.23.31.850	CTS_PL 08 - Mens Restroom: Install - HVAC Diffusers & Grilles	1 27-Nov-19	27-Nov-19	-201			. –		oom: Install - HVAC	1		
CTS.22.40.530	CTS_PL 07 - Womens Restroom: Set & Hook up - Sink & Cabinet	2 22-Oct-18 A	03-Dec-19	-195		•			Restroom: Set & Hoc		-; et	·
CTS.22.40.532	CTS_PL 07 - Womens Restroom: Set & Hook up - Water Closet	1 25-Oct-18A		-195	1				Restroom: Set & Hoo			
CTS.22.40.535	CTS_PL 08 - Mens Restroom: Set & Hook up - Sink & Cabinet	2 22-Oct-18A		-201				-	estroom: Set & Hook	•	1	
CTS.22.40.537	CTS_PL 08 - Mens Restroom: Set & Hook up - Water Closet	1 22-Oct-18A		-201					estroom: Set & Hook			
CTS.22.40.534	CTS_PL 08 - Mens Restroom: Set & Hook up - Urinal	1 22-Oct-18A		-201					estroom: Set & Hook			
010.22.70.007		1 22-001-10A	12 000-10	201	i	1				up - Unnai	i	1
			A Central Sub aster Project S	chedule					-	nue Serive Date 26- Date: 26-Aug-19	Dec-18	

n Power) ct Switch isconnect Switch	207 285 63 213 68 30 1687 1581 15 15 1 491 179 19 167 144 154 3 11 155 5 5 5 5 5 5 5 5 5 5 5 5 5 5 5	05-Mar-18 A           07-Mar-19 A           09-Apr-18 A           03-Sep-19           25-Feb-19 A           31-May-19 A           24-Jan-20           24-Feb-14 A           10-Jul-14 A           27-Aug-18 A           25-Apr-16 A           12-Dec-17 A           11-Feb-19 A           15-Oct-19           11-Feb-19 A           26-Aug-19           11-Mar-19 A           26-Aug-19           11-Mar-19 A           26-Aug-19           15-Oct-19           17-May-19 A           08-Oct-19           08-Oct-19           08-Oct-19           15-Oct-19           17-Oct-19           20-Oct-19	09-Jan-20         23-Jan-20         23-Jan-20         03-Dec-19         17-Jan-20         19-Dec-19         05-Mar-20         30-Jun-20         29-Jun-20         16-Sep-19         16-Oct-19         07-Nov-19         08-Nov-19         08-Nov-19         28-Oct-19         18-Oct-19         30-Oct-19         03-Sep-19         17-Sep-19         14-Oct-19         14-Oct-19         21-Oct-19         23-Oct-19	201 -215 63 -4 -96 -142 -149 -178 -175 -166			stall: Elect: P 01 - Main Elect '_301 - Main E BM_IV301 - M BM_IV301 - M BM_IV301 - M	ull Negative Feeder C t Rm: Terminations lect Rm: Install - Terr ain Elect Rm: Energia ain Elect Rm: Energia ain Elect Rm: Energia
ct Switch	207 285 63 213 68 30 1687 1581 15 15 1 491 179 19 167 144 154 3 11 155 5 5 5 5 5 5 5 5 5 5 5 5 5 5 5	07-Mar-19 A 09-Apr-18 A 03-Sep-19 25-Feb-19 A 31-May-19 A 24-Jan-20 24-Feb-14 A 10-Jul-14 A 27-Aug-18 A 25-Apr-16 A 12-Dec-17 A 12-Dec-17 A 11-Feb-19 A 15-Oct-19 11-Mar-19 A 26-Aug-19 11-Mar-19 A 26-Aug-19 11-Mar-19 A 08-Oct-19 08-Oct-19 15-Oct-19 15-Oct-19	09-Jan-20           23-Jan-20           23-Jan-20           03-Dec-19           17-Jan-20           19-Dec-19           05-Mar-20           30-Jun-20           29-Jun-20           16-Sep-19           16-Oct-19           07-Nov-19           08-Nov-19           28-Oct-19           30-Oct-19           30-Oct-19           03-Sep-19           17-Sep-19           14-Oct-19           14-Oct-19           21-Oct-19           23-Oct-19	-176 -192 -202 -171 201 -215 63 -44 -96 -142 -149 -149 -178 -175 -166 -163 -168 -147 -158 -168 -182 -166 -182 -161			stall: Elect: P 01 - Main Elect '_301 - Main E BM_IV301 - M BM_IV301 - M BM_IV301 - M	ull Negative Feeder C t Rm: Terminations lect Rm: Install - Terr ain Elect Rm: Energia ain Elect Rm: Energia ain Elect Rm: Energia
ct Switch	285 63 213 68 30 1687 1581 15 1 19 167 19 167 144 154 3 10 1 1 5 5 5 5 5 5 5 5 5 5 5 5 5 5 5 5	09-Apr-18 A 03-Sep-19 25-Feb-19 A 31-May-19 A 24-Jan-20 24-Feb-14 A 10-Jul-14 A 27-Aug-18 A 25-Apr-16 A 12-Dec-17 A 12-Dec-17 A 12-Dec-17 A 13-Feb-19 A 14-Mar-19 A 26-Aug-19 11-Mar-19 A 26-Aug-19 11-Mar-19 A 08-Oct-19 08-Oct-19 08-Oct-19 15-Oct-19	23-Jan-20 03-Dec-19 17-Jan-20 19-Dec-19 05-Mar-20 30-Jun-20 29-Jun-20 16-Sep-19 16-Oct-19 07-Nov-19 08-Nov-19 08-Nov-19 08-Nov-19 28-Oct-19 18-Oct-19 28-Aug-19 03-Sep-19 17-Sep-19 14-Oct-19 14-Oct-19 21-Oct-19 23-Oct-19	-192 -202 -171 201 -215 63 -64 -96 -142 -149 -178 -166 -163 -168 -168 -168 -168 -182 -166 -182 -166 -182 -161			stall: Elect: P 01 - Main Elect '_301 - Main E BM_IV301 - M BM_IV301 - M BM_IV301 - M	ull Negative Feeder C t Rm: Terminations lect Rm: Install - Terr ain Elect Rm: Energia ain Elect Rm: Energia ain Elect Rm: Energia
ct Switch	63 213 68 30 1687 1581 15 1 1 491 179 19 167 144 154 33 11 155 55 55 55 55 55 55	03-Sep-19 25-Feb-19 A 31-May-19 A 24-Jan-20 24-Feb-14 A 27-Aug-18 A 25-Apr-16 A 12-Dec-17 A 12-Dec-17 A 11-Feb-19 A 04-Mar-19 A 04-Mar-19 A 26-Aug-19 11-Mar-19 A 08-Oct-19 08-Oct-19 08-Oct-19 15-Oct-19 15-Oct-19	03-Dec-19 17-Jan-20 19-Dec-19 05-Mar-20 29-Jun-20 16-Sep-19 16-Oct-19 07-Nov-19 08-Nov-19 08-Nov-19 08-Nov-19 28-Oct-19 18-Oct-19 28-Aug-19 13-Oct-19 17-Sep-19 14-Oct-19 14-Oct-19 21-Oct-19 23-Oct-19	-202 -171 201 -215 63 -4 -96 -142 -149 -178 -175 -166 -163 -163 -168 -168 -182 -166 -182 -166 -182 -161			stall: Elect: P 01 - Main Elect '_301 - Main E BM_IV301 - M BM_IV301 - M BM_IV301 - M	ull Negative Feeder C t Rm: Terminations lect Rm: Install - Terr ain Elect Rm: Energia ain Elect Rm: Energia ain Elect Rm: Energia
ct Switch	213 68 30 1687 1581 15 15 1 491 179 19 167 144 154 3 1 1 5 5 5 5 5 5 5 5 5 5 5 5 5 5 5 5 5	25-Feb-19 A 31-May-19 A 24-Jan-20 24-Feb-14 A 27-Aug-18 A 25-Apr-16 A 12-Dec-17 A 11-Feb-19 A 14-Feb-19 A 14-Mar-19 A 26-Aug-19 11-Mar-19 A 26-Aug-19 11-Mar-19 A 08-Oct-19 08-Oct-19 08-Oct-19 15-Oct-19 15-Oct-19	17-Jan-20 19-Dec-19 05-Mar-20 30-Jun-20 29-Jun-20 16-Sep-19 16-Oct-19 07-Nov-19 08-Nov-19 08-Nov-19 08-Nov-19 08-Nov-19 28-Oct-19 18-Oct-19 28-Aug-19 03-Sep-19 14-Oct-19 14-Oct-19 14-Oct-19 14-Oct-19 21-Oct-19 23-Oct-19	-171 201 -215 63 64 -96 -142 -149 -178 -175 -166 -163 -168 -168 -168 -168 -168 -168 -168 -168 -168 -168 -168 -168 -168 -168 -168 -168 -168 -168 -168 -168 -168 -168 -168 -168 -168 -168 -168 -168 -168 -168 -168 -168 -168 -168 -168 -168 -168 -168 -168 -168 -168 -168 -168 -168 -168 -168 -168 -168 -168 -168 -168 -168 -168 -168 -168 -168 -168 -168 -168 -168 -168 -168 -168 -168 -168 -168 -168 -168 -168 -168 -168 -168 -168 -168 -168 -168 -168 -168 -168 -168 -168 -168 -168 -168 -168 -168 -168 -168 -168 -168 -168 -168 -168 -168 -168 -168 -168 -168 -168 -168 -168 -168 -168 -168 -168 -168 -168 -168 -168 -168 -168			stall: Elect: P 01 - Main Elect '_301 - Main E BM_IV301 - M BM_IV301 - M BM_IV301 - M	ull Negative Feeder C t Rm: Terminations lect Rm: Install - Terr ain Elect Rm: Energia ain Elect Rm: Energia ain Elect Rm: Energia
ct Switch	68 30 1687 1581 15 1 491 179 19 167 144 154 3 1 1 5 5 5 5 5 5 5 5 5 5 5 5 5 5 5 5 5	31-May-19 A         24-Jan-20         24-Feb-14 A         10-Jul-14 A         27-Aug-18 A         25-Apr-16 A         12-Dec-17 A         11-Feb-19 A         04-Mar-19 A         26-Aug-19         11-Mar-19 A         26-Aug-19         17-May-19 A         08-Oct-19         08-Oct-19         15-Oct-19         17-May-19 A	19-Dec-19         05-Mar-20         30-Jun-20         29-Jun-20         16-Sep-19         16-Oct-19         07-Nov-19         08-Nov-19         08-Nov-19         28-Oct-19         18-Oct-19         30-Oct-19         28-Aug-19         03-Sep-19         14-Oct-19         14-Oct-19         14-Oct-19         21-Oct-19         23-Oct-19	201 -215 63 64 -96 -142 -149 -178 -175 -166 -163 -168 -168 -168 -182 -166 -182 -166			stall: Elect: P 01 - Main Elect '_301 - Main E BM_IV301 - M BM_IV301 - M BM_IV301 - M	ull Negative Feeder C t Rm: Terminations lect Rm: Install - Terr ain Elect Rm: Energia ain Elect Rm: Energia ain Elect Rm: Energia
ct Switch	30 1687 1581 15 1 491 179 19 167 144 154 3 1 1 1 5 5 5 5 5 5 5 5 5 5 5 5 5 5 5 5	24-Jan-20 24-Feb-14 A 10-Jul-14 A 27-Aug-18 A 25-Apr-16 A 12-Dec-17 A 11-Feb-19 A 15-Oct-19 11-Feb-19 A 04-Mar-19 A 26-Aug-19 11-Mar-19 A 26-Aug-19 11-Mar-19 A 08-Oct-19 08-Oct-19 08-Oct-19 15-Oct-19	05-Mar-20 30-Jun-20 29-Jun-20 16-Sep-19 16-Oct-19 07-Nov-19 08-Nov-19 08-Nov-19 28-Oct-19 28-Oct-19 30-Oct-19 28-Aug-19 03-Sep-19 17-Sep-19 14-Oct-19 14-Oct-19 21-Oct-19 23-Oct-19	-215 63 64 -96 -142 -149 -178 -175 -166 -163 -168 -147 -158 -168 -147 -158 -168 -182 -166 -182 -161		■ I YBM_UP_In I YBM_IV_3( I YBM_IV_3( I YBM_IV I YBM_IV I YI I YI I YI I YI I YI I YI I YI	stall:         Elect:         P           01 - Main Elect	t Rm: Terminations lect Rm: Install - Terr ain Elect Rm: Energiz ain Elect Rm: Energiz ain Elect Rm: Energiz
ct Switch	1687 1581 15 1 19 19 167 144 154 3 1 1 1 5 5 5 5 5 5 5 5 5 5 5 5 5 5 5 5	24-Feb-14A 10-Jul-14A 27-Aug-18A 25-Apr-16A 12-Dec-17A 11-Feb-19A 15-Oct-19 11-Feb-19A 04-Mar-19A 26-Aug-19 11-Mar-19A 26-Aug-19 11-Mar-19A 08-Oct-19 08-Oct-19 08-Oct-19 15-Oct-19 17-Oct-19	30-Jun-20         29-Jun-20         16-Sep-19         16-Oct-19         07-Nov-19         08-Nov-19         08-Nov-19         28-Oct-19         18-Oct-19         28-Oct-19         18-Oct-19         30-Oct-19         28-Aug-19         03-Sep-19         17-Sep-19         14-Oct-19         14-Oct-19         21-Oct-19         23-Oct-19	63         -64         -96         -142         -149         -178         -175         -166         -163         -168         -142         -158         -168         -182         -166         -182         -166         -182         -161		■ I YBM_UP_In I YBM_IV_3( I YBM_IV_3( I YBM_IV I YBM_IV I YI I YI I YI I YI I YI I YI I YI	stall:         Elect:         P           01 - Main Elect	t Rm: Terminations lect Rm: Install - Terr ain Elect Rm: Energiz ain Elect Rm: Energiz ain Elect Rm: Energiz
ct Switch	1581           15           1           491           179           19           167           144           154           3           1           5           5           5           5           5           5           5           5           5           5           5           5           5           5           5           5           5           5           5           5           5	10-Jul-14 A           27-Aug-18 A           25-Apr-16 A           12-Dec-17 A           11-Feb-19 A           15-Oct-19           11-Feb-19 A           04-Mar-19 A           04-Mar-19 A           11-Mar-19 A           26-Aug-19           11-Mar-19 A           08-Oct-19           08-Oct-19           15-Oct-19           15-Oct-19	29-Jun-20           16-Sep-19           16-Oct-19           07-Nov-19           08-Nov-19           08-Nov-19           28-Oct-19           28-Oct-19           18-Oct-19           28-Aug-19           03-Sep-19           17-Sep-19           14-Oct-19           14-Oct-19           21-Oct-19           23-Oct-19	64         -96         -142         -149         -178         -175         -166         -163         -168         -147         -158         -168         -142         -166         -161		■ I YBM_UP_In I YBM_IV_3( I YBM_IV_3( I YBM_IV I YBM_IV I YI I YI I YI I YI I YI I YI I YI	stall:         Elect:         P           01 - Main Elect	t Rm: Terminations lect Rm: Install - Terr ain Elect Rm: Energiz ain Elect Rm: Energiz ain Elect Rm: Energiz
ct Switch	15 1 491 179 19 167 144 154 3 1 1 5 5 5 5 5 5 5 5 5 5 5 5 5 5 5	27-Aug-18 A 25-Apr-16 A 12-Dec-17 A 11-Feb-19 A 15-Oct-19 11-Feb-19 A 04-Mar-19 A 26-Aug-19 11-Mar-19 A 17-May-19 A 08-Oct-19 08-Oct-19 08-Oct-19 15-Oct-19 17-Oct-19	16-Sep-19         16-Oct-19         07-Nov-19         08-Nov-19         08-Nov-19         28-Oct-19         18-Oct-19         28-Aug-19         03-Sep-19         17-Sep-19         14-Oct-19         14-Oct-19         14-Oct-19         21-Oct-19         23-Oct-19	-96 -142 -149 -178 -175 -166 -163 -168 -147 -158 -168 -182 -166 -182 -166 -182 -161		■ I YBM_UP_In I YBM_IV_3( I YBM_IV_3( I YBM_IV I YBM_IV I YI I YI I YI I YI I YI I YI I YI	stall:         Elect:         P           01 - Main Elect	t Rm: Terminations lect Rm: Install - Terr ain Elect Rm: Energiz ain Elect Rm: Energiz ain Elect Rm: Energiz
ct Switch	1 491 179 19 167 144 154 3 1 1 1 5 5 5 5 5 5 5 5 5 5 5 5 5 5 5 5	25-Apr-16 A 12-Dec-17 A 11-Feb-19 A 15-Oct-19 11-Feb-19 A 04-Mar-19 A 26-Aug-19 11-Mar-19 A 17-May-19 A 08-Oct-19 08-Oct-19 08-Oct-19 15-Oct-19 17-Oct-19	16-Oct-19         07-Nov-19         08-Nov-19         08-Nov-19         28-Oct-19         18-Oct-19         30-Oct-19         28-Aug-19         03-Sep-19         17-Sep-19         14-Oct-19         14-Oct-19         21-Oct-19         23-Oct-19	-142 -149 -178 -175 -166 -163 -168 -147 -158 -168 -182 -166 -182 -166 -182 -161		■ I YBM_UP_In I YBM_IV_3( I YBM_IV_3( I YBM_IV I YBM_IV I YI I YI I YI I YI I YI I YI I YI	stall:         Elect:         P           01 - Main Elect	t Rm: Terminations lect Rm: Install - Terr ain Elect Rm: Energiz ain Elect Rm: Energiz ain Elect Rm: Energiz
ct Switch	491 179 19 167 144 154 3 1 1 1 5 5 5 5 5 5 5 5 5 5 5 5 5 5 5 5	12-Dec-17 A 11-Feb-19 A 15-Oct-19 11-Feb-19 A 04-Mar-19 A 26-Aug-19 11-Mar-19 A 17-May-19 A 08-Oct-19 08-Oct-19 08-Oct-19 15-Oct-19 17-Oct-19	07-Nov-19         08-Nov-19         08-Nov-19         28-Oct-19         18-Oct-19         30-Oct-19         28-Aug-19         03-Sep-19         17-Sep-19         14-Oct-19         14-Oct-19         21-Oct-19         23-Oct-19	-149 -178 -175 -166 -163 -168 -147 -158 -168 -182 -166 -182 -166 -182 -161		■ I YBM_UP_In I YBM_IV_3( I YBM_IV_3( I YBM_IV I YBM_IV I YI I YI I YI I YI I YI I YI I YI	stall:         Elect:         P           01 - Main Elect	t Rm: Terminations lect Rm: Install - Terr ain Elect Rm: Energiz ain Elect Rm: Energiz ain Elect Rm: Energiz
ct Switch	179 19 167 144 154 3 3 1 1 1 5 5 5 5 5 5 5 5 5 5 5 5 5 5 5	11-Feb-19 A 15-Oct-19 11-Feb-19 A 04-Mar-19 A 26-Aug-19 11-Mar-19 A 17-May-19 A 08-Oct-19 08-Oct-19 08-Oct-19 15-Oct-19 17-Oct-19	08-Nov-19           08-Nov-19           28-Oct-19           28-Oct-19           30-Oct-19           28-Aug-19           03-Sep-19           17-Sep-19           14-Oct-19           14-Oct-19           21-Oct-19           23-Oct-19	-178 -175 -166 -163 -168 -147 -158 -168 -182 -166 -182 -161		■ I YBM_UP_In I YBM_IV_3( I YBM_IV_3( I YBM_IV I YBM_IV I YI I YI I YI I YI I YI I YI I YI	stall:         Elect:         P           01 - Main Elect	t Rm: Terminations lect Rm: Install - Terr ain Elect Rm: Energiz ain Elect Rm: Energiz ain Elect Rm: Energiz
ct Switch	19 167 144 154 3 1 1 1 5 5 5 5 5 5 5 5 5 5 5 5 5 5	15-Oct-19 11-Feb-19 A 04-Mar-19 A 26-Aug-19 11-Mar-19 A 17-May-19 A 08-Oct-19 08-Oct-19 08-Oct-19 15-Oct-19 17-Oct-19	08-Nov-19           28-Oct-19           18-Oct-19           30-Oct-19           28-Aug-19           03-Sep-19           17-Sep-19           14-Oct-19           14-Oct-19           21-Oct-19           23-Oct-19	-175 -166 -163 -168 -147 -158 -168 -182 -166 -182 -161		YBM_UP_In YBM_IV_3( YBM_IV_3( YBM_IV YI YI YI	01 - Main Elec _301 - Main E BM_IV301 - M BM_IV301 - M BM_IV301 - M	t Rm: Terminations lect Rm: Install - Terr ain Elect Rm: Energiz ain Elect Rm: Energiz ain Elect Rm: Energiz
ct Switch	167 144 154 3 1 1 1 5 5 5 5 5 5 5 5 5 5 5 5 5	11-Feb-19 A 04-Mar-19 A 11-Mar-19 A 26-Aug-19 11-Mar-19 A 17-May-19 A 08-Oct-19 08-Oct-19 08-Oct-19 15-Oct-19 17-Oct-19	28-Oct-19           18-Oct-19           30-Oct-19           28-Aug-19           03-Sep-19           17-Sep-19           14-Oct-19           14-Oct-19           21-Oct-19           23-Oct-19	-166 -163 -168 -147 -158 -168 -182 -166 -182 -161		YBM_UP_In YBM_IV_3( YBM_IV_3( YBM_IV YI YI YI	01 - Main Elec _301 - Main E BM_IV301 - M BM_IV301 - M BM_IV301 - M	t Rm: Terminations lect Rm: Install - Terr ain Elect Rm: Energiz ain Elect Rm: Energiz ain Elect Rm: Energiz
ct Switch	154 3 1 1 5 5 5 5 5 5 5 5 5 5 5	11-Mar-19 A 26-Aug-19 11-Mar-19 A 17-May-19 A 08-Oct-19 08-Oct-19 15-Oct-19 17-Oct-19	30-Oct-19           28-Aug-19           03-Sep-19           17-Sep-19           14-Oct-19           14-Oct-19           14-Oct-19           21-Oct-19           23-Oct-19	-163 -168 -147 -158 -168 -182 -166 -182 -161		YBM_UP_In YBM_IV_3( YBM_IV_3( YBM_IV YI YI YI	01 - Main Elec _301 - Main E BM_IV301 - M BM_IV301 - M BM_IV301 - M	t Rm: Terminations lect Rm: Install - Terr ain Elect Rm: Energiz ain Elect Rm: Energiz ain Elect Rm: Energiz
ct Switch	3 1 5 5 5 5 5 5 5 5 5 5	26-Aug-19 11-Mar-19 A 17-May-19 A 08-Oct-19 08-Oct-19 08-Oct-19 15-Oct-19 17-Oct-19	28-Aug-19 03-Sep-19 17-Sep-19 14-Oct-19 14-Oct-19 14-Oct-19 21-Oct-19 23-Oct-19	-147 -158 -168 -182 -166 -182 -161		YBM_UP_In   <sub>YBM_IV_3(</sub>   ¥BM_IV   ₩BM_IV   ₩   ¥I   ¶   YI	01 - Main Elec _301 - Main E BM_IV301 - M BM_IV301 - M BM_IV301 - M	t Rm: Terminations lect Rm: Install - Terr ain Elect Rm: Energiz ain Elect Rm: Energiz ain Elect Rm: Energiz
ct Switch	1 1 5 5 5 5 5 5 5 5 5	11-Mar-19 A 17-May-19 A 08-Oct-19 08-Oct-19 08-Oct-19 15-Oct-19 17-Oct-19	03-Sep-19 17-Sep-19 14-Oct-19 14-Oct-19 14-Oct-19 21-Oct-19 23-Oct-19	-158 -168 -182 -166 -182 -161		I YBM_IV_3( I YBM_IV ■ YI ■ YI ■ YI	01 - Main Elec _301 - Main E BM_IV301 - M BM_IV301 - M BM_IV301 - M	t Rm: Terminations lect Rm: Install - Terr ain Elect Rm: Energiz ain Elect Rm: Energiz ain Elect Rm: Energiz
	1 5 5 5 5 5 5 5 5	17-May-19 A 08-Oct-19 08-Oct-19 08-Oct-19 15-Oct-19 17-Oct-19	17-Sep-19 14-Oct-19 14-Oct-19 14-Oct-19 21-Oct-19 23-Oct-19	-168 -182 -166 -182 -161		I YBM_IV P YI P YI	′_301 - Main E BM_IV301 - M BM_IV301 - M BM_IV301 - M	lect Rm: Install - Terr ain Elect Rm: Energiz ain Elect Rm: Energiz ain Elect Rm: Energiz
isconnect Switch	5 5 5 5 5 5 5	08-Oct-19 08-Oct-19 08-Oct-19 15-Oct-19 17-Oct-19	14-Oct-19 14-Oct-19 14-Oct-19 21-Oct-19 23-Oct-19	-182 -166 -182 -161		P YI	BM_IV301 - M BM_IV301 - M BM_IV301 - M	ain Elect Rm: Energiz ain Elect Rm: Energiz ain Elect Rm: Energiz
	5 5 5 5 5	08-Oct-19 08-Oct-19 15-Oct-19 17-Oct-19	14-Oct-19 14-Oct-19 21-Oct-19 23-Oct-19	-166 -182 -161		I YI	BM_IV301 - M BM_IV301 - M	ain Elect Rm: Energiz ain Elect Rm: Energiz
	5 5 5 5	08-Oct-19 15-Oct-19 17-Oct-19	14-Oct-19 21-Oct-19 23-Oct-19	-182 -161		e yi	BM_IV301 - M	ain Elect Rm: Energiz
	5 5 5	15-Oct-19 17-Oct-19	21-Oct-19 23-Oct-19	-161		·		-
	5 5	17-Oct-19	23-Oct-19			· · ·		
	5			-181	1		YBM_IV 301 -	Main Electrical Rm: E
		24 Oct 10					YBM_IV 302 -	Traction Power Rm:
	112		30-Oct-19	-181			YBM_IV 302	- Traction Power Rn
		28-May-19 A		-163	; 🗖			
		10-Jan-18 A		-181				
		10-Jan-18 A		-181				
		10-Jan-18 A	-	-140		Install Elevat		
		27-Aug-19	11-Sep-19	-143				calator #1,2 from Pla
		20-Aug-18 A	· ·	-156		<u> </u>		alator #3,4 from Conc
		26-Aug-19	07-Oct-19	-170			tall Elevators #	
		24-Sep-19	08-Oct-19	-156				ate Escalator #3,4 fro
		15-Oct-19	21-Oct-19	-161				Escalator #3,4 from
		15-Oct-19	28-Oct-19	-166				st Escalator #1,2 from
		13-Nov-19	19-Nov-19	-181			= '	& Test Elevators #1,
		13-Nov-19	19-Nov-19	-181			Startup	& Test Elevators #3,
		09-Dec-19	03-Feb-20	-192				
								5
			ļ					
					;			
		•	· ·			3		
augro - 1.950   F				-180				On all iffe 0 Maine Durat
•							-	
			-	-163				
a Town 2 422 I E								
		-	-		-			-
- 1,3JU LF		-	-					
	3					SIS_INStall	Ground Hydra	nis 4in/Brannan Stati
n	quare - 1,950 LF to Union Square - 1,9 na Town 2,422 LF e - 1,950 LF	1560         1669         15         241         385         quare - 1,950 LF         10         to Union Square - 1,9         7         33         na Town 2,422 LF         10         > - 1,950 LF	1560       10-Jul-14 A         1669       09-Jan-14 A         15       27-Aug-18 A         241       10-Aug-18 A         242       241         385       22-Jan-18 A         quare - 1,950 LF       10         13-Mar-18 A         to Union Square - 1,9       7         25-Aug-19 A         a       27-May-19 A         a       27-May-19 A         ba Town 2,422 LF       10         07-May-19 A       3         a - 1,950 LF       7         02-Aug-18 A       3         SFMT/       3	1560       10-Jul-14 A       29-Jun-20         1669       09-Jan-14 A       29-Jun-20         15       27-Aug-18 A       11-Sep-19         241       10-Aug-18 A       03-Sep-19         385       22-Jan-18 A       26-Dec-19         quare - 1,950 LF       10       13-Mar-18 A       30-Jul-19 A         to Union Square - 1,9       7       25-Aug-19 A       26-Aug-19 A         a Town 2,422 LF       10       07-May-19 A       26-Aug-19         a - 1,950 LF       02-Aug-18 A       27-Aug-19 A       26-Aug-19         b - 1,950 LF       10       07-May-19 A       26-Aug-19         a - 1,950 LF       10       SFMTA Central Subb       28-Aug-19	1560       10-Jul-14 A       29-Jun-20       64         1669       09-Jan-14 A       29-Jun-20       64         15       27-Aug-18 A       11-Sep-19       -93         241       10-Aug-18 A       03-Sep-19       -132         385       22-Jan-18 A       26-Dec-19       -180         quare - 1,950 LF       10       13-Mar-18 A       30-Jul-19 A         to Union Square - 1,9       7       25-Aug-19 A       25-Aug-19 A         a Town 2,422 LF       10       07-May-19 A       26-Aug-19       -163         a Town 2,422 LF       7       02-Aug-18 A       27-Aug-19       -161	1560       10-Jul-14A       29-Jun-20       64         1669       09-Jan-14A       29-Jun-20       64         15       27-Aug-18A       11-Sep-19       -93         241       10-Aug-18A       03-Sep-19       -132         385       22-Jan-18A       26-Dec-19       -180         quare - 1,950 LF       10       13-Mar-18A       30-Jul-19A         to Union Square - 1,9       7       25-Aug-19A       26-Aug-19         3       27-May-19A       26-Aug-19       -163         ana Town 2,422 LF       10       07-May-19A       26-Aug-19         a - 1,950 LF       10       22-Jan-18A       28-Aug-19         a 3       27-May-19A       26-Aug-19       -163         a - 1,950 LF       10       07-May-19A       26-Aug-19         a 3       27-Jan-18A       27-Aug-19       -163         a - 1,950 LF       10       07-May-19A       26-Aug-19       -159         a - 1,950 LF       10       02-Aug-18A       27-Aug-19       -161         a - 1,950 LF       7       02-Aug-18A       28-Aug-19       -99         a - 1,950 LF       7       02-Aug-18A       28-Aug-19       -99         b - 1,950 L	1560       10-Jul-14A       29-Jun-20       64         1669       09-Jan-14A       29-Jun-20       64         15       27-Aug-18A       11-Sep-19       -93         241       10-Aug-18A       03-Sep-19       -132         385       22-Jan-18A       26-Dec-19       -180         quare - 1,950 LF       10       13-Mar-18A       30-Jul-19A         to Union Square - 1,9       7       25-Aug-19A       26-Aug-19         3       27-May-19A       26-Aug-19       -163         STS_Install       STS_Install       STS_Install         a1 Town 2,422 LF       10       07-May-19A       26-Aug-19         a - 1,950 LF       10       27-Aug-18A       27-Aug-19         a1 Town 2,422 LF       10       07-May-19A       26-Aug-19         a - 1,950 LF       10       07-May-19A       26-Aug-19         a - 1,950 LF       10       07-May-19A       26-Aug-19       -159         a - 1,950 LF       10       07-May-19A       26-Aug-19       -161       STS_Install         b - 1,950 LF       7       02-Aug-18A       27-Aug-19       -161       STS_Install         a - 22-Jan-18A       28-Aug-19       -99       STS_Install <td>1560       10-Jul-14A       29-Jun-20       64         1669       09-Jan-14A       29-Jun-20       64         15       27-Aug-18A       11-Sep-19       -93         241       10-Aug-18A       03-Sep-19       -132         385       22-Jan-18A       26-Dec-19       -180         quare - 1,950 LF       10       13-Mar-18A       30-Jul-19A         to Union Square - 1,9       7       25-Aug-19A       25-Aug-19A         3       27-May-19A       26-Aug-19       -163         STS_Install NB Tunnel Wa       STS_Install NB Tunnel Wa         a1 Town 2,422 LF       10       07-May-19A       26-Aug-19         a - 1,950 LF       10       22-Jan-18A       26-Aug-19         a2 T-May-19A       26-Aug-19       -163       STS_Install NB Tunnel Wa         a1 Town 2,422 LF       10       07-May-19A       26-Aug-19       -159         a - 1,950 LF       7       02-Aug-18A       27-Aug-19       -161       STS_Install SB Tunnel Wa         a2 - 1,950 LF       7       02-Aug-18A       27-Aug-19       -161       STS_Install Ground Hydra         a2 - 1,950 LF       7       02-Aug-18A       27-Aug-19       -161       STS_Install Ground Hydra      <t< td=""></t<></td>	1560       10-Jul-14A       29-Jun-20       64         1669       09-Jan-14A       29-Jun-20       64         15       27-Aug-18A       11-Sep-19       -93         241       10-Aug-18A       03-Sep-19       -132         385       22-Jan-18A       26-Dec-19       -180         quare - 1,950 LF       10       13-Mar-18A       30-Jul-19A         to Union Square - 1,9       7       25-Aug-19A       25-Aug-19A         3       27-May-19A       26-Aug-19       -163         STS_Install NB Tunnel Wa       STS_Install NB Tunnel Wa         a1 Town 2,422 LF       10       07-May-19A       26-Aug-19         a - 1,950 LF       10       22-Jan-18A       26-Aug-19         a2 T-May-19A       26-Aug-19       -163       STS_Install NB Tunnel Wa         a1 Town 2,422 LF       10       07-May-19A       26-Aug-19       -159         a - 1,950 LF       7       02-Aug-18A       27-Aug-19       -161       STS_Install SB Tunnel Wa         a2 - 1,950 LF       7       02-Aug-18A       27-Aug-19       -161       STS_Install Ground Hydra         a2 - 1,950 LF       7       02-Aug-18A       27-Aug-19       -161       STS_Install Ground Hydra <t< td=""></t<>

			Page 4 of 6
20	20		2021
2	Q3	Q4	Q1
		1	
		1 1 1	
0			
		1 1 1	
		-     	
		1 1 1	
		L	
il & Protect	(Traction Power)	1 1	
ner T-3 & D	Disconnect Switch		
Transform	her T-10 & Disconned	t Switch	
ubstation \$	SG1 & SG2		
ation DS1 8	DS2		
vitchgear			
Panelboar		·     	
	Equipment	, , , ,	
e DC TPS	S Equipment		
Concourse		 	
SurfaceLe			
Ounacele			
ourse to Si	rface Level		
se to Surfa			
	urse Level		
		L     	
	quare - 1,950 LF		
	Moscone to Union So	uare - 1,950 LF	
Portal		. –	
	to China Town 2,422		
ie to Union	Square - 1,950 LF	, , , ,	
		1	
	nue Serive Date 26-D Date: 26-Aug-19	ec-18	_

' ID	Activity Name	Original Start	Finish	Total	2019				2020		202
		Duration		Float	Q3	Q4	Q1	Q2	Q3	Q4	Q
STS.21.12.350	STS_Install SB Tunnel Walkway Deluge Piping - Chinatown Station to North Limit	3 26-Aug-19	28-Aug-19	-143	-l	STS_Install_SB Tunnel W					
STS.05.52.180	STS Install Handrails - Chinatown Station / Tunnel Interface	3 26-Aug-19		-137		STS Install Handrails - Ch		4			
STS.05.52.190	STS Install Handrails - Chinatown Crossover / Tunnel Interface	3 26-Aug-19		-137		STS Install Handrails - C					
STS.21.12.400	STS_Install NB Tunnel Walkway Deluge Piping - Chinatown Station to North Limit	3 26-Aug-19	-	-143	· · ·	STS_Install NB Tunnel W					
STS.05.52.0130	STS_Install NB Tunnel Walkway Handrails - Chinatown Station to North Limit	3 26-Aug-19		-137	!	STS_Install NB Tunnel W					
STS.05.52.0170	STS Install SB Tunnel Walkway Handrails - Chinatown Station to North Limit	3 26-Aug-19		-137	-i <mark>-</mark>	STS_Install SB Tunnel W		i.	i		
STS.07.80.0220	STS_Install NB Tunnel Walkway ARS Fire Blanket - Tunnel Portal	3 26-Aug-19		-163	- : <b>E</b>	STS_Install NB Tunnel W					
STS.05.52.0135	STS Install NB Tunnel Walkway Handrails - Tunnel Portal NB	5 26-Aug-19	-	-139	- <u>-</u>	7	,	i	al		
STS.21.12.320				-159		STS_Install NB Tunnel W					
	STS_Install SB Tunnel Walkway Deluge Piping - Union Square to China Town 2,422 LF	8 30-Jul-19 A	· ·			STS_Install SB Tunnel V		•••••			
STS.07.80.0260	STS_Install SB Tunnel Walkway ARS Fire Blanket - Chinatown Station to North Limit	3 29-Aug-19	· ·	-143		STS_Install SB Tunnel V		1			
STS.07.80.0210	STS_Install NB Tunnel Walkway ARS Fire Blanket - Chinatown Station to North Limit	3 29-Aug-19		-143		STS_Install NB Tunnel V		1			
STS.22.16.540	STS_Install NB Tunnel Walkway ARS Fire Blanket Metal Cover - Tunnel Portal	3 29-Aug-19		-148		STS_Install NB Tunnel V		i i i	i i i i i i i i i i i i i i i i i i i		
STS.05.52.0120	STS_Install NB Tunnel Walkway Handrails - Portal to Moscone 1,300 LF	7 26-Aug-19		-141	-	STS_Install NB Tunnel V	, ,	1			
STS.07.80.0200	STS_Install NB Tunnel Walkway ARS Fire Blanket - Portal to Moscone 1,300 LF	5 29-Aug-19		-150		ST\$_Install NB Tunnel	Valkway ARS Fire	Blanket - Portal to N	Noscone 1,300 LF		
STS.07.80.0240	STS_Install SB Tunnel Walkway ARS Fire Blanket - Moscone to Union Square - 1,950 LF	7 27-Aug-19	•	-161		STS_Install SB Tunnel \	Valkway ARS Fire	Blanket - Moscone t	o Union Square - 1,9	50 LF	
STS.05.52.0150	STS_Install SB Tunnel Walkway Handrails - Moscone to Union Square - 1,950 LF	10 26-Aug-19	09-Sep-19	-144	·	STS_Install SB Tunnel	Walkway Handrai	Is + Moscone to Unio	n <b>Şquare - 1,950 LF</b>		
STS.05.52.0100	STS_Install NB Tunnel Walkway Handrails - Union Square to China Town 2,422 LF	12 26-Aug-19	11-Sep-19	-146		STS_Install NB Tunne	Walkway Handra	ils - Union Square to	China Town 2,422 LF	-	
STS.05.52.0140	STS_Install SB Tunnel Walkway Handrails - Union Square to China Town 2,422 LF	12 27-Aug-19	12-Sep-19	-147		STS_Install SB Tunne	Walkway Handra	ils - Union Square to	China Town 2,422 LF	-	
STS.22.16.550	STS_Install NB Tunnel Walkway ARS Fire Blanket Metal Cover - Portal to Moscone 1,300	LF 5 06-Sep-19	13-Sep-19	-150		STS_Install NB Tunne	l Walkway ARS Fi	re Blanket Metal Cov	er - Portal to Moscor	ne 1,300 LF	
STS.07.80.0230	STS_Install SB Tunnel Walkway ARS Fire Blanket - Union Square to China Town 2,422 LF	8 03-Sep-19	13-Sep-19	-159		STS_Install SB Tunne	Walkway ARS Fi	re Blanket - Union Sq	uare to China Town 2	2,422 LF	,
STS.05.53.530	STS_Install NB Tunnel Drain Metal Grating - Moscone to Union Square - 1,950 LF	7 18-Mar-19	A 17-Sep-19	-168			el Drain Metal Gra	ting - Moscone to Un	ion Square - 1,950 Ll	=	
STS.05.52.260	STS_Install "In-Between" Car Barrier - 4th/Brannan Station	10 04-Sep-19	17-Sep-19	-112		STS_Install "In-Betwo	en" Car Barrier	4th/Brannan Station	•		
STS.21.12.360	STS_Install SB Tunnel Walkway Deluge Piping - Tunnel Portal	3 26-Apr-18	A 18-Sep-19	-182		STS_Install_SB_Tunn		1	tal		
STS.05.52.200	STS_Install Handrails - Union Square Station / Tunnel Interface	3 17-Sep-19		-152		STS_Install Handrail	, ,				
STS.05.52.210	STS_Install Handrails - Moscone Station / Tunnel Interface	3 17-Sep-19		-152		STS_Install Handrail					
STS.05.53.600	STS_Install SB Tunnel Drain Metal Grating - Chinatown Station to North Limit	3 18-Sep-19		-165		STS_Install SB Tunr					
STS.07.80.0270	STS_Install SB Tunnel Walkway ARS Fire Blanket - Tunnel Portal	3 18-Sep-19	· ·	-182		STS_Install SB Tun					
STS.05.52.0180	STS_Install SB Tunnel Walkway Handrails - Tunnel Portal SB	5 18-Sep-19		-162				i i	i i i		
		· ·		-159		STS_Install SB Tun					
STS.07.80.0190	STS_Install NB Tunnel Walkway ARS Fire Blanket - Moscone to Union Square - 1,950 LF	7 17-Sep-19	•			STS_Install NB Tur					
STS.07.80.0250	STS_Install SB Tunnel Walkway ARS Fire Blanket - Portal to Moscone 1,300 LF	5 23-Sep-19		-182			-	S Fire Blanket - Porta		i	
STS.22.16.560	STS_Install NB Tunnel Walkway ARS Fire Blanket Metal Cover - Chinatown Station to Nor	· · ·		-159				S Fire Blanket Metal (			
STS.05.52.0110	STS_Install NB Tunnel Walkway Handrails - Moscone to Union Square - 1,950 LF	10 17-Sep-19	· ·	-159		STS_Install NB Tu				) ĻF	
STS.05.50.530	STS_Install Sump Pumps Cover & Ladder - Passage #5	3 17-Jul-18 A		-161	;	STS_Install Sump	Pumps Cover & L	adder - Passage #5			
STS.21.12.370	STS_Install NB Tunnel Walkway Deluge Piping - Union Square to China Town 2,422 LF	8 26-Apr-19 A		-169		STS_Install NB T	innel Walkway De	luge Piping - Union S	quare to China Town	2,422 LF	
STS.05.52.0160	STS_Install SB Tunnel Walkway Handrails - Portal to Moscone 1,300 LF	7 25-Sep-19		-162		STS_Install SB T	innel Walkway Ha	indrails - Portal to Mo	oscone 1,300 LF		
STS.22.16.590	STS_Install SB Tunnel Walkway ARS Fire Blanket Metal Cover - Tunnel Portal	3 03-Oct-19	07-Oct-19	-187		STS_Install SB1	unnel WalkwayAl	RS Fire Blanket Meta	Cover - Tunnel Por	tal	
STS.22.16.600	STS_Install SB Tunnel Walkway ARS Fire Blanket Metal Cover - Portal to Moscone 1,300	LF 5 08-Oct-19	14-Oct-19	-187		STS_Install SB	Tunnel Walkway	ARS Fire Blanket Me	tal Cover - Portal to I	Noscone 1,300 LF	
STS.07.80.0180	STS_Install NB Tunnel Walkway ARS Fire Blanket - Union Square to China Town 2,422 LF	8 03-Oct-19	14-Oct-19	-169		📕 STS_Install NE	Tunnel Walkway	ARS Fire Blanket - U	niọn Square to China	Town 2,422 LF	
STS.22.16.580	STS_Install SB Tunnel Walkway ARS Fire Blanket Metal Cover - Moscone to Union Square	e - 1,9 7 15-Oct-19	23-Oct-19	-187		STS_Install S	B Tunnel Walkwa	y ARS Fire Blanket M	letal Cover - Moscon	e to Union Square - 1	,950 LF
STS.22.14.520	STS_Install Sump Pumps Cross Passage #5	3 24-Oct-19	28-Oct-19	-179		STS_Install	Sump Pumps Cro	ss Passage #5			
STS.22.16.570	STS_Install SB Tunnel Walkway ARS Fire Blanket Metal Cover - Union Square to China To	wn 2,4 8 24-Oct-19	04-Nov-19	-187		STS_Insta	I SB Tunnel Walk	way ARS Fire Blanke	t Metal Cover - Union	Square to China Tov	wn 2,422 LF
STS.22.16.610	STS_Install SB Tunnel Walkway ARS Fire Blanket Metal Cover - Chinatown Station to Nor	h Limi 3 05-Nov-19	07-Nov-19	-187				-		atown Station to Nortl	
STS.09.30.230	STS_Install Accent Tiles - 4th/Brannan Station	10 12-Nov-19	25-Nov-19	-180		· · ·		s - 4th/Brannan Stati	1		
STS.05.52.220	STS_Install Handrails & Gates - 4th/Brannan Station	10 18-Nov-19		-164				& Gates - 4th/Brann			
STS.09.30.250	STS_Install Directional Tiles - 4th/Brannan Station	10 26-Nov-19		-180		· · · · · · · · · · · · · · · · · · ·		nal Tiles - 4th/Brann			
STS.09.62.240	STS_Install Tactile Warning Strip - 4th/Brannan Station	10 12-Dec-19		-180			_	ile Warning Strip - 4t			
Structural Steel		15 03-Sep-18		-166	;						
Electrical		71 12-Aug-19	Ũ	-171							
Upper Mezz Level		31 28-Oct-19		-181							
Lower Mezz Level		20 14-Oct-19		-150		·····ā····ā					
		20 11 00010			<u>!</u>	1		<u>!</u>	1		<u> </u>
,			TA Central Sub					_	-		-
		۷ ۵ One Month Back	laster Project S	Schedule					enue Serive Date 26- ta Date: 26-Aug-19	Dec-18	

SFMTA Central Subway Project	
Master Project Schedule	Required Re
One Month Back & Remaining Work - August 2019 Update	D

tivity ID	Activity Name	Ŭ,	Original Start Finish Total Float	Finish				2021
		Duration		Float	<sup>it</sup> Q3 Q4 Q1 Q2 Q3 Q4	Q1		
STS.27.21.130	STS_LM 08 - Communications Rm: Install - SCADA Terminal Block Cabinet	5	14-Oct-19	18-Oct-19	-183	3 STS_LM 08 - Communications Rm: Install - SCADA Terminal Block Cabinet		
STS.27.21.100	STS_LM 08 - Communications Rm: Install - SCADA Cable Tray	5	28-Oct-19	01-Nov-19	-145	5 STS_LM 08 - Communications Rm: Install - SCADA Cable Tray		
STS.27.21.140	STS_LM 08 - Communications Rm: Install - SCADA Grounding System	5	28-Oct-19	01-Nov-19	-188	8 STS_LM 08 - Communications Rm: Install - SCADA Grounding System		
STS.27.21.150	STS_LM 08 - Communications Rm: Install - SCADA PLC Rack	5	28-Oct-19	01-Nov-19	-188	8 STS_LM 08 - Communications Rm: Install - SCADA PLC Rack		
STS.27.21.160	STS_LM 08 - Communications Rm: Install - SCADA Terminations	10	28-Oct-19	08-Nov-19	-188	8 STS_LM Ø8 - Communications Rm: Install - SCADA Terminations		
Intermediate Stru	t Level	38	12-Aug-19 A	01-Nov-19	-186			
Mezzanine Level		7	30-Aug-19	10-Sep-19	-133			
YBM.27.21.0130	YBM_MZ 301 - Aux Elect Rm: Install - SCADA Cabinet	5	30-Aug-19	06-Sep-19	-133	3 YBM_MZ 301 - Aux Elect Rm: Install - SCADA Cabinet		
YBM.27.21.0140	YBM_MZ 301 - Aux Elect Rm: Terminations - SCADA Terminal Cabinet	2	09-Sep-19	10-Sep-19	-133	3 YBM_MZ 301 - Aux Elect Rm: Terminations - SCADA Terminal Cabinet		
Platform Level		7	02-Dec-19	10-Dec-19	-184	4		
CTS.26.24.250	CTS_PL 03 - Aux Elect Rm: Install - SCADA Block Terminal	2	02-Dec-19	03-Dec-19	-184	4 CTS_PL 03 - Aux Elect Rm: Install - SCADA Block Terminal		
CTS.26.24.280	CTS_PL 03 - Aux Elect Rm: Terminations - SCADA Block Terminal	5	04-Dec-19	10-Dec-19	-184	4 CTS_PL 03 - Aux Elect Rm: Terminations - \$CADA Block Terminal		
Electrical - Transpo	ortation	24	26-Aug-19	26-Sep-19	-170			
Trackwork		510	20-Jun-17 A	16-Oct-19	247			
No 13-Disp		1669	09-Jan-14 A	29-Jun-20	64			
Unallocated Cor	atingency	484	26-Aug-19	29-Jul-21	-293			

SFMTA Central Subway Project	
Master Project Schedule	Require
One Month Back & Remaining Work - August 2019 Update	

ired Revenue Serive Date 26-Dec-18 Data Date: 26-Aug-19



# Appendix C

# PROJECT SCOPE AND FUNDING OVERVIEW

# **Project Overview**

The Central Subway Project will construct a modern, efficient light-rail line that will improve public transit in San Francisco. This new 1.7-mile extension of Muni's T Third Line will provide direct connections to major retail, sporting and cultural venues while efficiently transporting people to jobs, educational opportunities and other amenities throughout the city.

The Central Subway Project is Phase 2 of the San Francisco Municipal Transportation Agency's (SFMTA) Third Street Light Rail Transit Project. Phase 1 of the project constructed a 5.1-mile light -rail line along the densely populated 3rd Street corridor. It began revenue service in April 2007, restoring light-rail service to a high transit-ridership area of San Francisco for the first time in 50 years.

The Central Subway Project will extend the T Third Line from the 4th Street Caltrain Station to Chinatown, providing a direct, rapid transit link from the Bayshore and Mission Bay areas to So-Ma, Union Square and downtown.

Four new stations will be built along the 1.7-mile project alignment—an above-ground station at 4<sup>th</sup> and Brannan streets and three underground stations at Moscone Center, Union Square and Chinatown.

The Central Subway will run through the burgeoning technology and digital-media hub in SoMa, where dozens of companies have taken up residence along the 4th Street corridor. Increased



## Project Overview - continued

transit options will attract new employers – the Central Subway makes travel more convenient throughout the corridor and improves connections to downtown, local and regional rail and the Muni bus system.

The Central Subway Project will contribute to San Francisco's economic competitiveness and help secure the city's status of a regional, national and global hub. It will provide a pollution-free transit option that will reduce the environmental impact of transportation in the city, save natural resources, reduce traffic congestion and improve public transit for thousands of San Franciscans.

## **Funding Overview**

The Central Subway Project is funded by the federal government, the State of California, the Metropolitan Transportation Commission, the San Francisco County Transportation Authority (SFCTA) and the City and County of San Francisco.

The majority of funding for the Central Subway Project is expected to be provided by the Federal Transit Administration's (FTA) New Starts program, with a total commitment over the life of the project of \$942.2 million. To date, \$41 million in Department of Transportation Congestion Mitigation and Air Quality Improvement Program funds have been committed and expended.

With the addition in the December 2013 MPR of work to relocate the retrieval site for two tunnel boring machines (TBMs), the SFMTA's baseline budget for the Central Subway Project is \$1.588 billion. In total, about half of the Third Street Light Rail Transit Project's funding is from federal sources, with the remaining half from state and local sources. This is in line with the expectations of the FTA for New Starts-financed programs.

The table below summarizes the local, state and federal fund sources for both phases of the T Third Line including with the addition of the retrieval shaft to the Phase 2 totals.

	T Third (Phase 1)	Central Subway (Phase 2 + Retrieval Shaft Relocation)	Total (Phase 1 + Phase 2 + Retrieval Shaft Relocation)	Percentage of Total
Federal	\$123.380	\$983.225	\$1,106.605	49.5%
State	\$160.700	\$471.100	\$631.800	28.2%
Local	\$364.380	\$133.675	\$498.055	22.3%
Total	\$648.460	\$1,588.000	\$2,236.460	100.0%


All amounts in millions of dollars

The six charts that follow summarize use of fund sources by phase and with the addition of the retrieval shaft relocation additional budget and funding:


• Phase 1 + Phase 2 of the T Third Line federal, state and local funding percentages previous to the addition of the retrieval shaft relocation budget and funding in December 2013.


# Funding Overview - continued


- Phase 2 Central Subway Project only total funding source percentages previous to the addition of the retrieval shaft relocation budget and funding.
- Phase 2 Central Subway Project only detail of the six State and Local funding sources previous to the addition of the retrieval shaft relocation.
- The next three charts that follow are the above three data sets above with the retrieval shaft relocation budget and funding added to the overall presentation.



State and Local Funding Phase 2 (\$ in millions)









# Appendix D

## **COMPLETED CONTRACTS**

# **Moscone Station and Portal Utility Relocation**

### Contract 1250

Contractor: Synergy Project Management, Inc.

Budget/Expenditures				
Category	Amount			
Original Budget	\$11,227,316			
Expenditures Final	\$11,968,150			
Utility Reimbursements	(\$2,275,419)			
Final Program Cost	\$9,692,731			
Budget Impact (Underrun)	(\$1,534,585)			


Contract Details	
Contract Awarded: No	ovember 17, 2009
Notice to Proceed:	January 4, 2010
Substantial Completion:	June 23, 2011
Contract Award Value:	\$ 9,273,939
Modifications Final :	\$ 2,694,211
Final Contract Value:	\$11,968,150

## Status

- Work complete
- Project closeout administration and documentation
- Final Completion Date: June 23, 2011

## Description

This project relocates utilities within the footprint of the proposed Yerba Buena/Moscone Station and the 4th Street Portal where the tunnel boring machines will descend underground. Also included is installation of building protections and monitoring of buildings adjacent to utility trenches.



# **Union Square/Market Street Station Utility Relocation**

#### Contract 1251

Contractor: Synergy Project Management, Inc.

Budget/Expenditures				
Category	Amount			
Original Budget	\$22,199,847			
Expenditures Final	\$20,669,081			
Utility Reimbursements	(7,413,510)			
Final Program Costs	\$13,176,169			
Budget Impact (Underrun)	(\$9,023,678)			


Contract Details	
Contract Awarded:	December 7, 2010
Notice to Proceed:	January 12, 2011
Substantial Completion:	August 16, 2012
Contract Award Value:	\$16,832,550
Modifications Final:	\$3,836,531
Final Contract Value:	\$20,669,081

## Status

- Final completion on October 15, 2012
- Completed punch list work
- Project Final Acceptance on November 15, 2013
- Completed final construction contract administrative closeout in June 2017

#### Description

This project relocates utilities for the Union Square/Market Street Station and temporarily reroutes existing trolley coach lines around the construction.



#### Contract 1277 Contractor: MH Construction

#### Work Description

Demolish and clear the former Pagoda Theater for use the site to recover the tunnel boring machines when tunnels are completed in 2015. Locate and supply contractor facilities and installations. Obtain permits and approvals and coordinate work with City agencies and utility companies. Furnish and install signs and distribute notices to the local community prior to commencing with construction, cleanup and remove of debris from the site.

- Contract funded by SFMTA Operating funds
- Work was substantially completed September 24, 2013
- Completed administrative closeout in June 2016

Budget/Expenditures				
Category	Amount			
Current Budget	\$648,976			
Expenditures to Date	\$648,976			

Contract Details		
Contract Awarded:	June 12, 2013	
Notice to Proceed:	July 15, 2013	
Substantial Completion:	Sept. 24, 2013	
Contract Award Value:	\$498,995	
Modifications to Date:	\$149,981	
Current Contract Value:	\$648,976	



#### Contract 1252 Contractor: Barnard Impregilo Healy Joint Venture

#### **Description of Work**

1.5-mile twin bore tunnels from Hwy I-80 to North Beach using two tunnel boring machines (TBMs). Contractor procurement and installation of the TBMs; construction of the TBM launch box and retrieval shaft excavation support; Yerba Buena/Moscone Station and Union Square/Market Street Station end walls; tunnel excavation and installation of precast segmental lining, the 4th Street portal transition to the surface and cross passages. Throughout, settlement monitoring and protection of existing utilities, buildings and BART tunnels.

#### Status

- Final Completion Date: May 15, 2015
- Completed administrative closeout in November 2018

Budget/Expenditures			
Category Amount			
Current Budget	\$239,973,354		
Other Project Budget	\$5,150,000		
Other Offset Credits	\$1,312,101		
Expenditures Final	\$239,973,354		

Com	two at	Data	
LOI	llract	Detai	IIS

Contract Awarded:	June 28, 2011
Notice to Proceed 1:	January 27, 2012
Notice to Proceed 2:	March 14, 2012
Partial NTP 3:	April 12, 2012
Notice to Proceed 3:	October 15, 2012
Substantial Completion:	April 15, 2015
Contract Award Value:	\$233,584,015
Modifications to Date:	\$6,389,339
Final Contract Value:	\$239,973,354





# Appendix E

## **SBE PARTICIPATION**

**Quarterly Report** 

Current Report: April 2019 - June 2019

# central subway

#### Connecting people. Connecting communities.

#### **PROGRAM SUPPORT CONTRACTS – SBE PARTICIPATION**

Appendix E presents the Central Subway Program Small Business Enterprise or SBE goals and the actual SBE participation achieved to date – as of June 30, 2019.<sup>1</sup>

#### CS Program SBE Summary Table for Professional Services and Construction Contracts

The summary compares the dollar value of the Base Contracts, the SBE Contract Goals, the percent and dollar value expended to date and the SBE actual participation to date.

				Α	В	С	D	E	F	G
	Contract No.	Contractor	Services/Segment	Contract Amount	SFMTA SBE Contract Goal	Contract Expenditur e to Date (Est.)	SBE Actual to Date	SBE Contract \$s <u>= A * B</u>	SBE Amount to Date '= C * D	Contractor's SBE Goal (in Bid)
A	Project Pro	fessional Services	Contracts	millions		millions		millions	millions	
1	149	CS Partnership	Project Management	\$85.14	30%	\$82.15	32.4%	\$25.54	\$26.60	31.4%
2	156	Hill International	Project Controls Task 1	\$17.11	26%	\$10.12	29.3%	\$4.45	\$2.96	26.0%
3	155-1	PB Telemon	Tunnels Design	\$7.94	30%	\$7.90	30.2%	\$2.38	\$2.39	31.6%
4	155-2	CS Design Group	Stations Design	\$37.05	30%	\$44.10	31.6%	\$11.12	\$13.94	36.4%
5	155-3	HNTB, Inc B&C	Systems, Track & Surface Station Design	\$17.23	30%	\$15.83	25.3%	\$5.17	\$4.01	30.0%
	Subtotal P	rofessional Servic	es	\$164.48		\$160.11		\$48.66	\$49.90	
в	Project Co	nstruction Contra	cts	millions		millions		millions	millions	
1	1250	Synergy Inc	Utility Relocation 1	\$11.97	20%	\$11.97	97.2%	\$2.39	\$11.63	96.4%
2	1251	Synergy Inc	Utility Relocation 2	\$20.79	20%	\$20.79	87.4%	\$4.16	\$18.18	94.9%
3	1252	ВІН	Tunnels and Portal - in Construction	\$239.97	6%	239.97	5.8%	\$14.40	\$13.88	6.1%
4	1277	MH Construction	Pagoda Demolition	\$0.65	100%	\$0.65	100.0%	\$0.65	\$0.65	100.0%
5	1300	Tutor-Perini	Stations/Track/Systems - in Construction	847.40	20%	<b>\$</b> 719.08	20.5%	\$169.48	\$147.70	25.5%
	Subtotal C	onstruction Contr	acts	\$1,120.79		\$992.47		\$191.08	\$192.03	
	Contract	Contractor	Services/Segment	Base Contract	SFMTA Goal	Expenditur es	SBE Actual	= A * B	= C * D	Bid Goal
				Α	В	С	D	E	F	G

#### SBE Summary Table Notes and Sources:

a) Column A is the base contract amount awarded. Column B is the Agency SBE goal percent for each contract awarded.

The SFMTA SBE Contract Goals are also on the Central Subway web site under the listing of on-going contracts – see "**Closed and Awarded Contracts**" at this link: <u>http://centralsubwaysf.com/content/closed-and-awarded-contracts</u>

 b) Column C shows each contract's current amount expended to date (estimated) including accruals. Column D is the actual SBE percent level of each contract based on payments to date.
 Column E is the expected SBE dollar amount when the contract amount is completed and the SFMTA SBE goal achieved using this calculation: Columns A \* B = Column E, the SBE Expected \$ Amount.

Column F is the actual SBE dollar amount out of the total contract expenditure to date: Columns C \* D = Column F, the SBE Expended \$ Amount.

<sup>&</sup>lt;sup>1</sup> An SBE is a for-profit, small business concern with a three (3) year average gross revenue not exceeding \$14 million or \$12 million, depending on the scope of work to be performed, that is certified under any of the following programs: the State of California's Small Business Program with the Department of General Services ("State Program"), the City and County of San Francisco's LBE Program ("City Program"), or the California Unified Certification Program ("Federal DBE program").

# central cost subway

#### Connecting people. Connecting communities.

The source of the SBE Actual percent to date and dollar amounts are Progress Payment Applications and Contractor's monthly submittals that may include the current estimated accruals. The BIH SBE percent is from the contractor's progress payment #40, Form 6.

- c) Column G, the Contractor's SBE Goal in the submitted bid, is background information that is not calculated in the table. The table source of the Contractor's SBE Goals is from the SFMTA Contract Compliance Office. A Contractor's SBE goal in the bid is one source used by SFMTA Contract Compliance to assess and propose the Agency's SBE goal for a contract.
- d) The three constructions contracts shown in **bold type**, **1250**, **1251** and **1277**, with gray background, are completed contracts. Little to no changes will be shown in future reports.
- e) The SBE Hill International Actual to Date SBE participation is 29.3% for the overall SFMTA contract. The Hill International data is for the Central Subway Task 1 portion of the Hill International contract to provide SFMTA Project Controls services and systems.
- f) The SBE SFMTA goal for Contract 1300 Tutor-Perini is 20% SBE with a provision of 50% for trucking.

The 1300 Tutor-Perini SBE percent Actual is based on the SBE data provided in Progress Payment #66, June 2019, SFMTA SBE FORM No. 6.

g) The SBE SFMTA goal for Contract 1277 MH Construction was based on an SBE set-aside.

#### **SBE Participation Details**

The two tables that follow present the Central Subway's professional services and construction contract amounts, expenditures and SBE levels with additional details.

# central subway

#### Connecting people. Connecting communities.

#### **Active Professional Services Contracts - SBE Participation Details**

	As of:	6/30/2019	
Contract:	Project Management and Construction management		
Contract No.	CS-149 Central Subway Partne	ership*	
Status:	On-going		
	Base Contract Value	\$85,139,092	
	Approved Change Orders	-0-	
	Current Contract Value	\$85,139,092	
	Expended to Date (est.)	82,153,601	
	% Expended	96.5%	
	SBE SFMTA Goal	30.0%	
	SBE Participation	32.4%	

Contract:	Project Controls Cost and Schedule Support CS 156 Hill International Task 1*		
Contract No.			
Status:	On-going		
	Base Contract Value	\$17,112,873	
	Approved Change Orders	-0-	
	Current Contract Value	\$17,112,873	
	Expended to Date (est.)	\$10,115,598	
	% Expended	59.1%	
	SBE SFMTA Goal	26.0%	
	SBE Participation	29.3%	

Contract:	Design Package 1 for CNs 125	0, 1251 and 1252		
Contract:	Tunnels			
Contract No.	CS-155-1 PB / Telemon*			
Status:	Design is completed. Constructi	Design is completed. Construction support ongoing		
	Base Contract Value	\$5,795,000		
	Approved Change Orders (7)	\$2,145,159		
	Current Contract Value	\$7,940,159		
	Expended to Date (est.)	\$7,904,713		
	% Expended	99.6%		
	SBE SFMTA Goal	30.0%		
	SBE Participation	30.2%		

Contract:	Design Package 2 for 1253 UM Stations.	S, 1254 CTS, 1255 YBM		
Contract No.		CS-155-2 Central Subway Design Group*		
Status:	Design is completed. Constructi	on support ongoing		
	Base Contract Value	\$39,949,948		
	Approved Change Orders (4)	\$7,950,658		
	Current Contract Value	\$47,900,606		
	Expended to Date (est.)	\$44,102,374		
	% Expended	92.1%		
	SBE SFMTA Goal	30.0%		
	SBE Participation	31.6%		

Contract:	DP 3 Systems, Track work, Su	face station.
Contract No.	CS-155-3 HNTB-B&C*	
Status:	Design is completed. Constructi	on support ongoing
	Base Contract Value	\$16,864,250
	Approved Change Orders (9)	\$368,002
	Current Contract Value	\$17,232,252
	Expended to Date (est.)	15,833,259
	% Expended	91.9%
	SBE SFMTA Goal	30.0%
	SBE Participation	25.3%

\* denotes accrual

#### **Active and Completed Construction Contracts - SBE Participation Details**

	Data as of:	6/30/2019
Contract:	Synergy Inc Utility Relocation	1 YBM & Launch Box
Contract No.	1250	
Status:	Contract is completed and clos	sed out
	Base Contract Value	\$9,273,939
	Approved Change Orders	\$2,694,211
	Final Contract Value	\$11,968,150
	% Expended	100%
	SBE SFMTA Goal	20%
	SBE Participation To Date	97.2%
Contract:	Synergy Inc Utility Relocation	2 UMS
Contract No.		
Status:	Contract is completed and clos	sed out
	Base Contract Value	\$16,832,550
	Approved Change Orders	3,836,531
	Final Contract Value	\$20,699,081
	% Expended	100%
	SBE SFMTA Goal	20.0%
	SBE Participation To Date	87.4%
	obe i anteipation to bate	01.17
Contract:	Pagoda Palace Demolition / MI	H Construction
Contract No.	1277	
Status:	Contract is completed and clos	sed out
	Base Contract Value	\$498,995
	Approved Change Orders	\$149,981
	Final Contract Value	\$648,976
	% Expended	100%
	SBE SFMTA Goal	100%
	SBE Participation To Date	100%
	•	
	Tunnels Barnard/Impregilo/Ha	ley
Contract No.	1252	
Status:	Contract is completed and clos	sed out
	Base Contract Value	\$233,584,015
	Approved Change Orders	\$6,389,339
	Current Contract Value	\$239,973,354
	Expended to Date (est.)	\$239,973,354
	% Expended	100%
	SBE SFMTA Goal	6.0%
	SBE Participation To Date	5.8%
Contract	Stations and Systems / Tutor P	lorini
		enni
Contract No.		
Status:	Contract is completed and closed	
	Base Contract Value	\$839,676,400
	Approved Change Orders	\$6,747,655
	Current Contract Value	\$846,424,055
	Expended to Date (est.)	\$719,082,913
	% Expended	85.0%
	SBE SFMTA Goal	20.0%
	SBE Participation To Date	20.5%

Photos on the next page:

(top to bottom) June 2019: At Chinatown Station, waterproofing and rebar have been added to build the interior shell of the arched fare gate station cavern entrance. Interior structural and design elements continue to be added to Union Square Market Street Station, including escalators and stairs. At Yerba Buena/Moscone station, crews continue installing utility conduits, walls, systems, and other station interior elements. Crews continue installing conduits for utilities and systems, as well as some rail segments, lighting and tunnel walkways at Surface, Track, and Systems.

# central <br/> subway

**Central Subway Project Office** 530 Bush Street, Suite 400 San Francisco, CA 94108 Email: central.subway@sfmta.com





www.centralsubwayblog.com



www.youtube.com/municentralsubwaysf



www.flickr.com/municentralsubway

This document is published by the SFMTA and the City and County of San Francisco as a service to individuals and agencies interested in the Central Subway Project. Funding for the Central Subway is made possible through funds provided by the Federal Transit Administration, the State of California, the Metropolitan Transportation Commission and the San Francisco County Transportation Authority.











